Journal of Child Psychology and Psychiatry 61:8 (2020), pp 899–913



doi:10.1111/jcpp.13294

A randomised controlled trial of a relationshipfocussed mobile phone application for improving adolescents' mental health

Bridianne O'Dea,¹ Jin Han,¹ Philip J. Batterham,² Melinda R. Achilles,¹ Alison L. Calear,² Aliza Werner-Seidler,¹ Belinda Parker,¹ Fiona Shand,¹ and Helen Christensen¹ ¹Black Dog Institute, Faculty of Medicine, University of New South Wales, Sydney, NSW, Australia; ²Center for

¹Black Dog Institute, Faculty of Medicine, University of New South Wales, Sydney, NSW, Australia; ²Center for Mental Health Research, Research School of Population Health, The Australian National University, Canberra, ACT, Australia

Background: This study evaluated the acceptability and effectiveness of a relationship-focussed mobile phone application (WeClick) for improving depressive symptoms and other mental health outcomes in adolescents. Methods: A randomised controlled trial involving 193 youth (M age: 14.82, SD: 0.94, 86.5% female) from Australia was conducted. Youth were recruited via the Internet and randomly allocated to the intervention or a 4-week wait list control condition, stratified for age and gender. The primary outcome was change in depressive symptom scores measured using the Patient Health Questionnaire for Adolescents (PHQ-A) at baseline, 4-week post-test and 12-week follow-up. Secondary outcomes included anxiety, psychological distress, wellbeing, help-seeking intentions for mental health, social self-efficacy and social support. Participants in the intervention condition received access to the intervention for four weeks. Thematic analysis was utilised to identify and examine acceptability. **Results:** The change in PHQ-A scores from baseline to 4-week post-test did not differ significantly (d = 0.26, p = .138) between the intervention (Mchange = -2.9, SD = 5.3) and wait list control conditions (Mchange = -1.7, SD = 4.3). However, significant between-group improvements were observed in wellbeing (d = 0.37, p = .023), help-seeking intentions (d = 0.36, p = .016) and professional help-seeking intentions for mental health problems (d = 0.36, p = .008). Increases in help-seeking intentions were sustained at follow-up in the intervention condition. No differential effects were found for generalised anxiety, separation anxiety, social self-efficacy or for any social support outcomes. Over 90% of participants indicated the app was enjoyable, interesting and easy to use. The app provided 'advice and direction' (n = 42; 46.15%), an 'opportunity for self-reflection' (n = 33; 36.3%) and 'normalised experiences' (n = 21; 23.1%). Conclusions: The WeClick app was found to be effective for improving wellbeing and help-seeking intentions for mental health in adolescents. A larger, adequately powered trial is now required to establish differential effects on depressive symptoms. This trial was registered with the Australian New Zealand Clinical Trials Registry (ANZCTR): ACTRN12618001982202. Keywords: Adolescence; depression; mental health; e-health; relationships.

Introduction

Relationship problems have a bi-directional association with the development and exacerbation of mental illness (Thapar, Collishaw, Pine, & Thapar, 2012). Relationship problems are more common among young people with depression and anxiety (Rickwood, Telford, Parker, Tanti, & McGorry, 2014), co-occurring alongside feelings of hopelessness, suicidal ideation and self-harm (Price, Hides, Cockshaw, Staneva, & Stoyanov, 2016). The early signs of mental illness often manifest through changes in social behaviour and increased interpersonal issues such as conflict, peer victimisation and shifts in social networks (Thapar et al., 2012). Moreover, many of the characteristics and behaviours symptomatic of mental illness in youth, such as increased social withdrawal, low self-esteem, heightened worry or fear of others, separation anxiety, and excessive reassurance seeking, can negatively impact young people's capacity to further develop and maintain healthy relationships with friends and family (Abela

& Hankin, 2008). Relationship problems cause significant emotional distress among youth, a loss of belonging, anxiety (Vannucci, Ohannessian, Flannery, De Los Reyes, & Liu, 2018), as well as jealousy and aggression (Kraft & Mayeux, 2018). Despite this, fewer than half of all adolescents seek help for their relationship difficulties (Boldero & Fallon, 1995). Given that 50% of mental illnesses first emerge in adolescence (Patel, Flisher, Hetrick, & McGorry, 2007), relationships may be an ideal target for initiating and sustaining help-seeking behaviour while also reducing the onset and exacerbation of depressive and anxiety symptoms.

While there are components of evidence-based treatments that can assist young people with depression or anxiety arising from interpersonal conflict (e.g. Cognitive Behavioural Therapy, Interpersonal Therapy), such treatments were developed for youth with clinical disorders (Klein, Jacobs, & Reinecke, 2007; Oud et al., 2019; Pu et al., 2017). Many of these treatments are administered face-to-face by trained clinicians, limiting uptake and access among youth. The Internet and mobile phone applications are becoming increasingly popular tools for young

Conflict of interest statement: No conflicts declared.

This is an open access article under the terms of the Creative Commons Attribution-NonCommercial-NoDerivs License, which permits use and distribution in any medium, provided the original work is properly cited, the use is non-commercial and no modifications or adaptations are made.

people to seek information and support due to the convenience, privacy, ease of access and favourable mode of delivery (Carlisle et al., 2018). Despite the prevalence and impact of relationship problems, two recent systematic reviews of mobile apps and technology-delivered interventions for youth indicated that there are currently no evidence-based programs that primarily target relationship issues (Grist, Croker, Denne, & Stallard, 2019; Grist, Porter, & Stallard, 2017). To address this gap, the Black Dog Institute has developed a mobile phone application (app) called WeClick to reduce mental health problems in youth by targeting relationships.

Based on the principles of Cognitive Behavioural Therapy (CBT) (Richardson, Stallard, & Velleman, 2010) and Social Learning Theory (Bandura & Walters, 1977), the WeClick app is designed to reduce depression and anxiety symptoms by influencing cognitive and behaviour change in relationships. This CBT app focuses exclusively on adolescentspecific relationship issues and involves cognitive challenging and restructuring to alter negative thoughts about one's self and relationships. The app also includes practical problem-solving strategies for relationship issues using exposure-based techniques (Thorndike, Ritterband, Cox, Gonder-Frederick, & Kovatchev, 2009) and social learning whereby youth observe the positive outcomes of the behaviour of others who seek help for and overcome relationship challenges (Bandura & Walters, 1977; Telzer, van Hoorn, Rogers, & Do, 2018). As outlined in Figure 1A, WeClick uses a range of activities and techniques to help young people to think differently about their relationship challenges and provide them with the skills to overcome these in more constructive ways (Erozkan, 2013). Figure 1B provides an example of one of the characters. The app content was reviewed by young people who deemed it to be helpful and relatable (O'Dea et al., 2018).

Taking approximately one hour to complete, the WeClick app was designed as a brief 'single session' intervention. Single Session Interventions (SSIs) are a newer type of brief (i.e. delivered in sessions ranging from 5 to 90 min) emotional and behavioural intervention that specifically targets maladaptive beliefs or behaviours to the developmental or population-specific needs of a specific sample (Schleider & Weisz, 2017a). Past SSIs for youth have targeted anxiety (Cartwright-Hatton et al., 2018) and depression (Cardamone-Breen et al., 2018) using simple strategies, including developing growth mindset (Schleider, Mullarkey, & Weisz, 2019; Schleider & Weisz, 2016) cultivating adaptive meaning-making (Schleider, Mullarkey, & Chacko, 2019), behavioural activation (Wasil et al., 2020) and cognitive bias modification (Fu, Du, & xAu, 2013). In a metaanalysis of 50 RCTs, SSIs were found to have a significant positive effect on adolescent psychological problems (Schleider & Weisz, 2017b) with many of these self-administered to youth via technology.

Technology-delivered SSIs broaden access and maximise scalability by reducing costs and participant burden. Further, the brief nature of SSIs may lead to greater uptake and completion among youth, with this enhanced efficiency magnified by young people's reluctance to use professional face-to-face treatments. Like other brief interventions, the WeClick app adopts an empathetic approach to increase a young person's self-efficacy and optimism for overcoming their relationship difficulties. The WeClick app may offer a new and novel way to reduce mental health problems in adolescents, although the appeal and effectiveness of this type of approach is yet to be evaluated.

Objectives and hypotheses

This randomised controlled trial was conducted to evaluate the acceptability and effectiveness of a relationship-focussed mobile app (WeClick) for improving a range of mental health outcomes among adolescents. This study aimed to determine the appeal of the WeClick app among youth participants and measure their uptake and openness towards receiving mental health support in this way. This trial also aimed to determine the effectiveness of the WeClick app for reducing depressive symptoms (primary outcome), as well as anxiety symptoms and psychological distress, and increasing wellbeing, help-seeking intentions for mental health, social self-efficacy, social support and belongingness among adolescents, in comparison to a wait list control condition. It was hypothesised that youth who received the WeClick app would report lower levels of depressive symptoms at 4-week post-test than those in the control condition. It was also hypothesised that youth who received the WeClick app would report greater reductions in anxiety and distress, and greater improvements in wellbeing and help-seeking intentions, social self-efficacy, social support and belongingness at 4-week post-test, when compared to those in the control condition. The current trial also aimed to measure young people's satisfaction with the WeClick app, the barriers to app use and potential app improvements as past studies on self-paced digital programs have been negatively affected by low rates of adherence and engagement (Beatty & Binnion, 2016; Donkin et al., 2011). This will determine whether a mobile phone app that targets relationships offers an engaging, accessible and effective mental health intervention for youth.

Method

Study design

A two-arm randomised controlled trial was conducted with data collected at baseline (i.e. Day 0), 4-week post-test (i.e. Day 29 from baseline completion/randomisation) and 12-week



Figure 1 (A) Therapeutic components within the WeClick app. (B) Example of a character's profile within the WeClick app [Colour figure can be viewed at wileyonlinelibrary.com]

follow-up (i.e. Day 120 from baseline completion/randomisation). The primary outcome was assessed at 4-week post-test. Assessments commenced in October 2018 and were completed in April 2019. This trial was conducted entirely online with limited contact from the research team. Ethics approval was obtained from the University of New South Wales Human Research Ethics Committee (180460). The reporting of this study is compliant with CONSORT guidelines.

Sample size and participants

The target sample size was set at 166 participants, with 83 in each condition. This target was based on having 80% power (and $\alpha = .05$) to detect an initial medium effect size of 0.50, similar to that obtained in prior wellbeing, distress and help-seeking interventions for youth (Calear, Christensen, Mackinnon, Griffiths, & O'Kearney, 2009), and assuming a 30%

attrition rate. Participants were aged between 12 and 16 years, living in Australia, fluent in English, could provide parental consent, had access to the Internet, an active email address and access to a mobile phone (iOS or Android). There were no exclusion criteria.

Randomisation and masking

Randomisation was carried out according to the International Council for Harmonisation (ICH) guidelines (Lewis, 1999) and performed immediately after participants completed baseline using a computerised adaptive randomisation procedure hosted by the Black Dog Institute's online research platform. A stratification approach with a block size of 4 (1: 1 ratio) was used to ensure balance across the two conditions for age (12– 14 years vs. 15–16 years) and gender (male vs. female). Although participants and researchers were not blinded to

the allocation assignment, the allocation was fully automatic with no interference from researchers.

Recruitment and consent

Recruitment took place from October to December 2018 and utilised a paid Facebook campaign targeting young people aged between 12 and 16 years. Young people viewed the advertisement on Facebook and were directed to the study website which provided information and a brief online screener to assess the inclusion criteria. Eligible participants were invited to create a study account (name, email, mobile phone number, date of birth). Participants were then asked to download and complete the consent form, including parental signature. Signed forms were returned to the research team via email.

Procedure

The research team reviewed the consent forms upon receipt. Using the online research platform, the research team approved participants which triggered an automatic email/SMS invitation to complete the baseline survey. Participants also received an SMS and email invitation for the post-test and follow-up surveys. All surveys remained active for 5 days, with two reminders. Participants received a 15AUD voucher for each survey completed, with a maximum study reimbursement of 45AUD. Participants who reported experiencing recent thoughts of death or of harming oneself (i.e. score > 0 on item 9 of the PHQ-9) were immediately displayed crisis contact details and encouraged to seek help from a trusted adult.

Intervention

WeClick is an interactive story-telling app that consists of four characters, each facing different relationship difficulties including family conflict, peer conflict, intimate relationships, as well as other adolescent issues including substance use, self-esteem, low mood and anxiety. The user selects a character and works through a series of activities that aim to develop the skills to overcome negative thinking and problem solving by observing what occurs in others' relationships. By completing each of the stories, the user builds their own character profile that outlines who they can turn to for help, what they can do to keep on top of things, how they would seek help and what they can do to stay calm when faced with challenging situations (see Figure 1A,B). The WeClick app is entirely selfpaced with in-built weekly reminders. The app was downloaded through the Apple and Google Play stores and participants were given four weeks of access using their study code. The app was only accessible to participants in the current study.

Control

Participants allocated to the wait list control condition were provided access to the app after completing the 4-week posttest survey. There were no restrictions on the use of other relationship or mental health apps or programs during this time.

Measures

Primary outcome

Depressive symptoms. The Patient Health Questionnaire for Adolescents (PHQ-A) (Johnson, Harris,

Spitzer, & Williams, 2002), a nine-item questionnaire, assessed the presence of depressive symptoms in the past two weeks. Participants were asked to rate the frequency of depressive symptoms on a scale of 0 (not at all) to 3 (nearly every day). Summed items create a total score (range: 0 to 27) with a cut-off of 10 indicating a likely case of depression. The scale showed good reliability in this trial (Cronbach's $\alpha = .89$).

Secondary outcomes

Anxiety symptoms. These were measured using the six-item subscales for generalised anxiety and separation anxiety from the Spence Children's Anxiety Scale (Spence, Barrett, & Turner, 2003). Participants were asked to rate the frequency of recent generalised anxiety symptoms on a scale of 0 (not at all) to 3 (nearly every day) and the frequency of separation anxiety symptoms on a scale ranging from 0 (never) to 3 (always). Total scores were calculated by summing the six items (range: 0–18) with higher scores indicating higher anxiety. In this study, the Cronbach's alpha was .85 for generalised anxiety and .74 for separation anxiety.

Psychological distress. The Distress Questionnaire-5 (DQ5), a brief five-item screener, measured psychological distress (Batterham et al., 2016). The items were rated from 1 (never) to 5 (always) with total scores ranging from 5 to 25. Higher scores indicate greater psychological distress with the cut point of 11 indicating the likelihood of mental disorder (Batterham et al., 2016). In this study, the Cronbach's alpha was .86.

Mental wellbeing. The Short Warwick Edinburg Mental Wellbeing Scale (SWEMWBS), a seven-item scale, assessed wellbeing over the past two weeks (Tennant et al., 2007) The items were rated on a fivepoint Likert scale from 1 (none of the time) to 5 (all of the time), with total scores ranging from 7 to 35. Higher scores indicate a greater mental wellbeing. In this study, the Cronbach's alpha was .85.

Help-seeking intentions for mental health. Using the General Help-Seeking Questionnaire (GHSQ), participants were asked to rate how likely they were to seek help from 13 different sources if faced with a mental health problem (Wilson, Deane, Ciarrochi, & Rickwood, 2005). Each item was answered on a fivepoint scale ranging from 1 (extremely unlikely) to 5 (extremely likely) Participants were also able to indicate if they would not seek help from anyone. In the current study, a total help-seeking intentions score was calculated by summing the 13 responses, with total scores ranging from 13-65. A professional help-seeking intentions score was also calculated by combining responses to three adult sources: school counsellor, doctor and other mental health professional.

Social self-efficacy. The Self-Efficacy Questionnaire for Children (SEQ-C), an eight-item scale, measured social self-efficacy (Muris, 2001). Items were rated on a five-point Likert scale from 1 (not very well) to 5 (very well) with total scores ranging from 8 to 40. Higher scores indicate greater social self-efficacy. In this study, the Cronbach's alpha was .76.

Social support. The Shuster Social Support scale, a 10-item questionnaire, assessed the frequency of social support received from family and friends (Schuster, Kessler, & Aseltine, 1990). Participants were asked how often their friends and family made them feel cared for, expressed interest, made demands, criticised, created tensions or arguments, answered on a scale from 1 (never) to 4 (often). Supportive and negative interaction items were then averaged separately, with total scores ranging from 1 to 4. Positive and negative support from different sources were examined separately as research suggests that each concept has differential effects on psychological health (Lincoln, 2000; Schuster et al., 1990). In this study, the Cronbach's alpha for the supportive interaction subscale was .72 for family and .81 for friends. The Cronbach's alpha for the negative interaction subscales was .75 for family and .62 for friends.

Belongingness. The Thwarted Belongingness Scale (TBS), an 8-item scale, measured the impairment level of belongingness (Ma, Batterham, Calear, & Sunderland, 2019). Participants were asked to rate their agreement with statements about loneliness (e.g. 'I feel isolated') and the absence of caring relationships (e.g. 'Nobody cares about me'). Each item was answered on a 7-point scale ranging from 1 (not at all true for me) to 7 (true for me) with total scores ranging from 8 to 56. Higher scores indicate greater thwarted belongingness. In this study, the Cronbach's alpha was .92.

Other measures

Demographics. Participants provided their gender and age at study registration. At baseline, participants reported whether they were Aboriginal and/or Torres Strait Islander or Lesbian, Gay, Bisexual, Trans, Queer, Intersex (LGBTQI) answered yes, no or I'd rather not say.

Mental health history and relationship difficulties. At baseline, participants were asked if they had ever experienced a mental health problem or been diagnosed with a mental illness, and if they had ever had any relationship difficulties (answered yes, no, or I'm not sure). If yes, participants were asked to select with whom (answered parents, friends, peers, classmates, boyfriend/girlfriend, workmates). Participants were also asked if they had ever used a mobile app for information or help for relationship problems (answered yes, no, or rather not say) and if so, had they found it helpful (answered yes, no, or can't remember).

Expectations of success. Using four items answered on a five-point Likert scale, participants were asked to rate how confident they were in learning skills to improve their relationships from a mobile app (answered strongly disagree to strongly agree), the importance of improving their relationships (answered strongly disagree to strongly agree), the importance of participating in relationship research (answered not important to very important) and their readiness to improve their relationships by using an app (answered not ready to completely ready). A higher score indicated a more positive expectation.

App use and satisfaction. App use was measured by the number of stories completed (maximum of four) and the time taken to complete these. The satisfaction questionnaire was delivered at 4-week post-test to the intervention condition and at 12week follow-up to the control condition. Participants were asked to rate their agreeance with eight statements of ease of use and app usefulness. Participants were also asked to report their experience of 11 personal, intervention-specific and technical barriers (e.g. 'I didn't have time to use WeClick', answered yes or no). Participants rated the overall helpfulness of the app using a five-point Likert scale from 1 (extremely unhelpful) to 5 (extremely helpful). Participants who rated the app as helpful were then asked the free-response item 'In what ways did WeClick help you?'. Participants who rated the app as unhelpful or neither helpful/unhelpful were then asked the free-response item 'What could we do to make WeClick better?'

Data storage and analysis

The data were collected and stored securely via the Black Dog Institute online research platform. During registration, participants created a password-protected account and were automatically allocated a unique identification number. Participants' names, emails, phone numbers and IP addresses were removed for analysis. Data were then downloaded into Microsoft Excel and exported to SPSS Version 22.0 (SPSS Inc., Chicago, IL, USA) for analysis.

Primary analyses were conducted to determine the effect of the intervention on depressive symptoms and were undertaken on an intention to treat basis, including all participants randomised, regardless of treatment received. As the control condition received the intervention at 4-week post-test, the

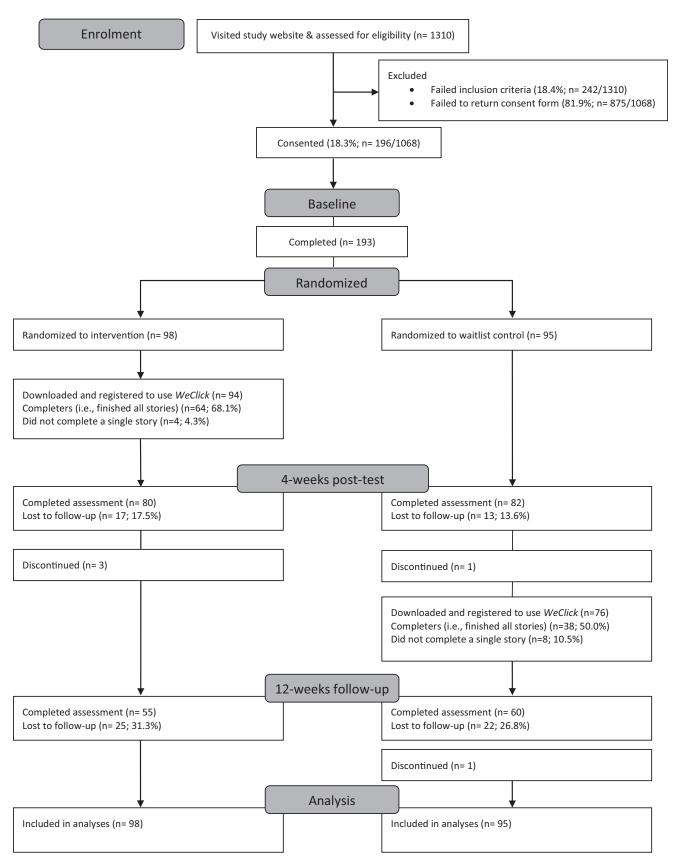


Figure 2 CONSORT diagram showing participant enrolment, allocation and analysis

effectiveness of the WeClick app was established by a change on the PHQ-9-A between baseline and 4-week post-test for the intervention condition relative to the control, based on the interaction between time

and condition, using a mixed-effects model repeated measures (MMRM) ANOVA with an unadjusted p value of .05. Effect sizes were calculated based on differences in change scores between baseline and 4-

Table 1 Baseline sample characteristics (.	N =	193)
--	-----	------

	Intervention $(n = 98)$		Control (r	ı = 95)	
	n	%		n	%
	32	32.7		29	30.5
Female	85	86.7		82	86.3
Aboriginal and/or Torres Strait Islander	3	3.1		4	4.2
Lesbian, Gay, Bisexual, Trans, Queer, or Intersex	34	34.7		24	25.3
Experienced relationship difficulties	71	72.4		63	66.3
Parents	56	78.9		47	74.6
Friends	56	78.9		54	85.7
Peers/classmates	36	50.7		32	50.8
Partner	27	38.0		26	41.3
Workmates	6	8.5		6	9.5
Experienced or diagnosed with a mental illness	59	60.2		53	55.8
Used an app in the past for relationship help	21	21.4		21	22.1
Considered past app use to be helpful	12	57.1		11	52.4
		М	SD	М	SD
Age		14.79	0.98	14.86	0.89
Confidence in ability to learn relationships skills from a r	nobile app	3.65	0.66	3.65	0.78
Importance of relationship research	* *	4.30	0.56	4.26	0.57
Importance of improving relationships		3.93	1.05	4.09	0.90
Readiness to improve relationships via a mobile app		3.98	0.89	4.04	0.88

week post-test for the intervention condition versus control condition, using standard deviations of the change scores pooled across both conditions. MMRM models account for all available data (from baseline post-test), under the missing-at-random and assumption, and are less prone to bias than completer analyses (e.g. ANCOVA) or legacy methods such as last observation carried forward (Verbeke & Molenberghs, 2000). Differences in the rates of missingness between the conditions at post-test and follow-up were examined and reported. These analyses were repeated for the secondary outcomes. Due to a lack of trials on universal relationship interventions for youth, the analyses also evaluated whether mental health outcomes changed within the intervention and control conditions over time. No adjustments were made for multiple testing.

The free-response questions from the app satisfaction questionnaire were analysed by three researchers using thematic analysis (Braun & Clarke, 2006) to identify the patterned meaning across responses. This method is considered robust (Braun & Clarke, 2014), while also being accessible and flexible (Nowell, Norris, White, & Moules, 2017). An inductive approach, independent of a theoretical confirmative method, was used to identify and group themes. The first stage of analysis commenced with familiarisation of the dataset by one researcher (MA). Open coding was used to summarise the data and create preliminary labels. Next, initial codes were generated, and a coding framework was created. A second researcher (BP) then collaborated to refine the codes and determine the final coding framework. Both researchers recoded the data with the final coding framework. An independent third researcher

(BOD) reviewed the data and themes and consolidated the findings. To support the validity of the analysis, analyst triangulation was used whereby higher-order codes and final themes were determined by consensus among the researchers (Patton, 1999; Tracy, 2010). Furthermore, the researchers coding the data regularly reflected on their personal reactions and were considerate not to contaminate the data. The themes are outlined in the results.

Results

Figure 2 outlines the participant flow. In total, 1,310 adolescents completed the eligibility screening. Of these, 193 (*M* age: 14.82 years, *SD*: 0.93, age range: 12–16, 86.53% female) completed baseline and were randomised. There were no differences in the rates of missingness in the data between conditions at posttest (p = .44) or follow-up (p = .38). There were also no associations between age, gender or experience of previous mental illness and completion of the posttest or follow-up assessments (all p > .05).

Table 1 outlines the baseline characteristics of the sample. Overall, 58.0% (n = 112/193) had experienced or been diagnosed with a mental illness. Two-thirds (69.4%, n = 134) had experienced relationships difficulties, and the majority of these were with friends (82.1%, n = 110/134) and parents (76.9%, n = 103/134). A total of 63.7% (n = 123) reported that they were confident that an app could help them learn the skills needed for improving their relationships and 73.9% (n = 142) felt they were ready to improve their relationships using a mobile app. A total of 21.8% (n = 42) had previously used a mobile app for relationships and 54.8% (n = 23/42) had found it helpful.

Table 2 Observed group means and standard deviations	of the primary and secondary outcomes
--	---------------------------------------

	M(SD)		
	··· (02)	n	M (SD)
14.	59 (6.88)	95	12.73 (6.68)
12.	33 (7.11)	82	11.13 (7.20)
12.	05 (7.10)	60	11.27 (7.12)
16.	35 (4.71)	95	15.79 (4.77)
15.	04 (4.86)	82	14.99 (4.78)
15.	07 (4.71)	60	14.53 (5.19)
10.	64 (3.93)	95	10.09 (4.21)
10.	35 (4.17)	82	9.85 (3.88)
	78 (4.20)	60	9.12 (4.15)
			, , , , , , , , , , , , , , , , , , ,
4.	62 (3.36)	95	4.19 (3.27)
	25 (3.35)	82	4.12 (3.20)
	31 (2.74)	60	3.07 (2.72)
			, , , , , , , , , , , , , , , , , , ,
19.	71 (4.81)	95	20.71 (4.92)
21.	20 (4.80)	82	20.85 (5.31)
	93 (4.36)	60	21.70 (5.61)
			, , , , , , , , , , , , , , , , , , ,
31.	39 (11.69)	95	30.13 (11.76
	54 (11.52)	82	28.87 (12.47
	76 (11.39)	60	28.35 (11.22
24.	53 (5.64)	95	24.81 (5.46)
24.	86 (5.40)	82	24.37 (6.14)
	23 (5.74)	60	25.58 (5.23)
33.	91 (7.84)	95	34.99 (7.67)
	. ,		33.43 (8.31)
			36.13 (7.72)
	33 (3.13)	95	7.69 (3.23)
			6.87 (3.11)
			7.43 (3.10)
	()		
3.	15 (0.77)	95	3.07 (0.72)
	· ,		3.00 (0.70)
			3.17 (0.67)
	()		
2.	43 (0.56)	95	2.37 (0.66)
			2.43 (0.70)
	· · · ·		2.37 (0.70)
2.	(0.01)	~_	2.07 (0.70)
3	20 (0.74)	95	3.29 (0.70)
			3.34 (0.70)
	. ,		3.33 (0.66)
0.	(0.14)	04	0.00 (00.0)
0	59 (0 70)	95	2.55 (0.74)
			2.60 (0.72)
			2.57 (0.68)
	35. 35. GHSQ-P) 7. 7. 7. 3. 3. 3. 2. 2. 2. 2. 3. 3. 3. 3. 2. 2. 2. 2. 2. 2. 2. 2. 2. 2. 2. 2. 2.	35.29 (8.44) 35.25 (7.34) 7.33 (3.13) 7.75 (2.82) 7.91 (2.80) 3.15 (0.77) 3.12 (0.68) 3.21 (0.55) 2.43 (0.56) 2.38 (0.59) 2.26 (0.51) 3.20 (0.74) 3.18 (0.71) 3.19 (0.72) 2.59 (0.70) 2.55 (0.72)	$\begin{array}{c} 35.29 (8.44) \\ 35.25 (7.34) \\ 60 \\ \hline \\ 35.25 (7.34) \\ 60 \\ \hline \\ 7.33 (3.13) \\ 7.75 (2.82) \\ 7.91 (2.80) \\ 60 \\ \hline \\ \\ 3.15 (0.77) \\ 95 \\ 3.12 (0.68) \\ 83 \\ 3.21 (0.55) \\ 62 \\ \hline \\ 2.43 (0.56) \\ 95 \\ 2.38 (0.59) \\ 83 \\ 2.26 (0.51) \\ 62 \\ \hline \\ \\ 3.20 (0.74) \\ 95 \\ 3.18 (0.71) \\ 83 \\ 3.19 (0.72) \\ 62 \\ \hline \\ 2.59 (0.70) \\ 95 \\ 2.55 (0.72) \\ 83 \\ \hline \end{array}$

Table 2 outlines the observed group means and standard deviations of the primary and secondary outcomes for each timepoint.

Table 3 displays the mixed-effects models for the primary and secondary outcomes, based on change in these outcomes from baseline to 4-week post-test. There was a significant main effect for time on depressive symptoms, psychological distress, mental wellbeing and belongingness, with both conditions reporting improved scores throughout the study. However, there was no significant interaction between condition and time for depressive symptoms, psychological distress or belongingness, indicating that the decreases in these three outcomes over time were not significantly different between the intervention and control conditions. There were significant between-group differences in mental wellbeing scores and help-seeking intentions, also

Table 3 Mixed-effects model repeated measures estimates	Table 3	Mixed-effects	model	repeated	measures	estimates
---	---------	---------------	-------	----------	----------	-----------

		df	F	р	Cohen's d
Depressive symptoms (I	ЭНС)-A)			
Condition	1	191.59	1.90	.170	
(intervention vs.					
control)					
Time (post-test vs.	1	165.18	34.35	<.001	
baseline) Condition × Time	2	165.18	2.22	.138	0.26
Generalised anxiety (SC			2.22	.150	0.20
Condition	1	190.50	0.67	.415	
(intervention vs.					
control)					
Time (post-test vs.	1	165.91	1.29	.257	
baseline)	0	165.01	0.00	650	0.00
Condition × Time Separation anxiety (SCA	2	165.91	0.20	.659	0.09
Condition	100	192.12	0.26	.610	
(intervention vs.	-				
control)					
Time (post-test vs.	1	167.70	1.07	.301	
baseline)	~		1 00	0.50	0.00
Condition × Time Psychological distress (I	2	167.70	1.28	.259	0.02
Condition	JQ. 1	188.19	0.06	.808	
(intervention vs.	-	100115	0.00		
control)					
Time (post-test vs.	1	163.43	18.28	<.001	
baseline)	~	160.40	0.00	100	0.00
Condition × Time	2	163.43	2.28	.133	0.26
Mental wellbeing (WEM Condition	1) 191.04	0.15	.697	
(intervention vs.	1	191.01	0.10	.051	
control)					
Time (post-test vs.	1	167.06	8.38	.004	
baseline)	~	167.06			
Condition × Time Help-seeking intentions	2	167.06	5.30	.023	0.37
Condition	1	188.97	0.07	.797	
(intervention vs.	-	100101	0.01		
control)					
Time (post-test vs.	1	166.02	0.22	.640	
baseline)	~	166.00	5.07	016	0.00
Condition × Time Professional help-seekir	2 	166.02	5.97 (GHSO	.016	0.36
Condition	1g 1 1	189.87	0.15	.700	
(intervention vs.	-				
control)					
Time (post-test vs.	1	170.24	0.56	.457	
baseline)	0	170.04	7 10	000	0.00
Condition × Time Belongingness (TBS)	2	170.24	7.10	.008	0.36
Condition	1	188.57	0.17	.678	
(intervention vs.					
control)					
Time (post-test vs.	1	162.92	11.21	.001	
baseline)	0	160.00	1.00	210	0.17
Condition × Time Social self-efficacy (SSE	2	162.92	1.00	.319	0.17
Condition	1	185.75	0.06	.800	
(intervention vs.					
control)					
Time (post-test vs.	1	163.69	0.25	.620	
baseline) Condition × Time	2	162.60	1 0 1	160	0.23
Social Support: Friends		163.69 ositive	1.91	.169	0.23
	1				ontinued)

(continued)

Table 3 (continued)

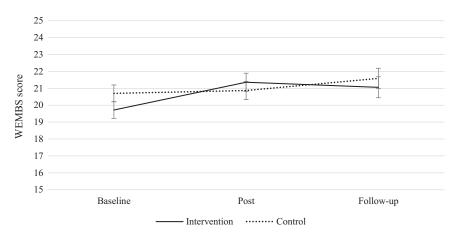
		df	F	р	Cohen's d
Condition (intervention vs. control)	1	192.61	0.82	.365	
Time (post-test vs. baseline)	1	176.58	1.13	.289	
Condition × Time	2	176.58	0.02	.900	0.01
Social Support: Friends	s – r	negative			
Condition (intervention vs. control)	1	185.79	0.01	.916	
Time (post-test vs. baseline)	1	168.19	0.08	.778	
Condition × Time	2	168.19	1.30	.255	0.17
Social support: Family	– po	ositive			
Condition (intervention vs. control)	1	191.39	1.48	.225	
Time (post-test vs. baseline)	1	170.83	0.35	.556	
Condition × Time	2	170.83	0.56	.456	0.11
Social support: Family	– ne	egative			
Condition (intervention vs. control)	1	188.44	0.00	.951	
Time (post-test vs. baseline)	1	167.05	0.44	.508	
$Condition \ \times \ Time$	2	167.05	0.46	.496	0.08

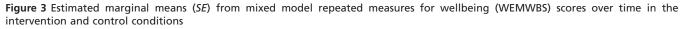
Bold values indicate p < .05

reflected in professional help-seeking intentions. These differences indicated that the intervention condition had greater increases in wellbeing (d = 0.37) and intentions to seek help (d = 0.36) than the control condition, from baseline to 4-week post-test. Furthermore, no significant differences were found for generalised anxiety, separation anxiety, social self-efficacy or for any social support outcomes.

Participants in the intervention condition reported significantly greater improvements in wellbeing scores at 4-week post-test (M: 21.36, SE: 0.54, 95% CI: 20.30–22.42) relative to the control condition (M: 20.87, SE: 0.54, 95% CI: 19.81–21.93; p = .023). Figure 3 displays the mean (SE) wellbeing scores at each timepoint and condition, based on estimated scores from the mixed-effects model. Participants in the intervention condition had no significant change in wellbeing from 4-week post-test to 12-week follow-up (p = .709), indicating effects were sustained.

Intervention participants also reported significantly greater intentions to seek help for mental health problems at 4-week post-test (*M*: 35.49, *SE*: 0.91, 95% CI: 33.71–37.27) relative to control [(*M*: 33.83, *SE*: 0.90, 95% CI: 32.06–35.61; *F*(2, 157.29) = 5.34, p = .006)]. Figure 4 displays the mean (SE) help-seeking intentions scores at each timepoint and condition, based on estimated scores from the mixed-effects model. Intervention





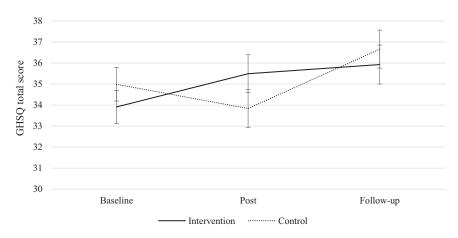


Figure 4 Estimated marginal means (SE) from mixed model repeated measures for total help-seeking (GHSQ) scores over time in the intervention and control conditions

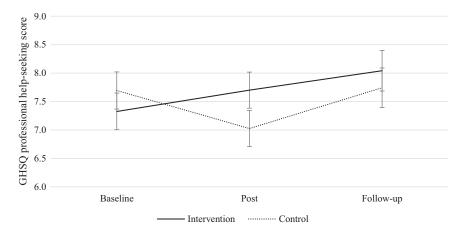


Figure 5 Estimated marginal means (SE) from mixed model repeated measures for GHSQ professional help-seeking scores over time in the intervention and control conditions

participants (*M*: 7.70, *SE*: 0.32, 95% CI: 7.07–8.32) also reported significantly greater intentions to seek help from professionals at 4-week post-test relative to control [(*M*: 7.03, *SE*: 0.32, 95% CI: 6.40–7.65; *F* (2,156.67) = 3.64, p = .028)]. Figure 5 similarly displays the mean (SE) professional help-seeking intentions scores at each timepoint and condition. These

effects were sustained at follow-up, with no significant decline in help-seeking intentions (p = .415) or professional help-seeking intentions in the intervention condition (p = .319).

Figure 2 displays the app uptake across the conditions. A total of 95.9% of the intervention participants (n = 94/98) used the app. Of these, 68.1%

Table 4 Satisfaction with app	and barriers to use
-------------------------------	---------------------

Satisfaction with app $(n = 140)$	Agreed (n)	%
Ease of use		
I enjoyed using WeClick	135	96.4
WeClick was easy to understand	134	95.7
I found WeClick easy to use	133	95.0
I thought WeClick was interesting	127	90.7
Usefulness		
I would tell a friend to use WeClick if I thought they needed to	125	89.3
I would use WeClick again in the future	106	75.7
WeClick helped me to feel in control of my feelings	87	62.1
The things I learned from WeClick helped me a lot in everyday life	74	52.9

	Agreed	
Barriers to use $(n = 138)$	(<i>n</i>)	%
Personal		
I felt WeClick wasn't what I needed	60	43.5
I forgot to use WeClick	55	39.9
I didn't have time to use WeClick	40	29.0
I couldn't be bothered to use WeClick	28	20.3
I felt too worried or too down to use WeClick	23	16.7
Intervention		
I thought that the content took too long to read	30	21.7
I thought the text was too small and too hard to read on my phone	9	6.5
I didn't trust WeClick	7	5.1
I thought WeClick used up too much of my phone data	6	4.4
WeClick made me feel worse	3	2.2
Technical		
I didn't have a mobile phone to use WeClick	4	2.9

(n = 64/94) completed all four stories and 4.3% (n = 4/94) completed none. In total, 170 study participants used the app: 60.0% (n = 102) completed all four stories and 7.1% (n = 12) completed none. The mean time taken to complete each story was 00:05:55 (SD: 00:03:03; range: 00:01:45 to 00:26:30), with total time on the app averaging 00:19:00 (SD: 00:12:00; range: 00:02:00 to 01:46:00). The mean number of app logins was 4.29 (n = 170, SD: 2:25, range: 1-11).

Table 4 outlines participants' satisfaction with the WeClick app. More than 90% reported that the app was enjoyable, easy to use and understand, and that they would recommend it to a friend. The barriers most commonly experienced were mismatched need, forgetfulness and being time poor. The mean help-fulness rating was 3.65 (*SD*: 0.70, n = 138, range: 1–5) and 65.9% (n = 91/138) rated the app as helpful or extremely helpful. Table 5 outlines the ways in which the app helped participants alongside their suggestions for improvement.

Discussion

This study aimed to investigate the acceptability and effectiveness of a relationship-focussed mobile

phone app for improving mental health outcomes in adolescents. The results confirmed that some aspects of mental health can be improved in as little as four weeks, with less than one hour of exposure to therapy, with sustained effects at 12-week follow-up. The WeClick app was effective for improving wellbeing alongside general and professional help-seeking intentions for mental health problems. The app may have driven these effects by increasing the awareness of the need for help (i.e. knowledge), observing the positive help-seeking encounters of others (i.e. attitudes), providing information on coping strategies and identifying of new sources (i.e. availability) and normalising the help-seeking process. This is supported by participants' qualitative responses. Despite the nonsignificant findings for depression, the results appear promising with a larger sample likely to detect small effects. Based on the observed between-group effect sizes, the overall effects of the WeClick app are likely to be small, although consistent with other universal mental health prevention studies (Werner-Seidler, Perry, Calear, Newby & Christensen, 2017). Consequently, WeClick may have meaningful public health impacts when delivered in a universal setting to large numbers of adolescents. This trial provides further support the benefits of SSIs (Schleider & Weisz, 2017b) and highlights the potential of a brief mobile therapy app for improving youth mental health (Rickwood et al., 2014).

Consistent with other youth studies (Park & Kwon, 2018), our sample was open to using a mobile app for relationship help, a finding that may indicate a previously missed opportunity for engaging youth with care. Apps have the advantage of providing immediate access, support and resources to youth when they are most in need. In this way, a brief, accessible, relationship-focussed intervention like WeClick may provide a highly acceptable and effective approach to improving the mental health of adolescents. Uptake and completion of the WeClick app was high and two-thirds found it helpful. These rates are within the upper range and higher than other youth e-mental health programs (Killikelly, He, Reeder, & Wykes, 2017; Simco, McCusker, & Sewitch, 2014), further suggesting young people are enthusiastic about relationship-focussed interventions. The brief nature of WeClick may have contributed to the high adherence, providing additional support for SSIs. Alternatively, the study incentives may have driven engagement, although this is unlikely as the majority of participants used the app repeatedly, reported positive experiences and requested more content. Notably, however, one in five found app use to be negatively impacted by forgetfulness, lack of perceived need and low motivation. These barriers may be addressed by increasing push notifications, adding a progress tracker and more detailed onboarding or symptom checkers to contextualise the need for help and support. These

Table 5 Thematic	e analysis o	of participants'	responses
------------------	--------------	------------------	-----------

Theme	Description	n (%)	Example
In what ways did the V	WeClick app help you? ($n = 91$)		
Provided advice and direction	Helped participants learn practical skills, provided information and direction. It also served to highlight alternative actions to utilise in future situations	42 (46.2)	'gave me a few suggestions on how to approach friends' 'useful information on how to deal with my emotional problems in different circumstances'.
Opportunity for reflection on self and relationships	Helped participants understand themselves better by reflecting on how they have managed their own relationships and consider alternative approaches.	33 (36.3)	'to understand a few of my problems more' 'to realise what actions and thoughts were unhelpful'
Normalised own experiences through social comparison	Helped participants realise that other people have similar experiences and feelings as they do by relating to the characters and scenarios	21 (23.1)	'to realise I am not alone with the issues I have'.'to realise I'm not the only person who's dealing with this'
Provided emotional support	Helped participants feel better and positive, calming and comforting support	8 (8.8)	'provided comfort' 'made me feel slightly calmer'
Promoted sense of agency	Helped participants to feel in control of their own problems and as though they could overcome future problems	5 (5.5)	'made me feel a bit more in control of my feelings' 'next time I will know how to react and respond'.
Positive distraction	Helped by redirecting participants' attentions and enabling them to think about something other than their worries or concerns	2 (2.2)	'it was a good distraction'
Unclear response	Responses that were unclear and unable to be coded	6 (6.6)	N/A
What could we do to m	nake WeClick better? ($n = 47$)		
Increase content	More resources, suggestions and stories covering cover a wider range of scenarios	20 (42.6)	'just expand on what is already on WeClick'. 'wasn't much content and could easily be completed in an hour Honestly there just wasn't enough stuff to do on it'
Increase interactivity	More interactivity and visual elements such as images, journal, and a social component	9 (19.2)	'make it a social platform so other teens could talk to each other about what they are going through' 'put more interactive story stuff'
Improve usability	Repairing technical issues and making the app more user friendly	5 (10.6)	make it easier to navigate the app' 'it hadn't saved or something cause I had to do the whole thing over again'.
Include reminders/ notifications	Increasing push notifications to remind them to use the app	4 (8.5)	'daily messages or reminders to make people feel better and also remind them to use it'. 'notifications so people don't forget to use it
Decrease time to complete	Reducing some of the content and changing the type of activities	4 (8.5)	'less text responses, I rarely had the time to respond in full sentences' 'less content'
Target to specific audience	The app may be more appropriate for younger teens or those who have not sought help before.	3 (6.4)	'could be very helpful for someone who's never reached out before'. 'it should be directed more at younger kids'
Increase personalisation	Making the app more personalised	3 (6.4)	'different advice according to the user's choices in the app'
Unclear responses	Responses that were unable to be coded	7 (12.8)	N/A

For the 'In what ways did the WeClick app help you?' question, n = 91 provided 117 responses which indicated that some participants reported more than one reason the app was helpful. For the 'What can we do to make WeClick better?' question, n = 47 provided 55 responses which indicated that some participants reported more than one suggestion for improvement. The percentages therefore reflect the prevalence of the theme among these participants.

strategies may be particularly important for increasing uptake and engagement among depressed youth due to the impact of depression on motivation. Further, as one-third of participants reported low levels of confidence in an app's ability to improve their relationships, some youth may not yet perceive mobile apps to be appropriate sources of help or support for relationship difficulties. Taken together, these findings confirm the need for an evidencebased relationship app for young people that is trusted, credible, easy to use and widely promoted. Appropriate marketing and onboarding strategies will help to increase the appeal, awareness and perceptions of this type of support.

Given the speed at which technology develops, a major challenge to the evaluation of mobile apps is ensuring that studies are rigorous and completed swiftly (Nicholas, Boydell, & Christensen, 2016). A major strength of the current study was that it was completed in a short time frame (six months). The

use of Facebook recruitment enabled a sample of Australian youth to be recruited in less than 10 weeks. While there was an over-representation of females, this may be due to the greater likelihood of interpersonal distress and emotional difficulties experienced by this gender (Liu, 2006; Tillfors, Persson, Willén, & Burk, 2012). Females also tend to engage more with mental health research and treatment (Batterham et al., 2020). Future studies would be strengthened by increasing sample sizes and the number of male participants, lengthening the duration of follow-up and adjusting for multiple statistical testing. This will allow for any small effects on depressive and anxious symptoms to be firmly established, and for investigation of mediation or moderation effects on the basis of demographic, mental health and relationship characteristics and app use patterns. The current study had a higher representation of LGBTQI youth than population norms (Fisher et al., 2019; Richters et al., 2014), which may suggest that this demographic has a greater need or interest in relationship-focussed interventions. Furthermore, the severity of mental health symptoms in this sample was well above population averages, suggesting self-selection of youth with mental health problems. Other recruitment strategies may be needed to obtain a more representative sample of youth. Future studies may benefit from incorporating measures of behaviour change to establish the effects on active help-seeking, alongside optimisation strategies and factorial experiments to evaluate the components of the app, to better understand the mechanism by which it influences help-seeking and other mental health outcomes (Tombor et al., 2018).

Conclusion

To our knowledge, this is the first study to demonstrate that a brief, relationship-focussed, mobile app is effective for improving wellbeing and help-seeking for mental health among adolescents, although it did not have a significant effect on depressive symptoms. The high rates of adherence, engagement and positive feedback indicate that this type of intervention is acceptable for improving mental health outcomes in youth. Future improvements such as expanding the content to include more scenarios and interactivity will help improve the app and may lead to stronger effects on other mental health outcomes. Once complete, a larger, adequately powered trial will be used to determine the effects of this novel approach for reducing depressive symptoms in youth.

Acknowledgements

The development of the WeClick app was funded by a grant from UNSW Sydney Brain Sciences. The trial was funded by a philanthropic donation from the Buxton Family Foundation. The funding sources were not involved in the study design, data collection or analysis, interpretation of the study findings, or the decision to publish. P.J.B. is supported by NHMRC Fellowship 1158707. A.L.C. is supported by NHMRC Fellowship 1122544. A.W-S. is supported by a NSW Health Early Career Fellowship. H.C. is supported by NHMRC Fellowship 1155614. The authors would like to acknowledge the Black Dog Institute information technology and systems administrators who built the app and Sam Scopelliti who produced the illustrations for the app. B.O'D. led the study design and procedure, alongside P.J.B., J.H., and M.R.A., with all authors contributing to the study protocol. P.J.B., M.R.A., B.P. and B.O'D. analysed the data. B.O'D., P.J.B., A.L.C., A.W-S., F.S., M.R.A. and H.C. conceived the app and contributed to app content. All authors contributed to data interpretation and authorship of the final manuscript. The authors have declared that they have no competing or potential conflicts of interest.

Correspondence

Bridianne O'Dea, Black Dog Institute, Prince of Wales Hospital, Hospital Road, Randwick, NSW, Australia, 2031; Email: b.odea@blackdog.org.au

Key points

- Relationship problems have a bi-directional association with mental illness and may be an ideal target for reducing the onset and exacerbation of symptoms in youth.
- WeClick app is a relationships-focussed mobile app for youth found to be effective for improving wellbeing alongside general and professional help-seeking intentions for mental health problems.
- This study confirmed that aspects of youth mental health can be improved in as little as four weeks, with less than one hour of exposure to mobile app therapy, with sustained effects at follow-up.
- A brief, accessible, relationship-focussed intervention like WeClick may provide a highly acceptable and effective approach to improving the mental health of adolescents.
- A larger, adequately powered trial may now be conducted to determine the effects of this novel approach for reducing depressive symptoms in youth.

References

- Abela, J.R., & Hankin, B.L. (2008). Handbook of depression in children and adolescents. New York, USA: Guilford Press.
- Bandura, A., & Walters, R.H. (1977). Social learning theory, Vol. 1. Englewood Cliffs, NJ: Prentice-hall.
- Batterham, P.J., Han, J., Mackinnon, A.J., Werner-Seidler, A., Calear, A.L., Wong, Q., ... & Christensen, H. (2020). Factors associated with engagement in online self-help programs among people with suicidal thoughts. *Journal of Affective Disorders*, 265, 402–409.
- Batterham, P.J., Sunderland, M., Carragher, N., Calear, A.L., Mackinnon, A.J., & Slade, T. (2016). The Distress Questionnaire-5: Population screener for psychological distress was more accurate than the K6/K10. *Journal of Clinical Epidemiology*, 71, 35–42.
- Beatty, L., & Binnion, C. (2016). A systematic review of predictors of, and reasons for, adherence to online psychological interventions. *International Journal of Behavioral Medicine*, 23, 776–794.
- Boldero, J., & Fallon, B. (1995). Adolescent help-seeking: What do they get help for and from whom? *Journal of Adolescence*, *18*, 193–209.
- Braun, V., & Clarke, V. (2006). Using thematic analysis in psychology. Qualitative Research in Psychology, 3, 77–101.
- Braun, V., & Clarke, V. (2014). What can "thematic analysis" offer health and wellbeing researchers? *International Journal of Qualitative Studies on Health and Well-being*, 9, 26152.
- Calear, A.L., Christensen, H., Mackinnon, A., Griffiths, K.M., & O'Kearney, R. (2009). The YouthMood Project: A cluster randomized controlled trial of an online cognitive behavioral program with adolescents. *Journal of Consulting and Clinical Psychology*, 77, 1021–1032.
- Cardamone-Breen, M.C., Jorm, A.F., Lawrence, K.A., Rapee, R.M., Mackinnon, A., & Yap, M. (2018). A single-session, web-based parenting intervention to prevent adolescent depression and anxiety disorders: Randomized Controlled Trial. *Journal of Medical Internet Research*, 20, e148.
- Carlisle, E., Fildes, J., Hall, S., Hicking, V., Perrens, B., & Plummer, J. (2018). *Youth survey report 2018*. Sydney, NSW: Mission Australia.
- Cartwright-Hatton, S., Ewing, D., Dash, S., Hughes, Z., Thompson, E.J., Hazell, C.M., ... & Startup, H. (2018). Preventing family transmission of anxiety: Feasibility RCT of a brief intervention for parents. *British Journal of Clinical Psychology*, *57*, 351–366.
- Donkin, L., Christensen, H., Naismith, S.L., Neal, B., Hickie, I.B., & Glozier, N. (2011). A systematic review of the impact of adherence on the effectiveness of e-therapies. *Journal Medical Internet Research*, 13, e52.
- Erozkan, A. (2013). The effect of communication skills and interpersonal problem solving skills on social self-efficacy. *Educational Sciences: Theory and Practice*, 13, 739–745.
- Fisher, C.M., Waling, A., Kerr, L., Bellamy, R., Ezer, P., Mikolajczak, G., ... & Lucke, J. (2019). The 6th National Survey of Australian Secondary Students and Sexual Health 2018. Melbourne, Vic., Australia: Australian Research Centre in Sex, Health & Society, La Trobe University.
- Fu, X., Du, Y., Au, S., & Lau, J.Y.F. (2013). Reducing negative interpretations in adolescents with anxiety disorders: A preliminary study investigating the effects of a single session of cognitive bias modification training. *Developmental Cognitive Neuroscience*, 4, 29–37.
- Grist, R., Croker, A., Denne, M., & Stallard, P. (2019). Technology delivered interventions for depression and anxiety in children and adolescents: A systematic review and meta-analysis. *Clinical Child and Family Psychology Review*, 22, 147–171.
- Grist, R., Porter, J., & Stallard, P. (2017). Mental health mobile apps for preadolescents and adolescents: A systematic review. *Journal of Medical Internet Research*, 19, e176.

- Johnson, J.G., Harris, E.S., Spitzer, R.L., & Williams, J.B. (2002). The patient health questionnaire for adolescents: validation of an instrument for the assessment of mental disorders among adolescent primary care patients. *Journal of Adolescent Health*, *30*, 196–204.
- Killikelly, C., He, Z., Reeder, C., & Wykes, T. (2017). Improving adherence to web-based and mobile technologies for people with psychosis: Systematic review of new potential predictors of adherence. *JMIR Mhealth Uhealth*, *5*, e94.
- Klein, J.B., Jacobs, R.H., & Reinecke, M.A. (2007). Cognitivebehavioral therapy for adolescent depression: a meta-analytic investigation of changes in effect-size estimates. Journal of the American Academy of Child and Adolescent Psychiatry, 46, 1403–1413.
- Kraft, C., & Mayeux, L. (2018). Associations among friendship jealousy, peer status, and relational aggression in early adolescence. *Journal of Early Adolescence*, 38, 385–407.
- Lewis, J.A. (1999). Statistical principles for clinical trials (ICH E9): An introductory note on an international guideline. *Statistics in Medicine*, *18*, 1903–1942.
- Lincoln, K.D. (2000). Social support, negative social interactions, and psychological well-being. *Social Service Review*, 74, 231–252.
- Liu, Y. (2006). Paternal/maternal attachment, peer support, social expectation of peer interaction, and depressive symptoms. *Journal of Adolescence*, 41, 705–721.
- Ma, J., Batterham, P.J., Calear, A.L., & Sunderland, M. (2019). The development and validation of the Thwarted Belongingness Scale (TBS) for interpersonal suicide risk. *Journal of Psychopathology and Behavioral Assessment*, 41, 456–469.
- Muris, P. (2001). A brief questionnaire for measuring selfefficacy in youths. *Journal of Psychopathology and Behavioral Assessment*, 23, 145–149.
- Nicholas, J., Boydell, K., & Christensen, H. (2016). mHealth in psychiatry: time for methodological change. *Evidence Based Mental Health*, *19*, 33–34.
- Nowell, L.S., Norris, J.M., White, D.E., & Moules, N.J. (2017). Thematic analysis: Striving to meet the trustworthiness criteria. *International Journal of Qualitative Methods*, 16, 1– 13.
- O'Dea, B., Achilles, M.R., Werner-Seidler, A., Batterham, P.J., Calear, A.L., Perry, Y., ... & Christensen, H. (2018). Adolescents' perspectives on a mobile app for relationships: crosssectional survey. *JMIR mHealth and uHealth*, *6*, e56.
- Oud, M., de Winter, L., Vermeulen-Smit, E., Bodden, D., Nauta, M., Stone, L., ... & Stikkelbroek, Y. (2019). Effectiveness of CBT for children and adolescents with depression: A systematic review and meta-regression analysis. *European Psychiatry*, 57, 33–45.
- Park, E., & Kwon, M. (2018). Health-related internet use by children and adolescents: Systematic review. *Journal Medical Internet Research*, 20, e120.
- Patel, V., Flisher, A.J., Hetrick, S., & McGorry, P. (2007). Mental health of young people: a global public-health challenge. *The Lancet*, 369, 1302–1313.
- Patton, M.Q. (1999). Enhancing the quality and credibility of qualitative analysis. *Health Services Research*, 34(5 Pt 2), 1189.
- Price, M., Hides, L., Cockshaw, W., Staneva, A., & Stoyanov, S. (2016). Young love: Romantic concerns and associated mental health issues among adolescent help-seekers. *Behavioral Sciences*, 6, 9–23.
- Pu, J., Zhou, X., Liu, L., Zhang, Y., Yang, L., Yuan, S., ... & Xie, P. (2017). Efficacy and acceptability of interpersonal psychotherapy for depression in adolescents: A meta-analysis of randomized controlled trials. *Psychiatry Research*, 253, 226–232.
- Richardson, T., Stallard, P., & Velleman, S. (2010). Computerised cognitive behavioural therapy for the prevention and treatment of depression and anxiety in children and

adolescents: A systematic review. *Clinical Child and Family Psychology Review*, 13, 275–290.

- Richters, J., Altman, D., Badcock, P.B., Smith, A.M., de Visser, R.O., Grulich, A.E., ... & Simpson, J.M. (2014). Sexual identity, sexual attraction and sexual experience: The second australian study of health and relationships. *Sexual Health*, 11, 451–460.
- Rickwood, D.J., Telford, N.R., Parker, A.G., Tanti, C.J., & McGorry, P.D. (2014). headspace—Australia's innovation in youth mental health: who are the clients and why are they presenting? *Medical Journal of Australia*, 200, 108–111.
- Schleider, J.L., Mullarkey, M.C., & Chacko, A. (2019). Harnessing wise interventions to advance the potency and reach of youth mental health services. *Clinical Child and Family Psychology Review*, 23, 70–101.
- Schleider, J., Mullarkey, M., & Weisz, J. (2019). Protocol for a three-arm randomized trial of virtual reality and web-based growth mindset interventions for adolescent depression. *JMIR Research Protocols*, *8*, e13368.
- Schleider, J.L., & Weisz, J.R. (2016). Reducing risk for anxiety and depression in adolescents: Effects of a single-session intervention teaching that personality can change. *Behaviour Research and Therapy*, 87, 170–181.
- Schleider, J.L., & Weisz, J.R. (2017a). Can less be more? The promise (and perils) of single-session youth mental health interventions. *The Behavior Therapist*, 40, 256–261.
- Schleider, J.L., & Weisz, J.R. (2017b). Little treatments, promising effects? Meta-analysis of single-session interventions for youth psychiatric problems. *Journal of the American Academy of Child & Adolescent Psychiatry*, 56, 107–115.
- Schuster, T.L., Kessler, R.C., & Aseltine, R.H. (1990). Supportive interactions, negative interactions, and depressed mood. *American Journal of Community Psychology*, 18, 423–438.
- Simco, R., McCusker, J., & Sewitch, M. (2014). Adherence to self-care interventions for depression or anxiety: A systematic review. *Health Education Journal*, *73*, 714–730.
- Spence, S.H., Barrett, P.M., & Turner, C.M. (2003). Psychometric properties of the Spence Children's Anxiety Scale with young adolescents. *Journal of Anxiety Disorders*, 17, 605– 625.
- Telzer, E.H., van Hoorn, J., Rogers, C.R., & Do, K.T. (2018). Chapter Seven - Social Influence on Positive Youth Development: A Developmental Neuroscience Perspective. In J.B. Benson (Ed.), Advances in Child Development And Behavior (Vol. 54, pp. 215–258). Cambridge, MA: JAI.

- Tennant, R., Hiller, L., Fishwick, R., Platt, S., Joseph, S., Weich, S., ... & Stewart-Brown, S. (2007). The Warwick-Edinburgh mental well-being scale (WEMWBS): Development and UK validation. *Health and Quality of Life Outcomes*, 5, 63.
- Thapar, A., Collishaw, S., Pine, D.S., & Thapar, A.K. (2012). Depression in adolescence. *The Lancet*, *379*, 1056–1067.
- Thorndike, F.P., Ritterband, L.M., Cox, D.J., Gonder-Frederick, L.A., & Kovatchev, B.P. (2009). A behavior change model for internet interventions. *Annals of Behavioral Medicine*, *38*, 18–27.
- Tillfors, M., Persson, S., Willén, M., & Burk, W.J. (2012). Prospective links between social anxiety and adolescent peer relations. *Journal of Adolescence*, 35, 1255–1263.
- Tombor, I., Beard, E., Brown, J., Shahab, L., Michie, S., & West, R. (2018). Randomized factorial experiment of components of the SmokeFree Baby smartphone application to aid smoking cessation in pregnancy. *Translational Behavioral Medicine*, 9, 583–593.
- Tracy, S.J. (2010). Qualitative quality: Eight "Big-Tent" criteria for excellent qualitative research. *Qualitative Inquiry*, 16, 837–851.
- Vannucci, A., Ohannessian, C.M., Flannery, K.M., De Los Reyes, A., & Liu, S. (2018). Associations between friend conflict and affective states in the daily lives of adolescents. *Journal of Adolescence*, 65, 155–166.
- Verbeke, G., & Molenberghs, G. (2000). Linear mixed models for longitudinal data. New York: Springer-Verlag.
- Wasil, A. R., Park, S. J., Gillespie, S., Shingleton, R., Shinde, S., Natu, S., ... & DeRubeis Robert, J. (2020). Harnessing single-session interventions to improve adolescent mental health and well-being in India: Development, adaptation, and pilot testing of online single-session interventions in Indian secondary schools. *Asian Journal of Psychiatry*, 50, 101980. http://dx.doi.org/10.1016/j.ajp.2020.101980
- Werner-Seidler, A., Perry, Y., Calear, A.L., Newby, J.M., & Christensen, H. (2017). School-based depression and anxiety prevention programs for young people: A systematic review and meta-analysis. *Clinical Psychology Review*, 51, 30–47.
- Wilson, C.J., Deane, F.P., Ciarrochi, J.V., & Rickwood, D. (2005). Measuring help seeking intentions: Properties of the General Help seeking Questionnaire. *Canadian Journal of Counselling*, 39, 15–28.

Accepted for publication: 11 June 2020