The Effect of Yoga Practice on Labor Pain: A Systematic Review and Meta-Analysis

Abstract

Background: Labor pain management is a critical aspect of midwifery care and an essential purpose of childbirth-related care. There is a need for comprehensive results on relevant non-therapeutic methods of reducing labor pain. This systematic review and meta-analysis study was conducted to investigate the effect of yoga practice on labor pain. Material and Methods: We performed a systematic literature search from SCOPUS, PubMed, Web of Science, and Science Direct for relevant studies from January 1, 1990 to June 2, 2022. We selected published quasi-randomized and randomized controlled trial studies that evaluated the effect of voga practice on labor pain. Quality research was applied. We pooled the Standardized Mean Dfference (SMD) of labor pain in pregnant women with and without yoga practice during pregnancy using a random-effects model at 95% Confidence Intervals (CIs). Results: Nine studies including 660 women were included in the meta-analysis. Pregnant women in the yoga practice group experienced statistically significantly low labor pain at the beginning of the active phase compared to the control group (SMD: -1.10, 95% CI: -1.61, -0.58, p < 0.001; I2 = 89%). Yoga interventions also reduced the intensity of labor pain in active (SMD: -1.32, 95% CI: -2.03, -0.60, p < 0.001; I2 = 92%) and transition (SMD: -1.93, 95% CI: -2.87, -0.99, p < 0.001; I2 = 92%) phases compared to the control group, respectively. Conclusions: The results of the study showed that yoga practice during pregnancy reduces the intensity of labor pain in different labor phases. However, these findings should be considered cautiously due to the substantial heterogeneity between studies.

Keywords: Labor pain, muscle stretching exercises, pregnant women, yoga

Introduction

Pain experienced during childbirth is complex, multi-dimensional, subjective phenomenon.[1] Labor management leads to a pleasant delivery, emotional recovery of the mother and baby, and a reduction in the need for analgesic drugs and the rate of cesarean section.^[2,3] Most mothers demand the use of pain relief techniques in labor.[4] Labor pain management is a critical aspect of midwifery care and an essential aim of childbirth-related care.^[5] Numerous pharmacological^[6] and non-pharmacological methods are available to manage labor pain.[7,8] Pharmacological methods reduce pain are usually associated with adverse effects such as prolonged labor, abnormal fetal rate heart, and the use of childbirth.[9] instruments for The use non-pharmacological recommended due is no side side effects.[10] effects or a few Also,

This is an open access journal, and articles are distributed under the terms of the Creative Commons Attribution-NonCommercial-ShareAlike 4.0 License, which allows others to remix, tweak, and build upon the work non-commercially, as long as appropriate credit is given and the new creations are licensed under the identical terms.

For reprints contact: WKHLRPMedknow reprints@wolterskluwer.com

non-pharmacological methods allow pregnant women to experience delivery in a natural way.^[11] Effective non-drug methods in relieving pain in labor include breathing techniques,^[12] music therapy,^[13] massage and heat therapy,^[14] aromatherapy virtual reality glass,^[15] perinatal education,^[16] and yoga.^[17]

Historically, people do practiced yoga for about 4000 years to improve their health.^[18] Yoga is a comprehensive method for health and personal growth and integrates physical exercise and meditation.^[18] Yoga practice improves blood circulation, oxygen uptake, and hormonal system functions, and relaxation and meditation in yoga stabilize the autonomic nervous system.^[19] The combination of these practices can reduce anxiety and stress,^[20] empower mothers in this process, and reduce the severity of labor pain.^[21] It also prepares the mother for childbirth with strength determination. Evidence illustrated that yoga practice

How to cite this article: Nikpour M, Sepidarkish M, Joneidi E, Darzipour M, Firouzbakht M. The effect of yoga practice on labor pain: A systematic review and meta-analysis. Iran J Nurs Midwifery Res 2024;29;273-9.

Submitted: 04-Apr-2023. **Revised:** 26-Dec-2023. **Accepted:** 30-Dec-2023. **Published:** 02-Jul-2024.

Maryam Nikpour¹, Mahdi Sepidarkish², Elham Joneidi³, Mahbobeh Darzipour⁴, Mojgan Firouzbakht⁵

¹Non-Communicable Pediatric Diseases Research Center, Health Research Institute, Babol University of Medical Sciences, Babol, Iran, ²Department of Biostatistics and Epidemiology, School of Public Health, Babol University of Medical Sciences, Babol, Iran, ³Nursing and Midwifery Care Research Center, Mashhad University of Medical Sciences, Mashhad, Iran, ⁴The Clinical Research Development Unit of Yahyanejad Hospital, Babol University of Medical Sciences, Babol, Iran, ⁵Department of Nursing- Midwifery, Comprehensive Health Research Center, Babol Branch, Islamic Azad University, Babol, Iran

Address for correspondence:

Dr. Mojgan Firouzbakht,
Department of
Nursing- Midwifery,
Comprehensive Health
Research Center, Babol Branch,
Mazandaran Provenance,
Ghaemshar Road, Islamic Azad
University, Babol, Iran.
E-mail: firouzbakht_m@yahoo.
com

Access this article online

Website: https://journals.lww.com/jnmr

DOI: 10.4103/ijnmr.ijnmr_91_23

Quick Response Code:



during pregnancy is pleasant, feasible, safe, and useful for both the mental and physical health of pregnant women. [22,23]

The results of some clinical trial studies show that yoga practice during pregnancy reduces the severity of pain in labor. [3,20,24-29] Several systematic review and meta-analysis studies have been conducted on the role of yoga practice on psychological effects in pregnant women [30-32] and outcome pregnancy such as labor length, low birth weight, intra-uterine growth restriction, and preterm labor. [33] However, a systematic review and meta-analysis study was performed in connection with the effect of yoga practice on labor pain in English, Randomized Control Trial (RCT)-design articles. [17] Authors have suggested that more articles are needed for a more comprehensive conclusion. This systematic review and meta-analysis study was carried out to investigate the impact of yoga practice on labor pain.

Materials and Methods

We carried out a systematic review and meta-analysis based on Preferred Reporting Items for Systematic Reviews and Meta-Analyses (PRISMA) guidelines.[34] We performed the systematic literature research from Scopus, PubMed, Web of Science, and Science Direct with the following search terms: "Yoga" OR "Muscle Stretching Exercises" OR mindfulness OR "mind concentration" OR "relaxation techniques" OR meditation AND "labor pain". Two authors (M.D., E.J.) independently conducted an initial search and screening for related articles via title and abstract. Disagreements were resolved by the discretion of the third author (MN). Duplicated studies were removed, and the rest were evaluated according to inclusion and exclusion criteria. The literature search was applied between January 1, 1990 and June 2, 2022, without geographic and language limitations.

Studies were considered in our review if they fulfilled the following criteria: (I) the study was an RCT in parallel or crossover design and quasi-experimental, (II) the intervention was administration of yoga practice, (III) the control group was any other routine prenatal care such as mental or physical care, (IV) the outcome of interest was intensity of labor pain through visual analog index (10 cm), and (V) the population of interest was healthy and nulliparous pregnant women. Studies were excluded if those were (I) evaluated exercise without meditation and also evaluated other pre-natal outcomes such as labor length, comfort, fear, and anxiety of mother; (II) case-control, case series, cross-sectional, animal, or cell culture studies; (III) did not report adequate details of study methodology or results; and (IV) presented only as abstracts, conference paper, and letters to the editor and editorials. The visual analog index^[35] is commonly used to measure pain intensity. The number "0" indicates painless, and the number "10" indicates the worse pain. Intensity of labor pain at three phases of childbirth was assessed:

1. The beginning of the active phase (3–4 cm of cervix dilatation); 2. Active phase (5–8 cm of cervix dilatation); 3. Transitional phase (8–10 cm of cervix dilatation).

Two investigators (MN, MF) extracted and evaluated the essential data independently. These data entered into standardized data extraction forms and then were mutually checked for completeness and accuracy. Disagreements were solved by consulting with the expert investigator (MS). The characteristics of the studies (the name of researchers, year of publication, study location, and setting), participants (amount of participants, average or age rang, gestational age), interventions (study design, the instrument used for measurement, characteristics of yoga intervention, duration and frequency of yoga intervention, number of withdrawal, and reasons for withdrawal), and outcomes (mean and standard deviation of labor pain intensity in the intervention and control groups at three time) were assessed. Quality research of RCT and semi-intervention studies were applied with a checklist for RCTs and quasi-experimental (Critical Appraisal tools for use in JBI Systematic Reviews).[36] The checklist for RCT contains 13 items. All RCT studies independently were scored based on these 13 items. These items are related to "assignment and allocation of participants in the groups; blindness of participants in groups, and outcomes assessors; the similarity groups at the baseline; were those delivering treatment blind to treatment assignment; fallow up in the groups; The process of outcomes assessment in the groups and Statistical analysis methods". The checklist for quasi-experimental has seven items. In this tool, the following items are checked: is it clear what is the 'cause' and what is the 'effect'; were the participants included in any comparisons similar; were the participants included in any comparisons receiving similar treatment/care; was there a control group; were there multiple measurements of the outcome both pre and post the intervention/exposure; was follow-up complete; were the outcomes of participants included in any comparisons measured in the same way; were outcomes measured in a reliable way; was appropriate statistical analysis used? Answers were scored as 'yes' (one), 'no', and unclear (zero). Two reviewers (MN, MF) independently assessed the quality studies, and disagreements were solved by consulting with the expert investigator (MS).

The effect size of labor pain in pregnant women with and without yoga practice was measured as the Standardized Mean Difference (SMDs) with corresponding 95% Confidence Intervals (CIs). The pooled SMD of labor pain in pregnant women with and without yoga practice during pregnancy at the three phases was estimated using DerSimonian and Laird Random-Effects Model (REM). The heterogeneity of the studies was assessed graphically with forest plots and statistically by Chi-square-based Q statistic and I^2 value. Heterogeneity was considered significant at a P value of < 0.10 in Q-test or $I^2 > 40\%$. Statistical analyses

were performed using Stata software (Version 17.0) (Stata Corp, College Station, Texas) and Review Manager Software (v 5.4; Cochrane Collaboration).

Ethical considerations

This manuscript has no plagiarism. Ethical approval was not required due to the design of this study. This study is registered in the PROSPERO (Number: 336923).

Results

Characteristics of included studies

The first using the search terms, we identified 3970 studies that at the end, 9 studies with 660 samples selected for meta-analysis [Figure 1]. These studies were from five countries (Iran, Korean, India, Thailand, and Indonesia). Eight of studies were RCT, and one study was quasi-experimental design. Six of the studies were written in English, two in Persian, and one in Korean language. The authors and country name, main study characteristics, and intensity of labor pain in the three phases in pregnant women illustrated in these nine studies are given in Table 1.

Quality assessment

Table 2 shows studies' quality score. Out of eight studies with RCT design, six studies received scores of 7, 8, and 9, and two other studies received 10 and 11 out of 13 total scores. A study with a quasi-experimental design also received 6 out of 9 total scores [Table 3].

Intensity of labor pain in the pregnant women

Pregnant women in the yoga practice group experienced statistically significantly less labor pain at the beginning of the active phase compared to the control group (SMD: -1.10, 95% CI: -1.61, -0.58, p < 0.001; $I^2 = 89\%$; Figure 2). Yoga interventions also reduced intensity of labor pain in active (SMD: -1.32, 95% CI: -2.03, -0.60, p < 0.001; $I^2 = 92\%$; Figure 3) and transition (SMD: -1.93, 95% CI: -2.87, -0.99, p < 0.001; $I^2 = 92\%$; Figure 4) phases compared to the control group, respectively.

Discussion

This systematic review and meta-analysis were performed to determine the effect of yoga during pregnancy on the intensity of labor pain in pregnant women. The results of a review of 9 clinical trial articles and 660 samples showed that yoga practice reduces the severity of pain in the active phase of labor and the transitional phase.

The results of this study are in line with the study of Riawati (2021) *et al*. In that meta-analysis, where five studies evaluated the effect of yoga exercise on pain intensity, yoga reduced the severity of labor pain in pregnant women compared to pregnant women with routine care.^[17] The results were also in line with the studies of Babbar, *et al*.^[33] and Kathryn Curtis *et al*.^[33]

There are different mechanisms for reducing the severity of labor pain in women who practice yoga during pregnancy. These mechanisms include proper breathing techniques, increased concentration of mind, reduced stress and anxiety, increased flexibility of the perinea, vaginal and sphincter muscles,[3] gate control theory of pain,[30] and increased blood serotonin and endorphins.[38] Yoga practice emphasizes correct breathing, relaxation, and meditation of the mother's body and mind so that the mother can exercise control over pain.[17] Yoga exercises during pregnancy include several phases: pranayama, asana, relaxation, and meditation techniques.^[39] Pranayama is a technique (regular manipulation of breathing) by which the mother practices during pregnancy as well as childbirth to feel relaxed. Relaxation of the body can affect oxygen uptake and ATP secretion for the uterine contraction process so that the cervix opens faster.[39] By regulating inhaling and exhaling, breathing techniques in yoga deliver enough oxygen to the neurons in the brain, and prolonged exhalation reduces exposure to carbon dioxide and other harmful gases, activates the parasympathetic system, and intensifies anxiety and relaxation, thereby reducing pain perception.^[40]

Relaxation techniques help enhance self-awareness, concentration, and energy retention and reduce tension during contractions. Meditation calms the mind to focus on the body.^[17] In a qualitative study (2020), women's perceptions of yoga practice during pregnancy were divided into three categories: "benefits of yoga practice", "self-knowledge, autonomy and self-care", and "empowerment for the moment of delivery".[41] Yoga is associated with physical and psycho-social benefits for pregnant women, including the strengthened pelvic floor, relieved pain, improved breathing, reduced stress and anxiety, boosted confidence, self-esteem, and independence in managing pregnancy and self-care.[41] In various studies, yoga exercises reduced stress, anxiety, and fatigue^[30,31] in pregnant women. The results of a study by I-Hui Lin et al. (2022) showed that practicing yoga reduces stress in pregnant women with and without depression.[31] Also, in a systematic review of 3591 people in 51 studies, Mohammadi et al. (2021) showed that relaxation (meditation) reduces stress and anxiety in people.[42] However, Schlegel R, Richard N, et al. (2020) reported in their review that there is no strong evidence that yoga exercises relieve maternal stress and anxiety during pregnancy.[43] By regulating heart rate and blood pressure, meditation increases alpha brain waves^[44] and strengthens the parts of the brain that are related to emotions, [45] which causes happiness and relaxation, and some researchers believe that meditation reduces mental rumination as well as anxiety and stress.^[46]

During prenatal yoga practice, Asana techniques increase spinal flexibility and cerebrospinal fluid circulation^[25] and facilitate labor by increasing the flexibility of the perineal, vaginal, and sphincter muscles.^[43] Yoga exercises help strengthen the muscles of the back, abdomen, and buttocks

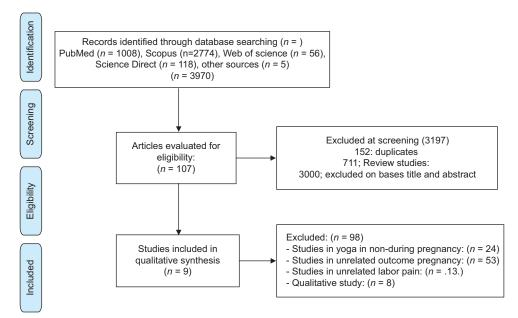


Figure 1: Flow chart of the systematic literature review

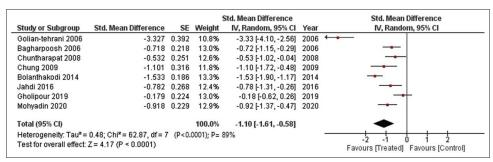


Figure 2: Forest plot for intensity of labor pain at the beginning of the active phase in pregnant women

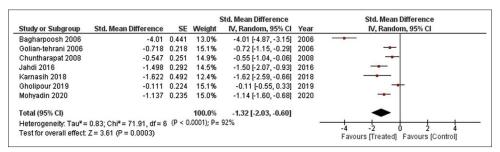


Figure 3: Forest plot for intensity of labor pain at the active phase in pregnant women

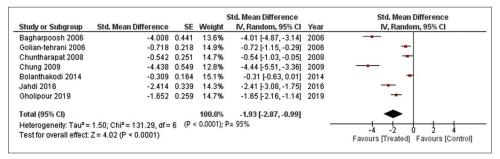


Figure 4: Forest plot for intensity of labor pain at the transition phase in pregnant women

and increase the woman's strength.^[27] Yoga connects the body, mind, and soul. Increasing awareness of the pelvic

floor can help the individual gain new insights into how the body moves, how to improve posture, and how to

					Table 1: 0	Characteris	Table 1: Characteristics of selected studies		
z	Author. Year	Place	Sample	Age (Years) Mean (SD)/rang	Design	Instrument	Instrument Yoga practice	Labor Pain Experimental/Control	Ь
	Jahdi <i>et al.</i> (2016)	Iran	09	27.44 (4.37)	Single blinded RCT	VAS	Yoga asanas, chanting om, breathing awareness, voea Nidra. Dhyana	Dil 3-4 cm: 2.63 (0.90)/3.55 (1.40)**	0.01
								4 h late: 3.90 (1.09)/8.4 (2.40)	0.000*
2		Indonesia	22	27.44	Pre-experimental NPS	NPS	Mattresses, aroma therapies, audio visual/	Active Phase:	
	et al. (2018)						relaxation music and yoga vcd)	6.82 (1,53(/8.91) 0.99)	<0.05
\mathcal{E}	Chuntharapat S	Tilaned	99	NA/18-35	Single blinded	VASPS	Yoga asanas, chanting om, breathing	Dil 3-4 cm:	
	et al. (2008)				RCT		awareness, yoga Nidra, Dhyana	51.79 (10.46)/57.91 (12.83)	<0.05
								2 h late: 67.24 (9.41)/71.91 (7.70)	<0.05
								4 h late: 83.48 (8.89)/88.03 (8.05)	<0.05
4		India	150	23.71 (3.40)	Single blinded	NPS	Yoga asanas, chanting om, breathing	Dil 3-4 cm: 6.43 (1.05)/7.95 (0.93)	<0.001
	Ch et al. (2014)				RCT		awareness, yoga Nidra, Dhyana	Dil 8 cm: 9.43 (0.61)/9.62 (0.62)	0.089
2	Chung Sin Sh	Korean	46	32.6 (3.80)	A quasi	VAS	Based on posture, full body relaxation and	Active Phase:	
	et al. (2009)				experimental		abdominal breathing, and education for	3.73 (0.75)/5.60 (1.03)	< 0.001
					study		pregnant women	Dil 8 cm: 5.21 (0.99)/8.43 (0.27)	<0.001
9		Iran	80	29.75 (7.00)	Single blinded	VAS	Yoga asanas, chanting om, breathing	Dil 4-6 cm: 4.0 (5.46)/5.10 (5.70)	< 0.001
	et al. (2019)				RCT		awareness, yoga Nidra, Dhyana	Dil 6-8 cm: 6.10 (7.45)/7.10 (10.33)	< 0.001
								Dil 8-10 cm: 8.10 (75.51)/9.10 (4.04)	<0.001
7		Iran	84	24.75 (4.22)	RCT	VAS	Physical postures (Asana) accompanied	Dil 4-5 cm: 4.03 (1.99(/5.77 (1.89)	0.001
	et al. (2020)						with breathing ex-excises (pranayama) followed by meditation	2 h late: 6.17 (1.64)/8.14 (1.82)	<0.001
∞		Iran	62	NA/20-30	RCT	VAS	Relaxing the toes and feet and then ankles,	Dil 3-4 cm: 4.50 (2.50/6.25 (2.50)	< 0.001
	et al. (2006)						calves, knees, thighs, lower abdomen, upper	Dil 6-8 cm: 7.03 (3.66(/9.12 (3.66)	<0.001
							abdomen (or chest), snoulders, arms, nand and fingers, neck, face and heads.	Dil 10 cm: 6.96 (2.50)/9.64 (2.50)	<0.001
6	Golian Tehrani	Iran	06	NA/20-35	RCT	VAS		Dil 3-4 cm: 4.0 (4.18)/7.0 (4.18)	<0.001
	Sh <i>et al</i> . (2006)							1 h late: 7.0 (3.07)/8.0 (3.07)	< 0.001
								2 h late: 7.0 (3.07)/10.0 (3.07)	<0.001

**Mean (Standard Deviation)/Mean (Standard Deviation)

	Table 2: Quality assessment of the effect of prenatal yoga on labor pain (RCT*)														
n	Author. Year	1	2	3	4	5	6	7	8	9	10	11	12	13	Total score
1	Jahdi <i>et al.</i> (2016)	1	1	1	0	0	1	1	1	1	1	1	1	1	11
2	Karnasih et al. (2018)	1	0	0	0	0	0	1	1	1	1	1	0	0	6
3	Chuntharapat et al. (2008)	1	0	1	0	1	1	1	1	1	1	1	0	0	9
4	Bolanthn Kodi et al. (2014)	1	0	1	0	1	1	1	1	1	1	1	1	0	10
5	Gholipour et al. (2019)	0	0	1	1	0	1	1	1	1	1	1	0	0	8
6	Golian Tehrani et al. (2006)	0	0	1	1	0	1	1	1	1	1	1	0	0	8
7	Mohyadin et al. (2020)	0	1	1	1	0	1	1	1	1	1	1	0	0	9
8	Bagharpoosh et al. (2006)	0	1	1	1	0	0	1	1	1	1	1	0	0	8

Ranodaized Clinical Trial (RCT)

Table 3: Quality assessment of the effect of prenatal yoga on labor pain (quasi experimental study)

n	Author. Year	1	2	3	4	5	6	7	8	9	Total
											score
1	Chung Sin et al (2009)	1	1	1	1	0	1	1	0	0	6

improve strength and flexibility. Practicing yoga raises the threshold for perceived pain during childbirth and leads to increased secretion of endorphins and serotonin.^[38] In the study by Karimi *et al.* (2018), yoga exercises elevated serotonin in pregnant women.^[38] Also in the study of Sri Sumarni (2022), yoga exercises increased beta-endorphin levels and decreased dysmenorrhea in adolescents.^[47] Studies selected of this review were systematic, conducted in 5 Asian countries (Taiwan, India, Iran, Indonesia, and Thailand). Clinical trial studies in countries with different cultures could give a better interpretation of the results, and the study limitations could be identified.

Conclusion

The results of studies showed that yoga practice during pregnancy reduces the intensity of labor pain in different labor phases. Therefore, maternal yoga practice can be used during pregnancy to reduce the severity of labor pain. Considering the benefits of yoga during pregnancy, it has increasingly been accepted as a self-care activity during pregnancy and in preparation for childbirth. In pregnancy care planning, holding yoga classes seems useful to help the mother to have both physical and psychological preparation for childbirth. Also, using different yoga techniques by reducing the severity of labor will be effective in promoting vaginal delivery and reducing cesarean section. Mothers who practice yoga regularly during pregnancy experience a healthy, comfortable pregnancy and delivery, low labor pains, and mental well-being.

Acknowledgments

This study is registered in the PROSPERO (Number: 336923). The authors would like to thank the Clinical Research Development Department of Amirkola Children's Hospital for their necessary collaboration.

Financial support and sponsorship

Nil.

Conflicts of interest

Nothing to declare.

References

- Johanson R, Newburn M, Macfarlane A. Has the medicalisation of childbirth gone too far? BMJ 2002;324:892-5.
- Satyapriya M, Nagarathna R, Padmalatha V, Nagendra H. Effect of integrated yoga on anxiety, depression and well being in normal pregnancy. Complement Ther Clin Pract 2013;19:230-6.
- 3. Jahdi F, Sheikhan F, Haghani H, Sharifi B, Ghaseminejad A, Khodarahmian M, *et al.* Yoga during pregnancy: The effects on labor pain and delivery outcomes (A randomized controlled trial). Complement Ther Clin Pract 2017;27:1-4.
- Adekunle AA, Isaiah OO. Labour pain perception: Experiences of Nigerian mothers. Pan Afr Med J 2018;30:288.
- Makvandi S, Mirzaiinajmabadi K, Tehranian N, Esmily H, Mirteimoori M. The effect of normal physiologic childbirth on labor pain relief: An interventional study in mother-friendly hospitals. Maedica (Bucur) 2018;13:286-93.
- Ebirim LN, Buowari OY, Ghosh S. Physical and psychological aspects of pain in obstetrics. In: Ghosh S, editor. Pain in Perspective. Intech Open; 2012. doi: 10.5772/53923.
- Gau M-L, Chang C-Y, Tian S-H, Lin K-C. Effects of birth ball exercise on pain and self-efficacy during childbirth: A randomised controlled trial in Taiwan. Midwifery 2011;27:e293-300.
- Roozbahani N, Attarha M, Akbari Torkestani N, Amiri Farahani L, Heidari T. The effect of rose water aromatherapy on reducing labor pain in primiparous women. Complement Med J 2015;5:1042-53.
- Thomson G, Feeley C, Moran VH, Downe S, Oladapo OT. Women's experiences of pharmacological and nonpharmacological pain relief methods for labour and childbirth: A qualitative systematic review. Reprod Health 2019;16:71.
- Mwakawanga DL, Mselle LT, Chikwala VZ, Sirili N. Use of non-pharmacological methods in managing labour pain: Experiences of nurse-midwives in two selected district hospitals in eastern Tanzania. BMC Pregnancy Childbirth 2022;22:376.
- Czech I, Fuchs P, Fuchs A, Lorek M, Tobolska-Lorek D, Drosdzol-Cop A, et al. Pharmacological and non-pharmacological methods of labour pain relief—establishment of effectiveness and comparison. Int J Environ Res Public Health 2018;15:2792.
- Amru DE, Umiyah A, Yastirin PA, Susanti NY, Ningsih DA. Effect of deep breathing techniques on intensity of labor pain in the active phase. Int J Soc Sci World 2021;3:359-64.
- Wu Q, Liu Z, Pang X, Cheng L. Efficacy of five-element music interventions in perinatal mental health and labor pain: A meta-analysis. Complement Ther Clin Pract

- 2020;40:101217.
- Türkmen H, Oran NT. Massage and heat application on labor pain and comfort: A quasi-randomized controlled experimental study. Explore (NY) 2021;17:438-45.
- Akin B, Yilmaz Kocak M, Küçükaydın Z, Güzel K. The effect of showing images of the foetus with the virtual reality glass during labour process on labour pain, birth perception and anxiety. J Clin Nurs 2021;30:2301-8.
- Firouzbakht M, Nikpour M, Salmalian H, Ledari FM, Khafri S. The effect of perinatal education on Iranian mothers' stress and labor pain. Glob J Health Sci 2014;6:61-8.
- Riawati MS, Budihastuti UR, Prasetya H. The effect of prenatal yoga on birth labor duration and pain: A meta analysis. J Matern Child Health 2021;6:327-37.
- Jalilvand M, Souri R, Solimanitabar M. The effectiveness of yoga exercises on anxiety and depression in patients with psoriasis. Neurosci J Shefaye Khatam 2021;9:60-7.
- 19. Stephens I. Medical yoga therapy. Children (Basel) 2017;4:12.
- Shim CS, Lee YS. Effects of a yoga-focused prenatal program on stress, anxiety, self confidence and labor pain in pregnant women with *in vitro* fertilization treatment. J Korean Acad Nurs 2015;62:369-76.
- Campbell V, Nolan M. 'It definitely made a difference': A grounded theory study of yoga for pregnancy and women's self-efficacy for labour. Midwifery 2019;68:74-83.
- Battle CL, Uebelacker LA, Magee SR, Sutton KA, Miller IW. Potential for prenatal yoga to serve as an intervention to treat depression during pregnancy. Women's Health Issues 2015;25:134-41.
- Uebelacker LA, Battle CL, Sutton KA, Magee SR, Miller IW.
 A pilot randomized controlled trial comparing prenatal yoga to perinatal health education for antenatal depression. Arch Women's Ment Health 2016;19:543-7.
- Chuntharapat S, Petpichetchian W, Hatthakit U. Yoga during pregnancy: Effects on maternal comfort, labor pain and birth outcomes. Complement Ther Clin Pract 2008;14:105-15.
- Bolanthakodi C, Raghunandan C, Saili A, Mondal S, Saxena P. Prenatal yoga: Effects on alleviation of labor pain and birth outcomes. J Altern Complement Med 2018;24:1181-8.
- Gholipour S, Memari E, Shojaedin S. Effects of 14 weeks yoga training on labor pain and pregnancy outcomes in primiparous women. Sarem J Med Res 2019;4:93-8.
- Mohyadin E, Ghorashi Z, Molamomanaei Z. The effect of practicing yoga during pregnancy on labor stages length, anxiety and pain: A randomized controlled trial. J Complement Integr Med 2021;18:413-7.
- Bagharpoosh M, Sangestani G, Goudrazi M. Effect of progressive muscle relaxation technique on pain relief during labor. Acta Med Iran 2006;44:187-90.
- Golyan Tehrani S, Vasegh Rahimparvar F, Mehran A, Nickhah E.
 The investigation of transcendental meditation effects on pain and length of active phase of labor in primiparous women.
 J Hayat 2006;12:51-61.
- 30. Kwon R, Kasper K, London S, Haas DM. A systematic review: The effects of yoga on pregnancy. Eur J Obstetr Gynecol

- Reproduct Biol 2020;250:171-7.
- Lin I-H, Huang C-Y, Chou S-H, Shih C-L. Efficacy of prenatal yoga in the treatment of depression and anxiety during pregnancy: A systematic review and meta-analysis. Int J Environ Res Public Health 2022;19:5368.
- Corrigan L, Moran P, McGrath N, Eustace-Cook J, Daly D. The characteristics and effectiveness of pregnancy yoga interventions: A systematic review and meta-analysis. BMC Pregnancy Childbirth 2022;22:250.
- Curtis K, Weinrib A, Katz J. Systematic review of yoga for pregnant women: Current status and future directions. Evid Based Complement Alternat Med 2012;2012:715942.
- Page MJ, McKenzie JE, Bossuyt PM, Boutron I, Hoffmann TC, Mulrow CD, et al. The PRISMA 2020 statement: An updated guideline for reporting systematic reviews. Int J Surg 2021;88:105906.
- 35. Huskisson EC. Measurement of pain. Lancet 1974;304:1127-31.
- JBI Global Wiki. JBI Critical appraisal checklist for randomized controlled trials. Appendix 3.1: JBI Critical appraisal checklist for randomized controlled trials Available from: https://jbiglobal-wiki.refined.site/space/MANUAL.
- 37. Babbar S, Parks-Savage AC, Chauhan SP. Yoga during pregnancy: A review. Am J Perinatol 2012;29:459-64.
- Karimi M, Safapour F. Effect of a period of selected yoga exercises on serum levels of serotonin and dopamine in nonathlete obese women. Journal of Practical Studies of Biosciences in Sport 2018; 6:73-83.
- Karnasih I. The effect of yoga towards birth delivery output. International Journal of Scientific & Technology Research 2018; 7:62-66.
- Parshad O. Role of yoga in stress management. The West Indian Medical Journal 2004; 53:191-194.
- de Campos EA, Narchi NZ, Moreno G. Meanings and perceptions of women regarding the practice of yoga in pregnancy: A qualitative study. Complementary Therapies in Clinical Practice 2020;39:101099.
- Mohammadi S, Zahedi Tajrishi K, Tashkeh M. Effect of exercise and meditation on depression and anxiety reduction: A systematic review and meta-analysis. Iran J Psychiatry Clin Psychol 2021;27:144-61.
- Schlegel R. The effect of yoga on maternal stress and anxiety: A systematic review. JHD 2020;5:223-9.
- Šimić G, Tkalčić M, Vukić V, Mulc D, Španić E, Šagud M, et al. Understanding emotions: Origins and roles of the amygdala. Biomolecules 2021;11:823.
- 49. Mota-Pereira J, Silverio J, Carvalho S, Ribeiro JC, Fonte D, Ramos J. Moderate exercise improves depression parameters in treatment-resistant patients with major depressive disorder. Journal of psychiatric research 2011;45:1005-1011.
- Won J-S, Kim J-H. Study on ego states in the view of transactional analysis, coping style and health states of nursing students. Journal of East-West Nursing Research 2002;7:68-81.
- 47. Moss AS, Wintering N, Roggenkamp H, Khalsa DS, Waldman MR, Monti D, et al. Effects of an 8-week meditation program on mood and anxiety in patients with memory loss. The journal of Alternative and complementary medicine 2012;18:48