

#### **Taxonomic Paper**

# New records of two lycaenid butterfly species (Lepidoptera: Lycaenidae) in China, with the description of a new subspecies

Sixun Ge<sup>‡</sup>, Zhuoheng Jiang<sup>§</sup>, Lili Ren<sup>‡</sup>, Shaoji Hu<sup>l</sup>

- ‡ College of Forestry, Beijing Forestry University, Beijing, China
- § School of Science, Westlake University, Hangzhou, China Institute of International Rivers and Eco-security, Yunnan University, Kunming, China

Corresponding author: Lili Ren (lily\_ren@bjfu.edu.cn), Shaoji Hu (shaojihu@hotmail.com)

Academic editor: Martin Wiemers

Received: 24 May 2021 | Accepted: 09 Jun 2021 | Published: 16 Jun 2021

Citation: Ge S, Jiang Z, Ren L, Hu S (2021) New records of two lycaenid butterfly species (Lepidoptera: Lycaenidae) in China, with the description of a new subspecies. Biodiversity Data Journal 9: e69073.

https://doi.org/10.3897/BDJ.9.e69073

ZooBank: urn:lsid:zoobank.org:pub:5088EA5A-7640-441E-8010-121D0401904D

#### Abstract

#### Background

The family Lycaenidae is the second-largest group of butterflies which contains about one third of the known species of Papilionoidea. The genera *Tajuria* Moore, [1881] and *Drupadia* Moore, 1884 are both mainly found in the Oriental and Australian realms. In a very recent expedition to south-west China in Xishuangbanna (Yunnan Province), specimens of *T. sekii* Saito, 2005 and *D. scaeva* (Hewitson, 1869) were collected for the first time, a new subspecies of the former: *T. sekii sisyphus* ssp. nov., is described and illustrated and the latter species comprises the first record of the genus *Drupadia* in China.

### **New information**

A new subspecies of *T. sekii* Saito, 2005, *T. sekii sisyphus* ssp. nov., is described and illustrated. The species *T. sekii* Saito, 2005 and *D. scaeva* (Hewitson, 1869) are first

recorded in China and the latter comprises the first record of the genus *Drupadia* in China. Relevant details are presented for the species.

# Keywords

*Tajuria sekii, Drupadia scaeva*, Lycaenidae, Yunnan, new record, new subspecies, Oriental Region

# Introduction

The family Lycaenidae is the second largest family of butterflies, which includes over 6,000 species (Pierce et al. 2002). Lycaenidae harbours a high species diversity and plays an important role in many ecosystems (Sharma and Sharma 2021). The adults are of small size, but brightly coloured and almost always with metallic iridescence on the uppersides, especially in males (Shou et al. 2006).

The genus *Tajuria* contains more than 30 species, most of which have shiny bluish to violet iridescence on the upperside of the wings. This genus is mainly found in the Indo-Malayan Realm, while the Indo-China Peninsula is the centre of species diversity (Corbet 1940).

The genus *Drupadia* contains 12 known species and can be found from northeast Himalaya to the Philippines (Cowan 1974, Shou et al. 2006). To date, there is no official record of this genus in China.

In this contribution, specimens of *T. sekii* Saito, 2005 and *D. scaeva* (Hewitson, 1869) were first collected in Yunnan Province and a new subspecies, *T. sekii sisyphus* ssp. nov., is described and illustrated.

# Materials and methods

Photographs of the adults were taken by an Olympus E-M1 digital camera with a M. ZUIKO DIGITAL ED 60 mm F2.8 Macro lens. To examine the male genitalia, the abdomen was removed and soaked in 10% potassium hydroxide solution at room temperature for about 24 hours and was dissected under a Nikon SMZ18 stereoscope, following Hu et al. (2018). The genitalia preparation was photographed by a Nikon D7500 digital camera mounted to the stereoscope. All photographs were adjusted in Adobe Photoshop CC (Adobe Systems Inc., San Jose, CA, USA). Specimens are deposited in the insect collection, Department of Forest Protection, Beijing Forestry University (BFU), Beijing, China.

# Taxon treatments

# Drupadia scaeva (Hewitson, 1869)

#### Material

a. scientificName: Drupadia scaeva (Hewitson, 1869); kingdom: Animalia; phylum: Arthropoda; class: Insecta; order: Lepidoptera; family: Lycaenidae; taxonRank: species; genus: Drupadia; specificEpithet: scaeva; scientificNameAuthorship: (Hewitson, 1869); country: China; stateProvince: Yunnan Province; county: Mengla Country; locality: Menglun township; maximumElevationInMeters: 800 m a.s.l.; verbatimCoordinates: 21°9629' N, 101°2073' E; samplingProtocol: sweep net; year: 2021; month: 4; day: 24; habitat: Rain Forest; individualCount: 3; sex: 3 males; lifeStage: adult; recordedBy: Si-Xun Ge; Zhuo-Heng Jiang; identifiedBy: Shao-Ji Hu; dateIdentified: 2021; basisOfRecord: PreservedSpecimen

#### Description

Male (Fig. 1): Fore-wing length 12 mm. Upperside: Fore-wing entirely blackish-brown. Hind-wing blackish-brown with oval orange patch on the costal margin. The lower part of hind-wing iridescent blue, with two black spots surrounded by whitish lines distally in spaces 2 and 1b. Tails blackish with white tips. Underside: Both wings greyish-white with scattered irregular dark markings. Fore-wing with large greyish sub-quadrilateral apical spot; outer marginal area from veins M3 to 2A pale orange, with three dark parallel wavy striae narrowly developed. Two basal spots in the discocell and a small dark spot distinctly developed within the space 1b proximally. Hind-wing whitish, with delicate dark spots and stripes. The greyish apical spot large, with scattered wavy striae; five irregular spots present in tornal area; dark markings at the ends of both discocells strongly developed as parallel wavy striae; two tornal spots in spaces 2 and 1a, with light bluish scales in spaces 1a, 1b and 2.



Figure 1. doi
Male of *Drupadia scaeva* (Hewitson, 1869) collected in Menglun Township, Mengla County,

Xishuangbanna, Yunnan, China.

**Male genitalia** (Fig. 2): Highly sclerotised. Ring straight of moderate width; tegumen extends into two triangular-shaped long lobes, elongated as flattened tips distally in the lateral view. Valve triangulate, rather elongated distally with a slightly curved pointed tip. Aedeagus rather strong, dorsally curved with a radian in the lateral view. Juxta small, round disc-shaped in posterior view.

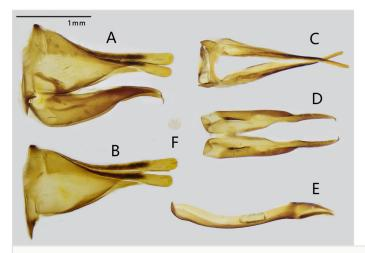


Figure 2. doi

Male genitalia of *D. scaeva*: **A.** entire genitalia (except aedeagus); **B.** lateral view of ring and tegumen; **C.** dorsal view of tegumen; **D.** ventral view of valves; **E.** lateral view of aedeagus; **F.** posterior view of juxta.

#### Distribution

Myanmar; Thailand; Singapore; India; Bhutan; Laos; Vietnam; China (new record)

#### **Notes**

We tentatively identified specimens collected in this study as ssp. *cooperi*, with the bluish scales in the centre of fore-wings absent and a relatively limited violet area on hind-wings.

# Tajuria sekii sisyphus Ge & Jiang, subsp. n.

ZooBank 69624BFA-969D-44FC-9ED6-CFC6BEB9E2B5

#### **Materials**

#### Holotype:

a. country: China; countryCode: CN; stateProvince: Yunnan; county: Mengla Country; locality: Menglun township; verbatimElevation: 800 m; verbatimCoordinates: 21°9629′ N, 101°2073′ E; samplingProtocol: sweep net; year: 2021; month: 4; day: 24; habitat: Rain Forest; individualCount: 1; sex: male; lifeStage: adult; recordedBy: Si-Xun Ge;

disposition: in collection; identifiedBy: Si-Xun Ge; dateIdentified: 2021; basisOfRecord: PreservedSpecimen

#### Paratype:

a. country: China; countryCode: CN; stateProvince: Yunnan; county: Mengla Country; locality: Menglun township; verbatimElevation: 800 m; verbatimCoordinates: 21°9629′ N, 101°2073′ E; samplingProtocol: sweep net; year: 2021; month: 4; day: 24; habitat: Rain Forest; individualCount: 4; sex: 4 females; lifeStage: adult; recordedBy: Si-Xun Ge; Zhuo-Heng Jiang; disposition: in collection; identifiedBy: Si-Xun Ge; dateIdentified: 2021; basisOfRecord: PreservedSpecimen

# Description

Male (Fig. 3): Fore-wing length 13 mm. Upperside: Both wings shiny royal blue, fore-wing with veins black partly suffused with blue scales. Black border broadening at apex rather developed, from costal to tornal angle with most parts of space 2 blackish and space 3 completely blackish. Hind-wing ground colour as in fore-wing with costal margin pale brownish and extremely narrow blackish border; tails blackish with white tips; orange spot about 1/3 of tornal lobe or less, with caudal portion greyish. Underside: Pale greyish-brown, with narrow dark brownish post-discal striae almost parallel to outer margins on both wings. Dark markings at ends of both discocells absent. Tornus of hind-wing grey, with distinct black spots in spaces 2 and 1a crowned by prominent orange proximally.



Figure 3. doi

Tajuria sekii sisyphus ssp. nov., (Holotype, male).

Male genitalia (Fig. 4): Highly sclerotised. Ring straight and broad in width, extends into two falx-shaped lobes distally; tegumen broad and short, with two lobes, a pair of blunt teeth with long setae in dorsal view and truncated end in lateral view. Valve quadrilateral, elongated distally with pointed tip covered by long sparse setae. Aedeagus slender and ventrally curved in the middle. Juxta hoof-shaped in posterior view.




Figure 4. doi

Male genitalia of *T. sekii sisyphus* ssp. nov.: **A.** entire genitalia (except aedeagus); **B.** lateral view of ring and tegumen; **C.** ventral view of valves; **D.** lateral view of aedeagus; **E.** dorsal view of tegumen; **F.** posterior view of juxta.

Female (Fig. 5): Fore-wing length 13 mm. Resembles male, but with blue area relatively more reduced and wing shape broader and more rounded, hind-wing with tornal black spot in space 2.




Figure 5. doi

Tajuria sekii sisyphus ssp. nov., (Paratype, female).

#### Diagnosis

*Tajuria sekii sisyphus* ssp. nov. can be distinguished from the nominotypical subspecies by the combination of the following characteristics: 1) Blue areas of both sexes are more reduced, especially in female, 2) Hindwing with tornal black spot in space 2 on the upperside of females, while absent in nominotypical subspecies and 3) Compared

to the nominotypical subspecies, females of the new subspecies with both wings broader and more rounded.

### Etymology

The subspecies name is derived from the name of a man in Greek mythology, who also appears in *The Myth of Sisyphus*. The process of scientific research is just like the act of rolling the boulder up the hill. However, the description of each new taxon is exciting enough. "Each atom of that stone, each mineral flake of that night-filled mountain, in itself forms a world. The struggle itself toward the heights is enough to fill a man's heart. One must imagine Sisyphus happy." The subspecies name is treated as a noun in apposition.

#### Distribution

The nominotypical subspecies can be found in Thailand, Vietnam and Laos, while ssp. *sisyphus* is only known from China.

# Discussion

China is a country with mega-biodiversity of butterflies, especially the southwest mountainous part (Wang et al. 2020). Yunnan Province harbours great species richness with a lot of new taxa and new records of lycaenid butterflies discovered in recent times (Hu and Zhang 2009, Hu and Zhang 2010, Hu et al. 2012a, Hu et al. 2012b, Zhang et al. 2020).

Before this contribution, photos of *D. scaeva* had already been taken by nature lovers in Xishuangbanna Prefecture, while there has been no official publication of this species in China. In this expedition, specimens of *D. scaeva* were collected and it was confirmed that the species is, indeed, present in China.

The genus *Tajuria* has a high diversity in Oriental and Australian Realms. However, systematic studies on this genus are still very limited, even in recent years; therefore, the definition of some species is still unresolved. We speculate that there should be more species of *Tajuria* to be found in China.

# Acknowledgements

This study was funded by the China BON-Butterflies of the Ministry of Ecology and Environment of P. R. China (SDZXWJZ01013).

We wish to express our gratitude to Prof. Shi-Xiang Zong (Beijing Forestry University, Beijing) for his support for this study; we thank Adam M. Cotton (Chiang Mai, Thailand) for improving the earlier drafts of this article and Hao-Miao Zhang (Kunming Institute of Zoology, CAS, Kunming) for kind assistance in specimen collection.

# References

 Corbet AS (1940) A revision of the Malayan species of *Tajuria* Mre. (Lepidoptera: Lycaenidae). Proceedings of the Royal Entomological Society of London 90: 107-120. https://doi.org/10.1111/j.1365-2311.1940.tb00744.x

- Cowan CF (1974) The Indo-Oriental genus *Drupadia* Moore (Lepidoptera: Lycaenidae).
   Bulletin of the British Museum (Natural History) 29 (6): 281-356.
- Hu SJ, Zhang X (2009) New records and corrections of butterflies in Yunnan Province I.
   Sichuan Journal of Zoology 28 (4): 596-597. [In Chinese].
- Hu SJ, Zhang X (2010) New records and corrections of butterflies in Yunnan Province
   II. Sichuan Journal of Zoology 29 (5): 574-577. [In Chinese].
- Hu SJ, Zhu JQ, Zhang X (2012a) Five new records of butterflies (Lepidoptera: Lycaenidae &Hesperiidae) from tropical Yunnan, China. LepCey 1: 32-36.
- Hu SJ, Zhu JQ, Zhang X (2012b) New records of butterflies from China (Lepidoptera: Rhopalocera): one genus and four species. Sichuan Journal of Zoology 31 (1): 98-101. [In Chinese].
- Hu SJ, Cotton AM, Condamine FL, Duan K, et al. (2018) Revision of *Pazala* Moore, 1888: The Graphium (Pazala) mandarinus (Oberthür,1879) group, with treatments of known taxa and descriptions of new species and new subspecies (Lepidoptera: Papilionidae). Zootaxa 4441 (3): 401-446. https://doi.org/10.11646/zootaxa.4441.3.1
- Pierce NE, Braby MF, Heath A, Lohman DJ, et al. (2002) The ecology and evolution of ant association in the Lycaenidae (Lepidoptera). Annual Review of Entomology 47: 733-771.
- Sharma N, Sharma S (2021) Assemblages and seasonal patterns in butterflies across different ecosystems in a sub-tropical zone of Jammu Shiwaliks, Jammu and Kashmir, India. Tropical Ecology 62 (5).
- Shou JX, Zhou Y, Li YF (2006) Systematic butterfly names of the World. Shaanxi Science and Technology Press, Xi'an, 36-37 pp. [In Chinese].
- Wang WL, Suman DO, Zhang HH, Xu ZB, et al. (2020) Butterfly conservation in China: from science to action. Insects 11 (10): 661. https://doi.org/10.3390/insects11100661
- Zhang HH, Zhu JQ, Dong RH, Yue YS, et al. (2020) New records of butterflies from China (Lepidoptera: Rhopalocera): two genera and seven species. Sichuan Journal of Zoology 39 (2): 214-220. [In Chinese].