Check for updates

OPEN ACCESS

EDITED BY May C. Wang, University of California, Los Angeles, United States

REVIEWED BY Xiuhua Shen, Shanghai Jiao Tong University, China João Lima, Coimbra School of Health Technology, Portugal

*CORRESPONDENCE António Raposo antonio.raposo@ulusofona.pt Heesup Han heesup.han@gmail.com

SPECIALTY SECTION

This article was submitted to Public Health and Nutrition, a section of the journal Frontiers in Public Health

RECEIVED 08 June 2022 ACCEPTED 13 October 2022 PUBLISHED 31 October 2022

CITATION

Romão B, Botelho RBA, Nakano EY, Borges VRP, de Holanda MEM, Raposo A, Han H, Gil-Marín M, Ariza-Montes A and Zandonadi RP (2022) Vegan milk and egg alternatives commercialized in Brazil: A study of the nutritional composition and main ingredients. *Front. Public Health* 10:964734.

doi: 10.3389/fpubh.2022.964734

COPYRIGHT

© 2022 Romão, Botelho, Nakano, Borges, de Holanda, Raposo, Han, Gil-Marín, Ariza-Montes and Zandonadi. This is an open-access article distributed under the terms of the Creative Commons Attribution License (CC BY). The use, distribution or reproduction in other forums is permitted, provided the original author(s) and the copyright owner(s) are credited and that the original publication in this journal is cited, in accordance with accepted academic practice. No use, distribution or reproduction is permitted which does not comply with these terms.

Vegan milk and egg alternatives commercialized in Brazil: A study of the nutritional composition and main ingredients

Bernardo Romão¹, Raquel Braz Assunção Botelho¹, Eduardo Yoshio Nakano², Vinícius Ruela Pereira Borges³, Maria Eduarda Machado de Holanda³, António Raposo^{4*}, Heesup Han^{5*}, Miseldra Gil-Marín⁶, Antonio Ariza-Montes⁷ and Renata Puppin Zandonadi¹

¹Department of Nutrition, University of Brasília, Brasília, Brazil, ²Department of Statistics, University of Brasília, Brazil, ³Department of Computer Science, University of Brasília, Brasília, Brazil, ⁴CBIOS (Research Center for Biosciences and Health Technologies), Universidade Lusófona de Humanidades e Tecnologias, Lisboa, Portugal, ⁵College of Hospitality and Tourism Management, Sejong University, Seoul, South Korea, ⁶Public Policy Observatory, Universidad Autónoma de Chile, Santiago, Chile, ⁷Social Matters Research Group, Universidad Loyola Andalucía, Córdoba, Spain

Worldwide, there is an increasing demand for plant-based food due to sustainable, health, ethical, religious, philosophical, and economic reasons. In Brazil, 14% of the population declares themselves vegetarians, and a noticeable increase in the consumption of vegan products is also noted. Substitution of animal dairy and egg is challenging from both sensory and nutritional aspects. Yet, there are no data regarding the nutritional value and ingredients of Brazilian commercial dairy and egg substitutes. Therefore, this study aimed to analyze the nutritional composition and used ingredients in Brazilian commercial vegan alternatives to dairy and eggs to provide information for Brazilian consumers of these products. A cross-sectional quantitative study was carried out in three steps: (i) sample mapping. (ii) data collection, and (iii) statistical analysis. A total of 152 samples were included. No differences were found between the energy value and total fat of vegan products and their animal counterparts. Vegan products showed higher amounts of carbohydrates and dietary fiber, and only the vegan versions of beverages and cheeses showed less protein than their counterparts. Cashews, rice, coconut, and soy were the most used ingredients in dairy substitutes. Emulsions of oil, starch, and isolated protein were used in vegan egg products. Most vegan beverages presented sugar in their composition. Vegan alternatives of dairy and eggs might be suitable for substituting their animal counterparts, but given that traditional versions of cheeses and milk are sources of protein in omnivorous diets, for equivalent nutritional replacement in vegan products, it is necessary to improve the protein content of their vegan counterparts.

KEYWORDS

vegan products, dairy alternatives, egg substitutes, plant-based protein, dairy-free cheese

Introduction

Worldwide, there is increasing demand for plant-based food as an increasing number of people adopt vegan or vegetarian diets for sustainable, health, ethical, religious, philosophical, and/or economic reasons (1, 2). Vegetarianism is spreading across continents, with prevalences of 19% in Asia, 16% in Africa, 8% in 50 South and Central America, 6% in North America, and only 5% in Europe (3). In Brazil, 14% of the population identifies as vegetarians (4). Plant-based foods have been commercialized and marketed to meet the demand of vegans and vegetarians, as well as by individuals who suffer from lactose intolerance or are allergic to cow's milk or eggs (5, 6). Substitution of dairy and egg products is challenging from both sensory and nutritional aspects, raising questions about the nutritional value and ingredients of Brazilian commercial dairy and egg substitutes.

Cow's milk is a common staple food, and its consumption is present in the dietary habit of almost 6 billion people (7, 8). In countries such as India, the European Union-EU), and the United States-US), its yearly consumption revolves between 83 to 21 million metric tons (7). In addition to its consumption in the unprocessed form, milk derivatives such as yogurts and cheeses are highly present in the dietary habit of the overall world population (9). Chicken eggs are another staple food in the world's food habit, with its consumption being an average of 161 eggs per capita/year (10). Both foods stand out for their nutritional quality as they are sources of high biological value proteins, saturated fats, vitamins, and minerals (11, 12). Yet, milk and eggs and their derivatives contribute to desirable technological and sensory characteristics in various food preparations (13). Therefore, finding alternatives to milk and eggs in food is challenging, and the food industry is constantly searching for plantbased alternatives.

The use of plant-based milk alternatives has already been implemented since the end of the 20th century, and currently, it constitutes a market valued at around 3.9 billion dollars (USD) (14). As for the egg substitutes, although there is no data regarding the market value for this specific subject, projections regarding the plant-based alternatives market demonstrate continuous growth, especially in the Americas and Europe (15, 16). Consumers often look for options that sensorily mimics the characteristics of cow's milk and eggs. However, since these characteristics depend on intrinsic compounds of animal origin, there may be divergences in their plant-based counterparts' nutritional value and ingredient list (17-19). Commonly, plantbased milk alternatives consist of water-soluble extracts based on soybeans, cashews, almonds, coconut, hazelnuts, pseudocereals, and legumes (17). For egg substitutes, different ingredients are used according to the product's characteristics; usually, it consists of emulsions of vegetable fats or isolated vegetable proteins (20-22).

Multiple studies have described the nutritional composition of plant-based cow's milk alternatives, mainly from versions developed by researchers (12, 23-34). In general, lower protein, energy, and calcium concentrations were noted, with beneficial bioactive compounds such as β -sitosterol and β -glucan (17, 32). However, few studies have analyzed the nutritional composition and ingredients of both vegan milk derivatives and vegetable alternatives for egg-based products, especially regarding versions marketed and available to the population (9, 35-37). Therefore, there is a knowledge gap in this data. To our best knowledge, there are no studies conducted in Brazil on the nutritional composition and ingredients used in commercial vegan substitutes for dairy and eggs. So this study aimed to analyze the nutritional value and ingredients as described in data offered by food labels to provide information for consumers of vegan alternatives for dairy and eggs.

Materials and methods

A quantitative, comparative cross-sectional study was performed in three steps: (i) sample mapping. (ii) data collection and classification, and (iii) statistical analysis.

Sample mapping

The inclusion criteria for the milk and egg substitute samples in the study were (i) products sold in market chains with coverage in Brazil's five regions and/or food stores with national or regional coverage and (ii) products with the "Vegan Product" seal, provided by the Brazilian Vegetarian Society (SVB^(K)). Fresh food and vegan products that do not intend to mimic animal-based milk or eggs were not included. The Brazilian law classifies as "Light" a product with a 25% reduction of a component; and as "Diet," a product with total exclusion of a component (38). In this manner, products with nutritional claims of "Light" and "Diet" on salt, sodium, sugar, or total fat were excluded to avoid possible bias in the results (38). Ecommerce was consulted through search platforms (Google^(K); Bing^(K)), Brazilian online vegan products resellers, and on social media (Instagram^{\mathbb{R}}, Facebook^{\mathbb{R}}, and Twitter^{\mathbb{R}}) through hashtags and nominal searches to achieve national coverage of the milk and egg substitutes sold in the Brazilian market. The investigation was conducted from February 1st, 2021, to January 1st, 2022. The search was conducted in 4 stages, following a previously established protocol (39): (i) first, a researcher searched for vegan products; (ii) then a second researcher repeated the search process and analyzed if there were any missing products according to the established criteria; (iii) as a result, two independent academics double-checked the precision of the extracted data; and (iv) finally, a third coordinating researcher critically analyzed the data, determining the final

group of samples. After the search, the included milk alternatives were classified as beverages, yogurts, and cheese, and the egg alternatives as mayonnaise and eggs. For comparison purposes, manufacturers of the best-selling animal products in Brazil were mapped, according to the Brazilian Association of Animal Proteins (BAAP[®]). Subsequently, three samples corresponding to each category of vegan products were included for further comparison of the nutritional composition.

Data collection

Data collection was performed according to previous studies (9, 36, 37, 39, 40). The qualitative and quantitative data reported on the products' food labels were recorded, including firm name, brand name, descriptive name, ingredient list, nutrient information, and serving size. Information about the ingredients and nutrient values was collected from the food label. According to the Brazilian legislation, it is mandatory to describe the serving size (g), energy value (kcal), carbohydrates (g), added sugars (g), proteins (g), fats (g), saturated fats (g), dietary fiber (g) and sodium (mg) (38). Nutrients with an optional declaration, such as added sugar (g) were also collected when available. The nutritional value of powdered versions of beverages (e.g., Powdered soy milk) was included proportionally as the concentration of nutrients according to their label suggested dilution. For standardiation and comparison purposes, all values were converted to a serving size of 100 g. According to Brazilian legislation, nutritional labels can be based on food composition tables and present a discrepancy level of 20% (for more or less) between its actual chemical composition and that described on the label (38). Thus, possible divergences may be present, as evidenced by other studies utilizing food labels as their information source (9, 19, 37, 39, 40).

Statistical analysis

Data regarding the included samples' energy value (kcal), carbohydrates (g), added sugars (g), proteins (g), fats (g), saturated fats (g), dietary fiber (g), and sodium (mg) were calculated on their respective means \pm standard deviations (SD). A comparison between nutritional values of milk and egg substitutes and their respective animal protein-based products was performed using a non-parametric Mann-Whitney' test with a confidence level of 95% (p < 0.05). Two-tailed hypotheses were considered in the test. Microsoft Excel[®] (USA, 2021) and SPSS[®] version 22.0 (IBM SPSS Statistics, Version 22.0, IBM corp., Chicago, IL USA, 2020) were used to perform the tests.

For graphical visualization, a word cloud was generated with the utilized ingredients of vegan milk and egg analogs, given that higher frequencies are represented with more prominent words in the cloud (Wordclouds[®], 2022) (41). For word cloud generation, protein sources were grouped according to their main matrix; for example, coconut cream, shredded coconut, and dry coconut were all classified as "coconut." The range of the nutritional values was expressed visually through the parallel coordinate's technique, where the minimum and maximum values are depicted at the bottom and the top of the axis, respectively (42). Furthermore, information regarding the ingredients was represented by percentages in a heatmap where the color indicates the ingredient's presence according to the stipulated categories. GraphPad Prism[®], (San Diego, CA, USA, 2022) was used to generate the heatmaps.

Results

A total of 152 samples were included in the study. From all samples, 89.47% were vegan alternatives of milk derivatives (n = 136), given that from all samples, 52% were classified as beverages (n = 80), 7.2% as yogurts (n = 11), and 29.6% as cheese (n = 45). 10.52% of the samples were classified as egg replacers (n = 16), given that from all included products, 9.2% were classified as mayonnaise (n = 14) and 1.3% as eggs (n =2). Table 1 presents the vegan and animal samples' energy value (kcal), carbohydrates (g), proteins (g), fats (g), saturated fats (g), dietary fiber (g), and sodium (mg) by means and standard deviations (SD). Complete information regarding nutritional value, ingredient list, and serving size in all included samples is available in the Supplementary Table S1.

No differences between vegan and animal products regarding energy values (kcal) were found. Cheese and eggs vegan options presented higher carbohydrates than their animal counterparts. The vegan cheese alternatives presented an average of 389% more carbohydrates than their counterparts; vegan eggs presented 339% more carbohydrates than their animal counterparts.

Animal products presented higher protein concentrations than vegan alternatives only in the categories of beverages and cheese. A difference of 61% in protein content was found between vegan and animal beverage samples, while in the cheese category, the difference was 93%.

No differences were found in total fat between vegan and animal samples. Greater concentrations of saturated fats were found in the animal counterparts of mayonnaise (21.67 ± 25.04 g/100 g) and eggs ($12.6 \pm 1.64/100$ g); statistical differences were found only in these groups.

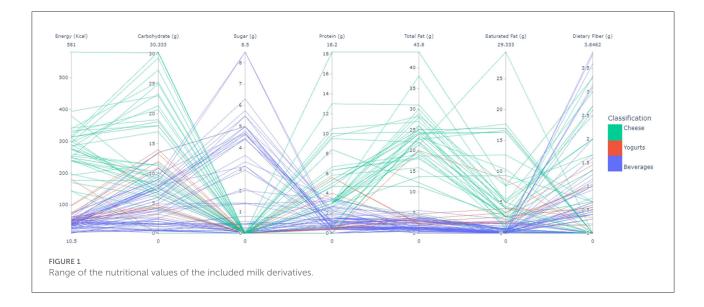
Yogurt and egg vegan alternatives presented higher dietary fiber than their animal counterparts (Table 1). Animal-based beverages and yogurts presented higher amounts of sodium than their vegan counterparts. There were no significant differences between other animal and vegan products.

A comparison between the range of the nutritional values of the evaluated samples (standardized per 100 g of product,

Samples	Energy (Kcal)			Carbohydrates (g)			Protein (g)			Total Fat (g)			Saturated Fat (g)			Dietary Fiber (g)			Sodium (mg)		
	Vegan	Animal	р	Vegan	Animal	р	Vegan	Animal	р	Vegan	Animal	р	Vegan	Animal	р	Vegan	Animal	р	Vegan	Animal	р
Beverages	40.80	46.00	0.602	$5.31 \pm$	$4.63 \pm$	0.918	$1.05 \pm$	3.10 ±	0.002	$1.69 \pm$	$1.50 \pm$	0.918	$0.37 \pm$	$1.05 \pm$	0.304	$0.63 \pm$	0 ± 0	0.098	30.65	69.33	0.05
	±	±		3.77	0.32		0.87	0.10		1.27	1.50		0.50	1.00		0.95			±	± 1.53	
	14.36	11.95																	22.88		
Yogurts	78.52	70.31	1,000	$7.56 \pm$	$8.51~\pm$	0.368	$1.70~\pm$	$3.74~\pm$	0.225	$4.67~\pm$	$2.31\pm$	0.769	$3.31\pm$	$1.41 \pm$	0.06	0.69 ±	0 ± 0	0.011	37.43	85.66	0.032
	±	±		4.92	5.88		2.21	0.23		5.16	2.11		1.96	1.31		0.49			±	±	
	37.98	32.94																	39.87	52.13	
Cheese	281.89	265.56	0.657	13.97	2.89 ±	0.001	5.11 ±	9.89 ±	0.032	27.85	23.89	0.873	$6.81 \pm$	14.78	0.066	$0.95 \pm$	0 ± 0	0.156	348.43	445.56	0.213
	±	± 5.09		± 8.23	0.77		4.24	1.84		±	± 0.19		6.28	± 0.96		1.15			±	±	
	87.24									33.97									268.48	56.80	
Mayonnaise	320.36	391.67	0.591	$4.62 \pm$	$8.33 \ \pm$	0.068	$2.77 \pm$	0 ± 0	0.197	31.68	40.28	0.509	$4.27 \pm$	21.67	0.012	55.95	0 ± 0	0.859	597.74	830.56	0.244
	±	±		3.98	0.83		5.43			±	±		3.75	±		±			±	±	
	145.56	250.97								18.63	29.37			25.04		209.35			221.7	258.92	
Eggs	325.00	557.48	0.2	25.07	5.61 ±	0.02	42.64	45.27	0.8	12.57	38.62	0.2	0 ± 0	12.6 ±	0.02	13.43	0 ± 0	0.02	240.00	507.52	0.4
	±	±		±	3.42		± 2.32	± 5.02		±6.46	± 3.96			1.64		± 0.81			±	±	
	106.07	45.15		11.21															339.41	25.09	

TABLE 1 Means and standard deviations (SD) of the nutritional values per 100 g of serving of the included samples.

It is considered statistically different when p<0.05, at Mann-whitney's test, with results highlighted in bold numbers.



maximum and minimum values) according to their categories is presented in Figure 1 for beverages, yogurts, and cheese and Figure 2 for mayonnaise and eggs. Figure 1 highlights that most vegan beverages tend to present energy values lower than 100 kcal/100 g: up to 14% of carbohydrates, up to 4% of protein, up to 5.2% of total fat, up to 2.5% of saturated fat, and up to 4% of dietary fiber. The sugar content varied greatly in samples, from 0 to 8.5%. In yogurts, the samples' energy values ranged from 70-100 kcal/100 g: up to 7% of carbohydrates, 2% of protein, 5% of total fat, 2% of saturated fat, and 0.7% of dietary fiber. As for cheese, the included samples' energy values ranged from 180– 300 kcal/100 g, presenting up to 14% carbohydrates, 5% protein, 28% total fat, 7% saturated fat, and 1% of dietary fiber.

In Figure 2, mayonnaise presented energy values ranging from 186 to591 kcal/100 g, presenting carbohydrates, protein, total fat, saturated and dietary fiber of 13, 2, 30, 4, and 13%.

The word clouds generated from the frequencies of the ingredients of the included samples is expressed in Figure 3 for the milk derivatives (beverages, yogurts, and cheese) and Figure 4 for egg replacers, mayonnaise, and eggs.

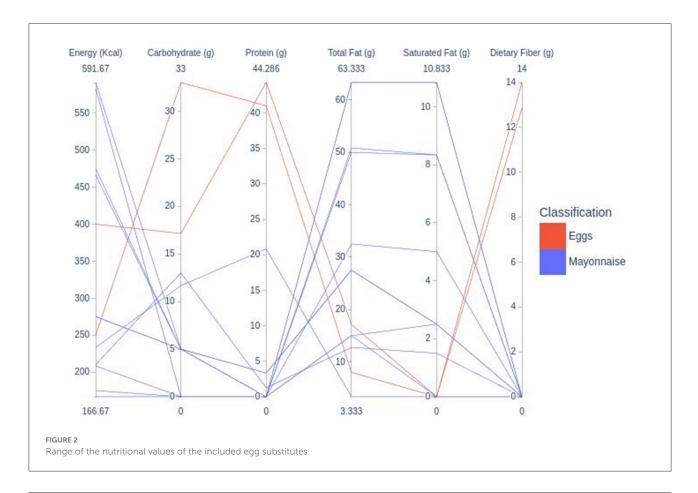
Among the vegan milk derivatives (89.4% of the samples), the most used ingredient was water, present in 81.6% of the samples, followed by salt, present in 68%. Sugar was present in 60% of the samples. Regarding the main matrixes utilized in these products, cashews were the most used (38.2% of the samples), followed by coconut (22%), rice (16.9%), oats (14.7%), soy (13.9%), almonds (13.2%), pea protein (11.7%), peanuts (5.14%), and carob (2.9%). Combinations of two or more sources functioning as main matrixes were found in 17% of the samples, being the combination of rice and coconut, the most frequent one (56%), coconut and cashews (26%), oats and cashews (14%), and soy and pea protein (11%). Coconut oil was the most used fat source (25% of the samples), followed by soy oil, only 2.9%. Food additives such as natural aroma [volatile molecules


with aromatic properties extracted from natural products (38)], calcium carbonate, tricalcium phosphate, sodium citrate, and potassium citrate were used in 49.2, 35, 22.7, 3.6, and 3.6%, respectively. Also, thickeners and gums were used, in the form of gellan gum (26.4%), xanthan gum (18.3%), modified starch (13.9%), polydextrose (5.1%), tara gum (4.4%), inulin (2.9%), carob gum (2.9%) and Arabic gum (2.9%).

Regarding the egg replacers, salt and vinegar were present in 100% of the samples, followed by lactic acid (85%), starch (72%), lime juice (71%), mustard (71.4%), garlic (71.4%), sugar (64.2%), potassium sorbate (64.2%), calcium disodium (64.2%), unspecified vegetable oil (42.8%), natural aroma (42.8%), canola oil (35.7%) and pea protein (35.7%).

The percentual distribution of the frequency of ingredients in the group of milk derivatives with frequencies higher than 1.5% among specified categories is described in the heatmap in Figure 5. The heatmap of egg and mayonnaise was not constructed due to the low number of samples in the market.

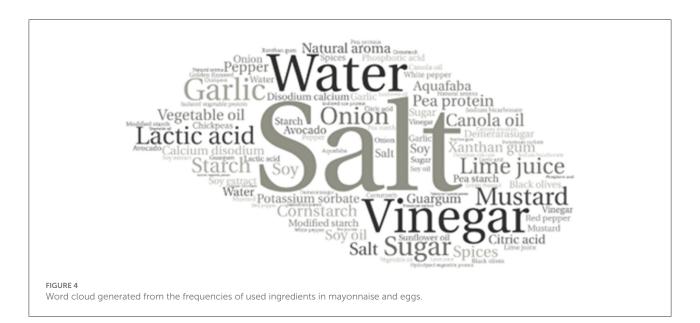
Water was the most common ingredient in 76.3% of the beverages, followed by sugar in 75%% of the products. Salt was present in 63% of the samples. As for the main matrixes, rice was the most abundant one, utilized in 28.7% of the samples, while other matrixes such as oats, coconut, almonds, cashews, soy, peanuts, pea protein, and carob were utilized in 25, 23.7, 22.5, 13.75, 2.5, 12.5, and 5% respectively. Sunflower oil was the most used fat source, present in 32% of the samples. Coconut oil was utilized in 5% of the samples. Thickeners were also included in this category, such as gellan gum (40%), xanthan gum (13.7%), guar gum (12.5%), polydextrose (8.7%), tara gum (7.5%), inulin (5%), carob bum (5) and Arabic gum (5%). Calcium carbonate was the most utilized food additive in 55% of the samples. Other food additives, such as tricalcium phosphate, sunflower lecithin, natural aroma, sodium citrate, and potassium citrate, were used in 33.7, 22.5, 22., 6.25, and 6.25%, respectively.

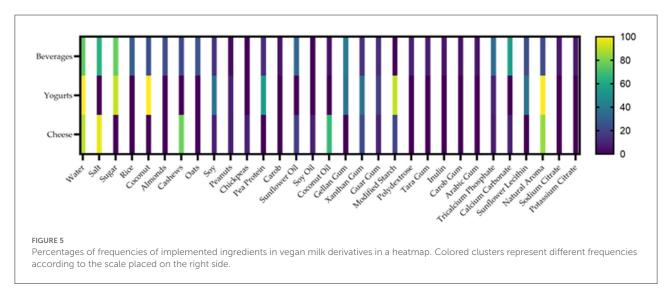




Regarding yogurts, water was used in 100% of the samples. Sugar was present in 90.9% of the included products. Coconut and pea proteins were the most common matrixes in this category, given that coconut was utilized

in 100% of the samples and pea protein in 54.4%. Other matrixes, such as soy (36.3%) and peanuts (9%) were also used. Modified starch was used in 90% of the samples, followed by xanthan and gellan gum (36.3%) and sunflower





lecithin (36.3%). The natural aroma was present in all samples (100%).

Among cheese samples, salt was present in 96% of the samples, and water in 88.8%. Cashews were the main matrix in this category, present in 77.7% of the samples. Other used matrixes were soy (8.8%), peanuts (8.8%), and chickpeas (8.8%). Modified starch was also utilized as a matrix in 20% of the samples. Coconut oil was the primary fat source, used in 66.6% of the samples, followed by sunflower oil, 17.7%, and soy oil 8.8% Xanthan gum was present in 22.2% of the samples, and guar gum at 8.8%. Food additives such as natural aroma (84.4%), calcium carbonate (8.8%), and tricalcium phosphate (6.6%) were also used in these samples.

In the mayonnaise category, lactic acid was present in 100% of the samples, starch in 85%, lime juice in 85%, mustard in

71%, garlic in 71%, sugar 64%, potassium sorbate 64%, calcium disodium 64%, unspecified vegetable oil in 56% and canola oil in 50%.

The main ingredients in the vegan egg category were isolated proteins (pea protein, 100%) and starch and chickpea flour (100% of the samples).

Discussion

Plant-based vegan diets are strongly associated with better health status, given their bioactive compound-rich nature, and usually provide less calories, equal protein, and more dietary fiber (43–46). However, vegan industrial products aiming to replace their animal counterparts tend entail disadvantages, with potential nutritional impairments (39). Regarding the energy values of the studied samples, no differences were found between vegan products and their animal counterparts. The higher amount of carbohydrates in the vegan alternatives probably balanced the energy value to a level of similarity between animal and vegan versions. Usually, vegan products tend to present lower energy values, given that plant-based matrixes are commonly poor in compounds with a higher energy density, such as saturated fats (19, 36, 39, 40). This tendency is also evident in vegan milk and egg derivatives, as found by other studies analyzing developed formulations and different markets worldwide (17, 26, 28, 36, 37).

Vegetables are known sources of carbohydrates; however, differences were found only between animal and vegan versions of cheese and eggs, given that these products are based on nuts and legumes groups of foods naturally rich in carbohydrates (47, 48). Nevertheless, being carbohydrate-rich is a common feature among all plant-based alternatives, regardless of their purpose of substitution (milk, eggs, meat, poultry, etc.) (17, 19, 39, 40, 49, 50). Also this study's results suggest an evident pattern regarding the proportion of this nutrient in plant-based milk and egg alternatives around the world (17, 34, 37, 40, 51).

In their animal versions, both milk derivatives and eggs are well known for providing high-quality protein (casein, whey protein, and albumin) (11, 52), usually presenting higher concentrations of this nutrient in comparison with their vegan counterparts (17, 22). In our study, animal counterparts presented higher concentrations of protein. However, differences were found only regarding beverages and cheese. Plant-based beverages are commonly made of watersoluble extracts of cereals, pseudocereals, and general pulses such as soy, oats, coconut, cashews, and almonds (23), and this type of ingredient tends to present lower concentrations of protein, especially when in comparison to dairy (17). Another issue regarding plant-based beverages revolves around protein quality, specifically concerning the present amino acids in their formulations. Vegetable proteins usually present limitations regarding the amino acids in their structure, with lower levels of essential amino acids, more specifically, methionine and lysine (53, 54). Thus, to better assimilate vegetal protein, two or more sources should be combined (54). However, it is important to note that the present study did not determine the protein bioavailability or its amino acid composition. Therefore, future studies regarding this specific subject should be performed.

A similar pattern regarding plant-based beverages worldwide was found in the included samples. Usually, commercial alternatives are frequently based on soy, cashews, coconut, and almonds, respectively, with versions providing combinations of two or more sources for better nutritional and sensory aspects (24, 26, 40, 51). However, in our study, different from those in other countries, the most frequent matrix was rice instead of soy (51, 55), followed by oats, coconut, and almonds. The controversies around soy consumption and its effect on consumers' perception of health issues probably led to a decrease in the production of soy-based beverages. Also, vegetal beverages are widely consumed by infants; therefore, increasing the prevalence of soy allergy in infants may decrease the use of soy as a matrix for these products (56, 57). Given the protein-rich nature of soy, its reduced use might have exerted an effect on our findings regarding the lower protein quantity in vegan beverages $(1.05 \pm 0.87/100 \text{ g})$ than in commercial cow's milk $(3.10 \pm 0.10 \text{ g}/100 \text{ g})$ (58). As for the included vegan yogurts, coconut was the most utilized matrix, probably because its higher fat content may result in a product with improved viscosity, texture, lubricity, and taste, especially in comparison with animal-based yogurt, a product known for these characteristics (59, 60). Yet, although coconut was used as the main ingredient, soy and pea protein were also frequently incorporated, contributing to higher protein concentrations with no differences from their animal counterparts.

Another main concern regarding plant-based beverages is the presence of sugar. In cow's milk, a striking sensory characteristic is a mild sweetness provided by lactose (52). In an attempt to mimic this sensory characteristic, most plant beverages implement sucrose replacing lactose (25). One point to be considered is that although both molecules are disaccharides, because of their molecular nature, sucrose has a considerably stronger sweet power than lactose (61). In addition, excessive sucrose consumption is a public health problem, as it may increase the prevalence of chronic non-communicable diseases (47).

Currently, the worldwide recommendation for sucrose consumption is 50 g/day (47). Therefore, considering that according to our study, a usual serving of 200 g of vegetable beverage presents on average 16 g of sucrose, a serving of vegetable beverage results in 32% of the recommended daily sugar intake in only one portion.

Animal-based cheese is usually produced from the curds of coagulated milk (mostly β-casein) or even proteins derived from wastewater whey (13), with optional fermentation and different concentrations of fat (13). In the case of vegan cheese alternatives, cashews are primarily used for their saturated fatrich nature, which provides better sensory characteristics, such as structure, stability, lubricity, and aftertaste (62). Yet, although better sensory aspects are obtained with cashews, nutritional impairments regarding protein content might be present. Similar to studies performed in other countries, Brazilian's vegan cheese alternatives are mainly based on cashews, with few samples being based on modified starch, soy, and peanuts (9, 36, 37). Also, the pattern of products with less protein than their animal counterparts and even quantities of total and saturated fat was also found (9, 36, 37). Cashews are part of the oilseeds category, seeds with a high concentration of different kinds of fats. In the case of cashews, these nuts are rich in saturated and monounsaturated fats, which give characteristics such as greater stability at room temperature, better texture, lubricity, creaminess, and aftertaste (13). Thus, this nut constitutes an

adequate product to substitute characteristics provided by cow's milk fat in cheeses.

The vegan egg category did not show differences in protein content compared to their animal counterparts. Probably, since egg replacers were based on a mixture of isolated proteins (pea protein) and protein-rich flour (chickpea flour), this difference was not found. Nevertheless, different characteristics and technological applications broadly differentiate the two categories of products.

Animal eggs perform many roles in food products (13). Albumin, the main protein in chicken eggs, can stabilize bakery products, improving texture, mainly when used in foam form. Also, chicken egg's yolk is rich in phospholipids, natural emulsifiers that contribute to products' stability, durability, and texture, while providing desirable coloring given its carotenoidrich nature (13). In this sense, although isolated proteins and legume flours are also used as ingredients that will enhance sensory characteristics similarly to animal eggs, their performance is reduced compared to animal eggs. Therefore, although there are no differences in the average value of proteins, the different molecular composition of these products results in different characteristics in the products in which they are used (63–65).

Generally, animal products present higher concentrations of total and saturated fat, and this tendency was also found in this study's results. More specifically, in egg substitutes (mayonnaise and eggs), higher amounts with significant differences in saturated fat were found, possibly, because chicken eggs used in this type of formulation present about 37% of saturated fat (11, 66). Vegetables are usually a source of mono and polyunsaturated fatty acids, with coconut and palm oil being the most prominent sources of saturated vegetal fats (22, 67, 68).

Coconut oil is a very interesting fat from an industrial point of view because it has resistance to high temperatures and is suitable for cooking. In addition, it can remain solid at room temperature, independent of hydrogenation processes (59, 69). More specifically, this oil was mostly used in this category of vegan cheese, probably because of its technological capacity to provide stability and texture while also improving its shelf-life. This can be due to lauric acid, an intrinsic fatty acid present in coconut oil, with fungicidal characteristics (59, 69).

In the case of vegan beverages, sunflower oil was the most used fat source. Sunflower oil is rich in monounsaturated fatty acids and widely implemented in industrial food processes because of its emulsifying capacity (70, 71). Plant-based beverages consist of non-homogenous solutions of water-soluble plant extracts (17). Therefore, the need for emulsifiers is highlighted, given that implementing sunflower oil provides a more stable, homogenous, and desirable sensory product (70, 71). Another sunflower-based product, sunflower lecithin, an efficient emulsifier, is also widely used among the included samples (beverages and yogurts), probably with the same objective (72). Mayonnaise consists of fatty emulsions, and vegetable oils and chicken eggs are commonly used (13). In the egg yolk, compounds of the phospholipid class stabilize the liquid and fatty phases resulting in a creamy and sensoryappropriate product (11). In the included vegan samples of mayonnaise, the same process is employed using unspecified vegetable oils and canola oil; however, in the absence of chicken eggs' phospholipids, starches are utilized to sustain the emulsion through rheological characteristics such as gelatinization (73).

To a large extent, vegan substitutes for meat and dairy tend to present higher amounts of dietary fiber (9, 35, 39, 40), given that vegetables are the best-known sources of this nutrient (74). In our study, although vegan versions presented generally higher amounts of fiber than their animal counterparts, differences were found only between vegan and animal versions of yogurts and eggs. This is probably because animal versions of both categories typically do not present any dietary fiber in their composition (66).

The consumption of dietary fibers is essential for maintaining health since it favors the intestine's functioning and normal blood glucose and cholesterol levels (75). Individuals who adhere to vegetarian and vegan diets usually consume adequate or higher amounts of fiber than those recommended by the dietary reference intakes (60, 61). However, the same is not true in Brazilian omnivore diets. Recent studies have shown that Brazilian eating habits present a decrease in the consumption of vegetables, whole grains, and legumes in favor of industrialized foods with lower amounts of these nutrients (76). Therefore, since there is no difference between vegan and animal yogurts regarding the protein value, the consumption of this combined with a balanced diet may contribute to improve this scenario.

Vegan options showed lower sodium concentrations, with significant differences between vegan and animal versions of beverages and yogurts, possibly due to the higher intrinsic sodium content of cow's milk and the use of preservatives whose composition also presents this compound (25, 52). Nevertheless, these results align with the trend presented by studies conducted in other countries where, in general, vegan versions presented lower sodium content than their animal counterparts (9, 35, 39, 40). Salt was utilized in most cheese vegan analogs, given that usually, cheese is a salty product.

One issue that emerges when comparing cow's milk analogs is the need for food additives. Food additives consist of legalized food substances, which are not nutrients, but add food-friendly technological characteristics (77). In the case of vegan milk derivatives, hydrocolloids such as xanthan, gellan, and carob gums were used in the samples. Hydrocolloids provide stability and texture to food preparations forming stable gels in water (78). In the case of beverages, yogurts, and mayonnaise, this characteristic contributes to the emulsion of the liquid (water) and solid (soluble vegetable extract) phases of the product (79, 80). In dairy-free cheeses and vegan mayonnaise, those gels are responsible for the final texture and stability at room temperature (9, 36).

Preservatives are another class of food additives that stands out in the included samples. Calcium carbonate, tricalcium phosphate, sodium citrate, and potassium citrate were widely used in yogurts, beverages, cheese, and mayonnaise. These preservatives contribute to the shelf-life extension of these foods by functioning as bactericidal substances and delaying the intrinsic enzymatic deterioration of these products (81). Moreover, calcium carbonate also acts as a calcium food supplement, enriching vegan preparations and making them comparable with their animal counterparts (17). However, according to Brazilian legislation (38) announcing the total calcium content on the products' food labels is not mandatory. Therefore, although many products present calcium carbonate in their composition, it was impossible to perform an accurate evaluation and comparison with animal counterparts.

One potential limitation of our study was the absence of laboratory chemical analysis to confirm the label information. As mentioned above, according to Brazilian legislation, nutritional labels can be based on food composition tables and present a discrepancy level of 20% (for more or less) between its actual chemical composition and that described on the label (38). Thus, possible divergences may be present, as evidenced by other studies utilizing food labels as their information source (9, 19, 37, 39, 40).

Conclusions

From the above, it is possible to conclude that the market for vegan alternatives for dairy products and eggs is growing prosperously in Brazil. In general, no differences were found regarding the energy value of vegan and animal versions of all included samples. Only the categories of cheese and eggs presented more carbohydrates than their animal counterparts. Only the animal versions of cheese and beverages showed more protein than their vegan counterparts. No differences were found regarding the total fat content of the samples. However, the animal samples of mayonnaise and eggs showed greater saturated fats. Yogurts and vegan eggs showed more fiber than their animal counterparts. Regarding the ingredients, cashew nuts were the most used matrices in vegan dairy products, while rice and coconut were the most prominent in the included beverages. In vegan beverages, most of the samples presented added sugar. Gums, thickeners, and preservatives were the most widely used food additives. Finally, most samples of egg substitutes consist of mayonnaise-based on vegetable oil and starch emulsions with added isolated plant proteins. Total egg substitutes were based on proteins isolated in powder and legume flours. Vegan dairy and egg alternatives might be suitable for substituting their animal counterparts, but given that traditional versions of cheeses and milk are sources of protein

in omnivorous diets, for equivalent nutritional replacement in vegan products, it is necessary to improve the protein content of their vegan counterparts.

Data availability statement

The original contributions presented in the study are included in the article/Supplementary material, further inquiries can be directed to the corresponding authors.

Author contributions

Conceptualization, methodology, investigation, data curation, and writing—original draft preparation: BR, RB, and RZ. Software: EN, MH, and VB. Validation: RB and RZ. Formal analysis: BR, RB, RZ, EN, MH, and VB. Resources: RZ. Writing—review and editing: BR, RB, AR, and RZ. Visualization: RB and AR. Supervision: AR, RZ, AA-M, and MG-M. Project administration: AR, RZ, and HH. Funding acquisition: AR and RZ. All authors have read and agreed to the published version of the manuscript.

Acknowledgments

The authors RZ and RB thank the National Council for Scientific and Technologic Development (CNPq) for the support.

Conflict of interest

The authors declare that the research was conducted in the absence of any commercial or financial relationships that could be construed as a potential conflict of interest.

Publisher's note

All claims expressed in this article are solely those of the authors and do not necessarily represent those of their affiliated organizations, or those of the publisher, the editors and the reviewers. Any product that may be evaluated in this article, or claim that may be made by its manufacturer, is not guaranteed or endorsed by the publisher.

Supplementary material

The Supplementary Material for this article can be found online at: https://www.frontiersin.org/articles/10.3389/fpubh. 2022.964734/full#supplementary-material

References

1. Sabaté J, Wien M. Vegetarian diets and childhood obesity prevention. Am J Clin Nutr. (2010) 91:1525S–9S. doi: 10.3945/ajcn.2010.28701F

2. Leitzmann C. Vegetarian nutrition: Past, present, future. Am J Clin Nutr. (2014) 100:1–7. doi: 10.3945/ajcn.113.071365

3. Statista. Share of People Who Follow a Vegetarian Diet Worldwide as of 2016, by Region. Statista Research Department. (2016). Available online at: https://www. statista.com/statistics/597408/vegetarian-diet-followers-worldwide-by-region/ (accessed June 26, 2020).

4. IBOPE. *Pesquisa de Opinião Pública sobre Vegetarianismo*. (2018). Available online at: https://www.svb.org.br/images/Documentos/JOB_0416_ VEGETARIANISMO.pdf (acessed April 21, 2022).

5. Flom JD, Sicherer SH. Epidemiology of cow's milk allergy. Nutrients. (2019) 11:11051051. doi: 10.3390/nu11051051

6. National Institute of Health. Lactose intolerance: genetics home reference. Genetic Home Ref. (2018) 2:1-5. doi: 10.3390/nu12092689

7. Statista. • Global Consumption of Milk per Year by Country 2021 | Statista. (2022). Available online at: https://www.statista.com/statistics/272003/ global-annual-consumption-of-milk-by-region/ (accessed May 1, 2022).

8. Embrapa KS-CT. 2019 undefined. O mercado consumidor de leite e derivados. *ainfo.cnptia.embrapa.br.* Available online at: https://ainfo.cnptia.embrapa. br/digital/bitstream/item/199791/1/CT-120-MercadoConsumidorKennya.pdf (accessed May 1, 2022).

9. Fresán U, Rippin H. Nutritional quality of plant-based cheese available in Spanish supermarkets: how do they compare to dairy cheese? *Nutrients*. (2021) 13: 3291. doi: 10.3390/nu13093291

10. *Global Egg Production Continues to Grow - International Egg Commission.* Available online at: https://www.internationalegg.com/resource/global-eggproduction-continues-to-grow/ (accessed May 1, 2022).

11. Réhault-Godbert S, Guyot N, Nys Y. The golden egg: nutritional value, bioactivities, and emerging benefits for human health. *Nutrients.* (2019) 11:684. doi: 10.3390/nu11030684

12. Singhal S, Baker RD, Baker SS. A comparison of the nutritional value of cow's milk and nondairy beverages. *J Pediatr Gastroenterol Nutr.* (2017) 64:799–805. doi: 10.1097/MPG.00000000001380

13. Montebello N de P, Araújo WMC, Botelho RBA. Alquimia Dos Alimentos -Série Alimentos e Bebidas - 3^a. Brasília: Senac (2014).

14. Statista. Global: Plant-Based Milk & Derivatives Market 2026 | Statista. Global: Plant-Based Milk & Derivatives Market 2026 | Statista (2022). Available online at: https://www.statista.com/statistics/1284493/global-plant-based-milk-and-derivatives-market-by-region/ (accessed May 1, 2022).

15. Révillion JPP, Kapp C, Badejo MS, Dias VDV. O mercado de alimentos vegetarianos e veganos: características e perspectivas. *Cadernos de Ciência Tecnologia*. (2020) 37:26603. doi: 10.35977/0104-1096.cct2020.v37.26603

16. Ginsberg C. The Market for Vegetarian Foods. *The Vegetarian Resource Guide* (2018) p. 1–9. Available online at: http://www.vrg.org/nutshell/market.htm# market (acessed April 21, 2022).

17. Fructuoso I, Romão B, Han H, Raposo A, Ariza-Montes A, Araya-Castillo L, Zandonadi RP. An overview on nutritional aspects of plant-based beverages used as substitutes for cow's milk. *Nutrients.* (2021) 13:2650. doi: 10.3390/nu13082650

18. Adise S, Gavdanovich I, Zellner DA. Looks like chicken: exploring the law of similarity in evaluation of foods of animal origin and their vegan substitutes. *Food Qual Prefer.* (2015) 41:52–9. doi: 10.1016/j.foodqual.2014.10.007

19. Curtain F, Grafenauer S. Plant-based meat substitutes in the flexitarian age: an audit of products on supermarket shelves. *Nutrients.* (2019) 11:1-14. doi: 10.3390/nu11112603

20. Raikos V, Hayes H, Ni H. Aquafaba from commercially canned chickpeas as potential egg replacer for the development of vegan mayonnaise: recipe optimisation and storage stability. *Int J Food Sci Technol.* (2020) 55:1935-42. doi: 10.1111/ijfs.14427

21. Söderberg J. Functional Properties of Legume Proteins Compared to Egg Proteins and Their Potential as Egg Replacers in Vegan Food - Epsilon Archive for Student Projects. Stockholm: Swedish University of Agricultural Sciences (2013). p. 43.

22. Brennan C, Mustafa R, Boukid F, Gagaoua M. Vegan egg: a future-proof food Ingredient? *Foods.* (2022) 11:161. doi: 10.3390/foods11020161

23. Paul AA, Kumar S, Kumar V, Sharma R. Milk Analog: plant based alternatives to conventional milk, production, potential and health concerns. *Crit Rev Food Sci Nutr.* (2019) 60:1–19. doi: 10.1080/10408398.2019.1674243

24. Vanga SK, Raghavan V. How well do plant based alternatives fare nutritionally compared to cow's milk? *J Food Sci Technol.* (2018) 55:10–20. doi: 10.1007/s13197-017-2915-y

25. Scholz-Ahrens KE, Ahrens F, Barth CA. Nutritional and health attributes of milk and milk imitations. *Eur J Nutr.* (2020) 59:19–34. doi: 10.1007/s00394-019-01936-3

26. Chalupa-Krebzdak S, Long CJ, Bohrer BM. Nutrient density and nutritional value of milk and plant-based milk alternatives. *Int Dairy J.* (2018) 87:84–92. doi: 10.1016/j.idairyj.2018.07.018

27. Zhang YY, Hughes J, Grafenauer S. Got mylk? The emerging role of australian plant-based milk alternatives as a cow's milk substitute. *Nutrients*. (2020) 12:1254. doi: 10.3390/nu12051254

28. Verduci E, D'elios S, Cerrato L, Comberiati P, Calvani M, Palazzo S, et al. Cow's milk substitutes for children: Nutritional aspects of milk from different mammalian species, special formula and plant-based beverages. *Nutrients.* (2019) 11:3–4. doi: 10.3390/nu11081739

29. FM M. Nutritional and sensory properties of cashew seed (anacardium occidentale) milk. *Modern Concepts Dev Agronomy.* (2017) 1:501. doi: 10.31031/MCDA.2017.01.000501

30. Damasceno LRAD, Botelho RBA, de Alencar ER. Development of novel plant-based milk based on chickpea and coconut. *Food Sci Technol.* (2020) 128:1–9.

31. Jeske S, Zannini E, Arendt EK. Evaluation of physicochemical and glycaemic properties of commercial plant-based milk substitutes. *Plant Foods Human Nutr.* (2017) 72:26–33. doi: 10.1007/s11130-016-0583-0

32. Ravindran S, RadhaiSri S. Probiotic oats milk drink with microencapsulated Lactobacillus plantarum—an alternative to dairy products. *Nutr Food Sci.* (2020) 51:471–82. doi: 10.1108/NFS-03-2020-0073

33. Aydar EF, Tutuncu S, Ozcelik B. Plant-based milk substitutes: Bioactive compounds, conventional and novel processes, bioavailability studies, and health effects. *J Funct Foods.* (2020) 70:103975. doi: 10.1016/j.jff.2020. 103975

34. Mäkinen OE, Wanhalinna V, Zannini E, Arendt EK. Foods for special dietary needs: non-dairy plant-based milk substitutes and fermented dairy-type products. *Crit Rev Food Sci Nutr.* (2016) 56:339–49. doi: 10.1080/10408398.2012. 761950

35. Craig WJ, Brothers CJ. Nutritional content and health profile of non-dairy plant-based yogurt alternatives. *Nutrients.* (2021) 13:4069. doi: 10.3390/nu13114069

36. Boukid F, Lamri M, Dar BN, Garron M, Castellari M. Vegan alternatives to processed cheese and yogurt launched in the European Market during 2020: a nutritional challenge? *Foods.* (2021) 10:2782. doi: 10.3390/foods10 112782

37. Craig WJ, Mangels AR, Brothers CJ. Nutritional profiles of non-dairy plant-based cheese alternatives. *Nutrients.* (2022) 14:1247. doi: 10.3390/nu140 61247

38. Brasil. Resolução RDC n° 360, de 23 de dezembro de 2003. Aprova o Regulamento Técnico sobre Rotulagem Nutricional de Alimentos Embalados, tornando obrigatória a rotulagem nutricional. Agencia Nacional de Vigilância Sanitária (ANVISA). (2003). Available online at: http://portal.anvisa.gov.br/documents/33880/2568070/res0360_23_12_2003.pdf/5d4fc713-9c66-4512-b3c1-afee57e7d9bc (acessed April 21, 2022).

39. Romão B, Botelho RBA, Nakano EY, Raposo A, Han H, Vega-Muñoz A, et al. Are vegan alternatives to meat products healthy? A study on nutrients and main ingredients of products commercialized in Brazil. *Front Public Health.* (2022) 0:1565. doi: 10.3389/fpubh.2022.900598

40. Tonheim LE, Austad E, Torheim LE, Henjum S. Plant-based meat and dairy substitutes on the Norwegian market: comparing macronutrient content in substitutes with equivalent meat and dairy products. *J Nutr Sci.* (2022) 6:1–8. doi: 10.1017/jns.2022.6

41. WordCloud. Free online word cloud generator and tag cloud creator -WordClouds.com. (2020) 1. Acessed May 1, 2022.

42. Inselberg A. The plane with parallel coordinates. Visual Computer. (1985) 1:69–91. doi: 10.1007/BF01898350

43. Barnard ND, Goldman DM, Loomis JF, Kahleova H, Levin SM, Neabore S, et al. Plant-based diets for cardiovascular safety and performance in endurance sports. *Nutrients*. (2019) 11:1–10. doi: 10.3390/nu11010130

44. Lynch H, Johnston C, Wharton C. Plant-based diets: considerations for environmental impact, protein quality, and exercise performance. *Nutrients*. (2018) 10:1–16. doi: 10.3390/nu10121841

45. Chang C-M, Chiu THT, Chang C-C, Lin M-N, Lin C-L. Plant-based diet, cholesterol, and risk of gallstone disease: a prospective study. *Nutrients*. (2019) 11:335. doi: 10.3390/nu11020335

46. Najjar RS, Feresin RG. Plant-based diets in the reduction of body fat: physiological effects and biochemical insights. *Nutrients.* (2019) 11:2712. doi: 10.3390/nu11112712

47. Mann J, Cummings JH, Englyst HN, Key T, Liu S, Riccardi G, et al. FAO/WHO Scientific Update on carbohydrates in human nutrition: conclusions. *Eur J Clin Nutr.* (2007) 61:S132–7. doi: 10.1038/sj.ejcn.160 2943

48. Kiely LJ, Hickey RM. "Characterization and Analysis of Food-Sourced Carbohydrates. United Kingdom: Springer International (2022). p. 67–95.

49. Tziva M, Negro SO, Kalfagianni A, Hekkert MP. Understanding the protein transition: The rise of plant-based meat substitutes. *Environ Innov Soc Transit.* (2019)1–15.

50. Samard S, Ryu GH. Physicochemical and functional characteristics of plant protein-based meat analogs. *J Food Process Preserv.* (2019) 43:e14123. doi: 10.1111/jfpp.14123

51. Sousa A, Bolanz KAK. Nutritional implications of an increasing consumption of non-dairy plant-based beverages instead of cow's milk in Switzerland. *Advan Dairy Res.* (2017) 5:197. doi: 10.4172/2329-888X.1000197

52. Tobey JA. Milk and milk products. *Am J Public Health Nations Health*. (1930) 20:564–564. doi: 10.2105/AJPH.20.5.564-a

53. Food and Agriculture Organization. *Dietary Protein Quality Evaluation in Human Nutrition Report of an FAO Expert Consultation.* (2011). Available online at: https://www.fao.org/ag/humannutrition/35978-02317b979a686a57aa4593304ffc17f06.pdf (accessed May 14, 2022).

54. Mariotti F, Gardner CD. Dietary protein and amino acids in vegetarian diets—a review. *Nutrients.* (2019) 11:1-19. doi: 10.3390/nu111 12661

55. Craig WJ, Fresán U. International analysis of the nutritional content and a review of health benefits of non-dairy plant-based beverages. *Nutrients.* (2021) 13:1–14. doi: 10.3390/nu14010162

56. Muraro MA, Giampietro PG, Galli E. Soy formulas and nonbovine milk. *Ann Allergy Asthma Immunol.* (2002) 89:97-101. doi: 10.1016/S1081-1206(10) 62132-1

57. Schiano AN, Nishku S, Racette CM, Drake MA. Parents' implicit perceptions of dairy milk and plant-based milk alternatives. *J Dairy Sci.* (2022) 105:4946–60. doi: 10.3168/jds.2021-21626

58. Messina M, Messina VL. Exploring the soyfood controversy. *Nutr Today*. (2013) 48:68–75. doi: 10.1097/NT.0b013e31828fff54

59. Canapi EC, Agustin YT v., Moro EA, Pedrosa E, Bendaño MLJ. Coconut oil. In: *Bailey's Industrial Oil and Fat Products*. United States: Nutrition Today (2005).

60. Rincon L, Braz Assunção Botelho R, de Alencar ER. Development of novel plant-based milk based on chickpea and coconut. *LWT*. (2020) 128:9479. doi: 10.1016/j.lwt.2020.109479

61. van Laar ADE, Grootaert C, van Camp J. Rare mono- and disaccharides as healthy alternative for traditional sugars and sweeteners? *Crit Rev Food Sci Nutr.* (2020) 61:713–41. doi: 10.1080/10408398.2020. 1743966

62. Short EC, Kinchla AJ, Nolden AA. Plant-based cheeses: a systematic review of sensory evaluation studies and strategies to increase consumer acceptance. *Foods*. (2021) 10:725. doi: 10.3390/foods10040725

63. Mustafa R, He Y, Shim YY, Reaney MJT. Aquafaba, wastewater from chickpea canning, functions as an egg replacer in sponge cake. *Int J Food Sci Technol.* (2018) 53:2247–55. doi: 10.1111/ijfs.13813

64. Rachwa-Rosiak D, Nebesny E, Budryn G. Chickpeas—composition, nutritional value, health benefits, application to bread and snacks: a review. *Crit Rev Food Sci Nutr.* (2015) 55:1135–43. doi: 10.1080/10408398.2012.687418

65. Gómez M, Oliete B, Rosell CM, Pando V, Fernández E. Studies on cake quality made of wheat-chickpea flour blends. *Food Sci Technol.* (2008) 41:1701–9. doi: 10.1016/j.lwt.2007.11.024

66. Nepa. Tabela brasileira de composição de alimentos: TACO. Núcleo de Estudos e Pesquisas em alimentação. Campinas: Unicamp (2011).

67. Sun Y, Neelakantan N, Wu Y, Lote-Oke R, Pan A, van Dam RM. Palm oil consumption increases LDL cholesterol compared with vegetable oils low in saturated fat in a meta-analysis of clinical trials. *J Nutr.* (2015) 145:1549–58. doi: 10.3945/jn.115.210575

68. Muralidharan J, Galiè S, Hernández-Alonso P, Bulló M, Salas-Salvadó J. Plant-Based fat, dietary patterns rich in vegetable fat and gut microbiota modulation. *Front Nutr.* (2019) 6:157. doi: 10.3389/fnut.2019.00157

69. Marina AM, Che Man YB, Amin I. Virgin coconut oil: emerging functional food oil. *Trends Food Sci Technol.* (2009) 20:481–7. doi: 10.1016/j.tifs.2009.06.003

70. Desrumaux A, Marcand J. Formation of sunflower oil emulsions stabilized by whey proteins with high-pressure homogenization (up to 350 MPa): effect of pressure on emulsion characteristics. *Int J Food Sci Technol.* (2002) 37:263–9. doi: 10.1046/j.1365-2621.2002.00565.x

71. Maskan M, Gögüş F. Effect of sugar on the rheological properties of sunflower oil-water emulsions. *J Food Eng.* (2000) 43:173–7. doi: 10.1016/S0260-8774(99)00147-8

72. Holló J, Perédi J, Ruzics A, Jeránek M, Erdélyi A. Sunflower lecithin and possibilities for utilization. J Am Oil Chemists' Soc. (1993) 70:997-1001. doi: 10.1007/BF02543026

73. Morris VJ. Starch gelation and retrogradation. Trends Food Sci Technol. (1990) 1:2-6. doi: 10.1016/0924-2244(90)90002-G

74. Anderson JW, Baird P, Davis Jr RH, Ferreri S, Knudtson M, Koraym A, et al. Health benefits of dietary fiber. *Nutr Rev.* (2009) 67:188–205. doi: 10.1111/j.1753-4887.2009.00189.x

75. Caprita A, Căprită R, Simulescu V, Drehe R-M. Dietary fiber: chemical and functional properties. *J Agroalimentary Processes Technol.* (2010) 16:406–16. doi: 10.1111/j.1753-4887.2009.00189

76. Brasil. Vigilância de fatores de risco e proteção para doenças crônicas por inquérito telefônico - vigitel. Brasília: Materials Science (2020). p. 1–126.

77. Carocho M, Morales P, Ferreira ICFR. Natural food additives: quo vadis? Trends Food Sci Technol. (2015) 45:284–95. doi: 10.1016/j.tifs.2015.06.007

78. Hollingworth CS. Food Hydrocolloids: Characteristics, Properties and Structures. Portugal: Elsevier International (2010). p. 309.

79. Paul AA, Kumar S, Kumar V, Sharma R. Milk analog: plant based alternatives to conventional milk, production, potential and health concerns. *Crit Rev Food Sci Nutr.* (2020) 60:3005–23.

80. Silva ARA, Silva MMN, Ribeiro BD. Health issues and technological aspects of plant-based alternative milk. *Food Res Int.* (2020) 131:108972. doi: 10.1016/j.foodres.2019.108972

81. Singh P. Gandhi N. Milk preservatives and adulterants: processing, regulatory and safety. *Issues.* (2015) 31:236-61. doi: 10.1080/87559129.2014.994818