

The Prevalence of Hypertension and Obesity in Iranian Professional Drivers

Akbar Nikpajouh ^{1†}, Feridoun Noohi ^{1†}, Mokhtar Malakpour ², *Majid Tajik ², Amir Mahmoudzadeh ², Peyman Moghadam ³, Mahmood Salesi ⁴, Mehdi Raei ⁵, *Mohammad Amin Shahrbaf ¹

- 1. Rajaie Cardiovascular Medical and Research Center, Iran University of Medical Sciences, Tehran, Iran
- 2. Shakhes Pajouh Research Institute of Engineering Natural Disaster, Faculty of Management, Tehran, Iran
 - 3. Road Maintenance and Transportation Organization, Tehran, Iran
- 4. Systems Biology and Poisonings Institute, Chemical Injuries Research Center, Baqiyatallah University of Medical Sciences, Tehran, Iran
 - 5. Life Style Institute, Military Health Research Center, Bagiyatallah University of Medical Sciences, Tehran, Iran

† Akbar Nikpajouh and Feridoun Noohi contributed equally to this work

*Corresponding Authors: Email: tebkar32@yahoo.com, Aminshahrbaf41@gmail.com

(Received 18 Jul 2022; accepted 15 Sep 2022)

Abstract

Background: Professional driving is associated with overworking, lack of physical activity, and high stress, which are susceptible to cardiovascular diseases (CVDs). We aimed to determine the prevalence of hypertension and obesity in Iranian professional drivers.

Methods: Overall, 132,452 drivers were included by census sampling methods and those who did not pass periodic examinations were excluded. Demographics and anthropometric data, including height and weight and the driver's blood pressure, were recorded. The criteria for hypertension assumed as the systolic blood pressure ≥ 130 mm and/or diastolic blood pressure ≥ 80 mm, and the criteria for prehypertension assumed as 120–129 systolic and < 80 mm Hg. In addition, body mass index (BMI) ≥ 25 is assumed as overweight, and BMI ≥ 30 is assumed as obesity.

Results: Overall, 113,856 male drivers were included in the final analysis. The prevalence of HTN, pre-HTN, and abnormal blood pressure (HTN + pre-HTN) was calculated to be 14.2%, 57.4%, and 71.6%, respectively. Khuzestan, West Azerbaijan, and Yazd had the most prevalence of abnormal blood pressure. The prevalence of overweight, obesity, and abnormal weight (overweight + obesity) was calculated to be 50.9%, 22.6%, and 73.5%, respectively, and the northwest provinces had the highest prevalence of abnormal weight.

Conclusion: Professional Iranian drivers have a high prevalence of abnormal blood pressure and weight associated with job-related risk factors. Preventive measures should be taken to confront a possible outbreak of CVDs in this population.

Keywords: Occupational health; Preventive medicine; Hypertension; Overweight; Obesity; Iran



Introduction

Cardiovascular disease (CVD) is one of the major causes of global mortality, which has imposed a heavy burden on global health systems annually (1, 2). Hypertension (HTN) is an important risk factor for CVD and its mortality, especially in the epidemiologic regions (3). In addition, some other risk factors, including smoking, alcohol consumption, and obesity, can be attributed to CVD (4). Furthermore, the rate of HTN in Iran was about 25%, which has raised during recent years (5); moreover, the rate of obesity in Iran is about 22% in adults based on the previous study (6). These issues indicate that HTN and obesity are increasing in Iran, significantly increasing the importance of screening and prevention of these disorders in this country.

Obesity and hypertension, which are two major issues in public health, can result from changing from high activity occupations to low activity occupations; from another point of view, obesity is correlated with limited physical activity, which can be another risk factor for CVD (7). Besides, some work-related risk factors, including extreme overwork and stressful jobs, may develop CVD for an extended period (8). Professional drivers, those whose job is driving and spent most of their time behind the wheel (9), experienced a psychological distress due to their stressful life style, which make them vulnerable to coronary artery disease (10). Considering the above, professional drivers, are more susceptible to CVD due to their sedentary lifestyle, which was discussed in previous studies (11).

In Iran, more than 613,000 professional drivers were existed in 2019 (12). Drivers in Iran experienced a high amount of job-related stress and burnout (13, 14). So far, some studies (11) have been published about professional drivers' cardiovascular health of professional drivers, but they have limited or incomplete information. In Iran, the health data of drivers have been recorded in a particular governmental system. We aimed to evaluate the prevalence of hypertension and obesity among professional drivers of Iran in 2019.

Materials and Methods

Study design

This national secondary analysis was conducted on professional men drivers who register in a particular governmental site for professional drivers (https://smartcard.rmto.ir/). All drivers registered in this system were examined annually by an occupational medicine specialist based on a national guideline (15) and a health card with an expiration date of one year was dedicated to each driver. We included drivers who aged between 18-70 yr and conducted their routine follow-up examination in two years. In addition, drivers who had incomplete data were excluded from the study. The data were collected in December 2020 through the registry website.

Data and variables

The demographics and anthropometric data, including height and weight and drivers' blood pressure who received health cards in 2019, were recorded. The blood pressure of drivers was recorded, and the hypertension was diagnosed as the blood pressure ≥ 130 mm and/or ≥ 80 mm, and prehypertension was diagnosed as 120–129 systolic and < 80 mm Hg diastolic pressure based on the last criteria of American Heart Association (AHA) (16). In addition, overweight assume as body mass index (BMI) ≥ 25 and obesity assume as BMI ≥ 30 (17). The data were collected by complete enumeration sampling. Furthermore, drivers who had incomplete information were excluded from the study.

Statistical analysis

The data were extracted in an Excel file directly from the website (https://smartcard.rmto.ir/). The extracted data was imported to version 25 of SPSS software (IBM Corp., Armonk, NY, USA) for further analysis. The results were presented as numerical data by number and percentage. For geographical analysis, the analyzed data was im-

ported to the desktop version of ArcGIS® software.

Ethical consideration

This study was conducted after getting permission from the Iran road maintenance and transportation organization. A specific code was used in this study instead of the person number or driver name for statistical analysis. In addition, the data was kept with the researchers during the period of the study. This research work has been recorded in the Iranian Research Institute for

Information Science and Technology (IranDoc) with the registration number of: 1169845.

Results

After extracting the data and excluding incomplete data, 113,856 male drivers include in the final analysis. The mean age of drivers was 44.3 ± 10.5 yr. The number and percentage of drivers in each province are presented in Table 1. As seen, Isfahan, Fars, Razavi Khorasan, and East Azerbaijan provinces have the most drivers among Iran provinces, and Ilam has the minor drivers.

Table 1: The prevalence of hypertension, overweight and obesity in professional drivers of Iran's

Province	Frequency n	Hypertension n (%)			BMI n (%)		
	(%)	Pre HTN	HTN	Pre	Over Weight	Obesity	Over
		and HTN		HTN	and Obesity	•	Weight
Semnan	1241 (1.1)	854 (68.8)	167	687	945 (76.1)	361 (29)	584 (47)
	,	,	(13.5)	(55.4)	,	` ,	` ,
Ardabil	2630 (2.3)	1667 (63.4)	204	1463	2259 (85.9)	1014	1245
			(7.8)	(55.6)	, ,	(38.6)	(47.3)
Chaharmahal and	2309 (2)	1733 (75)	354	1379	1618 (70)	273	1345
Bakhtiari	,	` ,	(15.3)	(59.7)	, ,	(11.8)	(58.3)
Qazvin	1897 (1.7)	1152 (60.7)	204	948 (50)	1443 (76)	502	941
			(10.8)			(26.5)	(49.6)
Tehran	7208 (6.3)	5512 (76.5)	1034	4478	5493 (76.2)	1989	3504
	. ,	, ,	(14.3)	(62.1)	, ,	(27.6)	(48.6)
Razavi Khorasan	9300 (8.2)	7451 (80.1)	1758	5693	6603 (71)	2083	4520
	. ,	, ,	(18.9)	(61.2)	, ,	(22.4)	(48.6)
Kermanshah	3730 (3.3)	2297 (61.6)	736	1561	2705 (72.5)	746 (20)	1959
	. ,	, ,	(19.7)	(41.9)	, ,	, ,	(52.5)
Golestan	2508 (2.2)	1453 (58)	203	1250	1935 (77.2)	688	1247
	. ,	` ,	(8.1)	(49.9)	, ,	(27.4)	(49.7)
East Azerbaijan	9193 (8.1)	6776 (73.7)	1789	4987	7670 (83.5)	2968	4702
	. ,	, ,	(19.5)	(54.2)	, ,	(32.3)	(51.2)
West Azerbaijan	4555 (4)	3691 (81)	756	2935	3758 (82.5)	1512	2246
	• •		(16.6)	(64.4)	, ,	(33.2)	(49.3)
Alborz	1725 (1.5)	1350 (78.3)	273	1077	1210 (70.2)	401	809
	. ,	, ,	(15.8)	(62.5)	, ,	(23.2)	(46.9)
Qom	1649 (1.4)	1167 (70.8)	345	822	1263 (76.6)	475	788
	. ,	, ,	(20.9)	(49.9)	, ,	(28.8)	(47.8)
Lorestan	2364 (2.1)	1633 (69.1)	144	1489	1696 (71.7)	466	1230 (52)
	,	,	(6.1)	(63)	,	(19.7)	` ,
Hamadan	3848 (3.4)	1584 (41.2)	436	1148	2644 (68.7)	604	2040 (53)
	,	` ,	(11.3)	(29.8)	,	(15.7)	` '
Gilan	2873 (2.5)	2113 (73.5)	839	1274	2334 (81.2)	763	1571
	` /	` ,	(29.2)	(44.3)	,	(26.6)	(54.7)

Available at: http://ijph.tums.ac.ir

Isfahan	14712 (12.9)	9885 (67.2)	1762	8123	10328 (70.2)	2798 (19)	7530
			(12)	(55.2)			(51.2)
Mazandaran	5400 (4.7)	3922 (72.6)	487 (9)	3435	4130 (76.5)	1448	2682
				(63.6)		(26.8)	(49.7)
Hormozgan	2697 (2.4)	2047 (75.9)	154	1893	1819 (67.5)	546	1273
-			(5.7)	(70.2)		(20.3)	(47.2)
Kerman	3640 (3.2)	2544 (69.9)	645	1899	2207 (60.6)	579	1628
			(17.7)	(52.2)		(15.9)	(44.7)
North Khorasan	1678 (1.5)	1241 (74)	131	1110	1264 (75.3)	417	847
			(7.8)	(66.2)		(24.9)	(50.5)
Kurdistan	2016 (1.8)	1580 (78.4)	351	1229	1525 (75.6)	333	1192
			(17.4)	(61)		(16.5)	(59.2)
South Khorasan	1206 (1.1)	944 (78.3)	134	810	752 (62.3)	210	542 (45)
			(11.1)	(67.2)		(17.4)	
Yazd	2601 (2.3)	2107 (81)	604	1503	1991 (76.5)	515	1476
			(23.2)	(57.8)		(19.8)	(56.7)
Markazi	2377 (2.1)	1459 (61.4)	475 (20)	984	1473 (62)	332 (14)	1141 (48)
				(41.4)			
Zanjan	1481 (1.3)	889 (60)	60 (4)	829 (56)	1011 (68.3)	235 (16)	776
							(52.4)
Khuzestan	4232 (3.7)	3556 (84)	317	3239	3514 (83)	634 (15)	2880 (68)
	, ,		(7.5)	(76.5)	, ,		, ,
Kohgiluyeh and	627 (0.6)	487 (77.7)	42 (6.7)	445 (71)	424 (67.6)	125 (20)	299
Boyer-Ahmad	, ,			, ,			(47.7)
Fars	10308 (9.1)	7642 (74.2)	1448	6194	7037 (68.3)	2090	4947 (48)
			(14)	(60)		(20.3)	, ,
Bushehr	1394 (1.2)	1057 (75.9)	139 (10)	918 (66)	1028 (73.8)	287	741
	, ,			, ,		(20.6)	(53.2)
Sistan and Ba-	1910 (1.7)	1355 (71)	108	1247	1129 (59.1)	197	932
luchestan	. ,	. ,	(5.7)	(65.3)	. ,	(10.3)	(48.8)
Ilam	547 (0.5)	337 (61.7)	83	254	418 (76.4)	130	288
	` ,	` ,	(15.2)	(46.5)	` ,	(23.7)	(52.6)
Total	113856 (100)	81485	16182	65303	83626 (73.5)	25721	\$790 \$
	` ,	(71.6)	(14.2)	(57.4)	` ,	(22.6)	(50.9)

Pre-HTN and HTN

The prevalence of pre-HTN and HTN in each province is presented in Table 1. The overall prevalence of pre-HTN and HTN was calculated at 57.4% and 14.2%, respectively. In the assess-

ment of pre-HTN, Khuzestan, Kohgiluyeh and Buyer-Ahmad, and Hormozgan had the highest prevalence, and in the context of HTN, Gilan, Yazd, and Qom had the highest prevalence (Fig. 1).

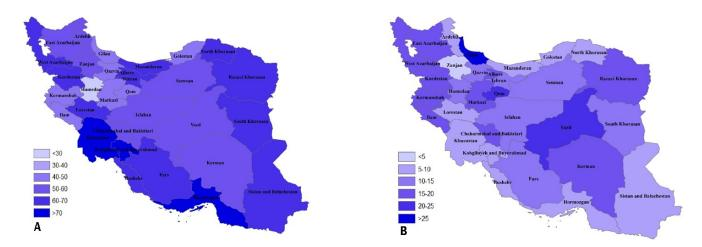


Fig. 1: The prevalence of pre-HTN (A) and HTN (B) in professional drivers in each province of Iran

Due to heterogeneity in the prevalence of pre-HTN and HTN in different provinces of Iran, we assessed the prevalence of abnormal blood pressure as the total prevalence of pre-HTN and HTN to have a better sight view of the drivers' population. The overall prevalence of abnormal blood pressure was 71.6% among Iranian professional drivers. In addition, Khuzestan, West Azerbaijan, and Yazd had the most drivers with abnormal blood pressure, respectively (Fig. 2).

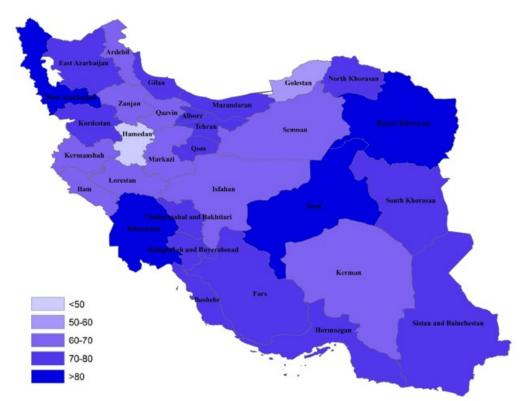


Fig. 2: The prevalence of abnormal blood pressure in professional drivers in each province of Iran

Overweight and Obesity

The prevalence of overweight and obesity in each province is presented in Table 1. The prevalence of overweight and obesity in drivers was 50.9% and 22.6% respectively. In the assessment of

over-weight, Khuzestan, Kurdistan and Chaharmahal and Bakhtiari had the highest prevalence and in the context of obesity, Ardabil had the highest prevalence (Fig. 3).

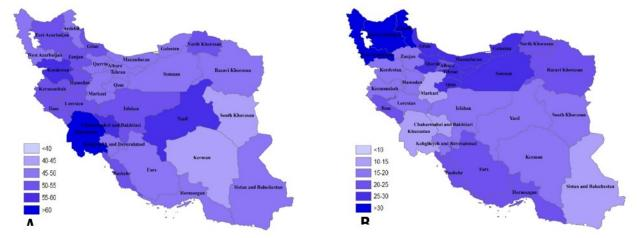


Fig. 3: The prevalence of overweight (A) and obesity (B) in professional drivers in each province of Iran

To have a better point of view, we evaluate the prevalence of abnormal weight (overweight + obesity) among professional drivers. The overall prevalence of abnormal weight was 73.5% among

Iranian professional drivers. Northwest provinces, including Ardabil, East Azerbaijan and West Azerbaijan have the highest prevalence of abnormal weight for professional drivers (Fig. 4).

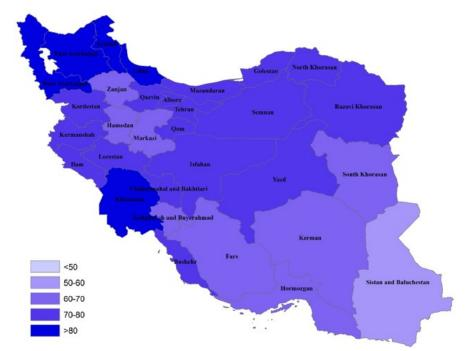


Fig. 4: The prevalence of abnormal weight in professional drivers in each province of Iran

Discussion

The current study evaluated the prevalence of abnormal blood pressure and abnormal weight among professional Iranian drivers during 2019. More than 70% of Iranian drivers have abnormal blood pressure or abnormal weight. Almost 14% of drivers suffered from HTN, and more than 22% were obese. However, the larger population had pre-HTN (almost 58%) and were at the risk of HTN development; moreover, almost 51% of drivers were at risk of obesity. To the best of our knowledge, this is the largest epidemiologic study on drivers' population in the world.

Job-related stress is a crucial predictor of healthrelated outcomes, including anxiety, depression, cardiovascular diseases, diabetes mellitus, and metabolic disorders such as obesity (18). Jobrelated activities of professional drivers, including being in high traffics for long time and overworking in different shift patterns, are factors that affect their health outcomes which cause medical disability and may cause road accidents (19). Furthermore, lack of physical activity, high stress, and long duration of work are some healthrelated risk factors that drivers face them during their occupations (20). These conditions make drivers susceptible to chronic diseases such as diabetes, hypertension, and metabolic syndrome (21). Therefore, scheduled health assessments for drivers should be conducted to avoid health problems and subsequent road accidents. In Iran, documented health cards for all drivers have become a necessity and an online registry system for the medical assessment of drivers has been established in 2011._This registry has recorded the health data of all bus drivers in addition to heavy vehicle drivers and urban drivers. Several medical assessments, including ophthalmologic, otolaryngologic, cardiovascular, respiratory, neurologic, renal, endocrine system, and sleep assessments, are recorded in this registry and refreshed annually (15).

Shreds of evidence showed that stressful jobs, such as professional driving, are associated with metabolic disorders due to stress-related dysfunc-

tions of the hypothalamic-pituitary axis (HPA) and sympathetic nervous system overactivity, which may lead to HTN (22-24). Several studies reported different rates for hypertension among professional drivers. In Poland, more than 73% of the professional drivers suffered from HTN (blood pressure more than 130/80) (25). In India, 41.3% of bus drivers had HTN (blood pressure more than 140/90) (26). In Nigeria, the prevalence of HTN in professional drivers was 39.7% (27). However, geographical and rational factors may be affected HTN and the data might be different in Iran (28). In two studies in Iran (in Mazandaran and Kermanshah provinces), the prevalence of HTN in drivers was calculated to be 20% and 59%, respectively (based on the cut-off of 140/90) (29, 30). However, in the current study, we observed HTN in 14.2% of drivers, different from previous studies. This issue can justify by rational differences and the different cut-offs for HTN. In fact, some studies reported HTN as former criteria (more than 140/90); however, we conducted this research based on the last criteria of AHA. Furthermore, some of our drivers were aware of their disease and consumed medications, putting them into the pre-HTN group. The pre-HTN prevalence in this study was almost 57% which is a warning for a possible outbreak of HTN in professional drivers. This issue is different from a previous study by Lakshman et al., in which pre-HTN was reported to be almost 41% (26). Preventive measures should be taken to overcome possible outbreaks of HTN in Iranian drivers in the future.

In assessing HTN and pre-HTN based on the Iranian provinces, Khuzestan had the highest prevalence of abnormal blood pressure among Iranian provinces, followed by West Azerbaijan. In fact, Gilan had the highest prevalence of HTN, and Khuzestan had the highest prevalence of pre-HTN. This issue is relatively consistent with the systematic review conducted in Iran, which observed a high prevalence of HTN in East Azerbaijan, West Azerbaijan, Ardabil, Zanjan, Gilan, and Kurdistan (5). This issue can justi-

fy by the nutritional habits of these provinces. In Iran West Azerbaijan, Ardabil, Kurdistan, and Zanjan have the highest salt consumption among Iranian provinces (31). It seems that more attention should be paid to HTN control in the northwest provinces of Iran.

Regarding overweight and obesity, professional drivers are susceptible to weight gain more than the general population due to low physical activity related to their fixed position, unsuitable nutritional habits, and long-lasting work shifts (32). In the current study, more than 73% of drivers had BMI > 25, with a prevalence of more than 22%for BMI > 30. This issue reflects the high likelihood of cardiovascular events for drivers in the near future. In similar studies, the rate of abnormal weight in professional drivers was reported to be almost 50% (33), 61% (34), and 56.5% (35). This difference can be associated with high prevalence of obesity in Iran (36). Based on recent investigations, the rate of overweight/obesity in Iran was calculated to be almost 60% which is in line with the current study, although our statistics are higher due to specific samples (37).

In assessing abnormal weight prevalence in different provinces, northeast provinces had the highest prevalence of abnormal weight, followed by Khuzestan, which is in association with a previous study (37). This issue can be justified by the western diet predominancy in Iran (38), and low level of physical activity, especially in the northwest provinces of Iran, as described by Mohebi et al. in 2019 (39). It seems that preventive measures include educating people about different diets and encouraging them to have more physical activity.

This study showed a clear sight of HTN and obesity epidemiology in Iranian professional drivers. Alongside promising results, this study associated with some limitations, including lack of habitual history or underlying disease evaluations. In addition, our study was a retrospective study, and there were plenty of data missing in the registry. It should be better for future studies to have these factors among professional drivers to de-

sign the best preventive measures for this population.

Conclusion

The prevalence of abnormal blood pressure and abnormal weight is substantially high in Iranian professional drivers, associated with job-related risk factors. In addition, the prevalence of HTN and obesity among Iranian drivers is relatively higher than other countries, suggesting possible outbreaks of HTN and obesity in the near future. Substantial preventive measures are needed to confront this phenomenon.

Journalism Ethics considerations

Ethical issues (Including plagiarism, informed consent, misconduct, data fabrication and/or falsification, double publication and/or submission, redundancy, etc.) have been completely observed by the authors.

Acknowledgements

The authors would like to express their special thanks of gratitude to Cardiovascular Intervention Research Center, Rajaie Cardiovascular Medical and Research Center, Iran University of Medical Sciences, Tehran, Iran, for their guidance and cooperation through the study period.

Conflict of interest

The authors declare that there is no conflict of interests.

References

- 1. Persson CU, Collén AC, Rosengren A,et al (2020). Secular trends in cardiovascular risk factors among women aged 45-54 years in Gothenburg, Sweden, from 1980 to 2014. BMC Public Health, 20(1):1042.
- 2. Shakerian F, Sanati HR, Hoseinzadeh H, et al (2017). Early and midterm prognoses of

- mechanical complications following acute myocardial infarction: Role of surgical repair in improving survival. *Iranian Heart Journal*, 18:21-28.
- 3. Soenarta AA, Buranakitjaroen P, Chia YC,et al (2020). An overview of hypertension and cardiac involvement in Asia: Focus on heart failure. *J Clin Hypertens (Greenwich)*, 22(3):423-430.
- Adair T, Lopez AD (2020). The role of overweight and obesity in adverse cardiovascular disease mortality trends: an analysis of multiple cause of death data from Australia and the USA. BMC Med, 18:199.
- Oori MJ, Mohammadi F, Norozi K, Fallahi-Khoshknab M, Ebadi A, Gheshlagh RG (2019). Prevalence of HTN in Iran: Metaanalysis of Published Studies in 2004-2018. Curr Hypertens Rev, 15(2):113-122.
- 6. Vaisi-Raygani A, Mohammadi M, Jalali R, Ghobadi A, Salari N (2019). The prevalence of obesity in older adults in Iran: a systematic review and meta-analysis. *BMC Geriatr*, 19(1):371.
- 7. Tanaka M (2020). Improving obesity and blood pressure. *Hypertens Res*, 43(2):79-89.
- 8. Virtanen M, Kivimäki M (2018). Long Working Hours and Risk of Cardiovascular Disease. *Curr Cardiol Rep*, 20(11):123.
- 9. Timmermans C, Alhajyaseen W, Reinolsmann N, Nakamura H, Suzuki K (2019). Traffic safety culture of professional drivers in the State of Qatar. *IATSS Research*, 43:286-296.
- Pimple P, Lima BB, Hammadah M, et al (2019).
 Psychological Distress and Subsequent Cardiovascular Events in Individuals With Coronary Artery Disease. J Am Heart Assoc, 8(9):e011866.
- 11. López-González ÁA, Albaladejo-Blanco M, Arroyo-Bote S,et al (2021). Cardiovascular risk and associated risk factors in Spanish professional drivers. *Journal of Transport & Health*, 23:101266.
- 12. Road Traffic and Road Transport
 Organization, Statistical Yearbook of Road
 Transport Statistical Yearbook Year 2019
 . Available from:
 https://www.rmto.ir/fa/page/106020%D8%B3%D8%A7%D9%84%D9%86%D
 8%A7%D9%85%D9%87%D8%A2%D9%85%D8%A7%D8%B1%

- DB%8C-%D8%B3%D8%A7%D9%84-1398.html
- 13. Bahrami M, Dehdashti A, Karami M (2018). Assessment of occupational stress and associated burnout among locomotive drivers in Iran. *Koomesh Journal*, 20:291-299.
- Hajiamini Z, Cheraghalipour Z, Azad Marzabadi E, Ebadi A, Norouzi Koushali A (2011). Comparison of job stress in military and nonmilitary drivers in Tehran. *Journal of Military Medicine*, 13:25-30.
- 15. Ministry of Health and Medical Education of Islamic Republic of Iran (2019). Executive instructions for medical examinations of drivers. Center for occupational and enviromental health. Available from: https://markazsalamat.behdasht.gov.ir/uploads/358/doctor/d_moayeneh.pdf
- Unger T, Borghi C, Charchar F, et al (2020).
 2020 International Society of Hypertension Global Hypertension Practice Guidelines. Hypertension, 75(6):1334-1357.
- 17. Tafeit E, Cvirn G, Lamprecht M, et al (2019). Using body mass index ignores the intensive training of elite special force personnel. *Exp Biol Med (Maywood)*, 244(11):873-879.
- 18. Sara JD, Prasad M, Eleid MF, Zhang M, Widmer RJ, Lerman A (2018). Association Between Work-Related Stress and Coronary Heart Disease: A Review of Prospective Studies Through the Job Strain, Effort-Reward Balance, and Organizational Justice Models. *J Am Heart Assoc*, 7(9):e008073.
- Useche SA, Cendales B, Montoro L, Esteban C (2018). Work stress and health problems of professional drivers: a hazardous formula for their safety outcomes. *PeerJ*, 6:e6249.
- 20. Alavi SS, Mohammadi MR, Souri H, Mohammadi Kalhori S, Jannatifard F, Sepahbodi G (2017). Personality, Driving Behavior and Mental Disorders Factors as Predictors of Road Traffic Accidents Based on Logistic Regression. *Iran J Med Sci*, 42(1):24-31.
- 21. Izadi N, Malek M, Aminian O, Saraei M (2013). Medical risk factors of diabetes mellitus among professional drivers. *J Diabetes Metab Disord*, 12:23.
- 22. Stephens MAC, Wand G (2012). Stress and the HPA axis: role of glucocorticoids in alcohol dependence. *Altohol Research*, 34(4):468-483.

Available at: http://ijph.tums.ac.ir

- 23. de Looff PC, Cornet LJM, Embregts PJCM, Nijman HLI, Didden HCM (2018). Associations of sympathetic and parasympathetic activity in job stress and burnout: A systematic review. *PLoS One*, 13(10):e0205741.
- 24. Lanata A, Valenza G, Greco A, et al (2014). How the autonomic nervous system and driving style change with incremental stressing conditions during simulated driving. *IEEE Transactions on Intelligent Transportation Systems*, 16:1505-1517.
- Platek AE, Szymanski FM, Filipiak KJ, et al (2017). Prevalence of Hypertension in Professional Drivers (from the RACER-ABPM Study). Am J Cardiol, 120(10):1792-1796.
- 26. Lakshman A, Manikath N, Rahim A, Anilakumari VP (2014). Prevalence and Risk Factors of Hypertension among Male Occupational Bus Drivers in North Kerala, South India: A Cross-Sectional Study. ISRN Prev Med, 2014:318532.
- 27. Amadi CE, Grove TP, Mbakwem AC, et al (2018). Prevalence of cardiometabolic risk factors among professional male long-distance bus drivers in Lagos, south-west Nigeria: a cross-sectional study. *Cardiovasc J Afr*, 29(2):106-114.
- 28. Li Y, Wang L, Feng X, et al (2018). Geographical variations in hypertension prevalence, awareness, treatment and control in China: findings from a nationwide and provincially representative survey. *J Hypertens*, 36(1):178-187.
- Khoshandam Sarvynehbaghi F, Mozaffari SAR, Yaghoubi Poor A, Nezamtabar Malekshah A (2013). Prevalence of Hypertension among Professional Drivers in Mazandaran Province, 2010. Journal of Mazandaran University of Medical Sciences, 23:19-24.
- 30. Khanlari P, Khosravipour M, Gharagozlou F, Heidarimoghadam R, Babamiri M (2020). Prevalence and Determinants of

- Hypertension among Iranian Taxi Drivers (2018). *Journal of Occupational Health and Epidemiology*, 9:1-9.
- 31. Rezaei S, Mahmoudi Z, Sheidaei A, et al (2018). Salt intake among Iranian population: the first national report on salt intake in Iran. *J Hypertens*, 36:2380-2389.
- 32. Escoto KH, French SA, Harnack LJ, Toomey TL, Hannan PJ, Mitchell NR (2010). Work hours, weight status, and weight-related behaviors: a study of metro transit workers. *Int J Behav Nutr Phys Act*, 7:91.
- 33. Pourabdian S, Golshiri P, Janghorbani M (2020). Overweight, underweight, and obesity among male long-distance professional drivers in Iran. *J Occup Health*, 62(1):e12114-e12114.
- 34. Rosso GL, Perotto M, Feola M, Bruno G, Caramella M (2015). Investigating obesity among professional drivers: the high risk professional driver study. *Am J Ind Med*, 58:212-9.
- 35. Yosef T, Bogale B, Destaw A, Weldu A (2020). The Burden of Overweight and Obesity among Long-Distance Truckers in Ethiopia. *J Obes*, 2020:4242789.
- 36. Abiri B, Sarbakhsh P, Vafa M (2019). Prevalence of overweight, obesity, and associated risk factors in healthy female adolescents in Tehran, Iran. *Cent Asian J Glob Health*, 8(1):413.
- 37. Djalalinia S, Saeedi Moghaddam S, Sheidaei A,et al (2020). Patterns of Obesity and Overweight in the Iranian Population: Findings of STEPs 2016. Front Endocrinol (Lausanne), 11:42.
- 38. Bahreini Esfahani N, Ganjali Dashti N, Ganjali Dashti M, et al (2016). Dietary Predictors of Overweight and Obesity in Iranian Adolescents. *Iran Red Crescent Med J*, 18(9):e25569.
- 39. Mohebi F, Mohajer B, Yoosefi M, et al (2019). Physical activity profile of the Iranian population: STEPS survey, 2016. BMC Public Health, 19(1):1266.