

# Inflammatory bowel disease is associated with worse sexual function: a systematic review and meta-analysis

Bingliang Chen<sup>1,2#</sup>, Bingyan Zhou<sup>3,4#</sup>, Guoda Song<sup>1,2</sup>, Hao Li<sup>1</sup>, Rui Li<sup>1</sup>, Zhuo Liu<sup>1</sup>, Chao Wei<sup>1</sup>, Tao Wang<sup>1</sup>, Shaogang Wang<sup>1</sup>, Delin Ma<sup>5</sup>, Jihong Liu<sup>1</sup>, Xiaoyi Yuan<sup>1</sup>, Xiaming Liu<sup>1</sup>

<sup>1</sup>Department of Urology, Tongji Hospital, Tongji Medical College, Huazhong University of Science and Technology, Wuhan, China; <sup>2</sup>Second Clinical College, Tongji Medical College, Huazhong University of Science and Technology, Wuhan, China; <sup>3</sup>Department of Pediatric Surgery, Tongji Hospital, Tongji Medical College, Huazhong University of Science and Technology, Wuhan, China; <sup>4</sup>Hubei Clinical Center of Hirschsprung's disease and Allied Disorders, Wuhan, China; <sup>5</sup>Department of Endocrinology, Tongji Hospital, Tongji Medical College, Huazhong University of Science and Technology, Wuhan, China

Contributions: (I) Conception and design: B Chen, B Zhou, X Yuan, X Liu; (II) Administrative support: B Chen, B Zhou, G Song, H Li; (III) Provision of study materials or patients: B Chen, B Zhou, R Li, D Ma, Z Liu; (IV) Collection and assembly of data: B Chen, B Zhou, C Wei, X Yuan, T Wang; (V) Data analysis and interpretation: B Chen, B Zhou, S Wang, X Liu, J Liu; (VI) Manuscript writing: All authors; (VII) Final approval of manuscript: All authors.

\*These authors contributed equally to this work.

Correspondence to: Xiaming Liu; Xiaoyi Yuan. Department of Urology, Tongji Hospital, Tongji Medical College, Huazhong University of Science and Technology, Wuhan, China. Email: xmliu77@hust.edu.cn; yuanxiaoyi@hotmail.com.

**Background:** Several studies report that sexuality is often affected by inflammatory bowel diseases (IBD). The aim of this meta-analysis was to investigate the association between IBD and sexual function.

**Methods:** A literature search was conducted in PubMed, Web of Science, and EMBASE databases (up to September 1, 2020). Scores of sexual functions with a standard deviation and odds ratio (OR) or relative risk (RR) with a 95% CI were used to analysis the association between IBD and sexual function.

**Results:** Eleven studies with 7,018 male IBD cases and 1,803 female IBD cases were included in the meta-analysis. In male individuals, the pooled results revealed that IBD was significantly associated with impaired erectile function and poor sexual satisfaction (RR for erectile function =1.50, 95% CI: 1.22 to 1.84, P<0.0001; standard mean difference for sexual satisfaction =-0.24, 95% CI: -0.33 to -0.15, P<0.0001). And among female individuals, IBD had impact on most sub-domains of sexual function, except pains.

**Conclusions:** IBD is associated with worse sexual function. It has significant impact on erectile function and satisfaction for male individuals and has impact on most sub-domains of sexual function for female individuals.

**Keywords:** Inflammatory bowel disease (IBD); sexual function; erectile function; satisfaction in sexual; systematic review and meta-analysis

Submitted Mar 15, 2022. Accepted for publication Jun 16, 2022.

doi: 10.21037/tau-22-190

View this article at: https://dx.doi.org/10.21037/tau-22-190

### Introduction

Inflammatory bowel diseases (IBD) are a group of idiopathic chronic inflammatory intestinal ailments that are divided into two primary types: ulcerative colitis (UC) and Crohn's disease (CD) (1). IBD is usually diagnosed in young

individuals between the age of 15 and 30 (2). Commonly, it is more frequent in Western countries than in other areas of the world, with a prevalence of over 0.3% and affecting over 3.5 million individuals, according to the most recent statistics available (3,4). As a lifelong chronic disorder, IBD may impact health in several ways such as abdominal pain,

diarrhea, and fatigue during the active phase of IBD. Also, many studies showed that IBD can cause severe depression and declines in health-related quality of life (5-7). Sexual quality is an important determinant of quality of life and depression is known as an important risk factor of sexual dysfunction. Thus, an association between IBD and sexual dysfunction may exist.

In fact, Gazzard et al. had reported decreased sexual activities in IBD patients 42 years ago (8). And several studies in recent years report that sexual problems are more common among IBD patients compared to the general population of similar age (9). The proportion of sexual dysfunction (reported by Knowles et al. and Mahmood et al.) (10,11) ranges between 44% to 53.9% and 40% to 66% in male patients and female patients, respectively. Besides, there are evidences indicating that IBD do not affect every specific aspect of sexual function (12). The number of relevant studies is still limited without a systematic review focused on specific sub-domains of sexual function. Therefore, the aim of current metaanalysis was to investigate the impact of IBD on overall and specific sub-domains of sexual function. We present the following article in accordance with the MOOSE reporting checklist (available at https://tau.amegroups.com/article/ view/10.21037/tau-22-190/rc).

# **Methods**

### Literature search

A literature search was performed using the PubMed, Web of Science, and EMBASE databases with restrictions to the English language and publication time between January 1, 1990 and September 1, 2020. It was also registered in the International Prospective Register of Systematic Reviews (PROSPERO, CRD42020204951) before screening studies for inclusion. The main search terms were sexual function, sexual dysfunction, sexual desire disorders, sexual arousal disorders, erectile dysfunction, premature ejaculation, orgasm disorders, sexual pain disorders, IBD, Ulcerative colon, and Crohn's disease. The literature search was performed independently by 2 authors and discrepancies were resolved by consultation with a third author.

# Study selection criteria

Any available epidemiologic evidence reporting the association between IBD and risk of sexual dysfunction in

individuals was included in the present study. According to the patient, intervention, comparison, outcome, and study design (PICOS), the question that guided this metaanalysis was "Does IBD lead to a worse sexual function?". The PICOS evidence was comprised of the following combinations: adult IBD patients (P); a history of sexual dysfunction or decreased sexual function consciously (I); compared with the general or non-IBD population (C); the assessment of sexual function (O); all study designs were accepted (S). Moreover, we also include studies that provided adequate data to calculate relative risk (RR) or odds ratios (OR) with 95% CI. The excluded criteria were as follows: (I) missing population data literatures; (II) review articles, comments, editorials, or case reports, etc.; (III) animal experiments; (IV) duplicated data; (V) IBD patients with relevant surgery history.

# Measurement of IBD and sexual function

IBD and sexual function were defined according to the international classification of diseases codes (13). IBD were diagnosed according to the clinical criteria. Sexual function was measured by any existing and validated scales, such as the International Index of Erectile Function (IIEF), Female Sexual Function Index (FSFI), Brief Index of Sexual Functioning in Women (BISF-W), Arizona Sexual Experience Scale (ASEX), and Sexual Quality of Life Questionnaire (SQoL).

The BISF-W is a validated self-reported, 22-item inventory of sexual desire, activity, arousal, orgasm, and satisfaction (14). This scale is initially developed in response to the lack of a brief, standardized self-reported assessment of women's overall sexual function that could assess both the qualitative and quantitative domains. It's considered a useful and established instrument by several studies, although its scoring algorithm is still confronted with questions (15-17).

The ASEX is one of the most commonly used scales to measure sexual function. Its five items quantify sexual impulse, arousal, vaginal lubrication or penis hardening, orgasm reaching capacity, and orgasmic endurance satisfaction (18). This scale has been utilized in a variety of cross-sectional prevalence studies and randomized controlled trials of pharmacological treatment. It has been proven reliable and valid in the assessment of sexual function, as well as being easy-to-use in various clinical settings (19-21). Low scores indicate that the sexual response is strong, easy, and satisfactory, whereas high scores indicate the presence of sexual dysfunction. To obtain

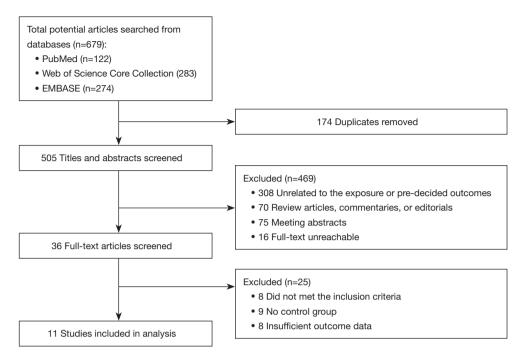


Figure 1 Flow chart of studies selection.

a more efficient correlation between IBD and worse sexual function, we picked a negative value of ASEX scores, since the outcome of the ASEX is different from all the other instruments.

#### Data extraction

Electronic extraction forms were used to extract the data. The extracted data included the authors, study titles, publication year, country, study design, age, number of participants, assessment of sexual function, scores, and OR/RRs for each sub-domain of sexual dysfunction. Discrepancies were resolved by consensus or by consultation with a third reviewer. Data extraction was performed independently by 2 authors and discrepancies were resolved by consultation with a third author.

### Quality assessment

The Newcastle–Ottawa Quality Assessment Scale (NOS) was used for quality assessment of the case-control/cohort studies (22). Cross-sectional studies were assessed by using the Agency for Healthcare Research and Quality (AHRQ) checklist, which is an eleven-score system (23). The detail of quality assessment is provided in the supplementary.

### Statistical analyses

The impact of IBD on specific sub-domains of sexual function was assessed by using the scores of various sexual function scales and standard deviation (SD). The association between IBD and sexual dysfunction was assessed by using OR/RR and its 95% CI. A random-effects model was used if significant heterogeneity existed (P<0.10, or P>0.10 but  $I^2>50\%$ ), otherwise a fixed-effects model was used (P>0.10, or P<0.10 but  $I^2<50\%$ ).

Heterogeneity among the studies was assessed using the Cochrane Q test (P<0.10) and I² statistic. I² values above 50% were considered high degrees of heterogeneity. Subgroup analyses and sensitivity analyses were conducted to further investigate the potential source of heterogeneity. Publication bias analyses were not conducted because of the limited number of studies in each analysis. Data analyses were performed using RevMan (Version5.3, Copenhagen: The Nordic Cochrane Centre, The Cochrane Collaboration, 2014).

### **Results**

### Literature search

Eleven studies (24-34) with 8,821 IBD patients (7,018 males and 1,803 females) were included in this meta-analysis.

Figure 1 shows a flow chart of the study selection process.

### Study characteristics

Among these 11 studies, five studies are cohort studies, two are case-control studies, and three are cross-sectional studies. The mean age of male individuals and female individuals ranged from 31.3 to 52.4 years and 33.6 to 43.8 years, respectively. The detailed characteristics of the 11 included studies are presented in *Table 1*.

# Study quality

The results of the quality assessment of the included studies were presented in Tables S1-S3. Two studies (24,26) were considered high quality, eight (25,28-34) were considered moderate quality, and one (27) were considered low quality due to the lack of information about potential confounders and follow-up years.

### Main meta-analysis results

The main results are shown in *Figures 2-5*. Other results (For male: orgasm, desire, and overall satisfaction; For female: pains) are shown in Figures S1,S2. Tables S4-S11 show the results of sensitivity analyses in males. Tables S12-S19 show the results of sensitivity analyses in females.

# Association between IBD and sexual function in male *Overall sexual function*

Seven studies (24,25,28,30,31,33,34) evaluated the impact of IBD on overall sexual function. *Figure 2* indicates that IBD patients had worse overall sexual function than individuals without IBD (OR =1.61, 95% CI: 1.17 to 2.23, P=0.004). Also, *Figure 2* shows that there was a statistically significant association between IBD and low overall sexual function scores (SMD =-0.15, 95% CI: -0.29 to -0.01, P=0.03). Subgroup analyses regarding age showed that (*Figure 2*), IBD patients under 45 years old exhibited a significantly increased risk of sexual dysfunction compared to those without IBD, while no significant association was found in the group older than 45 years old (OR for <45 years =1.88, 95% CI: 1.25 to 2.82, P=0.002; OR for ≥45 years =1.23, 95% CI: 0.72 to 2.11, P=0.44).

The sensitivity analysis for the overall scores (Table S11) indicated that substantial changes took place on the pooled SMD of analysis for total sexual function when the Ateş Bulut 2019 (25) (SMD =-0.13, 95% CI: -0.27 to 0.02), the

-		-	Specific	Study Group	dnc	Control Group	roup		Assessment of sexual	Adjustments for potential	·
Study	Design Gender	Gender	diseases	Mean age	No.	Mean age	No.	- Diagnosis of IBD	dysfunction	confounders	Score
Bel 2015 (24), The Netherlands	Retrospective cohort	M/F	OBI	M: 51.1±12.8; M: 119; F: 42.9±12.9 F: 168	M: 119; F: 168	M: 51.1±12.8; M: 119; M: 52.4±12.7; M: 91; F: 42.9±12.9 F: 168 F: 43.8±12.8 F: 106	M: 91; F: 106	Registered of Gastroenterology departments of a tertiary referral center and a general hospital	M: IIEF; F: FSFI	Age, depression, diseases activity	7
Ateş Bulut 2019 (25), Turkey	Cross- sectional	M/F	IBD	41±13	M: 69; F: 53	43±13	M: 20; F: 22	M: 20; Diagnosed by the gastroenterology F: 22 outpatient or inpatient clinics with UC or CD	ASEX	Age, depression and anxiety, diseases activity	ιO
Kao 2016 (26), China	Prospective cohort	Σ	<u>Q8</u>	50.1±16.6	1,845	49.7±16.8	7,380	7,380 The Longitudinal Health Insurance Database 2000 (LHID2000) of the NHIRD, provided by the NHRI of Taiwan	IIEF-5	Age, sex, and comorbidities of CAD, PAD, stroke, CKD, hypertension, diabetes, hyperlipidemia, depression, and anxiety, and medications of steroids, opiates, antidepressants, and anxiolytics	o

(continued)
_
Table

Table I (continued)	(manual)										
30		200	Specific	Study Group	dno	Control Group	iroup	Oll to ciocomoid	Assessment of sexual	Adjustments for potential	*0
Study	Design	delige	diseases	Mean age	No.	Mean age	No.	Diagnosis di IBD	dysfunction	confounders	acose
Marín 2013 (28), Spain	Case-Control	M/F	OBI	M: 46.5±10.2; M: 153; F: 42.7±9.4 F: 201		M: 46.1±10.6; F: 41.1±8.9	M: 73; F: 127	Identified from the IBD databases of Hospital Universitari Germans Trias i Pujol (Badalona) and Hospital de la Santa Creu i Sant Pau (Barcelona)	M: IIEF; F: FSFI	Age, corticosteroids, biological agents, perianal disease, depression, arterial hypertension, diabetes	ø
Moody 1992 (29), UK	Moody 1992 Retrospective (29), UK cohort	ш	8	34.7±6.1	20	33.6±6.0	20	Identified from the epidemiological The modified structured data bases in Cardiff and questionnaire developed Leicestershire aturing actinological studies of risk factors in cervical adenocarcinoma	The modified structured questionnaire developed during actinological studies of risk factors in cervical adenocarcinoma	Age	ω
Moody 1993 (30), UK	Moody 1993 Retrospective (30), UK cohort	Σ	On .	40.2±7.9	40	38.6±9.4	38	The community data base for IBD in Leicestershire	A modified version of a previously validated questionnaire on sexual problems	₹ 2	ω
Rivière 2017 (31), France	Cross- sectional	M/F	OBI	M: 39; F: 38	M: 166; F: 192	M: 39; F: 36	M: 56; F: 53	IBD units of two French tertiary care university hospitals [Bordeaux and Nancy]	M: IIEF; F: FSFI	Age	7
Roseira 2020 (32), Portugal	Cross-	M/F	IBD	₹ Z	M: 389; F:458	₹ Z	M: 206; F: 192	M: 206; Confirmed diagnoses of CD or UC F: 192 in 6 centers in Portugal	SQoL	Age, diagnosis, marital status, depression disorders, and perianal disease	S
Timmer 2007 (33), German	Timmer 2007 Retrospective (33), German cohort	M/F	OBI	M: 40; F: 38	M: 153; F: 181	M:40.5; F: 39	M: 153; F: 181	The national patients organization and the German Crohn's and Colitis Association (Deutsche Morbus Crohn/Colitis ulcerosa Vereinigung, DCCV e.V)	M: IIEF; A F: FSFI P:	Age, SES, comorbidity, diabetes, hypertensive therapy, confession of faith, type of residency, depression, anxiety	ω
Valer 2017 (34), Spain	Cross-sectional	Σ	180	32.0±38.8	52	31.3±5.1	22	Patients attending outpatient IBD clinics of the 4 participating university hospitals	IIEF	Age, smoking, PRL	7

\*, scores of quality assessment. IBD, inflammatory bowel disease; IIEF, International Index of Erectile Function; FSFI, Female Sexual Function Index; UC, ulcerative colitis; CD, Crohn's Disease; ASEX, Arizona Sexual Experience Scale; NHRI, National Health Research Institute; CAD, coronary artery disease; PAD, peripheral arterial disease; CKD, chronic kidney disease; NA, not available; SQoL, Sexual Quality of Life Questionnaire; SES, socioeconomic status; PRL, prolactin.

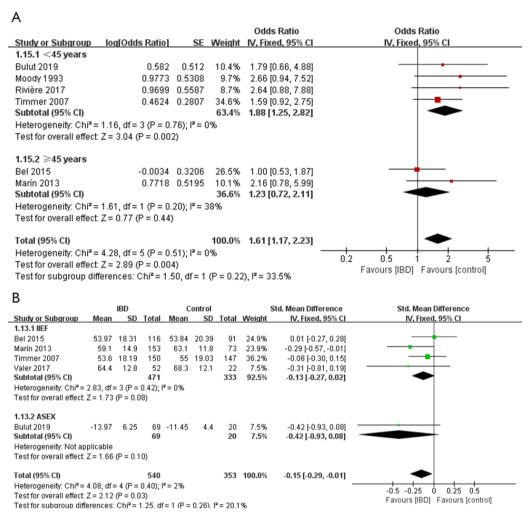


Figure 2 Forest plot showing subgroup analysis results of the prevalence of sexual dysfunction (A) and the total sexual function scores (B) for males. Controls represent male individuals without inflammatory Bowel diseases. SD, standard deviation; IIEF, International Index of Erectile Function; ASEX, Arizona Sexual Experience Scale.

Marín 2013 (28) (SMD =-0.11, 95% CI: -0.26 to 0.05) or the Valer 2017 (34) (SMD =-0.14, 95% CI: -0.28 to 0.01) was omitted respectively.

# Sub-domains of sexual function

### (I) Erectile function

Seven studies (24-28,33,34) evaluated the impact of IBD on erectile dysfunction (ED). As shown in *Figure 3*, the presence of IBD was significantly associated with an increased risk of ED (RR =1.50, 95% CI: 1.22 to 1.84, P<0.0001). However, no statistical difference in the erectile function scores was found between individuals with or without IBD (SMD =-0.21, 95% CI: -0.43 to 0.02, P=0.07; *Figure 3*).

As subgroup analyses showed, when using the scale ASEX, IBD was significantly associated with the decreased erectile function scores, while using the scale IIEF did not (SMD for ASEX =-0.69, 95% CI: -1.20 to -0.19, P=0.007; SMD for IIEF =-0.12, 95% CI: -0.30 to 0.06, P=0.18; *Figure 3*). Interestingly, IBD patients under 45 years old exhibited a significantly increased risk of ED compared to those without IBD (*Figure 3*) (RR =1.51, 95% CI: 1.20 to 1.91, P=0.0005), while no significant association was found in the group older than 45 years old (RR =1.38, 95% CI: 0.81 to 2.36, P=0.24).

In sensitivity analysis (Tables S5), a substantial change

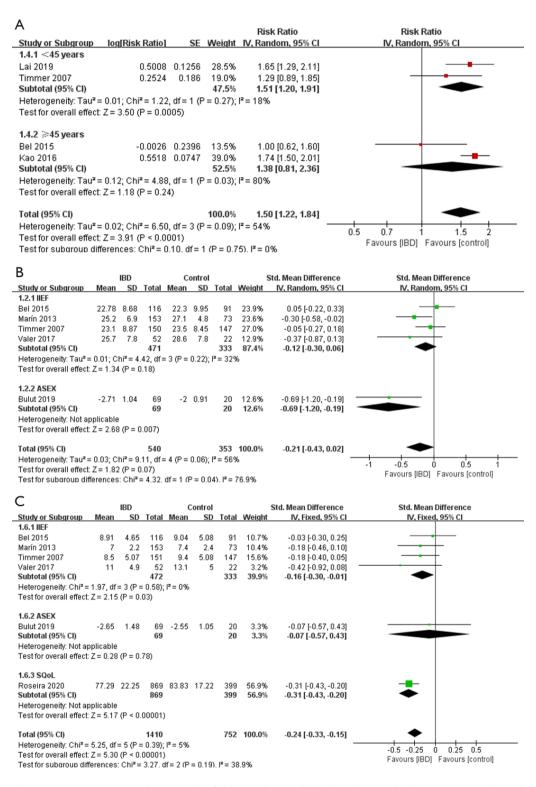
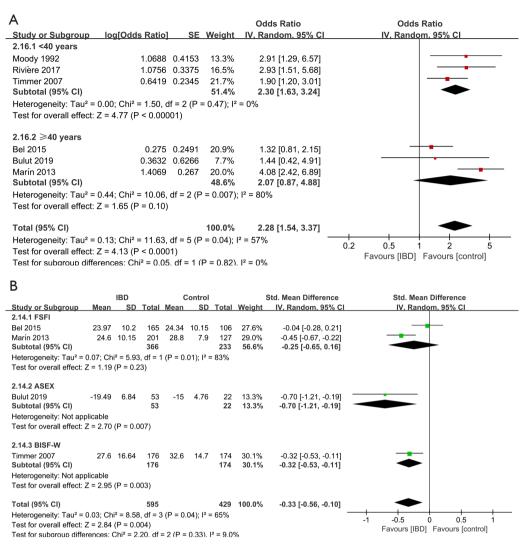


Figure 3 Forest plot showing subgroup analysis results of the prevalence of ED (A), the erectile function scores (B), and the "satisfaction and quality" scores (C) for male. Controls represent male individuals without inflammatory bowel diseases. SD, standard deviation; IIEF, International Index of Erectile Function; ASEX, Arizona Sexual Experience Scale; SQoL, Sexual Quality of Life Questionnaire; ED, erectile dysfunction.



**Figure 4** Forest plot showing subgroup analysis results of the prevalence of sexual dysfunction (A) and the total sexual function scores (B) for female. Controls represent female individuals without inflammatory bowel diseases. SD, standard deviation; FSFI, Female Sexual Function Index; ASEX, Arizona Sexual Experience Scale; BISF-W, Brief Index of Sexual Functioning in Women.

was detected on the new pooled SMD, after omitting the Bel 2015 (24) in the analysis of erectile function scores (SMD =-0.29, 95% CI: -0.54 to -0.03), which meant that the synthetic results of this analysis might be influenced by Bel 2015. As shown in Tables S4, in the sensitivity analysis for the ED prevalence, heterogeneity changed significantly after eliminating the Bel 2015 (24) (I<sup>2</sup>=11%, P=0.33), which indicated that this study might be the potential sources of the heterogeneity.

### (II) Satisfaction & quality

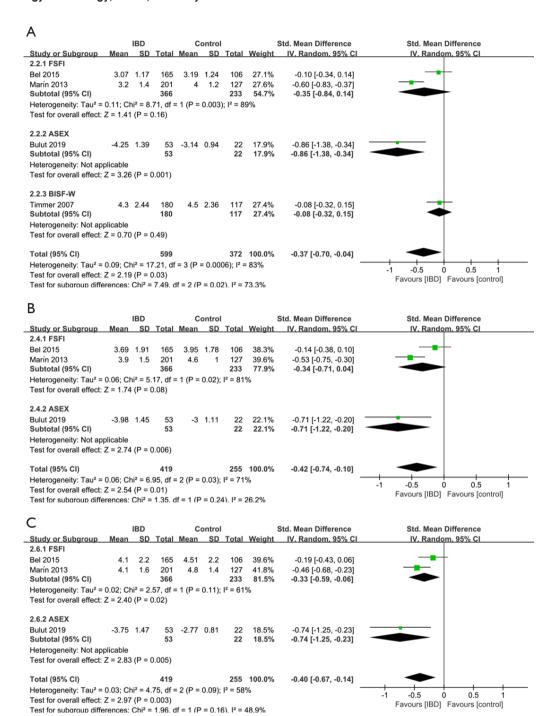
Six studies (24,25,28,32-34) evaluated the satisfaction & quality scores in sexual activities. A significant association

between IBD and low sexual satisfaction was found (SMD =-0.24, 95% CI: -0.33 to -0.15, P<0.00001; Figure 3).

Subgroup analyses showed (*Figure 3*) no significant difference was found between individuals with or without IBD when using the scale ASEX, while significant difference was found using other scales (SMD for ASEX =-0.07, 95% CI: -0.57 to 0.43, P=0.78; SMD for SQoL =-0.31, 95% CI: -0.43 to -0.20, P<0.0001; SMD for IIEF =-0.16, 95% CI: -0.30 to -0.01, P=0.03). The result of sensitivity was shown in Tables S6.

# (III) Other sub-domains of sexual function

Five studies (24,25,28,33,34) evaluated the impact of IBD



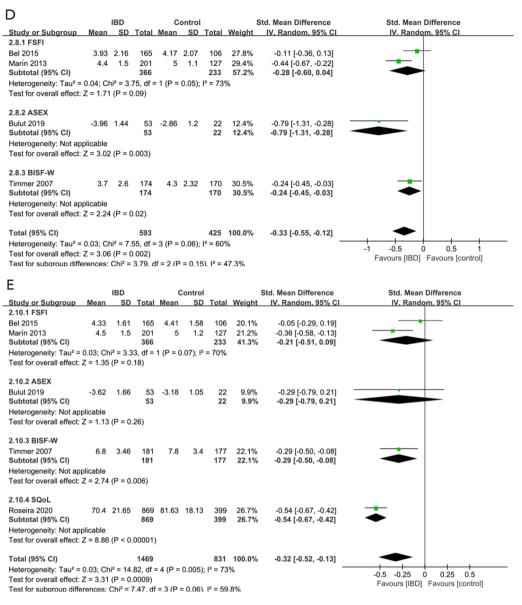


Figure 5 Forest plots showing subgroup analysis results of the specific domains scores for females according to different sexual function assessment scales. (A) Desire, (B) Arousal, (C) Lubrication, (D) Orgasm, (E) Satisfaction and quality. Controls represent male individuals without Inflammatory Bowel Diseases. CI, Confidence interval; SD, Standard deviation; FSFI, Female Sexual Function Index; ASEX, Arizona Sexual Experience Scale; BISF-W, Brief Index of Sexual Functioning in Women. SQoL, Sexual Quality of Life Questionnaire.

on other sub-domains of sexual function in male. Poor performance on orgasm (SMD =-0.07, 95% CI: -0.20 to 0.07, P=0.28), desire (SMD =0.03, 95% CI: -0.11 to 0.16, P=0.70), and overall satisfaction (SMD =-0.32, 95% CI: -0.65 to 0.02, P=0.06) were not significant associated with IBD (Figure S1). The results of sensitivity analysis were shown in Tables S7-S9.

# Association between IBD and sexual function in female *Total sexual function*

Six studies (24,25,28,29,31,33) evaluated the impact on total sexual function. *Figure 4* shows the pooled OR result, which revealed that IBD was significantly associated with an increased risk of sexual dysfunction (OR =2.28, 95% CI: 1.54 to 3.37, P<0.0001), with high heterogeneity (I<sup>2</sup>=57%, P=0.04).

There was also a significant statistical difference in the total sexual function scores between individuals with or without IBD (SMD =-3.44, 95% CI: -5.52 to -1.37, P=0.001).

Subgroup analyses regarding age showed that (Figure 4) female IBD patients younger than 40 years old exhibited a significantly increased risk of sexual dysfunction compared to those without IBD, while no significant association was found in the group older than 40 years old. (OR for <40 years =2.30, 95% CI: 1.63 to 3.24, P<0.00001; OR for  $\geq 40$  years =2.07, 95% CI: 0.87 to 4.88, P=0.10). As regarding the scale used to score sexual function, shown in Figure 4, no significant difference in total sexual function was found between individuals with or without IBD when using the scale FSFI (SMD =-0.25, 95% CI: -0.65 to 0.16, P=0.23). And when using the scale ASEX and the scale BISF-W, the difference between individuals with or without IBD was significant (SMD for ASEX =-0.70, 95% CI: -1.21 to -0.19, P=0.007; SMD for BISF-W =-0.32, 95% CI: -0.53 to -0.11, P=0.003; Figure 4).

Sensitivity analysis (Tables S18) of the prevalence of sexual dysfunction showed that the heterogeneity changed significantly after eliminating the Bel 2015 (24) (I²=30%, P=0.22) and Marín 2013 (28) (I²=21%, P=0.28), which indicated that the two studies might be the potential sources of the heterogeneity. Tables S19 also showed that, in the analysis of total scores, a substantial change was detected on the new pooled SMD, after omitting the Bel 2015 (24) (I²=5.7%, P=0.35) and Ateş Bulut 2019 (25) (I²=0%, P=0.76), which indicated that the two studies might be the potential sources of the heterogeneity.

# Sub-domains of sexual function

Five studies (24,25,28,32,33) evaluated the impact of IBD on Sub-domains of sexual function in female. IBD patients seemed to have significant worse performance on desire (SMD =-0.37, 95% CI: -0.70 to -0.04, P=0.03), arousal (SMD =-0.42, 95% CI: -0.74 to -0.10, P=0.01), lubrication (SMD =-0.40, 95% CI: -0.67 to -0.14, P=0.003), orgasm (SMD =-0.33, 95% CI: -0.55 to -0.12, P=0.002), and satisfaction & quality (SMD =-0.32, 95% CI: -0.52 to -0.13, P=0.0009) (*Figure 5*). Surprisingly, the poor performance on pain (SMD =-0.16, 95% CI: -0.65 to 0.33, P=0.52) of IBD patients was not significantly associated with IBD (Figure S2).

Subgroup analysis showed that, when using the ASEX scale to measure the sub-domains of sexual function, it's usually easier to find a significant difference between the general population and female IBD patients (Figure 5A-5E). While using the FSFI scale, the association

was not significant between poor performance on subdomains (except lubrication) of sexual function and IBD (*Figure* 5A-5E). The results of sensitivity analysis were shown in Tables S12-S17.

### **Discussion**

Sexual health is defined as a condition of physical, emotional, mental, and social well-being associated with sexuality that is not merely the absence of disease, malfunction, or infirmity (35). Just like body image, it is a critical part of psychosocial functioning that has a major impact on overall Quality of Life (10). Thus, sexual health is a vital issue in IBD since IBD usually strikes adolescent or younger individuals who are at the stage of self-development and reproducing (36). Assessing sexual function is a very valuable approach toward sexual health.

Almost two decades ago, Giese and Terrell (37) had recognized that sexual health issues in IBD patients (include growth and development, body image, intimacy, sexual functioning, fertility, and pregnancy) may be influenced by the disease itself or by the medical and surgical interventions used for treatment. However, the correlation between IBD and sexual function is still controversial because of the significant heterogeneity in study aims, the definition of sexual dysfunction, design, and samples between the studies. Within this context, we conducted this meta-analysis aiming to examine the correlation between IBD and each sub-domain of sexual dysfunction. 36 studies were identified after systematically searching and 11 studies (24-34) were included in the end. The results of this metaanalysis indicated that IBD was significantly associated with worse sexual function in both sexes. The prevalence of sexual dysfunction in males and females was higher compared to the individuals without IBD. And IBD patients had worse performance on specific sub-domains of sexual function compared with individuals without IBD.

Specifically, there were significant decreases in the satisfaction & quality and total sexual function, indicating that male individuals' sexual function in these two subdomains may be impacted by IBD. It is worth noting that, even the scores for several sub-domains of sexual function had no difference between patients with or without IBD, it did not absolutely mean that sexual function in these subdomains did not get worse, for example, erectile function. A significant association between IBD and erectile dysfunction was found in the analysis of RRs of ED. However, as for the erectile function scores, there was no statistical difference

between individuals with or without IBD. It might be because the cut-off for ED was different in included studies. Additionally, the impact on sexual function of female patients caused by IBD was much greater than that of male patients (almost all sub-domains scores decreased). These results were consistent with several studies (10-12,38). Additionally, the subgroup analysis was conducted regarding age and scales for sexual function, which indicated that IBD patients at older age seemed to have less impact on sexual function compared to patients at a younger age. One possible explanation for this result is that IBD mainly occurs in adolescence or early aged adults. Elderly patients usually have a longer disease duration. And sexual function is relatively less impacted by IBD with a longer disease duration and is not affected by the long-term severity of the disease (39).

Individuals suffering from IBD may develop hypogonadism as a result of chronic inflammation. Proinflammatory cytokines are known in pediatric studies to disrupt sex steroid synthesis at the testes and ovaries, thereby affecting normal growth. Tumor necrosis factor-α (TNF-α) and interleukins 1 (IL-1) and 6 (IL-6) have been shown to inhibit testosterone generation in Leydig cells and steroidogenesis production in ovarian cells, respectively (40,41). Furthermore, evidence suggests that serum TNF-α levels have a negative correlation with erectile function (42). Additionally, zinc absorption occurs throughout the small intestine, both in the proximal tract (duodenum and jejunum) and the distal tract (ileum). Certain symptoms of inflammatory bowel injury, such as zinc deficiency, have been linked to hypogonadism, which impairs sexual function (43).

Depression is commonly reported to be associated with decreased quality of life and considered as an independent or inter-related factor for chronic conditions (44,45). It is reported as frequent psychological comorbidity in IBD and the major factor for sexual dysfunction (24,28,31,46). The rate of depression is found up to 20–30% in IBD patients in remission disease activity (6). Therefore, comprehensive management of the quality of life and psychological factors is important in IBD patients. And it is essential to assess psychological state when IBD patients report a poor performance on sexual function.

Furthermore, medical treatment and lifestyle (such as alcohol intake) are considered as the factors affecting sexual function. Marín *et al.* (28) reported that corticosteroids are independently associated with sexual dysfunction, which may be because they could affect body image and then

sexual function. Importantly, evidence has shown that immunosuppressive drugs can affect male sexual function and reproduction through multiple mechanisms, such as altering reproductive hormone secretion and/or action, which results in sexual dysfunction, including libido decreases, erectile dysfunction, more difficulty achieving an orgasm or poor performance on orgasm, and sexual satisfaction decreases (47). Also, alcohol intake in IBD patients could cause relapse or deterioration by an inactive state (48), which leads to sexual dysfunction.

Previous meta-analysis conducted by Zhao et al. (49) has investigated the association between IBD and sexual dysfunction. However, only overall sexual dysfunction and subgroup analyses based on age were evaluated. Nevertheless, our meta-analysis is more up-to-date, incorporating 11 studies, and is the first report of the association between IBD and sexual function in specific sub-domains, including the analyses of erectile function, satisfaction and quality, orgasm and desire performance in male, and pain, desire, arousal, lubrication, orgasm and satisfaction and quality in female. Evidence provided by this study enables more precise therapy planning for IBD patients with sexual dysfunctions based on sub-domain analyses.

And several limitations of the current study should also be acknowledged. First, the number of included studies was limited. Compared to other medical diseases, IBD has received less attention in sexual medication and few studies on this topic were conducted. And the information in those studies provided was also limited. Thus, it's difficult for us to conduct a stratification analysis based on the activity, severity, duration of IBD or specific comorbidities since limited studies provided this information. Zhang's study (50), which conducted an analysis between medical comorbidities and sexual dysfunction in IBD patients, also raised the same concern about limited data on pertinent risk factors. Second, the majority of the included studies were retrospective cohort studies, which were considered moderate quality with insufficient strength of evidence. Third, even though we tried to minimize heterogeneity by clearly defining the exclusion and inclusion criteria, substantial heterogeneity still existed between those studies for IBD individuals, in spite of the fact that confounding factors were partially adjusted in most of the included studies. The differences in sample size, age, geographical area, comorbidities, medication usage, and varied characteristics of subjects may be responsible for the heterogeneity. Fourth, the subgroup analysis revealed that

there was no obvious association between IBD and sexual dysfunction in the elderly population. It's well-known that gonadal function would decline gradually with age, which might lead to worse sexual function. However, it does not mean that elderly IBD patients must show significantly worse sexual function than those without IBD. The impact of IBD on sexual function was weakened by age, and it might be one reason for the formation of heterogeneity, especially in studies whose participants were in older age. Moreover, the scales used for sexual function assessment vary among different studies. IIEF and FSFI were used to assess sexual function in most studies, while ASEX, SQoL, BISF-W, and the modified structured questionnaire were used in the other studies. O'Toole et al. (51) and de Silva et al. (52), have established and validated a new IBD-specific psychometric tool to assess sexual function for IBD patients for both sexes. Further studies should be conducted basing on these two scales.

#### **Conclusions**

IBD is associated with worse sexual function. It has significant impact on erectile function and satisfaction for male individuals and has impact on most sub-domains of sexual function for female individuals. Physicians should assess these specific sub-domains in the sexual functions of IBD patients, and give precision treatment for these areas.

### **Acknowledgments**

We would like to thank all the study participants for their efforts

Funding: This work was supported by National Natural Science Foundation of China (Grant Number: 81702518, 82072838) and Huazhong University of Science and Technology (Grant Number: 2019kfyXKJC06).

### **Footnote**

Reporting Checklist: The authors have completed the MOOSE reporting checklist. Available at https://tau.amegroups.com/article/view/10.21037/tau-22-190/rc

Conflicts of Interest: All authors have completed the ICMJE uniform disclosure form (available at https://tau.amegroups.com/article/view/10.21037/tau-22-190/coif). The authors have no conflicts of interest to declare.

Ethical Statement: The authors are accountable for all aspects of the work in ensuring that questions related to the accuracy or integrity of any part of the work are appropriately investigated and resolved.

Open Access Statement: This is an Open Access article distributed in accordance with the Creative Commons Attribution-NonCommercial-NoDerivs 4.0 International License (CC BY-NC-ND 4.0), which permits the noncommercial replication and distribution of the article with the strict proviso that no changes or edits are made and the original work is properly cited (including links to both the formal publication through the relevant DOI and the license). See: https://creativecommons.org/licenses/by-nc-nd/4.0/.

### References

- Ronchetti C, Cirillo F, Di Segni N, et al. Inflammatory Bowel Disease and Reproductive Health: From Fertility to Pregnancy-A Narrative Review. Nutrients 2022;14:1591.
- Bertani L, Ribaldone DG, Bellini M, et al. Inflammatory Bowel Diseases: Is There a Role for Nutritional Suggestions? Nutrients 2021;13:1387.
- Ananthakrishnan AN, Kaplan GG, Bernstein CN, et al. Lifestyle, behaviour, and environmental modification for the management of patients with inflammatory bowel diseases: an International Organization for Study of Inflammatory Bowel Diseases consensus. Lancet Gastroenterol Hepatol 2022;7:666-78.
- 4. Ng SC, Shi HY, Hamidi N, et al. Worldwide incidence and prevalence of inflammatory bowel disease in the 21st century: a systematic review of population-based studies. Lancet 2017;390:2769-78.
- Allocca M, Gilardi D, Fiorino G, et al. Sexual and reproductive issues and inflammatory bowel disease: a neglected topic in men. Eur J Gastroenterol Hepatol 2018;30:316-22.
- 6. Iglesias-Rey M, Barreiro-de Acosta M, Caamaño-Isorna F, et al. Psychological factors are associated with changes in the health-related quality of life in inflammatory bowel disease. Inflamm Bowel Dis 2014;20:92-102.
- Chen LM, Bao CH, Wu Y, et al. Tryptophankynurenine metabolism: a link between the gut and brain for depression in inflammatory bowel disease. J Neuroinflammation 2021;18:135.
- 8. Gazzard BG, Price HL, Libby GW, et al. The social toll of Crohn's disease. Br Med J 1978;2:1117-9.
- 9. Mantzouranis G, Fafliora E, Glanztounis G, et al.

- Inflammatory Bowel Disease and Sexual Function in Male and Female Patients: An Update on Evidence in the Past Ten Years. J Crohns Colitis 2015;9:1160-8.
- Knowles SR, Gass C, Macrae F. Illness perceptions in IBD influence psychological status, sexual health and satisfaction, body image and relational functioning: A preliminary exploration using Structural Equation Modeling. J Crohns Colitis 2013;7:e344-50.
- 11. Mahmood S, Nusrat S, Crosby A, et al. Assessment of sexual function among inflammatory bowel disease patients. Am J Gastroenterol 2015;110:601-3.
- Eluri S, Cross RK, Martin C, et al. Inflammatory Bowel Diseases Can Adversely Impact Domains of Sexual Function Such as Satisfaction with Sex Life. Dig Dis Sci 2018;63:1572-82.
- CDC. International Classification of Diseases, Tenth Revision, Clinical Modification (ICD-10-CM). Available online: https://www.cdc.gov/nchs/icd/icd-10-cm.htm
- Taylor JF, Rosen RC, Leiblum SR. Self-report assessment of female sexual function: psychometric evaluation of the Brief Index of Sexual Functioning for Women. Arch Sex Behav 1994;23:627-43.
- Audier-Bourgain M, Baubet T, Pham-Scottez A, et al.
   Eating disorders and sexuality: A quantitative study in a
   French medically assisted procreation course. Brain Behav 2021;11:e02196.
- Blouet A, Zinger M, Capitain O, et al. Sexual quality of life evaluation after treatment among women with breast cancer under 35 years old. Support Care Cancer 2019;27:879-85.
- 17. Han Z, Gan Z, Han H, et al. Validity of the Chinese version of the brief index of sexual functioning for women with a new scoring algorithm and comparison of normative and recurrently depressed Han Chinese population. J Sex Med 2014;11:439-46.
- 18. McGahuey CA, Gelenberg AJ, Laukes CA, et al. The Arizona Sexual Experience Scale (ASEX): reliability and validity. J Sex Marital Ther 2000;26:25-40.
- Jannini TB, Rossi R, Sconci V, et al. Italian validation of Arizona Sexual Experience Scale (ASEX) on patients suffering from psychotic spectrum disorders. Riv Psichiatr 2022;57:18-22.
- 20. Laforgue ÉJ, Busnel G, Lauzeille D, et al. Evolution of sexual functioning of men through treated and untreated depression. Encephale 2021. [Epub ahead of print].
- Elnazer HY, Baldwin DS. Structured review of the use of the Arizona sexual experiences scale in clinical settings. Hum Psychopharmacol 2020;35:e2730.

- GA Wells BS, D O'Connell, J Peterson, et al. The Newcastle-Ottawa Scale (NOS) for assessing the quality of nonrandomised studies in meta-analyses. Available online: http://www.ohri.ca/programs/clinical\_epidemiology/ oxford.asp
- 23. Rostom A, Dubé C, Cranney A, et al. Celiac Disease. Rockville (MD): Agency for Healthcare Research and Quality (US); 2004. (Evidence Reports/Technology Assessments, No. 104.) Appendix D. Quality Assessment Forms. 2020. Available online: https://www.ncbi.nlm.nih. gov/books/NBK35156/
- 24. Bel LG, Vollebregt AM, Van der Meulen-de Jong AE, et al. Sexual Dysfunctions in Men and Women with Inflammatory Bowel Disease: The Influence of IBD-Related Clinical Factors and Depression on Sexual Function. J Sex Med 2015;12:1557-67.
- 25. Ateş Bulut E, Törüner M. The influence of disease type and activity to sexual life and health quality in inflammatory bowel disease. Turk J Gastroenterol 2019;30:33-9.
- Kao CC, Lin CL, Huang WY, et al. Association Between Inflammatory Bowel Disease and Erectile Dysfunction: A Nationwide Population-Based Study. Inflamm Bowel Dis 2016;22:1065-70.
- 27. Lai SW, Kuo YH, Fang CW, et al. Inflammatory Bowel Disease and the Risk of Erectile Dysfunction. Inflamm Bowel Dis 2019;25:e164-5.
- 28. Marín L, Mañosa M, Garcia-Planella E, et al. Sexual function and patients' perceptions in inflammatory bowel disease: a case-control survey. J Gastroenterol 2013;48:713-20.
- 29. Moody G, Probert CS, Srivastava EM, et al. Sexual dysfunction amongst women with Crohn's disease: a hidden problem. Digestion 1992;52:179-83.
- Moody GA, Mayberry JF. Perceived sexual dysfunction amongst patients with inflammatory bowel disease. Digestion 1993;54:256-60.
- 31. Rivière P, Zallot C, Desobry P, et al. Frequency of and Factors Associated With Sexual Dysfunction in Patients With Inflammatory Bowel Disease. J Crohns Colitis 2017;11:1347-52.
- 32. Roseira J, Magro F, Fernandes S, et al. Sexual Quality of Life in Inflammatory Bowel Disease: A Multicenter, National-Level Study. Inflamm Bowel Dis 2020;26:746-55.
- 33. Timmer A, Bauer A, Dignass A, et al. Sexual function in persons with inflammatory bowel disease: a survey with matched controls. Clin Gastroenterol Hepatol 2007;5:87-94.

- 34. Valer P, Algaba A, Santos D, et al. Evaluation of the Quality of Semen and Sexual Function in Men with Inflammatory Bowel Disease. Inflamm Bowel Dis 2017;23:1144-53.
- 35. Mitchell KR, Lewis R, O'Sullivan LF, et al. What is sexual wellbeing and why does it matter for public health? Lancet Public Health 2021;6:e608-13.
- Perez de Arce E, Quera R, Ribeiro Barros J, et al. Sexual Dysfunction in Inflammatory Bowel Disease: What the Specialist Should Know and Ask. Int J Gen Med 2021;14:2003-15.
- 37. Giese LA, Terrell L. Sexual health issues in inflammatory bowel disease. Gastroenterol Nurs 1996;19:12-7.
- 38. Nøhr EA, Nielsen J, Nørgård BM, et al. Sexual Health in Women with Inflammatory Bowel Disease in the Danish National Birth Cohort. J Crohns Colitis 2020;14:1082-9.
- 39. Timmer A, Bauer A, Kemptner D, et al. Determinants of male sexual function in inflammatory bowel disease: a survey-based cross-sectional analysis in 280 men. Inflamm Bowel Dis 2007;13:1236-43.
- 40. Burney BO, Hayes TG, Smiechowska J, et al. Low testosterone levels and increased inflammatory markers in patients with cancer and relationship with cachexia. J Clin Endocrinol Metab 2012;97:E700-9.
- 41. Samir M, Glister C, Mattar D, et al. Follicular expression of pro-inflammatory cytokines tumour necrosis factor-α (TNFα), interleukin 6 (IL6) and their receptors in cattle: TNFα, IL6 and macrophages suppress thecal androgen production in vitro. Reproduction 2017;154:35-49.
- 42. Zhou B, Chen Y, Yuan H, et al. NOX1/4 Inhibitor GKT-137831 Improves Erectile Function in Diabetic Rats by ROS Reduction and Endothelial Nitric Oxide Synthase Reconstitution. J Sex Med 2021;18:1970-83.
- 43. Vaghari-Tabari M, Jafari-Gharabaghlou D, Sadeghsoltani F, et al. Zinc and Selenium in Inflammatory Bowel Disease: Trace Elements with Key Roles? Biol Trace Elem Res 2021;199:3190-204.

Cite this article as: Chen B, Zhou B, Song G, Li H, Li R, Liu Z, Wei C, Wang T, Wang S, Ma D, Liu J, Yuan X, Liu X. Inflammatory bowel disease is associated with worse sexual function: a systematic review and meta-analysis. Transl Androl Urol 2022;11(7):959-973. doi: 10.21037/tau-22-190

- 44. DeJean D, Giacomini M, Vanstone M, et al. Patient experiences of depression and anxiety with chronic disease: a systematic review and qualitative meta-synthesis. Ont Health Technol Assess Ser 2013;13:1-33.
- 45. Graff LA, Walker JR, Bernstein CN. Depression and anxiety in inflammatory bowel disease: a review of comorbidity and management. Inflamm Bowel Dis 2009;15:1105-18.
- 46. Muller KR, Prosser R, Bampton P, et al. Female gender and surgery impair relationships, body image, and sexuality in inflammatory bowel disease: patient perceptions. Inflamm Bowel Dis 2010;16:657-63.
- 47. Perez-Garcia LF, Dolhain RJEM, Vorstenbosch S, et al. The effect of paternal exposure to immunosuppressive drugs on sexual function, reproductive hormones, fertility, pregnancy and offspring outcomes: a systematic review. Hum Reprod Update 2020;26:961-1001.
- 48. Jussila A, Virta LJ, Pukkala E, et al. Mortality and causes of death in patients with inflammatory bowel disease: a nationwide register study in Finland. J Crohns Colitis 2014;8:1088-96.
- 49. Zhao S, Wang J, Liu Y, et al. Inflammatory Bowel Diseases Were Associated With Risk of Sexual Dysfunction in Both Sexes: A Meta-analysis. Inflamm Bowel Dis 2019;25:699-707.
- 50. Zhang J, Wei S, Zeng Q, et al. Prevalence and risk factors of sexual dysfunction in patients with inflammatory bowel disease: systematic review and meta-analysis. Int J Colorectal Dis 2021;36:2027-38.
- 51. O'Toole A, de Silva PS, Marc LG, et al. Sexual Dysfunction in Men With Inflammatory Bowel Disease: A New IBD-Specific Scale. Inflamm Bowel Dis 2018;24:310-6.
- 52. de Silva PS, O'Toole A, Marc LG, et al. Development of a Sexual Dysfunction Scale for Women With Inflammatory Bowel Disease. Inflamm Bowel Dis 2018;24:2350-9.