Open Access Research

BMJ Open Does neonatal pain management in intensive care units differ between night and day? An observational study

Romain Guedj, ^{1,2} Claude Danan, ³ Patrick Daoud, ⁴ Véronique Zupan, ⁵ Sylvain Renolleau, ⁶ Elodie Zana, ⁷ Sophie Aizenfisz, ⁸ Alexandre Lapillonne, ⁹ Laure de Saint Blanquat, ¹⁰ Michèle Granier, ¹¹ Philippe Durand, ¹² Florence Castela, ¹³ Anne Coursol, ¹⁴ Philippe Hubert, ¹⁵ Patricia Cimerman, ¹⁶ K J S Anand, ¹⁷ Babak Khoshnood, ¹ Ricardo Carbajal ^{1,2,18}

To cite: Guedj R, Danan C, Daoud P, *et al.* Does neonatal pain management in intensive care units differ between night and day? An observational study. *BMJ Open* 2014;**4:**e004086. doi:10.1136/bmjopen-2013-004086

► Prepublication history and additional material for this paper is available online. To view these files please visit the journal online (http://dx.doi.org/10.1136/bmjopen-2013-004086).

Received 20 September 2013 Revised 3 December 2013 Accepted 16 January 2014



For numbered affiliations see end of article.

Correspondence to
Dr Romain Guedj;
romainguedj@gmail.com

ABSTRACT

Objective: To determine whether analgesic use for painful procedures performed in neonates in the neonatal intensive care unit (NICU) differs during nights and days and during each of the 6 h period of the day.

Design: Conducted as part of the prospective observational Epidemiology of Painful Procedures in Neonates study which was designed to collect in real time and around-the-clock bedside data on all painful or stressful procedures.

Setting: 13 NICUs and paediatric intensive care units in the Paris Region, France.

Participants: All 430 neonates admitted to the participating units during a 6-week period between September 2005 and January 2006.

Data collection: During the first 14 days of admission, data were collected on all painful procedures and analgesic therapy. The five most frequent procedures representing 38 012 of all 42 413 (90%) painful procedures were analysed.

Intervention: Observational study.

Main outcome assessment: We compared the use of specific analgesic for procedures performed during each of the 6 h period of a day: morning (7:00 to 12:59), afternoon, early night and late night and during daytime (morning+afternoon) and night-time (early night+late night).

Results: 7724 of 38 012 (20.3%) painful procedures were carried out with a specific analgesic treatment. For morning, afternoon, early night and late night, respectively, the use of analgesic was 25.8%, 18.9%, 18.3% and 18%. The relative reduction of analgesia was 18.3%, p<0.01, between daytime and night-time and 28.8%, p<0.001, between morning and the rest of the day. Parental presence, nurses on 8 h shifts and written protocols for analgesia were associated with a decrease in this difference.

Conclusions: The substantial differences in the use of analgesics around-the-clock may be questioned on quality of care grounds.

Strengths and limitations of this study

- This is the first prospective multicentre study to show variations in analgesic practices aroundthe-clock.
- The around-the-clock variations in analgesic use for procedural pain management did not correspond to an isolated practice of a single centre but rather to the practices of a large geographical region.
- Because of the number of centers in the study (13), data about organisational characteristics should be looked on with caution.

Patients and their families expect that the same quality of care be provided to patients 24 h-a-day. In reality, some epidemiological studies, mainly focused on mortality risk and medical errors have found poorer outcomes for hospital care given during evening or night-time hours. 1-7 Among neonates, one study reported that perinatal mortality rates fluctuated according to the hour of birth with a peak occurring in the evening³ and another study found a higher mortality for term neonates born in the evenings, nights or weekends.⁴ These studies raise concern about the homogeneity of care in settings where patients expect safe and high-quality care 24 h-a-day. Significant practice variability also occurs in many other aspects of care. To our knowledge, the variation of neonatal pain management during day and night shifts has not been studied yet.

Neonatal pain management has received much attention during the last two decades, leading professional societies to issue guidelines to improve pain management in this vulnerable population.⁸ ⁹ These guidelines

highlight the necessity to improve analgesia for invasive procedures, which constitute the main source of pain in sick or premature infants admitted to the neonatal intensive care unit (NICU). However, surveys of clinical practices suggest that many evidence-based interventions have not been applied effectively in NICUs¹⁰ and that wide gaps exist between knowledge and practice. ¹¹ The undertreatment of pain in this population would be aggravated by variations in analgesic use according to the time of the day. Thus, the question about variation of quality of pain management during the day and night is of practical relevance.

We designed this study to determine whether analgesic use for painful procedures performed in neonates in the NICU and the paediatric intensive care unit (PICU) differs during nights and days and during four 6 h periods of the day. This study was conducted as part of the Epidemiology of Painful Procedures in Neonates (EPIPPAIN) study.¹²

METHODS Study centres

The detailed methodology of the EPIPPAIN study was published elsewhere. ¹² EPIPPAIN was a prospective observational study designed to collect 24 h a day bedside data on all painful or stressful procedures performed in neonates admitted to NICUs and PICUs of a geographically defined region. All 14 tertiary care centres, NICUs and PICUs in the Paris Region were invited to participate and 13 accepted the invitation.

All the participating units had developed their pain management protocols locally. No instructions were given to modify the standard of care for procedural pain management in neonates.

Study population

We included in this study all neonates admitted to the participating units during a 6-week period between September 2005 and January 2006. Inclusion criterion was admitted preterm neonates younger than 45 post-conceptional weeks and term neonates younger than 28 days. There were no exclusion criteria.

Data collection


During the first 14 days of admission to the participating units, prospective data were collected on all neonatal procedures causing pain, stress or discomfort with the corresponding analgesic therapy. Specific preprocedural analgesia included non-pharmacological (eg, sweet solutions, sucking) or pharmacological treatments (eg, single drug or multiple drug doses). Nursing and medical staff at the bedside recorded all procedures on a specific form in real time. Since the EPIPPAIN study did not include data about the characteristics of the participating units, we conducted in March 2010 a phone survey with each head nurse present at the time of the initial study (2005-2006). We enquired about nurse shifts (2 or 3/day), shift rotation (between day and night), existence of a pain coordinator, written standardised protocols for sucrose analgesia, parental presence authorised 24 h a day, ratios of residents to number of beds in order to describe the teaching status¹³ and existence of a night head nurse.

Painful procedures

The EPIPPAIN study collected data on 430 neonates who underwent 60 969 procedures. Because the current international definition of pain¹⁴ does not apply to neonates, we chose a published empirical approach to define pain. This describes pain as an inherent quality of life that appears early in ontogeny to serve as a signalling system for tissue damage. 15 Thus, a procedure was considered painful if it invaded the neonate's bodily integrity, causing skin injury or mucosal injury from the introduction or removal of foreign material into the airway or digestive or urinary tract. Of these 60 969 procedures, 42 413 were considered painful, including 44 different procedures. In order to study the differences in analgesic management during the 24 h of the day, we selected the five most frequent procedures that would be readily performed at any time in an intensive care unit and also represent the majority of painful procedures: nasal or tracheal suctioning, heel sticks, adhesive removals and vascular punctures (arterial punctures, venipunctures and intravenous cannulas). As shown in figure 1, these five procedures accounted for 90% of all painful procedures.

The use of procedural analgesia was defined as the use of specific analgesic given prior to painful procedures (pharmacological or non-pharmacological therapy).

Figure 1 Distribution of painful procedures analysed in the study.



Data analysis

Data were double entered into a relational database (EpiData Entry, V.3-0, Odense, Denmark) and analysed with SPSS, V.14 for Windows (SPSS Inc, Chicago, Illinois, USA) and Stata V.10 software (Stata Corporation, College Station, Texas, USA). Procedures were distributed according to the time when they were performed, into four 6 h periods: morning (from 7:00 to 12:59), afternoon (from 1:00 to 18:59, early night (from 19:00 to 00:59) and late night (from 1:00 to 6:59). We also defined daytime as morning+afternoon and night-time as early night+late night. These timings were chosen because in France, most of the day and night nurse shifts start at 7:00 and 19:00, respectively. Descriptive statistics were used to summarise continuous and categorical variables.

The outcome was the use of procedural analgesia. We calculated the percentage of use of procedural analgesia for each of the 6 h periods, daytime, night-time and for the period including afternoon+early night+late night. Since data were not independent, procedures were clustered by child and centre levels. Therefore, the use of procedural analgesia was compared across periods using a multilevel model with random effect at child and centre levels.

We assessed changes in the effect of time of day across the centres by computing specific centre crude OR to test heterogeneity of the ORs across centres. Then, we constructed a model including procedures and children characteristics that were found to be associated with the use of specific analgesic prior to procedures in the EPIPPAIN study (day of procedure, mechanical ventilation, parental presence, continuous analgesia, surgery sex and gestational age) and variables describing centres (nurse shift, nurse rotation, pain coordinator, written protocols for sucrose analgesia, policy on parental presence authorised 24 h, night head nurse and teaching status). In order to investigate factors associated with differences in analgesic use 24 h a day, we tested the interactions between analgesic use and the characteristics of newborns, centres, and procedures. We used a multilevel logistic regression model with random intercept and random slope in order to test cross-level interactions and to control for confounding factors. ¹⁶ In this multilevel analysis, procedure, child and centre were at the lowest, second and highest level, respectively.

All the described factors were included in our model and all interactions between time of procedures (daytime night-time) and each covariate were obtained. The results are presented as point estimate ORs with two-sided 95% CIs. The threshold for statistical significance was set up at a probability value of <0.05.

RESULTS

From the 430 neonates included in the study, 309 (71.9%) were from NICUs and 121 (28.1%) from PICUs. The mean (SD) length of stay was 8.4 (4.6) calendar days and the observation period represented 3598 patient-days. The overall rate of mechanical tracheal ventilation was 70.5%, but it varied from 46.2% to 92% across the units. Table 1 lists the demographic characteristics of the study population and table 2 lists the characteristics of the participating centres. Online supplementary appendix 1 shows the distribution of painful procedures by hour of the day. Overall, 7724 out of 38 012 (20.3%) painful procedures were carried out with the provision of a specific analgesic treatment.

Characteristics	Number (%)	Mean (SD)	Median (IQR)	Range
Gestational age group at birth (weeks)				
24–29	119 (27.7)			
30–32	108 (25.1)			
33–36	84 (19.5)			
37–42	119 (27.7)			
Birth weight (g)	` '	1962 (957)	1743 (1155–2738)	490-4760
Male	237 (55.1)	` '	· ·	
Inborn (born at study hospital)	237 (55.1)			
Age at admission (h)	` '		2.5 (0.5–24.0)	
Surgery during the study period	30 (7.0)		, , ,	
Mechanical tracheal ventilation	303 (70.5)			
Duration of participation (days)	` '	8.4 (4.6)	8.0 (4.0–14.0)	1–14
Overall		11.6 (3.8)	14.0 (9.0–14.0)	2–14
24–29 weeks		8.7 (4.6)	9.0 (4.0–14.0)	1–14
30–32 weeks		6.6 (4.0)	6.0 (3.0–9.0)	2–14
33–36 weeks		6.0 (3.9)	5.0 (3.0–8.0)	1–14
37–42 weeks				
Hospitalised for more than 14 days	126 (29.3)			
Died during the study period	24 (5.6)			

Table 2 Characteristics of centres						
	Number of centres n=13					
Nurse shift						
2 per day	9					
3 per day	4					
Day-night nurse rotation						
Yes	7					
No	6					
Pain coordinator						
Yes	10					
No	3					
Written standardised protocols for suc	Written standardised protocols for sucrose analgesia					
Yes	11					
No	2					
Parental presence authorised 24 hour	rs					
Yes	6					
No	7					
Teaching status*						
Minor	6					
Major	7					
Night head nurse						
Yes	2					
No						
*Postgraduate trainees/bed ratio: minor teaching units if ratios were one-fourth or less, major teaching units if ratios were higher than one-fourth. Aiken LH <i>et al.</i> ¹³						

Regarding heel sticks and vascular punctures, 3696/8396 (44.0%) and 1483/2088 (71.0%), respectively, were performed with specific analgesic.

Analgesic use according to time of the day

For morning, afternoon, early night and late night, respectively, the use of analgesic was 25.8%, 18.9%, 18.3% and 18% (p<0.001). Figure 2 shows the use of

analgesic for each 6 h period of the day by category of procedures. For all painful procedures taken together or for skin-breaking procedures, the use of analgesic was higher in the morning, decreased during the day and was lowest in the late night.

For all procedures taken together or for skinbreaking procedures analysed separately, the use of analgesic was significantly higher for procedures performed in the morning versus the rest of the day (p<0.001 for all painful procedures, p<0.01 for heel sticks and vascular punctures), as well as for all painful procedures (p<0.01) and heel sticks (p<0.05) performed during daytime versus night-time. Use of analgesic was close to be significantly higher for vascular punctures performed during daytime versus night-time (p=0.07) Table 3.

Factors associated with diurnal variations in analgesics

Use of analgesic varied widely among centres (from 4.0% to 49.8%) as shown in online supplementary appendix 2. Moreover, difference in use of analgesic between daytime and night-time significantly varied among centres as shown in figure 3.

Interactions between differences in analgesic use during daytime and night-time and the characteristics of children, centres and procedures in univariate analysis are listed in table 4. We can see, for instance, that regarding mechanical ventilation, the relative reduction in analgesic use during night-time compared with daytime was 13.1% in invasively ventilated infants and 20.8% in spontaneously breathing or non-invasively ventilated infants.

The inclusion of all clinical factors in a multilevel analysis showed that analysis use was significantly higher for procedures performed during daytime versus night-time (OR=2.25 (1.10 to 4.60), p<0.05). In this multilevel

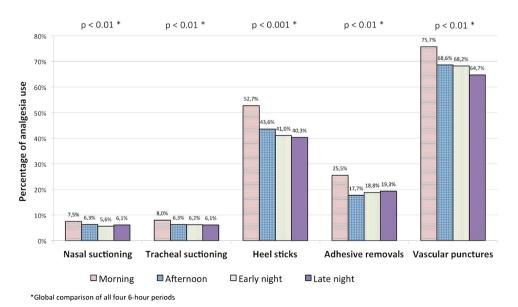


Figure 2 Use of analgesics during each of the 6 h period of the day by category of procedure.

Table 3 Differences in use of analgesics for procedures performed in the morning versus the rest of the day and for procedures performed in daytime versus night-time.

	Number of procedures	Procedu out with analgesi	•	Relative reduction*	Univariate analysis
	N	n	Per cent	Per cent	p Value
Morning versus rest of the day					
5 painful procedures					
Morning	9861	2546	25.8		
Rest of the day	28 151	5178	18.4	28.8	<0.001
Heel sticks					
Morning	1860	980	52.7		
Rest of the day	6536	2716	41.6	21.1	<0.01
Vascular punctures					
Morning	955	723	75.7		
Rest of the day	1133	760	67.1	11.4	<0.01
Daytime versus night-time					
5 painful procedures					
Daytime	19 059	4261	22.5		
Night-time	18 953	3463	18.3	18.3	<0.01
Heel stick					
Daytime	3871	1856	47.9		
Night-time	4525	1840	40.7	15.2	<0.05
Vascular punctures					
Daytime	1363	1003	73.6		
Night-time	725	480	66.2	10.0	0.07

^{*}Percentage of relative reduction in the use of specific analgesic.

model, day of procedure (related to admission), mechanical ventilation, parental presence, nurse shift and written protocol for analgesia significantly interacted with time of procedure, as shown in table 5. (The whole list of ORs from the model is shown in online

supplementary appendix 3). Presence of parents reversed the difference in use of analgesic between daytime and night-time; that is, analgesic was significantly more frequently used in night-time than in daytime when parents were present.

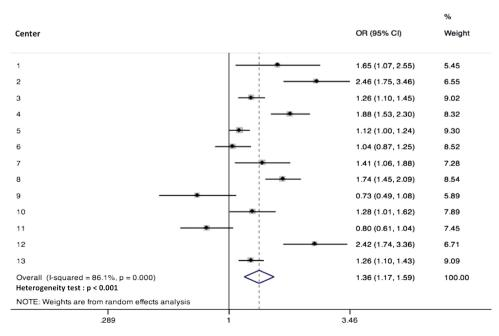


Figure 3 Use of analgesics for procedures performed in daytime versus night-time by centres; test of heterogeneity—p < 0.001.

[†]These are results from multilevel analysis with time of day as the only explanatory variable. In these multilevel analyses, procedure, child and centre were at the lowest, second and highest level, respectively.

Table 4 Interactions between differences in analgesic use during daytime and night-time and characteristics of children, centres and procedures in univariate analysis

	Univariate ar	nalysis					
	Procedures of analgesic	carried o	out with specifi	ic	Daytime compared with night-time:	Daytime	
	Daytime Night-time				relative reduction*	compared with	Interaction test
Factor	n/N	%	n/N	%	(%)	night-time: OR	(p Value)†
Day of proced	dure‡						
D1	272/1789	15.2	276/1667	16.6	-8.9	0.90 (0.75-1.09)	
D2-D14	3989/17 164	23.2	3187/17 392	18.3	21.2	1.35 (1.28–1.42)	<10.3
Mechanical ve						,	
Yes	1668/11 908	14.0	1501/12 327	12.2	13.1	1.18 (1.09–1.27)	
No	2593/7045	36.8	1962/6732	29.1	20.8	1.42 (1.32–1.52)	<10.3
Parental prese						· · ·	
Yes	331/1488	22.2	131/485	27.0	-21.4	0.77 (0.61-0.98)	
No	3930/17 465	22.5	3332/18 574	17.9	21.0	1.33 (1.26–1.40)	<10.3
Continuous ar	nalgesic						
Yes	738/6341	11.6	722/6864	10.8	9.6	1.12 (1.01-1.25)	
No	3523/12 612	27.9	2741/12 195	22.5	19.5	1.34 (1.26–1.42)	0.005
Surgery							
Yes	337/1576	21.4	300/1714	17.5	18.2	1.28 (1.08-1.53)	
No	3924/17 377	22.6	3163/17 345	18.2	19.5	1.31 (1.24-1.38)	0.829
Sex							
Male	2363/10 758	22.0	1877/10 757	17.4	20.9	1.33 (1.25-1.43)	
Female	1898/8198	23.2	1586/8302	19.1	17.6	1.28 (1.18-138)	0.410
Gestational ag	ge						
≥37 weeks	583/3803	15.3	435/3796	11.5	25.2	1.40 (1.22-1.60)	
<37 weeks	3678/15 150	24.3	3028/15 263	19.8	18.3	1.30 (1.23–1.37)	0.295
Nurse shift							
3 per day	1634/5995	27.3	1276/5907	21.6	20.7	1.36 (1.25–1.48)	
2 per day	2627/12 958	20.3	2187/13 152	16.6	18.0	1.28 (1.20–1.36)	0.230
Nurse rotation	1						
No	1853/7507	24.7	1477/7704	19.2	22.3	1.38 (1.28–1.49)	
Yes	2408/11 446	21.0	1986/11 355	17.5	16.9	1.26 (1.18–1.34)	0.068
Pain coordina							
No	502/2844	17.7	368/2933	12.5	28.9	1.49 (1.29–1.73)	
Yes	3759/16 109	23.3	3095/16 126	19.2	17.8	1.28 (1.22–1.35)	0.053
	cols for sucrose a	_					
Yes	3663/15 325	23.9	3155/15 508	20.3	14.9	1.23 (1.17–1.30)	
No	598/3628	16.5	308/3551	8.7	47.4	2.08 (1.80–2.41)	<10-3
Parental prese	ence authorised						
No	2510/11 949		2091/12 023		17.2	1.26 (1.18–1.35)	
Yes	1751/7004	25.0	1372/7036	19.5	22.0	1.28 (1.27–1.49)	0.102
Night head nu							
No	2843/12 348	23.0	2399/12 889	18.6	19.2	1.31 (1.23–1.39)	
Yes	1418/6605	21.5	1064/6170	17.2	19.7	1.31 (1.20–1.43)	0.955
Teaching state							
Minor	1798/7222	24.9	1511/7516	20.1	19.2	1.32 (1.22–1.42)	
Major	2463/11 731	21.0	1952/11 543	16.9	19.5	1.31 (1.22–1.40)	0.864

^{*}If positive, analgesia was higher during daytime.

DISCUSSION

This is the first prospective multicentre study to show variations in analgesic practices around-the-clock. The use of specific analgesic for painful procedures was more frequent during daytime than night-time. Moreover, we found a sharp decrease in use of analgesics from

morning to afternoon, followed by a gentle decline thereafter.

The relative reduction in the use of specific analgesic between daytime and night-time was 18.3% for all five painful procedures and this difference reached 28.8% between the morning and the rest of the day. Such

[†]p Value <0.05 indicates that the factor modified the difference in analgesic use between daytime and night-time in univariate.

[‡]Related to admission.

Table 5 Significant interactions between differences in analgesic use during daytime and night-time and characteristics of children, centres and procedures in a multivariate, multilevel analysis*

	Interaction	Interaction direction		
	test		Decrease	_
Factor	(p value)	Increase difference†	difference†	OR
Day of procedure‡	<0.001	D2-D14		1.56 (1.24–1.95)
Mechanical ventilation	<0.05	Absence of mechanical ventilation during procedure		1.20 (1.02–1.43)
Parental presence	<0.001		Parents present	0.58 (0.44-0.78)
Nurse shift	<0.01	12-hour nurse shifts		1.42 (1.05-5.55)
Written protocols for sucrose	<0.001	Absence of written protocols for		2.44 (1.56–3.70)
analgesia		sucrose analgesia		

^{*}This is a multilevel analysis. The exposure was time of procedure (daytime vs night-time). Factors in level 1 (associated with procedure) were day of procedure, mechanical ventilation, parental presence and continuous analgesia. Factors in level 2 (associated with children) were surgery, sex and gestational age. Factors in level 3 (associated with centre) were nurse shift, nurse rotation, pain coordinator, written protocols for sucrose analgesia, parental presence authorised 24 h, night head nurse and teaching status). Interactions between each factor and daytime versus night-time were included in the model. Only factors that significantly interacted with time of procedure are shown in the table.

substantial differences in the use of analgesic may be questioned on quality of care grounds. We consider that the lower use of analgesic during those periods represents a marker of poor quality care that needs to be overcome. The differences in analgesic use between daytime and night-time that we found in this study were independent of the type of procedure and whether the procedure was more frequently performed during a period of the day. In fact, heel sticks were homogeneously distributed around-the-clock and vascular punctures were more frequent during the morning, but the differences in analgesic use were very similar and consistent (see online supplementary appendix 1).

The around-the-clock variations in analgesic use for procedural pain management did not correspond to an isolated practice of a single centre but rather to the practices of a large geographical region. The participation of all but one centre in this region, the uniform data collection at all centres and 100% patient inclusion during the study period ensure that the study cohort was representative of NICU procedural pain management in the Paris region. The extrapolation of these results to the entire French territory may be possible but not totally certain because of conflicting arguments. On the one hand, (1) the Paris region is the most populated region in France and practices within this area closely may reflect those of the country and (2) analgesic use was significantly more frequent during daytime than night-time in 8 of 13 centres, but on the other hand, the analysis of crude OR by centre did not show homogeneity (figure 3).

The variation of quality of neonatal care over the day has been rarely studied directly. Most of the studies have used outcomes as a proxy to assess this variation. Some studies reported increased rates of perinatal death at night.^{3–5} Although mortality could be considered as an important proxy to assess quality of care, it has the disadvantage of being related to only serious or critical

conditions and it is exposed to several confounding factors. Medication error rate has also been used in a few studies to assess variations in quality of care. It has been found that errors were higher during night-time than during daytime. However, care quality cannot be restricted to a safety problem. Optimal care quality implies, among other standards, care without pain. Thus, analgesic use for painful procedure is also a parameter to measure care quality.

In an attempt to explain our findings, we investigated factors associated with differences of analgesic use around-the-clock. Parental presence, nurses on 8 h shifts and written protocols for analgesia decreased the difference of analgesic use between day and night. These results suggest that written protocols or parental presence may limit the reduction of analgesic use during night-time. Protocols limit the freedom of healthcare providers about the management of pain, making the practice of caregivers more homogeneous. It has been reported that the presence of protocols, by harmonising practices, increases the quality of care. 10 Similarly, it has been reported that the presence of parents influences the practice of caregivers. 19 Our data also suggest that shorter hour shifts (8 h) for nurses decrease the difference of analgesic use between day and night. In other healthcare areas, it has been shown that 12 h shifts negatively influence the behaviour of care providers yielding to less efficient care. 18 20 However, the area of variations in pain management practices is highly complex and to attempt to explain it by staffing or protocols is probably simplistic. Other factors that we have not studied could play a role. Contextual factors may influence staff behaviours. Although the number of nurses is homogeneous during daytime and night-time in French NICUs, more medical staff is present in the morning and in the afternoon. Interprofessional collaboration practices²¹ and higher access to personnel to care for complex

[†]Refers to the difference in analgesic use during daytime compared with night-time.

[‡]Related to admission.

patients²² may enhance pain practices. Thus, analgesic use may also be influenced by the total number of staff and not only nurses.

We acknowledge two limitations of this study. First, a potential bias would be a difference in quality of data collection during days and nights. We consider that this is not likely because we ensured a completeness of reporting by verifying from the patients' charts that all procedures were documented on the study datasheets. Furthermore, there is no reason that a nurse recorded a procedure but not the use of analgelsia. Second, we collected data about the characteristics and organisation of centre in a retrospective manner 5 years after the collection of clinical data. This might have introduced a bias. However, we feel that this bias was minimised because we obtained data from the head nurse who usually keeps records of all organisational details. Since we only had 13 centres, data about organisational characteristics should be looked on with caution.

CONCLUSION

Our findings suggest that the constant efforts to improve care quality should also include standardisation of care across 24 h and pain management guidelines should reinforce this message. The variation of care quality during the day is certainly a complex phenomenon that deserves further research. It appears that human factors intervene in the process of care delivery and we need to better understand them in order to improve care quality. Our results suggest that the modification of organisational factors such as parental presence and written protocols may contribute to the homogenisation of quality of care around-the-clock.

Author affiliations

¹INSERM U1153 – Equipe Epopé, Paris Cedex, France

²AP-HP, Hôpital Armand-Trousseau, Service d'urgences pédiatriques, Paris, France

³Centre Hospitalier Intercommunal de Créteil, Unité de Réanimation Néonatale et Soins Intensifs, Créteil, France

⁴Centre Hospitalier André Grégoire, Réanimation Infantile, Montreuil-sous-Bois. France

⁵AP-HP, Hôpital Antoine Béclère, Pédiatrie et Réanimation Néonatale, Clamart, France

⁶AP-HP, Hôpital Armand-Trousseau, Réanimation Néonatale et Pédiatrique,

⁷Maternité Port-Royal, Réanimation néonatale, Paris, France

⁸AP-HP, Hôpital Robert Debré, Réanimation et Surveillance Continue Pédiatrique, Paris, France

⁹Université Paris Descartes, AP-HP, Hôpital Necker-Enfants Malades, Réanimation Néonatale, Paris, France

¹⁰AP-HP, Hôpital Necker-Enfants Malades, Réanimation Polyvalent Pédiatrique, Paris, France

¹¹Centre Hospitalier Sud Francilien, Médecine Néonatale, Corbeil, France

¹²AP-HP, Hôpital Bicêtre, Réanimation Néonatale et Pédiatrique, Kremlin-Bicêtre, France

¹³Centre Hospitalier Intercommunal de Poissy Unité de Réanimation Néonatale, Poissy, France

¹⁴Centre Hospitalier René Dubos, Médecine Néonatale et Réanimation Pédiatrique, Pontoise, France

¹⁵AP-HP, Hôpital Necker-Enfants Malades, Réanimation Polyvalent Pédiatrique, Paris, France

¹⁶AP-HP, Hôpital Armand-Trousseau, Centre Nationale de Ressources de Lutte Contre la Douleur, Paris, France

¹⁷University of Tennessee Health Science Center & Le Bonheur Children's Hospital, Memphis, Tennessee, USA

¹⁸Université Pierre et Marie Curie, Paris VI, France

Acknowledgements The authors would like to acknowledge l'Académie de Médecine.

Contributors RG participated in the design of study hypothesis, analysed and interpreted the data. He drafted the initial manuscript and approved the final manuscript as submitted. All the authors apart from RG implemented, coordinated and supervised the trial at 1 of 13 participating unit. They reviewed and revised the manuscript, and approved the final manuscript as submitted. RC designed the study and interpreted the data. He reviewed and revised the manuscript, and he approved the final manuscript as submitted. He is the quarantor of this study.

Funding This study was supported by grant funds from the Fondation CNP, and the Fondation de France, France.

Competing interests RG received a grant from L'Académie de Médecine to work on this study.

Patient consent Obtained.

Ethics approval The study protocol and the data collection forms were reviewed by the local committee for the protection of human participants. (CPP—Comité de protection des personnes).

Provenance and peer review Not commissioned; externally peer reviewed.

Data sharing statement No additional data are available.

Open Access This is an Open Access article distributed in accordance with the Creative Commons Attribution Non Commercial (CC BY-NC 3.0) license, which permits others to distribute, remix, adapt, build upon this work non-commercially, and license their derivative works on different terms, provided the original work is properly cited and the use is non-commercial. See: http://creativecommons.org/licenses/by-nc/3.0/

REFERENCES

- Duke GJ, Green JV, Briedis JH. Night-shift discharge from intensive care unit increases the mortality-risk of ICU survivors. Anaesth Intensive Care 2004;32:697–701.
- Laupland KB, Shahpori R, Kirkpatrick AW, et al. Hospital mortality among adults admitted to and discharged from intensive care on weekends and evenings. J Crit Care 2008;23:317–24.
- Paccaud F, Martin-Béran B, Gutzwiller F. Hour of birth as a prognostic factor for perinatal death. *Lancet* 1988:1:340–3.
- Pasupathy D, Wood AM, Pell JP, et al. Time of birth and risk of neonatal death at term: retrospective cohort study. BMJ 2010;341: c3498
- Stephansson O, Dickman PW, Johansson ALV, et al. Time of birth and risk of intrapartum and early neonatal death. Epidemiology 2003:14:218–22
- Miller AD, Piro CC, Rudisill CN, et al. Nighttime and weekend medication error rates in an inpatient pediatric population. Ann Pharmacother 2010;44:1739–46.
- Hendey GW, Barth BE, Soliz T. Overnight and postcall errors in medication orders. Acad Emerg Med 2005;12:629–34.
- Anand KJ. Consensus statement for the prevention and management of pain in the newborn. Arch Pediatr Adolesc Med 2001;155:173–80.
- Prevention and management of pain and stress in the neonate.
 American Academy of Pediatrics. Committee on Fetus and Newborn.
 Committee on Drugs. Section on Anesthesiology. Section on Surgery. Canadian Paediatric Society. Fetus and Newborn Committee. Pediatrics 2000;105:454–61.
- Sharek PJ, Powers R, Koehn A, et al. Evaluation and development of potentially better practices to improve pain management of neonates. Pediatrics 2006;118(Suppl 2):S78–86.
- Spence K, Henderson-Smart D. Closing the evidence-practice gap for newborn pain using clinical networks. J Paediatr Child Health 2011;47:92–8.

- Carbajal R, Rousset A, Danan C, et al. Epidemiology and treatment of painful procedures in neonates in intensive care units. JAMA 2008;300:60-70.
- Aiken LH, Clarke SP, Sloane DM, et al. Hospital nurse staffing and patient mortality, nurse burnout, and job dissatisfaction. JAMA 2002;288:1987–93.
- Pain terms: a list with definitions and notes on usage. Recommended by the IASP Subcommittee on Taxonomy. Pain 1979;6:249.
- 15. Anand KJ, Craig KD. New perspectives on the definition of pain. *Pain* 1996;67:3–6; discussion 209–211.
- Merlo J, Chaix B, Ohlsson H, et al. A brief conceptual tutorial of multilevel analysis in social epidemiology: using measures of clustering in multilevel logistic regression to investigate contextual phenomena. J Epidemiol Community Health 2006;60:290–7.
- 17. Merlo J, Chaix B, Yang M, et al. A brief conceptual tutorial on multilevel analysis in social epidemiology: interpreting

- neighbourhood differences and the effect of neighbourhood characteristics on individual health. *J Epidemiol Community Health* 2005;59:1022–8.
- Macias DJ, Hafner J II, Brillman JC, et al. Effect of time of day and duration into shift on hazardous exposures to biological fluids. Acad Emerg Med 1996;3:605–10.
- Johnston C, Barrington KJ, Taddio A, et al. Pain in Canadian NICUs: have we improved over the past 12 years? Clin J Pain 2011;27:225–32.
- Borges FN, da S, Fischer FM. Twelve-hour night shifts of healthcare workers: a risk to the patients? *Chronobiol Int* 2003;20: 351–60.
- Latimer MA, Johnston CC, Ritchie JA, et al. Factors affecting delivery of evidence-based procedural pain care in hospitalized neonates. J Obstet Gynecol Neonatal Nurs 2009;38:182–94.
- Stevens B, Riahi S, Cardoso R, et al. The influence of context on pain practices in the NICU: perceptions of health care professionals. Qual Health Res 2011;21:757–70.