Clinical Research Paper

Transplants of unrelated cord blood or sibling allogeneic peripheral blood stem cells/bone marrow in adolescent and young adults with chronic myeloid leukemia: comparable outcomes but better chronic GVHD-free and relapse-free survival among survivors with cord blood

Changcheng Zheng¹, Xiaoyu Zhu¹, Baolin Tang¹, Xuhan Zhang¹, Lei Zhang¹, Liangquan Geng¹, Huilan Liu¹ and Zimin Sun¹

Department of Hematology, Anhui Provincial Hospital, Anhui Medical University, Hefei, China

Correspondence to: Zimin Sun, email: zmsun_vip@163.com

Keywords: chronic myeloid leukemia; cord blood transplantation; chronic GVHD; GVHD/relapse-free survival; adolescent and young adult

Received: March 22, 2017 Accepted: November 14, 2017 Published: December 05, 2017

Copyright: Zheng et al. This is an open-access article distributed under the terms of the Creative Commons Attribution License 3.0 (CC BY 3.0), which permits unrestricted use, distribution, and reproduction in any medium, provided the original author and source are credited.

ABSTRACT

Adolescent and young adult (AYA) patients with hematological malignancy aged 15 to 39 years are recognized as a separate entity, and the efficacy and safety of unrelated cord blood transplantation (CBT) for chronic myeloid leukemia (CML) in AYA patients has not been reported. From March 2002 to June 2015, total of 106 CML patients received allogeneic hematopoietic cell transplantation (allo-HCT) in our center. Included in the present study were CML patients aged 15 to 39 years who received unrelated CBT or sibling allo-HCT, and 74 consecutive AYA patients with CML enrolled in this analysis. The day-100 cumulative incidences of grade 2-4 aGVHD and grade 3–4 aGVHD were similar following CBT and sibling-PBSCT/BMT. The cumulative incidences of cGVHD and extensive cGVHD were 21.7% and 5.3% in the CBT cohort, which were significantly lower than those in the sibling-PBSCT/BMT cohort (58.0% and 45.5%), respectively (p = 0.046, 0.008). There was no significant difference between the two cohorts in terms of transplant-related mortality (TRM), relapse, and long-term survival (overall survival and leukemia-free survival). The 5-year probability of GVHD-free/relapse-free survival (GRFS) was 47.9% and 33.4% in the CBT and the sibling-PBSCT/BMT cohorts, respectively (p = 0.632); among patients who survived more than 100 days after transplantation (n = 61), the 5-year probability of chronic GVHD-free, relapse-free survival (CRFS) was 66.2% in the CBT cohort, which was significantly higher than that in the sibling-PBSCT/BMT cohort (37.4%) (p = 0.037). Our study suggests that for AYA patients with CML, transplantation using unrelated CB offers comparable outcomes to sibling -PBSCT/BMT, including similar aGVHD, TRM, relapse, and long-term survival; however, from the perspective of quality of life, unrelated CBT have a lower incidence of cGVHD and a higher CRFS among survivors.

INTRODUCTION

Tyrosine kinase inhibitors (TKIs) have remarkably improved the clinical outcomes of patients with chronic myeloid leukemia (CML), but little attention has been paid to the adolescent and young adult (AYA) group. AYA patients with hematological malignancy aged 15 to 39 years are recognized as a separate entity, with unique features of their medical and psychosocial needs which require age-appropriate treatment and care. Two retrospective clinical studies [1, 2] indicated that AYA patients with CML treated with TKIs had significantly lower complete cytogenetic and molecular response, and inferior event-free survival as compared to older patients.

Although the number of allogeneic hematopoietic cell transplantation (allo-HCT) in CML has been dramatically decreased nowadays, it remains the only curative option for patients with intolerance or resistance to TKIs, or with advanced stages (accelerated phase or blast crisis, AP or BC). HLA-identical allo-HCT from a sibling donor is considered as the standard transplant model for CML, but at least two thirds of patients eligible for transplantation can not find such a donor. The development of cord blood (CB) registries and the increasing number of CB units collected allow more frequently using CB as an alternative graft source; the advantages are the immediate availability of donor cells, absence of donor risk, a lower risk of transmitting infections, and decreased graft-versus-host disease (GVHD) with preserved graft-versus-leukemia effects. Several previous reports [3-7] have demonstrated that unrelated cord blood transplantation (CBT) can be regarded as a reasonable option for CML patients requiring allo-HCT but lacking a suitable sibling donor. However, the efficacy and safety of unrelated CBT for CML in AYA patients was not reported. In this study, we retrospectively analyzed the outcomes of CML in AYA patients receiving unrelated CBT compared with those patients receiving sibling allo-HCT, with an emphasis on transplant-related complications and long-term survival, in order to explore possible survival advantages of CBT.

RESULTS

Engraftment

The median total nucleated cells (TNC) was $3.69 \times$ 107/kg recipient body weight in the CBT cohort and 56.8 \times 10⁷/kg in the sibling-PBSCT/BMT cohort (p < 0.001), respectively; and the corresponding CD34+ cell dose was 2.24×10^{5} /kg and 37.5×10^{5} /kg recipient body weight (p < 0.001), respectively. PCR analysis of short tandem (STR-PCR) repeats indicated that 23 recipients (85%) from the CBT cohort and 47 recipients (100%) from the sibling-PBSCT/BMT cohort obtained primary engraftment. The median neutrophil engraftment time was 21 days (range: 14-65) in the CBT cohort and 12 days (range: 10-18) in the sibling-PBSCT/BMT cohort, and the corresponding incidence of neutrophil recovery at day 42 was 85.2% (95% CI, 63.4–94.0) and 100% in each cohort, respectively (p < 0.001) (Table 1). During the pre-engraftment period, four patients in the CBT cohort and 2 patients in the sibling-PBSCT/BMT cohort experienced bacterial bloodstream infections (BSIs). Despite of longer engraftment time in the CBT cohort, there was no significant difference in the incidence of BSIs between the two groups (p = 0.19).

The median platelet engraftment time was 42 days (range: 16–121) in the CBT cohort and 16 days (range: 12–50) in the sibling-PBSCT/BMT cohort, and the corresponding incidence of platelet recovery at day 100

was 79.1% (95 % CI, 49.0–91.5) and 100% in each cohort, respectively (*p* < 0.001) (Table 1).

GVHD

Seven patients in the CBT cohort and 10 patients in the sibling-PBSCT/BMT cohort developed grade 2–4 aGVHD, and grade 3–4 aGVHD was observed in 5 and 6 patients in each cohort, respectively. The day-100 cumulative incidence of grade 2–4 aGVHD was 29.2% (95 % CI, 8.4–45.2) and 21.3% (95 % CI, 8.7–32.2) in the CBT and the sibling-PBSCT/BMT cohorts, respectively (p = 0.542) (Figure 1A); and the corresponding incidence of grade 3–4 aGVHD was 20.8% (95 % CI, 2.8–35.5) and 12.8% (95 % CI, 2.7–21.8) for each cohort (p = 0.372) (Figure 1B).

Total of 61 patients survived for at least 100 days after transplantation. There were 27 patients developed cGVHD (4 patients in the CBT cohort and 23 patients in the sibling-PBSCT/BMT cohort), and 19 patients developed extensive cGVHD (1 patient in the CBT cohort and 18 patients in the sibling-PBSCT/BMT cohort). The cumulative incidences of cGVHD and extensive cGVHD were 21.7% (95% CI, 3.7–38.5) and 5.3% (95% CI, 0–14.8) in the CBT cohort, which were significantly lower than those in the sibling-PBSCT/BMT cohort [58.0% (95 % CI, 39.0–71.1) and 45.5% (95 % CI, 27.2–59.2)] (p = 0.046, 0.008), respectively (Figure 1C and 1D).

Transplant-related mortality and relapse

In the CBT cohort, eleven patients died due to transplant- related complications which included refractory severe aGVHD (n = 4), severe pneumonia (n=4), engraftment failure (n = 2), and sinusoidal obstruction syndrome (SOS) combined with intracranial hemorrhage (n = 1). In the sibling-PBSCT/BMT cohort, fifteen patients died of refractory extensive cGVHD (n = 8), severe aGVHD (n = 4), severe pneumonia (n = 3), and 1 patient died of suicide after 7 months post-transplantation. There was no significant difference in transplant-related mortality (TRM) between the two cohorts. In the CBT cohort, the 6-month, 1-year, and 5-year cumulative incidences of TRM were 37.0% (95 % CI, 19.2–55.0), 40.7% (95 % CI, 22.1– 58.6), and 40.7% (95 % CI, 22.1-58.6) compared with 12.8% (95 % CI, 5.1–24.0), 27.7% (95 % CI, 15.7–41.0), and 29.8% (95 % CI, 17.4-43.2) in the sibling-PBSCT/ BMT cohort, respectively (p = 0.456) (Figure 2).

No patients in chronic phase (CP) suffered leukemia relapse. Total of 6 patients in AP or BC experienced leukemia relapse, which included 3 patients in the CBT cohort (2 with bone marrow relapse and 1 with central nervous system relapse) and 3 patients in the sibling-PBSCT/BMT cohort (all with bone marrow relapse). The 5-year cumulative incidence of relapse was 11.4% (95 % CI, 2.7–27.0) and 6.5% (95 % CI, 1.7–16.3) in the CBT and sibling-PBSCT/ BMT cohorts, respectively (p = 0.217) (Figure 2).

Long-term survival

The median follow-up time among survivors was 81 months (range, 18–98) and 89 months (range, 19–165) for the CBT cohort and sibling-PBSCT/BMT cohort, respectively (p = 0.21). The overall survival (OS) and leukemia-free survival (LFS) in the CBT cohort were similar when compared with that of the sibling-PBSCT/BMT cohort: the 5-year OS for the CBT and the sibling-PBSCT/BMT cohorts was 55.6% (95% CI, 35.2–71.8) and 66.0% (95% CI, 50.6–77.6), respectively (p = 0.295) (Figure 3A); and the 5-year LFS was 47.9% (95% CI, 28.3–65.0) and 63.7% (95% CI, 48.2–75.6), respectively (p = 0.156) (Figure 3B).

For subgroup analysis of patients with CML-CP, the 5-year OS was 70.0% (95% CI, 32.9–89.2) and 75.0% (95% CI, 57.5–86.1) in the CBT and the sibling-PBSCT/ BMT cohorts, respectively (p = 0.729) (Figure 3C), and the 5-year LFS was the same as the 5-year OS for each cohort (Figure 3D). For patients with CML-AP or BC, the 5-year OS was 47.1% (95% CI, 23.0–68.0) and 36.4% (95% CI, 14.5–62.7) in the CBT and the sibling-PBSCT/ BMT cohorts, respectively (p = 0.88) (Figure 3C); and the 5-year LFS was 35.3% (95% CI, 14.5–57.0) and 24.2% (95% CI, 13.8–52.5), respectively (p = 0.946) (Figure 3D).

Combining the events of grade 3–4 aGVHD, extensive cGVHD, relapse and death, the 5-year probability of GVHD-free/relapse-free survival (GRFS) was 47.9% (95% CI, 28.3–65.0) and 33.4% (95% CI, 20.4–47.0) in the CBT and the sibling-PBSCT/BMT cohorts, respectively(p = 0.632) (Figure 3E). Among patients who survived more than 100 days after transplantation (n = 61), the 5-year probability of chronic GVHD-free, relapse-free survival (CRFS) was 66.2% (95% CI, 39.6–83.2) in the CBT cohort, which was significantly higher than that in the sibling-PBSCT/BMT cohort [37.4% (95% CI, 23.0–51.8)] (p = 0.037) (Figure 3F).

DISCUSSION

Several retrospective clinical studies [3–7] had investigated the role of unrelated CBT for the treatment of CML, and these results indicated that unrelated CBT could be used as a reasonable alternative for CML patients who needed transplantation but lacked a suitable donor. Until now, very few clinical studies have focused on the efficacy and safety of allo-HCT for CML in AYA patients. A recent CIBMTR cohort analysis [8] evaluated the outcomes of myeloablative HCT in children and

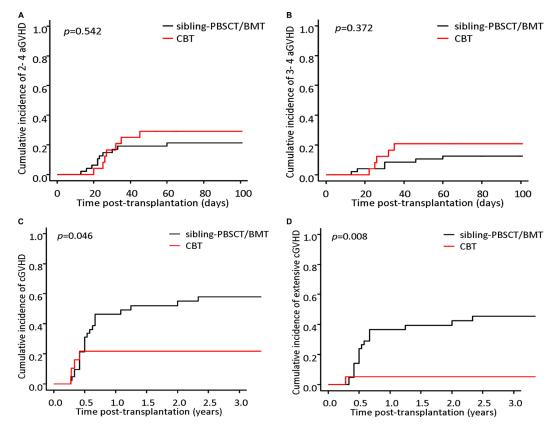


Figure 1: Cumulative incidence of acute GVHD and chronic GVHD. The day-100 cumulative incidence of grade 2–4 aGVHD was 29.2% (95 % CI, 8.4–45.2) and 21.3% (95 % CI, 8.7–32.2) in the CBT and the sibling-PBSCT/BMT cohorts (p = 0.542) (**A**); and the corresponding incidence of grade 3–4 aGVHD was 20.8% (95 % CI,2.8–35.5) and 12.8% (95 % CI,2.7–21.8) for each cohort (p = 0.372) (**B**). The cumulative incidences of cGVHD and extensive cGVHD were 21.7% (95 % CI, 3.7–38.5) and 5.3% (95 % CI, 0–14.8) in the CBT cohort, which were significantly lower than those in the sibling-PBSCT/BMT cohort [58.0% (95 % CI, 39.0–71.1) and 45.5% (95 % CI, 27.2–59.2)] (p = 0.046, 0.008), respectively (**C** and **D**).

Characteristics	unrelated CBT (n = 27)	sibling allo-PBSCT/BMT (n = 47)	р
Age at transplantation (years): median (range)	27 (16–37)	30 (16–39)	0.12
Sex : male / female	18/9	32/ 15	0.95
Disease stage at diagnosis, no (%)			0.003
Chronic phase (CP)	10 (37.0)	36 (76.6)	
Accelerated phase (AP)	7 (26.0)	5 (10.6)	
Blast crisis (BC)	10 (37.0)	6 (12.8)	
Pre-transplant treatment, no (%)			0.28
Imatinib	8 (29.6)	16 (34.0)	
[†] Second-generation TKIs	6 (22.2)	5 (10.6)	
[*] Systemic chemotherapy+TKIs	7 (25.9)	9 (19.2)	
^s Others	6 (22.2)	17 (36.2)	
Disease stage in transplant, no (%)			0.19
CP (including second CP)	20 (74.1)	42 (89.4)	
AP	4 (14.8)	3 (6.4)	
BC	4 (14.8)	2 (4.2)	
Reasons for transplant, no (%)			
Advanced stage at diagnosis (AP/BC)	17 (63.0)	11 (23.4)	< 0.00
TKI resistance	3 (11.1)	6 (12.8)	
TKI intolerance	2 (7.4)	5 (10.6)	
£Others	5 (18.5)	25 (53.2)	
ECOG performance status before transplant, no (%)			0.86
$0 \sim 1$	19 (70.4)	35 (74.5)	
≥ 2	8 (29.6)	12 (25.5)	
Positive recipient CMV serology prior to transplant, no (%)	21 (77.8)	39 (83.0)	0.78
Time from diagnosis to transplantation (months), median (range)	13.6 (3–48)	16.2 (2–72)	0.43
EBMT score, no (%)			0.92
≤3	14 (51.9)	22 (46.8)	
< 3	8 (29.6)	14 (29.8)	
Not available	5 (18.5)	11 (23.4)	
Donor to recipient gender, no (%)			0.97
Female-Male	9 (33.3)	14 (29.8)	
Female-Female	4 (14.8)	6 (12.8)	
Male-Male	9 (33.3)	18 (38.3)	
Male-Female	5 (18.5)	9 (19.1)	
HLA match (lowest), no (%)			< 0.001
676	4 (14.8)	43 (91.5)	
576	11 (40.7)	4 (8.5)	
4/6	12 (44.4)		
ABO compatibility, no (%)			0.006
Match	9 (33.3)	32 (68.1)	
Major mismatch	8 (29.6)	10 (21.3)	
Minor mismatch	10 (37.0)	5 (10.6)	
§Myeloablative Conditioning, no (%)			< 0.00
BUCY2-based conditioning	3 (11.1)	44 (93.6)	
TBICY-based conditioning	19 (70.4)	3 (6.4)	

Table 1: Patients' and transplant characteristics

Reduced intensity conditioning, no (%)			
Fludarabine+BU+TBI+ATG/CY	5 (18.5)	0 (0)	
GVHD prophylaxis, no (%)			0.31
CSA+MMF	27 (100)	43 (91.5)	
CSA+MMF+MTX	0 (0)	4 (8.5)	
Total nucleated-cell dose, median (range) (×107/kg)	3.69 (2.41–9.00)	56.8 (21.4–127.2)	< 0.001
Total CD34+ cell dose, median (range) (×10 ⁵ /kg)	2.24 (0.71–7.17)	37.5 (11.1–101.0)	< 0.001
Primary graft failure, no (%)	4 (14.8)	0 (0)	
Neutrophil engraftment(days), median (range)	21 (14–65)	12 (10–18)	< 0.001
Platelet engraftment(days), median (range)	42 (16–121)	16 (12–50)	< 0.001
Neutrophil engraftment at day 42 (% CumInc, 95% CI)	85.2% (63.4–94.0)	100%	< 0.001
Platelet engraftment at day 100 (% CumInc, 95% CI)	79.1% (49.0–91.5)	100%	< 0.001
%Post-transplantation TKIs use, no (%)	5 (18.5)	8 (17.0)	0.83
Follow-up among survivors, (months) , median (range)	81 (18–98)	89 (19–165)	0.21

Abbreviations: CBT, cord blood transplantation; allo-PBSCT/BMT, allogeneic peripheral blood stem cells or bone marrow transplantation; TKIs, tyrosine kinase inhibitors; CMV, cytomegalovirus; BU, busulfan; CY, cyclophosphamide; TBI, total body irradiation; ATG, antithymocyte globulin; CSA, cyclosporine; MMF, mycophenolate mofetil; MTX, methotrexate; GVHD, graft-vs-host disease.

*Second-generation TKIs indicate nilotinib or dasatinib.

*Systemic chemotherapy+TKIs indicate systemic chemotherapy combined with imatinib, nilotinib or dasatinib which is only used for patients with AP or BC stages.

[§]Others indicate interferon, hydroxyurea, or systemic chemotherapy (including low-dose arabinoside cytarabine).

[£]Others indicate patients' willingness or physicians' preference for transplantation.

⁸BUCY2-based conditioning includes BUCY2 plus ATG (n = 2), and BUCY2 plus high-dose cytarabine (n = 1) in the CBT cohort; and BUCY2 (n = 35), BUCY2 plus ATG (n = 4), BUCY2 plus high-dose cytarabine (n = 5) in the allo-PBSCT/BMT cohort. TBICY-based conditioning includes TBICY plus high-dose cytarabine (n = 19) in the CBT cohort, and TBICY plus fludarabine (n = 3) in the allo-PBSCT/BMT cohort. *TK is were used due to any level of BCP/ABL detection after transplantation

*TKIs were used due to any level of BCR/ABL detection after transplantation.

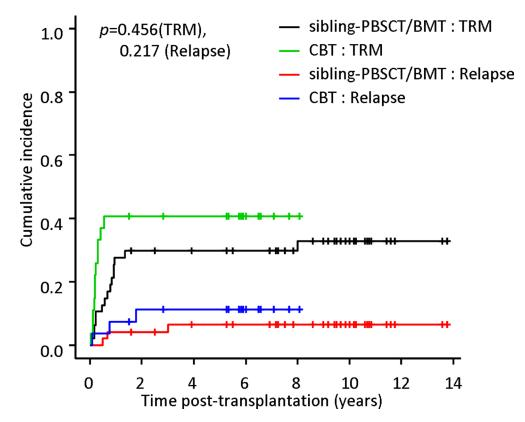


Figure 2: Cumulative incidences of transplant-related mortality (TRM) and relapse. In the CBT cohort, the 6-month, 1-year, and 5-year cumulative incidences of TRM were 37.0% (95 % CI, 19.2–55.0), 40.7% (95 % CI, 22.1–58.6), and 40.7% (95 % CI, 22.1–58.6) compared with 12.8% (95 % CI, 5.1–24.0), 27.7% (95 % CI, 15.7–41.0), and 29.8% (95 % CI, 17.4–43.2) in the sibling-PBSCT/BMT cohort, respectively (p = 0.456). The 5-year cumulative incidence of relapse was 11.4% (95 % CI, 2.7–27.0) and 6.5% (95 % CI, 1.7–16.3) in the CBT and sibling-PBSCT/BMT cohorts (p = 0.217).

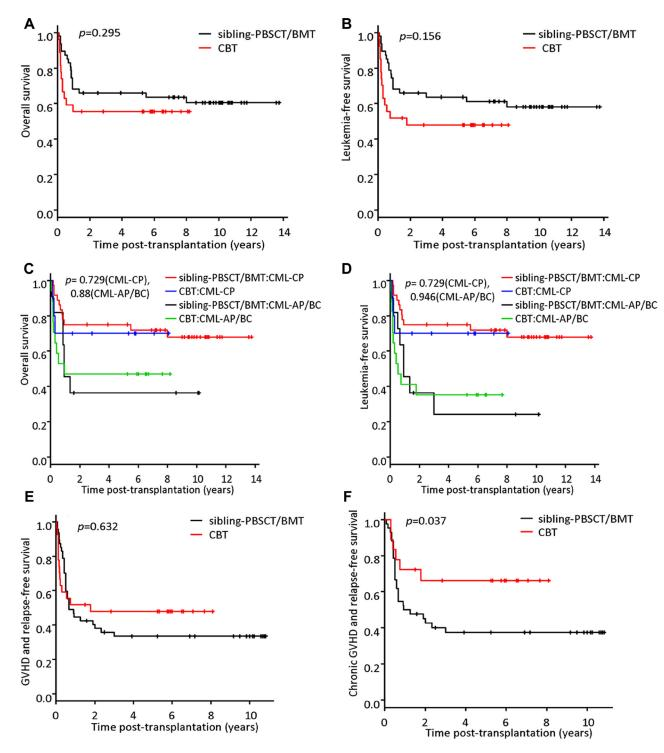


Figure 3: Probabilities of survival. The 5-year overall survival (OS) for the CBT and the sibling-PBSCT/BMT cohorts was 55.6% (95% CI, 35.2–71.8) and 66.0% (95% CI, 50.6–77.6) (p = 0.295) (**A**), and the 5-year leukemia-free survival (LFS) was 47.9% (95% CI, 28.3–65.0) and 63.7% (95% CI, 48.2–75.6) (p = 0.156) (**B**). For subgroup analysis of patients with CML-CP, the 5-year OS was 70.0% (95% CI, 32.9–89.2) and 75.0% (95% CI, 57.5–86.1) in the CBT and the sibling-PBSCT/BMT cohorts (p = 0.729) (C), and the 5-year LFS was the same as the 5-year OS for each cohort (3d). For patients with CML-AP or BC, the 5-year OS was 47.1% (95% CI, 23.0–68.0) and 36.4% (95% CI, 14.5–62.7) in the CBT and the sibling-PBSCT/BMT cohorts, respectively (p = 0.88) (C), and the 5-year LFS was 35.3% (95% CI, 14.5–62.7) in the CBT and the sibling-PBSCT/BMT cohorts, respectively (p = 0.88) (C), and the 5-year LFS was 35.3% (95% CI, 14.5–57.0) and 24.2% (95% CI, 13.8–52.5), respectively (p = 0.946) (**D**). The 5-year probability of GVHD-free/ relapse-free survival (GRFS) was 47.9% (95% CI, 28.3–65.0) and 33.4% (95% CI, 20.4–47.0) in the CBT and the sibling-PBSCT/BMT cohorts, respectively (p = 0.632) (**E**). However, among patients who survived more than 100 days after transplantation (n = 61), the 5-year probability of CRFS was 66.2% (95% CI, 39.6–83.2) in the CBT cohort, which was significantly higher than that in the sibling-PBSCT/BMT cohort [37.4% (95% CI, 23.0–51.8)] (p = 0.037) (**F**).

young adults with CML-CP, and indicated that HLAmatched sibling donor and source of BM led to the best outcomes compared to unrelated donor and PBSC; however, this study did not cover the graft source of cord blood, and the impact of CBT on the outcomes of children and young adults CML was still a unsettled issue. In the current study, we firstly demonstrated that, for AYA patients with CML, unrelated CBT had similar incidence of aGVHD, TRM and relapse, and similar long-term survival (OS, LFS) compared to sibling-PBSCT/BMT. Moreover, it is worth mentioning that unrelated CBT had a lower incidence of cGVHD and a higher GRFS rate among patients who survived for more than 100 days after transplantation. Our data also indicated that unrelated CBT was associated with delayed neutrophil and platelet recovery compared to sibling-PBSCT/BMT. This might be due to the insufficient number of TNC and CD34+ cells in the CB graft. Nevertheless, we did not observe more bacterial or fungal infections in the CBT cohort owing to delayed neutrophil engraftment. Several strategies have been designed to accelerate neutrophil recovery, such as transplant of double CB units, injection of CB into BM, co-infusion of mesenchymal stem cells, or cytokine-mediated ex vivo expansion, and achieved an improvement in neutrophil or platelet engraftment.

We observed that transplantation with CB was associated with a very lower incidence of cGVHD compared to that of sibling donor (21.7% vs 58.0%, p = 0.046; extensive cGVHD: 5.3% vs 45.5%, p =0.008). Numerous recent studies demonstrated that transplantation of CB had lower incidence and severity of cGVHD than that of related or unrelated donors. Gutman et al [9] demonstrated a significantly lower incidence of moderate to severe cGVHD following double CBT (8%) as compared with PB transplant from matched unrelated donor (44%) in hematological malignances (p = 0.0006). Our previous study of advanced CML (AP/ BC) [4] indicated that patients receiving CBT had slightly lower incidence of cGVHD as compared to patients receiving allo-PBSCT/BMT (19.5% vs 39.6%, p = 0.09). Furthermore, we also found that, for AML patients [10], CBT had a significantly reduced rate of cGVHD (13.7% vs 28.3%; p = 0.047) or extensive cGVHD (9.9% vs 24.1%; p = 0.039) compared with that of MSD. This phenomenon may be associated with 10-fold fewer T cells existed in CB, and these T cells are mostly with a naive phenotype characterized by atypical functional properties and little baseline cytotoxicity [11]. On the other hand, we speculated that more patients in the sibling cohort receiving PBSC (or PBSC plus BM) (n = 42, 89.4%) as a graft source may contribute to the high incidence of cGVHD, since T-cell amounts in the PBSC are higher than those in the BM or CB. Adding ATG in the conditioning to deplete T cells in vivo may be one of the approaches to decrease the morbidity and mortality of cGVHD following PBSCT, and a recent report from Europe [12] showed that inclusion of ATG in the conditioning resulted in a significantly lower rate of cGVHD and a higher rate of GRFS after myeloablative HLA-identical sibling PBSCT. However, other investigators found that additional ATG use might increase the disease relapse and transplant-related infections [13–16].

Among long-term relapse-free survivors after transplant, health related quality of life (HRQoL) of post-transplantation is a great concern for AYA CML patients. Most reported studies have shown that HRQoL correlates with the incidence and the severity of cGVHD, and the extensive cGVHD would have a profound negative impact on HRQoL [17-19]. GRFS is now a new composite endpoint of transplantation in current clinical trials [20], which focused on severe aGVHD, cGVHD requiring systemic treatment (extensive cGVHD), TRM, or relapse; therefore, GRFS represents a comprehensive measure of HRQoL after allo-HCT. Our previous data illustrated that [10], for AML patients, transplantation with CB had similar rates of TRM and severe aGVHD but less cGVHD and a lower risk of relapse, which translated into better GRFS as compared with sibling donor. In the present study, we found that, among patients who survived more than 100 days after transplantation, the 5-year probability of CRFS in the CBT cohort was significantly higher than that in the sibling-PBSCT/BMT cohort (66.2% vs 37.4%) (p = 0.037), and this indicated that AYA survivors of CML who received unrelated CBT had a better HRQoL without ongoing morbidity and experienced real recovery after transplantation.

Although German CML Study IV indicated that CML-CP patients receiving allo-HSCT had the similar survival compared with that of matched patients receiving TKIs [21], we do not recommend allo-HSCT as firstline therapy in CML-CP nowadays. Transplant should be reserved for those who are resistant or intolerant to at least one second generation TKI, or those who are in AP or BC with suitable donors. Our comparison suggests that for AYA patients with CML, transplantation using unrelated CB offers comparable outcomes to sibling -PBSCT/BMT, including similar aGVHD, TRM, relapse, and long-term survival; in addition, from the perspective of HRQoL, unrelated CBT has a lower incidence of cGVHD and a higher CRFS among survivors. However, some limitations were obvious in this study. First, this was only a retrospective study, and multivariate analyses did not performed in this study due to the small number of patients in each group. Second, the disease entity was heterogeneous, such as the fact that CML-CP and CML-AP or BC patients were mixed in this study, and more patients in the CBT cohort were associated with advanced stages (AP or BC) at first diagnosis. Third, we could not estimate the impact of post-HCT TKI use on the outcomes of transplantation, because TKI intervention was not planned for those patients before transplantation.

MATERIALS AND METHODS

Patient eligibility

From March 2002 to June 2015, total of 106 CML patients received allo-HCT [40 of unrelated CBT, 65 of sibling allo-HCT, and 1 of unrelated PBSCT] at Anhui Provincial Hospital (32 were previously reported [4]). Included in the present study were CML patients aged 15 to 39 years who received unrelated CBT or sibling allo-HCT. Seventy-four consecutive AYA patients with CML enrolled in this analysis, which included 27 patients receiving unrelated CBT and 47 patients receiving sibling allogeneic PBSCT or bone marrow transplantation (sibling-PBSCT/ BMT) (27 received PBSC plus BM, 15 received PBSC, and 5 received BM). The baseline patient related characteristics were showed in Table 1. There were no significant differences between the CBT and the sibling-PBSCT/ BMT cohorts in terms of patient age, sex, pre-transplant treatment, ECOG performance status, cytomegalovirus (CMV) serology, and EBMT score before transplant. There were more patients with advanced stages (AP or BC) at first diagnosis in the CBT cohort (n = 17, 63.0%) than in the sibling-PBSCT/BMT cohort (n = 11, 23.4%) (p =0.003); however, at the time of transplantation, number of patients with advanced stages were similar between two cohorts [8 (29.6%) in the CBT cohort, and 5 (10.6%) in the sibling-PBSCT/BMT cohort] (p = 0.19).

Transplant characteristics

HLA-identical sibling allo-HCT was the first selection. However, if the patient had no suitable sibling donor (HLA-identical or 1-antigen-mismatched), or there was not sufficient time to wait an unrelated donor, unrelated CBT would be performed. CB units that were serologically matched for at least 4 of 6 HLA loci and which contained a minimum count of 3×10^7 /kg total nucleated cells (TNC) and/ or 1.2×10^5 /kg CD34+ cells of the recipient weight before freezing. Patients without enough single cord blood unit were considered double unrelated CBT. Nineteen out of 27 patients (70.4%) received single-unit CBT, and the other 8 patients (29.6%) received double-unit CBT.

In the CBT cohort, twenty-two patients (81.5%) received a myeloablative conditioning regimen, which included TBICY plus high-dose cytarabine [total body irradiation (TBI, total 12 Gy, 4 fractions) (d-7, d-6), CY (60 mg/kg daily for 2 days) (d-3, d-2), high-dose cytarabine (2.0g/m2 every 12h for 2 days) (d-5, d-4)] (n = 19, 70.4%), BUCY2 [busulfan (0.8mg/kg every 6h for 4 days) (d-7~ -4) and CY (60 mg/kg daily for 2 days) (d-3, d-2)] (n = 3, 11.1%) [2 patients with additional antithymocyte globulin (ATG) (2.5mg/kg daily for 3 days) and 1 patient with additional high-dose cytarabine]; the remaining 5 patients (18.5%) received a reduced-intensity

conditioning regimen, which consisted of fludarabine (30~ 40mg/m² daily for 4 days), busulfan (0.8 mg/kg every 6 h for 2 days), low-dose TBI (3 Gy in one fraction), and cyclophosphamide (60 mg/kg daily for 1 day) (n = 2) or ATG (2.5 mg/kg daily for 3 days) (n = 3). In the sibling-PBSCT/BMT cohort, all patients received a myeloablative conditioning regimen of BUCY2 (n = 44, 93.6%) or TBICY plus fludarabine (n = 3, 6.4%); additionally, based on BUCY2, high-dose cytarabine was given to 5 patients, and ATG (2.5 mg/kg daily for 3 days) was also administered to 4 patients who received transplants from HLA-1-antigen-mismatched sibling donors. Three patients in the CBT cohort and 1 patient in the sibling-PBSCT/ BMT cohort also received carmustine (250 mg/m²) on the first day of the conditioning in order to prevent central nervous system (CNS) recurrence.

GVHD prophylaxis was composed of cyclosporine (CSA) and mycophenolate mofetil (MMF) in all transplantations as previously described [4, 22, 23], with the exception of 4 patients in the sibling-PBSCT/BMT cohort also receiving additional short-term methotrexate (MTX).

Definitions and statistical analyses

The definitions of neutrophil and platelet engraftment, primary graft failure, acute GVHD and chronic GVHD, transplant-related mortality (TRM), relapse, overall survival (OS), and leukemia-free survival (LFS) were previously published [22-26]. Patient-, disease-, and transplant-related variables, such as categorical variables were measured using χ^2 test, and continuous variables were measured using Mann-Whitney U test between the CBT and sibling-PBSCT/BMT cohorts. The variables selected for analysis were age, gender, disease stage at diagnosis or in transplant (chronic phase or advanced stages), pre-transplant treatment, reasons for transplant, ECOG performance status, recipient CMV serology, EBMT score, donor to recipient gender, HLA match, ABO compatibility, conditioning regimens (myeloablative conditioning or reduced intensity conditioning), GVHD prophylaxis, TNC dose, and CD34+ cell dose, and post-transplantation TKIs use. The probabilities of engraftment, GVHD, TRM, and relapse were estimated by the cumulative-incidence function method with considering competing risks. The end point of OS was death of any cause, and the end point of LFS was relapse or death; the end points of GVHD-free/ relapse-free survival (GRFS) were severe aGVHD (grade 3-4 aGVHD), extensive cGVHD or chronic GVHD requiring systemic treatment, relapse, or death. The probabilities of OS, LFS, and GRFS were generated by the Kaplan-Meier method. Statistical analyses were conducted using R statistical software (R Foundation for Statistical Computing, Vienna, Austria). Differences with p < 0.05were considered significant.

Author contributions

Changcheng Zheng and Zimin Sun designed the study, performed the research, provided and analysed the data. Changcheng Zheng wrote the paper. Baolin Tang, Xiaoyu Zhu, Xuhan Zhang, Lei Zhang, Liangquan Geng, Huilan Liu provided data, edited the paper, and contributed to the analysis of research.

ACKNOWLEDGMENTS

We give thanks to all authors for participating in the research.

CONFLICTS OF INTEREST

The authors declare no conflicts of interest.

FUNDING

This work was supported by the National Natural Science Foundation of China (NO.81570159 and 81470350), Anhui Provincial Natural Science Foundation of China (NO.1608085MH181), Anhui Provincial Public welfare Technology Application Research linkage project in 2015 (NO.15011d04020).

REFERENCES

- Sakurai M, Mori T, Karigane D, Tozawa K, Matsuki E, Shimizu T, Yokoyama K, Nakajima H, Kanda Y, Okamoto S. Unfavorable outcome of chronic myelogenous leukemia in adolescent and young adults treated with tyrosine kinase inhibitors. Int J Hematol. 2015; 102:342–348.
- Pemmaraju N, Kantarjian H, Shan J, Jabbour E, Quintas-Cardama A, Verstovsek S, Ravandi F, Wierda W, O'Brien S, Cortes J. Analysis of outcomes in adolescents and young adults with chronic myelogenous leukemia treated with upfront tyrosine kinase inhibitor therapy. Haematologica. 2012; 97:1029–35.
- Ponce DM, Hilden P, Devlin SM, Maloy M, Lubin M, Castro-Malaspina H, Dahi P, Hsu K, Jakubowski AA, Kernan NA, Koehne G, O'Reilly RJ, Papadopoulos EB, et al. High Disease-Free Survival with Enhanced Protection against Relapse after Double-Unit Cord Blood Transplantation When Compared with T Cell-Depleted Unrelated Donor Transplantation in Patients with Acute Leukemia and Chronic Myelogenous Leukemia. Biol Blood Marrow Transplant. 2015; 21:1985–1993.
- Zheng C, Tang B, Yao W, Tong J, Zhu X, Song K, Geng L, Liu H, Sun Z. Comparison of unrelated cord blood transplantation and HLA-matched sibling hematopoietic stem cell transplantation for patients with chronic myeloid leukemia in advanced stage. Biol Blood Marrow Transplant. 2013; 19:1708–1712.

- Sanz J, Montesinos P, Saavedra S, Lorenzo I, Senent L, Planelles D, Larrea L, Martín G, Palau J, Jarque I, Martínez J, de la Rubia J, Moscardó F, et al. Single-unit umbilical cord blood transplantation from unrelated donors in adult patients with chronic myelogenous leukemia. Biol Blood Marrow Transplant. 2010; 16:1589–1595.
- Nagamura-Inoue T, Kai S, Azuma H, Takanashi M, Isoyama K, Kato K, Takahashi S, Taniguchi S, Miyamura K, Aoki K, Hidaka M, Nagamura F, Tojo A, et al; Japan Cord Blood Bank Network. Unrelated cord blood transplantation in CML: Japan Cord Blood Bank Network analysis. Bone Marrow Transplant. 2008; 42:241–251.
- Sanz GF, Saavedra S, Jiménez C, Senent L, Cervera J, Planelles D, Bolufer P, Larrea L, Martín G, Martínez J, Jarque I, Moscardó F, Plumé G, et al. Unrelated donor cord blood transplantation in adults with chronic myelogenous leukemia: results in nine patients from a single institution. Bone Marrow Transplant. 2001; 27:693–701.
- Chaudhury S, Sparapani R, Hu ZH, Nishihori T, Abdel-Azim H, Malone A, Olsson R, Hamadani M, Daly A, Bacher U, Wirk BM, Kamble RT, Gale RP, et al. Outcomes of Allogeneic Hematopoietic Cell Transplantation in Children and Young Adults with Chronic Myeloid Leukemia: A CIBMTR Cohort Analysis. Biol Blood Marrow Transplant. 2016; 22:1056–1064.
- Gutman JA, Ross K, Smith C, Myint H, Lee CK, Salit R, Milano F, Delaney C, Gao D, Pollyea DA. Chronic graft versus host disease burden and late transplant complications are lower following adult double cord blood versus matched unrelated donor peripheral blood transplantation. Bone Marrow Transplant. 2016; 51:1588–1593.
- Zheng CC, Zhu XY, Tang BL, Zhang XH, Zhang L, Geng LQ, Liu HL, Sun ZM. Clinical separation of cGvHD and GvL and better GvHD-free/relapse-free survival (GRFS) after unrelated cord blood transplantation for AML. Bone Marrow Transplant. 2017; 52:88–94.
- Merindol N, Charrier E, Duval M, Soudeyns H. Complementary and contrasting roles of NK cells and T cells in pediatric umbilical cord blood transplantation. J Leukoc Biol. 2011; 90:49–60.
- Kröger N, Solano C, Wolschke C, Bandini G, Patriarca F, Pini M, Nagler A, Selleri C, Risitano A, Messina G, Bethge W, Pérez de Oteiza J, Duarte R, et al. Antilymphocyte Globulin for Prevention of Chronic Graft-versus-Host Disease. N Engl J Med. 2016; 374:43–53.
- Zheng C, Luan Z, Fang J, Sun X, Chen J, Li CK, Hu S, Zhu Y, Sun Z. Comparison of conditioning regimens with or without antithymocyte globulin for unrelated cord blood transplantation in children with high-risk or advanced hematological malignancies. Biol Blood Marrow Transplant. 2015; 21:707–712.
- Remberger M, Ringdén O, Hägglund H, Svahn BM, Ljungman P, Uhlin M, Mattsson J. A high antithymocyte globulin dose increases the risk of relapse after reduced intensity conditioning HSCT with unrelated donors. Clin Transplant. 2013; 27:E368–E374.

- 15. Du K, Hu Y, Wu K, Huang H. Long-term outcomes of antithymocyte globulin in patients with hematological malignancies undergoing myeloablative allogeneic hematopoietic cell transplantation: a systematic review and meta-analysis. Clin Transplant. 2013; 27:E91–E100.
- Soiffer RJ, Lerademacher J, Ho V, Kan F, Artz A, Champlin RE, Devine S, Isola L, Lazarus HM, Marks DI, Porter DL, Waller EK, Horowitz MM, et al. Impact of immune modulation with anti-T-cell antibodies on the outcome of reduced-intensity allogeneic hematopoietic stem cell transplantation for hematologic malignancies. Blood. 2011; 117:6963–6970.
- Fiuza-Luces C, Simpson RJ, Ramírez M, Lucia A, Berger NA. Physical function and quality of life in patients with chronic GvHD: a summary of preclinical and clinical studies and a call for exercise intervention trials in patients. Bone Marrow Transplant. 2016; 51:13–26.
- Krupski C, Jagasia M. Quality of Life in the Chronic GVHD Consortium Cohort: Lessons Learned and the Long Road Ahead. Curr Hematol Malig Rep. 2015; 10:183–191.
- Pidala J, Kurland B, Chai X, Majhail N, Weisdorf DJ, Pavletic S, Cutler C, Jacobsohn D, Palmer J, Arai S, Jagasia M, Lee SJ. Patient-reported quality of life is associated with severity of chronic graft-versus-host disease as measured by NIH criteria: report on baseline data from the Chronic GVHD Consortium. Blood. 2011; 117:4651–57.
- Holtan SG, DeFor TE, Lazaryan A, Bejanyan N, Arora M, Brunstein CG, Blazar BR, MacMillan ML, Weisdorf DJ. Composite end point of graft-versus-host disease-free, relapse-free survival after allogeneic hematopoietic cell transplantation. Blood. 2015; 125:1333–1338.
- 21. Gratwohl A, Pfirrmann M, Zander A, Kröger N, Beelen D, Novotny J, Nerl C, Scheid C, Spiekermann K, Mayer J, Sayer HG, Falge C, Bunjes D, et al; German CML Study Group. Long-term outcome of patients with newly diagnosed chronic myeloid leukemia: a randomized comparison of stem cell transplantation with drug treatment. Leukemia. 2016; 30:562–569.

- 22. Zheng C, Zhu X, Tang B, Yao W, Song K, Tong J, Geng L, Liu H, Sun Z. Comparative analysis of unrelated cord blood transplantation and HLA-matched sibling hematopoietic stem cell transplantation in children with high-risk or advanced acute leukemia. Ann Hematol. 2015; 94:473–480.
- 23. Zheng C, Zhu X, Tang B, Zhang L, Geng L, Liu H, Sun Z. The impact of pre-transplant minimal residual disease on outcome of intensified myeloablative cord blood transplant for acute myeloid leukemia in first or second complete remission. Leuk Lymphoma. 2016; 57:1398–1405.
- 24. Iacobelli S, and EBMT Statistical Committee. Suggestions on the use of statistical methodologies in studies of the European Group for Blood and Marrow Transplantation. Bone Marrow Transplant. 2013; 48:S1–37.
- 25. Dignan FL, Clark A, Amrolia P, Cornish J, Jackson G, Mahendra P, Scarisbrick JJ, Taylor PC, Hadzic N, Shaw BE, Potter MN, and Haemato-oncology Task Force of British Committee for Standards in Haematology, and British Society for Blood and Marrow Transplantation. Diagnosis and management of acute graft-versus-host disease. Br J Haematol. 2012; 158:30–45.
- 26. Dignan FL, Amrolia P, Clark A, Cornish J, Jackson G, Mahendra P, Scarisbrick JJ, Taylor PC, Shaw BE, Potter MN, and Haemato-oncology Task Force of British Committee for Standards in Haematology, and British Society for Blood and Marrow Transplantation. Diagnosis and management of chronic graft-versus-host disease. Br J Haematol. 2012; 158:46–61.