SCIENTIFIC REPORTS

OPEN

Received: 23 January 2015 Accepted: 15 May 2015 Published: 15 July 2015

Hybrid system for rechargeable magnesium battery with high energy density

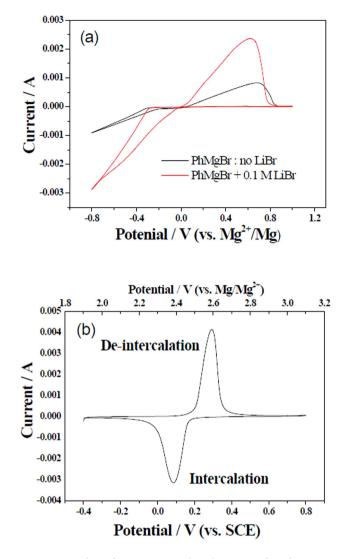
Zheng Chang^{1,2}, Yaqiong Yang¹, Xiaowei Wang¹, Minxia Li¹, Zhengwen Fu¹, Yuping Wu^{1,2} & Rudolf Holze³

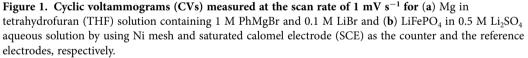
One of the main challenges of electrical energy storage (EES) is the development of environmentally friendly battery systems with high safety and high energy density. Rechargeable Mg batteries have been long considered as one highly promising system due to the use of low cost and dendrite-free magnesium metal. The bottleneck for traditional Mg batteries is to achieve high energy density since their output voltage is below 2.0 V. Here, we report a magnesium battery using Mg in Grignard reagent-based electrolyte as the negative electrode, a lithium intercalation compound in aqueous solution as the positive electrode, and a solid electrolyte as a separator. Its average discharge voltage is 2.1 V with stable discharge platform and good cycling life. The calculated energy density based on the two electrodes is high. These findings open another door to rechargeable magnesium batteries.

Without a doubt, electrical energy storage (EES) system of environmentally friendly, high safety and high energy density is highly demanded¹⁻³. Although lithium ion batteries (LIBs) show good promise with some quite dominant advantages over conventional batteries, inherent safety issue related to dendrite formation on the negative electrode and high cost still prevent them from demonstrating for large-scale energy storage^{4,5}. Li//S and Li//air batteries have very high theoretical energy density, but their reversibility, efficiency and cycling are still faced with some challenges⁶⁻⁹.

The relatively higher volumetric capacity (3833 mAh cm⁻³, and 2061 mAh cm⁻³ for Li metal) and lower cost (about 5% of Li metal) of magnesium make it as an excellent candidate for negative electrode material of batteries¹⁰⁻¹². What's more, magnesium (Mg) metal cannot be plagued by dendrite formation and is much safer than Li when exposed to air or during fast charging process. Rechargeable magnesium batteries (RMBs) were invented in the early 2000s¹³⁻¹⁵. Nevertheless, some fatal problems such as the lack of suitable positive electrode materials and electrolytes of wide electrochemical windows remain unsolved¹⁶⁻²³. So far, reversible Mg deposition and dissolution are mostly realized in ethereal solutions of Grignard reagents RMgX (where R = alkyl, or aryl groups, and X = Cl or Br)¹⁶. This electrolyte has low anodic stability and narrow electrochemical window though some improvements have been achieved¹⁷. Some efforts were aimed to develop high voltage electrolytes such as magnesium organohaloaluminates, ion liquid electrolyte, and boron-based electrolytes^{18,19}. However, the RMBs deliver rather lower average output voltage (below 2.0 V)²⁰⁻²². In addition, the kinetically sluggish diffusion for Mg²⁺ cation in the positive electrode materials limits its power and energy densities, and there are only a few matrixes for electrochemically reversible intercalation compounds for magnesium such as Chevrel phase Mo₆S₈, nano-crystalline V2O5 and magnesiation of olivines23-25. As a result, the energy density of Mg-based rechargeable battery is rather low due to the small capacity of the positive electrodes and low electrochemical windows of the electrolytes. Recently, a conversion-type positive electrode based on S with an extremely large capacity was found¹¹. However, its Coulomb efficiency and discharge voltage are still low.

¹New Energy and Materials Laboratory (NEML), Department of Chemistry & Shanghai Key Laboratory of Molecular Catalysis and Innovative Material, Fudan University, Shanghai 200433, China. ²College of Energy, Nanjing Tech University, Nanjing 211816, Jiangsu Province, China. ³Technische Universität Chemnitz, Institut für Chemie, AG Elektrochemie, Chemnitz D-09107, Germany. Correspondence and requests for materials should be addressed to Y.W. (email: wuyp@fudan.edu.cn)



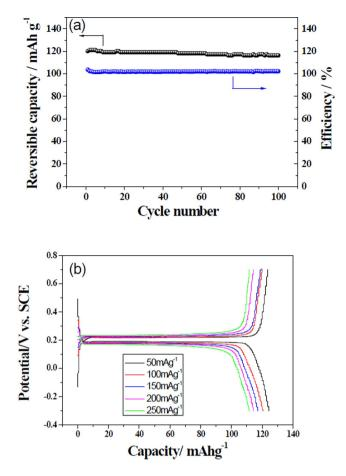


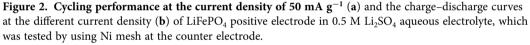
To achieve high energy density, the average output voltage is of paramount importance. Former hybrid magnesium and lithium batteries tried to combine the advantages of Li and Mg electrochemistry, but their discharge plateaus (1.66 V and 1.29 V) are much lower compared with lithium batteries²².

Here we report a rechargeable magnesium battery which consists of a lithium intercalation compound in aqueous electrolyte instead of Mg ions insertion compounds as the positive electrode, Mg in nonaqueous electrolyte based on Grignard reagent as the negative electrode, and Cu as the current collector of the negative electrode for deposition and dissolution of magnesium. Its average discharge voltage can be up to 2.1 V with stable discharge platform and good cycling, and its energy density can be comparable with those of the corresponding lithium ion batteries.

Results

Redox reactions of Mg and LiFePO₄ **electrodes.** Cyclic voltammograms (CVs) for the copper in PhMgBr/THF solution with and without addition of LiBr and LiFePO₄ in the aqueous electrolyte is shown in Fig. 1(a). The reversible magnesium plating (deposition)/dissolution process is very clear. In the PhMgBr/THF electrolyte without LiBr, magnesium plating commences at 0.0 V (vs. Mg^{2+}/Mg). After LiBr (0.1 M) was added, the plating current density increases. The potential for the dissolution of Mg also decreases from 0.69 to 0.60 V (vs. Mg^{2+}/Mg). It is interesting to find that the added LiBr improves the kinetics of the Mg plating/dissolution processes. As to the detailed mechanism, perhaps it is due to the higher ionic conductivity from the added LiBr²¹. However, the lithium salt is necessary to balance charge as illustrated in the following. Additionally, Li ions are not reduced and deposited on the surface of the





Cu substrate because the deposition potential of Li^+ ions is much lower than that of Mg^{2+} . Of course, other treated metals such as Ca and Al can also be used as the negative electrode material²⁶.

In the case of our prepared three dimensional porous LiFePO₄ (see Figure S1 for morphology and X-ray diffraction in ESI: electronic supporting information), its main redox peaks for the de-intercalation/intercalation of Li⁺ ions in 0.5 M Li₂SO₄ aqueous solution are located at 0.3 V and 0.1 V (vs. SCE) (Fig. 1b), respectively, which are consistent with the formerly reported intercalation/deintercalation behavior of LiFePO₄ in the aqueous electrolytes^{27,28}. Its cycling performance in the aqueous electrolyte is shown in Fig. 2. It is clear that there is no evident capacity fading with initial capacity of about 120 mAh/g and its coulomb efficiency is 100%²⁸. At a charge-discharge current density of 50, 150, 200, and 250 mA g⁻¹, its capacity is 124, 120, 117, 114, and 111 mA h g⁻¹, respectively (Fig. 2b), which is evidently superior to the reported behavior for LiFePO₄ in organic electrolytes. The macroporous morphology and preferred degree of crystallinity of LiFePO₄ are the main reasons for its excellent electrochemical performance²⁸.

Electrochemical performance of the assembled Mg//LiFePO₄ **battery.** The above results show clearly that both Mg and LiFePO₄ can take place reversible redox reactions. The standard potential of Mg^{2+}/Mg is -2.36 V (vs. NHE, normal hydrogen electrode), and that for FePO₄/ LiFePO₄ is 0.42 V (vs. NHE). As a result, their combination will build up a rechargeable battery system with a high output voltage of about 2.78 V. However, when traditional porous separators are used to separate the negative and positive electrodes, the organic electrolyte will pass through the pores and mix with the aqueous electrolyte, leading to poor stability. It was reported that a solid electrolyte can separate an organic electrolyte with an aqueous one and only Li⁺ ions can be reversibly transported²⁸⁻³². Consequently, a LISICON film consisting of Li₂O-Al₂O₃-50SiO₂-P₂O₅ -TiO₂-GeO₂ (Ohara Inc., Japan) was used as a separator to separate the aqueous and nonaqueous electrolytes, whose thickness and lithium ionic conductivity are 100 µm and 0.1 mS cm⁻¹ at room temperature, respectively. The schematic structure of the assembled hybrid Mg battery is shown in Fig. 3.

Some primary electrochemical performance of the assembled battery is shown in Fig. 4. In the CV curve at the scan rate of 0.05 mV s^{-1} there is a couple of redox peaks situated at 2.88 and 2.16 V (Fig. 4a), respectively. This means that the battery can normally operate. During the charging process, at the positive

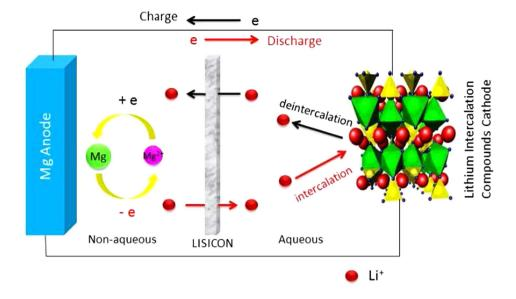


Figure 3. Schematic illustration of our designed rechargeable magnesium battery using the magnesium in PhMgBr-based organic electrolyte with a small quantity of LiBr as a negative electrode, $LiFePO_4$ in 0.5 M Li_2SO_4 aqueous electrolyte as a positive electrode, and LISICON solid electrolyte as a separator.

electrode side Li⁺ ions de-intercalate from LiFePO₄ by giving electrons and go into the aqueous solution, pass through the LISICON film, and then enter into the non-aqueous electrolyte to keep charge balance or neutrality. At the negative electrode side, Mg²⁺ ions in the Grignard reagent move to the surface of the Cu foil and plate as metallic Mg by getting 2 electrons for each Mg^{2+} ions. During the discharging process, the reverse processes take place. The plated Mg dissolves into the non-aqueous electrolyte at the negative electrode side by giving electrons. At same time, Li⁺ ions in the non-aqueous electrolyte pass across LISICON film to aqueous electrolyte solution to keep charge balance in the electrodes and the electrolytes, and then intercalate into the LiFePO₄ positive electrode reversely by getting electrons. It is worthy to mention that when one Li⁺ ion passes from aqueous side to the non-aqueous side during the charging process, then one Li⁺ ion comes back to the aqueous side from non-aqueous side during the discharging process. After one full cycle the concentrations of Li⁺ ions in the electrolytes of both sides are recovered. It should also be noted that only lithium ions can pass across the LISICON film during the charge/discharge processes though the size of Mg^{2+} (0.072 nm) is similar to that of Li⁺ (0.076 nm). However, since its charge density is too large, it could not enter into the lattice structure to replace Li⁺ ions, which is similar to the difficult intercalation of Zn^{2+} into $LiMn_2O_4$ though the radius of Zn^{2+} (0.074 nm) is also smaller than that of Li^{+32} . Consequently, the electrode reactions are simply shown as the following:

Positive electrode reaction:

$$LiFePO_4 \underset{Discharge}{\overset{Charge}{\longleftarrow}} Li_{1-x}FePO_4 + xLi^+ + xe^-$$
(1)

Negative electrode reaction (Note: The real reactions are complicated due to the existence of Mg complexes):

$$Mg^{2+} + 2e^{-} \stackrel{Charge}{\underset{Discharge}{\longrightarrow}} Mg$$
 (2)

Total reaction:

$$xMg^{2+} + 2LiFePO_4 \xrightarrow[Discharge]{Charge} Mg + 2Li_{1-x}FePO_4 + 2xLi^+$$
 (3)

In the first cycle between 1.7 and 3.4 V at 50 mA g^{-1} based on the positive electrode (Fig. 4b), there are two distinct voltage plateaus, namely a charge plateau at 3.02 V and a discharge one at 2.12 V, which are consistent with the above CV results. This is also in good agreement with the above mentioned charge and discharge processes. The average discharge voltages are about 2.1 V, higher than those of the reported Mg batteries based on the magnesium intercalation positive electrodes, below 1.8 V¹⁹. The good plateau with high voltage is a great improvement compared with the former prototype of a high

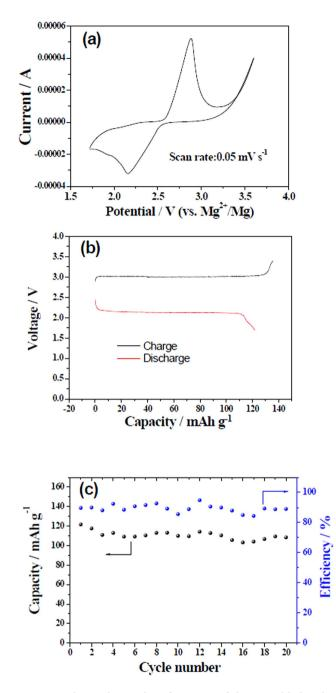


Figure 4. Electrochemical performance of the assembled rechargeable magnesium battery: (a) CV curve at the scan rate of 0.05 mV s⁻¹, (b) galvanostatic charge-discharge curves in the first cycle at the current density of 50 mA g⁻¹ based on the positive electrode between 1.7 and 3.4 V, and (c) the cycling performance between 1.7 and 3.4 V at the current density of 50 mA g⁻¹ based on the LiFePO₄ positive electrode.

energy-density rechargeable Mg battery²⁰. However, there is a big polarization between the charge and discharge processes. Perhaps it is due to the ohmic polarization of LISICON as mentioned before since its lithium ionic conductivity is only about 0.1 mS cm⁻¹. Another reason is due to the slow plating and dissolution processes of magnesium and the low ionic conductivity of the Grignard reagent. At 50 mA g⁻¹ the initial charge and discharge capacities of this battery based on the mass of LiFePO₄ are 135.8 and 121.7 mAh g⁻¹ (Fig. 4b), respectively, and the initial coulomb efficiency is 89.7%. Its reversible capacity is similar to that of the LiFePO₄ positive electrode in the aqueous electrolytes. The assembled magnesium battery presents satisfactory capacity retention, with 10% capacity loss after 20 full cycles at the current density of 50 mA g⁻¹ based on the mass of LiFePO₄ (Fig. 4c), superior to the recent reported dual-salt polyvalent-metal storage battery²⁶. The capacity and cycling stability are out of our expectation since the Grignard reagent is very sensitive with water and the absorbed small amount of water on the surface

of LISICON film affects the plating/dissolution of magnesium. During the cycling at 50 mA g^{-1} the Coulomb efficiency is less than 100% because of the low efficiency for the magnesium plating/dissolution in the Grignard reagent (see Figure S2 in ESI).

Based on the average discharge voltages and the capacities of the magnesium negative electrode and the LiFePO₄ positive electrode, the discharge energy density of this battery based on the total mass of the electrode materials is 245 Wh kg⁻¹ (see ESI for the calculation), which is comparable with that of lithium ion batteries based on graphite//LiFePO₄.

Discussion

As well-known, Mg is highly reactive with water, O₂ and CO₂, which results in insulating MgO layers, thus inhibiting further reactions. It is impossible to use aqueous solution for rechargeable Mg battery. In addition, the potential of magnesium metal is much lower than that for hydrogen evolution. Furthermore, Grignard reagent can react with H₂O violently, and its electrochemical window is very narrow (1.5 V) (see Figure S3 in ESI). However, in our case, Mg metal is very stable in the Grignard reagent of PhMgBr, whose cycling life can be above 1000 since there is no dendrite^{16,18,21}. In addition, it does not contact the aqueous electrolyte in the positive electrode side, and there is no hydrogen evolution. The main reason is that Li⁺ ions acting as the charge transfer media which can cross over the hydrogen evolution potential range through LISICON and arrive at the magnesium metal directly^{29,30}. This cross-over is similar to the potential change between both sides of a cell membrane, and the potential of Li⁺ ions decreases very sharply from the positive electrode to the negative one (see Figure S4 in ESI). The Li⁺ ions in the positive electrode side have higher potential and are very stable. Meanwhile, water and protons could not enter into the negative side, so they could not arrive at enough low potential to produce hydrogen. As to the LiFePO₄ positive electrode, it is stable in water since its potential is below that for the oxygen evolution and much higher than that for hydrogen evolution^{27,28}. LISICON film prevents the contact of the Grignard reagent with the aqueous electrolyte so that the applied voltage is not high enough for the Grignard reagent to decompose. As a result, this hybrid system solves the possible oxidation or decomposition of the Grignard reagent-based electrolytes at the positive electrode and avoids the reduction of protons or water at the negative electrode, and the charge and discharge voltages are very stable even after 20 cycles (see Figure S5 in ESI).

Compared with the recent reported dual-salt polyvalent-metal storage battery²⁶, our cycling is much better since the ether-based electrolyte can still decompose though AlCl₃ is added to stabilize the anions. In addition, Mg^{2+} can intercalate into FePO₄ structure, leading to structure fading of LiFePO₄³³.

At present, there are some problems related to the possible practical applications by adopting the solid state electrolytes (LISICON) due to the following two reasons: (1) Its cost is high, and future methods to decrease its manufacturing cost are needed since its primary materials are not expensive; and (2) its ionic conductivity at room temperature is not high enough and a large overpotentials or polarizations are produced. It is delighting that many endeavours are under way³⁴. As a result, it will be a promising energy storage system.

If other intercalation compounds such as $LiMn_2O_4$, $LiCoO_2$ and $Li[Ni_{1/3}Co_{1/3}Mn_{1/3}]O_2$, which are stable in aqueous electrolytes, are used as the positive electrode³⁵⁻⁴⁰, not only the average discharge voltage will be higher but also the energy density and cycling performance will be improved. For example, its theoretic energy density based on Mg and $LiCoO_2$ can be up to 450 Wh kg⁻¹ (see ESI for the calculation), which can be comparable with those of lithium ion batteries for electric vehicles. In practical battery the energy density will be only about half due to the need of other components such as electrolytes, separators, current collectors and case.

In summary, our above work provides a hybrid system for rechargeable magnesium battery by using Mg in a Grignard reagent-based organic electrolyte to improve their electrochemical stable windows²⁶ as the negative electrode, lithium intercalation compound in aqueous solution as the positive electrode, and solid electrolyte as the separator. This system avoids the oxidation of Grignard reagent-based electrolyte, and broadens the average output voltage that is 2.1 V, higher than those of the formerly reported rechargeable magnesium batteries. The used lithium intercalation compounds solve the difficulty of Mg^{2+} intercalation, which is a sluggish process. The energy density based on the two electrodes for this hybrid system can be comparable with those of the corresponding lithium ion batteries. The cycling life is also very good. It provides another direction to rechargeable magnesium batteries.

Method

Preparation of LiFePO₄. The preparation process for the LiFePO₄ is according to our former work²⁸. Polystyrene (PS) particles from an emulsion polymerization are used as a sacrificial template. Fe(NO₃)₃·9H₂O, CH₃COOLi·2H₂O and H₃PO₄ (85%) in stoichiometric amounts of 1:1:1 were dissolved in deionized water, stirred for 2 h, and soaked into the solid PS templates obtained from the emulsion polymerization. After drying under air flow overnight, the sample was heated to 250 °C at a rate of 2 °C min⁻¹, and then kept at this temperature for 3 h to harden the inorganic skeleton. Then, the sample was further heated to 600 °C at the same rate and kept at this temperature for another 3 h under a reducing atmosphere (95% Ar and 5% H₂) to obtain LiFePO₄. X-ray powder diffraction (XRD) was carried out using a Bruker Analytical X-ray System with Cu K α radiation source filtered by a thin nickel plate. Scanning electron micrographs (SEM) were obtained with a Philips XL30 scanning electron microscope.

Assembling of rechargeable magnesium battery. A non-aqueous electrolyte (1 M PhMgBr and 0.1 M LiBr in tetrahydrofuran) was used for the negative electrode side and an aqueous electrolyte (0.5 M Li₂SO₄) for the positive electrode side. A LISICON film with component of Li₂O-Al₂O₃-SiO₂-P₂O₅-TiO₂-GeO₂ with thickness of 100 μ m and conductivity of 10⁻⁴ S cm⁻¹ (Ohara Inc., Japan) was used as a separator. A copper foil (surface area: 0.25 cm²) deposited with some amount of magnesium was used as the negative electrode. The as-prepared LiFePO₄ was mixed with acetylene black and poly(tetrafluoroethylene) (PTFE) in a weight ratio of 8:1:1 with the help of ethanol. After drying, the mixture was pressed into a film with an active mass loading of 3.75 mg cm⁻², then the film was cut into disks. These disks were pressed onto Ni-grid at a pressure of 10 MPa and then dried at 80°C for one night to act as the positive electrode.

Electrochemical testing. Cyclic voltammetry (CV) and galvanostatic charging/discharging were performed at room temperature on an electrochemical working station CHI600C (Chenhua, Shanghai, China) and a cell tester (Land, Wuhan, China), respectively.

References

- 1. Dunn, B., Kamath, H. & Tarascon, J. M. Electrical energy storage for the grid: a battery of choices. Science 334, 928-935 (2011).
- 2. Yang, Z. G. et al. Electrochemical Energy Storage for Green Grid. Chem. Rev. 111, 3577-3613 (2011).
- 3. Liu, J. et al. Materials science and materials chemistry for large scale electrochemical energy storage: from transportation to electrical grid. Adv. Funct. Mater. 23, 929–946 (2013).
- 4. Tarascon, J. M. & Armand, M. Issues and challenges facing rechargeable lithium batteries. Nature 414, 359-367 (2001).
- 5. Goodenough, J. B. & Park K. S. The Li-ion rechargeable battery: a perspective. J. Am. Chem. Soc. 135, 1167-1176 (2013).
- 6. Bruce, P. G., Freunberger, S. A., Hardwickand, L. J. & Tarascon, J. M. Li-O₂ and Li-S batteries with high energy storage. *Nat. Mater.* **11**, 19–29 (2012).
- 7. Schuster, J. et al. Spherical ordered mesoporous carbon nanoparticles with high porosity for lithium-sulphur batteries. Angew. Chem. Int. Ed. 51, 3591-3595 (2012).
- 8. Zhang, T. & Zhou, H. S. A reversible long-life lithium-air battery in ambient air. Nat. Commun. 4, 1817-1823 (2013).
- 9. Peng, Z. Q., Freunberger, S. A., Chen, Y. H. & Bruce, P. G. A reversible and higher-rate Li-O₂ Battery. Science 337, 563–566 (2012).
- 10. Matsui, M. Study on electrochemically deposited Mg metal. J. Power. Sources 196, 7048-7055 (2011).
- 11. Kim, H. S. et al. Structure and compatibility of a magnesium electrolyte with a sulphur positive electrode. Nat. Commun. 2, 427-432 (2011).
- 12. Aurbach, D. et al. A short review on comparison between Li battery systems and rechargeable magnesium battery technology. J. Power. Sources 97, 28–32 (2001).
- 13. Aurbach, D. et al. Prototype systems for rechargeable magnesium batteries. Nature 407, 724-727 (2000).
- 14. Chusid, O. et al. Solid-state rechargeable magnesium batteries. Adv. Mater. 15, 627-630 (2003).
- Li, W. Y., Li, C. S., Zhou, C. Y., Ma, H. & Chen, J. M. Magnesium Nano/Mesoscale Structures: Their Shape-Controlled Preparation and Mg/Air Battery Applications. Angew. Chem. 118, 6155–6158 (2006).
- Yagi, S., Tanaka, A., Ichikawa, Y., Ichitsubo, T. & Matsubara, E. Electrochemical stability of magnesium battery current collectors in a grignard reagent-based electrolyte. J. Electrochem. Soc. 160, C83–C88 (2013).
- 17. Guo, Y. S., Yang, J., NuLi, Y. & Wang J. L. Study of electronic effect of Grignard reagents on their electrochemical behaviour. *Electrochem. Commun.* 12, 1671–1673 (2010).
- Liu, T. et al. A facile approach using MgCl₂ to formulate high performance Mg²⁺ electrolytes for rechargeable Mg batteries. J. Mater. Chem. A 2, 3430–3438 (2014).
- 19. Yoo, H. D. et al. Mg rechargeable batteries: an on-going challenge. Energy Environ. Sci. 6, 2265-2279 (2013).
- Orikasa, Y. *et al.* High energy density rechargeable magnesium battery using earth-abundant and non-toxic elements. *Sci. Rep.* 4, 5622 (2014).
- Gofer, Y. et al. Improved electrolyte solutions for rechargeable magnesium batteries. Electrochem. Solid-State Lett. 9, A257–A260 (2006).
- 22. Cheng, Y. W. *et al.* High performance batteries based on hybrid magnesium and lithium chemistry. *Chem. Commun.* **50**, 9644 –9646 (2014).
- Levi, E., Gofer, Y. & Aurbach, D. On the way to rechargeable Mg batteries: the challenge of new positive electrode materials. Chem. Mater. 22, 860–868 (2010).
- 24. Levi, E., Levi, M. D., Chasid, O. & Aurbach, D. A review on the problems of the solid state ions diffusion in positive electrodes for rechargeable Mg batteries. J. Electroceram. 22, 13–19 (2009).
- 25. Liang, Y. L. *et al.* Rechargeable Mg batteries with graphene-like MoS₂ positive electrode and ultrasmall Mg nanoparticle negative electrode. *Adv. Mater.* 23, 640–643 (2011).
- 26. Yagi, S. et al. A concept of dual-salt polyvalent-metal storage battery. J. Mater. Chem. A 2, 1144-1149 (2014).
- 27. Zhao, M. S., Zhang, B., Huang, G. L., Zhang, H. Y. & Song, X. P. Excellent rate capabilities of (LiFePO₄/C)//LiV₃O₈ in an optimized aqueous solution electrolyte. *J. Power Sources* 232, 181–186 (2013).
- Hou, Y. Y. *et al.* Macroporous LiFePO₄ as a positive electrode for an aqueous rechargeable lithium battery of high energy density. *J. Mater. Chem. A* 1, 14713–14718 (2013).
- 29. Wang, X. J., Hou, Y. Y., Zhu, Y. S., Wu, Y. P. & Holze, R. An aqueous rechargeable lithium battery using coated Li metal as negative electrode. *Sci. Rep.* **3**, 1401 (2013).
- Wang, X. J. Qu, Q. T., Hou, Y. Y., Wang, F. X. & Wu, Y. P. An aqueous rechargeable lithium battery of high energy density based on coated Li metal and LiCoO₂. Chem. Commun. 49, 6179–6181 (2013).
- Lu, Y. H., Goodenough, J. B. & Kim, Y. Aqueous Positive electrode for Next-Generation Alkali-Ion Batteries. J. Am. Chem. Soc. 133, 5756–5759 (2011).
- 32. Chang, Z., Yang, Y. Q., Li, M. X., Wang, X. W. & Wu, Y. P. Green energy storage chemistries based on neutral aqueous electrolytes. J. Mater. Chem. A 2, 10739–10755 (2013).
- Oyama, G., Nishimura, S., Chung, S.C., Okubo, M. & Yamada, A. Electrochemical properties of heterosite FePO₄ in aqueous Mg²⁺ electrolytes. *Electrochemistry* 82, 855–858 (2014).
- Wang, Y., He, P. & Zhou, H. Li-redox flow batteries based on hybrid electrolytes: at The cross road between Li-ion and redox flow batteries. Adv. Energy Mater. 2, 770–779 (2012).
- 35. Wu, L., Dahn, J. R. & Wainwright, D. S. Rechargeable lithium batteries with aqueous electrolytes. Science 264, 1115–1118 (1994).

- 36. Wang, G. J. et al. An Aqueous Rechargeable Lithium Battery with Good Cycling Performance. Angew Chem. Int. Ed. 46, 295–301 (2007).
- Qu, Q. T. et al. Porous LiMn₂O₄ as positive electrode material with high power and excellent cycling for aqueous rechargeable lithium batteries. Energy Environ. Sci. 4, 3985–3990 (2011).
- Wang, F. X., Xiao, S. Y., Chang, Z., Yang, Y. Q. & Wu, Y. P. Nanoporous LiNi_{1/3}Co_{1/3}Mn_{1/3}O₂ as an ultra-fast charge positive electrode material for aqueous rechargeable lithium batteries. *Chem. Commun.* 49, 9209–9211 (2013).
- 39. Tang, W. et al. Aqueous rechargeable lithium batteries as an energy storage system of superfast charging. Energy Environ. Sci. 6, 2093–2104 (2013).
- 40. Tang, W. *et al.* LiMn₂O₄ Nanotube as positive electrode material of second-level charge capability for aqueous rechargeable batteries. *Nano Lett.* **13**, 2036–2040 (2013).

Acknowledgements

The research was supported by National Distinguished Young Scientists of China of NSFC (No. 51425301) and NSFC (No. 21374021) and STCSM (12JC1401200 and 14520721800).

Author Contributions

Z.C. and Y.Y. designed this hybrid battery. Z.C., Y.Y. and X.W. carried out the electrochemical experiments and other analysis. Z.C., Y.Y., Y.W. and M.L analyzed and discussed the results and wrote the manuscript. Y.W., Z.F. and R.H. supervised the research project.

Additional Information

Supplementary information accompanies this paper at http://www.nature.com/srep

Competing financial interests: The authors declare no competing financial interests.

How to cite this article: Chang, Z. et al. Hybrid system for rechargeable magnesium battery with high energy density. Sci. Rep. 5, 11931; doi: 10.1038/srep11931 (2015).

This work is licensed under a Creative Commons Attribution 4.0 International License. The images or other third party material in this article are included in the article's Creative Commons license, unless indicated otherwise in the credit line; if the material is not included under the Creative Commons license, users will need to obtain permission from the license holder to reproduce the material. To view a copy of this license, visit http://creativecommons.org/licenses/by/4.0/