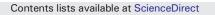



Since January 2020 Elsevier has created a COVID-19 resource centre with free information in English and Mandarin on the novel coronavirus COVID-19. The COVID-19 resource centre is hosted on Elsevier Connect, the company's public news and information website.

Elsevier hereby grants permission to make all its COVID-19-related research that is available on the COVID-19 resource centre - including this research content - immediately available in PubMed Central and other publicly funded repositories, such as the WHO COVID database with rights for unrestricted research re-use and analyses in any form or by any means with acknowledgement of the original source. These permissions are granted for free by Elsevier for as long as the COVID-19 resource centre remains active. FI SEVIED



### **Comprehensive Psychiatry**



journal homepage: www.elsevier.com/locate/comppsych

# Changes in lifestyle resulting from confinement due to COVID-19 and depressive symptomatology: A cross-sectional a population-based study



Josep Garre-Olmo<sup>a,b,c,\*</sup>, Oriol Turró-Garriga<sup>a,b</sup>, Ruth Martí-Lluch<sup>a,d</sup>, Lluís Zacarías-Pons<sup>a</sup>, Lia Alves-Cabratosa<sup>a,d</sup>, Domènec Serrano-Sarbosa<sup>b,c</sup>, Joan Vilalta-Franch<sup>a</sup>, Rafel Ramos<sup>a,c,d</sup>, on behalf of the Girona Healthy Region Study Group:

Xavier Aldeguer Manté<sup>1</sup>, Judit Bassols Casedevall<sup>2</sup>, Jordi Barretina Ginesta<sup>3</sup>, Ramon Brugada Terradellas<sup>4</sup>, Laia Calvó Perxas<sup>5</sup>, Jordi Cid Colom<sup>6</sup>, José Manuel Fernández Real<sup>7</sup>, Jaume Heredia Quicios<sup>8</sup>, Abel López Bermejo<sup>9</sup>, Rafael Marcos Gragera<sup>10</sup>, Ana Molina del Rio<sup>11</sup>, José Maria Moreno Navarrete<sup>7</sup>, Josep Lluís Nicolau<sup>11</sup>, Pascual Ramon Orriols Martinez<sup>12</sup>, Ana Prada Compta<sup>11</sup>, Salvador Pedraza Gutierrez<sup>13</sup>, Josep Puig Alcántara<sup>13</sup>, Lluís Ramió Torrentà<sup>14</sup>, Glòria Reig García<sup>15</sup>, Joaquin Serena<sup>14</sup>, Montse Vendrell Relat<sup>12</sup>, Joan C. Vilanova<sup>13</sup>

<sup>1</sup> Department of Gastroenterology, Dr. Josep Trueta University Hospital, Girona, Spain

- <sup>2</sup> Pediatrics Research Group, Girona Biomedical Research Institute, Girona, Spain
- <sup>3</sup> Girona Biomedical Research Institute, Girona, Spain
- <sup>4</sup> Department of Cardiology, Dr. Josep Trueta University Hospital, Girona, Spain
- <sup>5</sup> Technical Office, Institut d'Assistència Sanitaria, Girona, Spain
- <sup>6</sup> Mental Health Network, Institut d'Assistència Sanitaria, Girona, Spain
- <sup>7</sup> Department of Diabetes, Endocrinology and Nutrition, Dr. Josep Trueta University Hospital, Girona, Spain
- <sup>8</sup> Hospital d'Olot, Girona, Spain
- <sup>9</sup> Department of Pediatrics, Dr. Josep Trueta University Hospital, Girona, Spain
- <sup>10</sup> Epidemiology Unit and Girona Cancer Registry, Catalan Institute of Oncology, Girona, Spain
- <sup>11</sup> Primary Care, Institut Català de la Salut, Girona, Spain
- <sup>12</sup> Department of Pneumology, Dr. Josep Trueta University Hospital, Girona, Spain
- <sup>13</sup> Department of Radiology (IDI), Dr. Josep Trueta University Hospital, Girona, Spain
- <sup>14</sup> Department of Neurology, Dr. Josep Trueta University Hospital, Girona, Spain
- <sup>15</sup> Primary Care, Institut d'Assistència Sanitària, Girona, Spain
- <sup>a</sup> Girona Biomedical Research Institute (IDIBGI), Catalonia, Spain

<sup>b</sup> Institut d'Assistència Sanitària, Catalonia, Spain

<sup>c</sup> Department of Medical Sciences, School of Medicine, University of Girona, Catalonia, Spain

<sup>d</sup> Vascular Health Research Group (ISV-Girona), Foundation University Institute for Primary Health Care Research Jordi Gol i Gurina, Catalonia, Spain

#### ARTICLE INFO

ABSTRACT

Keywords: COVID-19 depression social isolation quarantine *Background:* The measures adopted to control the spread of the COVID-19 pandemic in several countries included mobility and social restrictions that produced an immediate impact on the lifestyle of their inhabitants. *Methods:* We assessed the association between the consequences of these measures and depressive symptom-

atology using a population-based sample of 692 individuals aged 18 or over from an ongoing study in the province of Girona (Catalonia, Spain). Participants responded to a telephone-based survey that included questions related to the consequences of confinement and the Patient Health Questionnaire-9 (PHQ-9) was used to assess depressive symptomatology. Multivariate logistic and linear regressions were used to identify which changes in lifestyle resulting from confinement were independently associated with a possible depression episode and depressive symptomatology.

*Results:* The prevalence of a possible depressive episode during the confinement was 12.7% (95% CI = 10.3-15.4). An adverse work situation, expected economic distress, self-reported worsening of the mental health and of the dietary pattern, and worries about a relative's potential infection were variables related to an increased risk of having a possible depressive episode. The changes in lifestyle accounted for 32% of the variance of the PHQ-9 score.

\* Corresponding author at: Research Group on Aging, Disability and Health, Girona Biomedical Research Institute, C/ Dr. Castany s/n, 17190 Salt (Girona), Catalonia, Spain. *E-mail address:* josep.garre@ias.cat (J. Garre-Olmo).

https://doi.org/10.1016/j.comppsych.2020.152214

0010-440X/© 2020 The Author(s). Published by Elsevier Inc. This is an open access article under the CC BY-NC-ND license (http://creativecommons.org/licenses/by-nc-nd/4.0/).

*Conclusion:* The findings indicate an association of the job situation, the expected negative economic consequences, the perceived worsening of health and habits, and the worries about COVID-19 infection with depressive symptomatology during the confinement.

© 2020 The Author(s). Published by Elsevier Inc. This is an open access article under the CC BY-NC-ND license (http://creativecommons.org/licenses/by-nc-nd/4.0/).

#### 1. Introduction

The coronavirus disease 2019 (COVID-19) is caused by a new type of coronavirus called severe acute respiratory syndrome coronavirus 2 (SARS-CoV-2) [1]. Since the first reported cases on December 31, 2019 [2], its rapid escalation led the World Health Organization to declare the outbreak a global health emergency on January 30, 2020 [3], and further, in 11 March 11, 2020, to declare a pandemic with more than 118,00 cases in over 110 countries [4]. In order to control the risk of further spread among their population, most countries implemented several public health measures to reduce person-to-person transmission of COVID-19. Although there were some differences among the measures adopted by countries, most of them advocated for isolation of symptomatic patients, guarantine for individuals with history of contact with COVID-19 positive persons, social distancing, face mask use, movement restrictions, business interruptions, all of which disrupted people's lives [5,6]. In early April 2020, more than 3.9 billion people -that is, nearly half of the world's population- in more than 90 countries or territories were asked or ordered to stay home [7].

The restrictive measures adopted to control the spread of the COVID-19 pandemic combined with case detection strategies reduced the basic reproduction number in most countries or territories [8–11]. However, these measures largely affected people's daily activities, including their jobs, education, social interactions, physical activity, and other daily tasks such as buying food and other products of primary necessity [12–15]. In addition, the unprecedented lockdown caused by the COVID-19 pandemic also compromised the economic activity in most countries because some large companies and small business temporarily laid off workers due to work interruption [16].

The COVID-19 pandemic has become a world health threat and has the potential to trigger a wide range of psychological problems and psychiatric disorders in the short and long term among frontline healthcare professionals, but also in other vulnerable groups, and in the general population [15,17–22]. According to a policy brief on COVID-19 and mental health issued by the United Nations in early May 2020, mental health promotion, protection, and care are three important recommended actions that should be implemented to minimize mental health consequences of this pandemic, including a whole-of-society approach. The organization of mental health services for the (immediate) future would ensure widespread availability of emergency mental health, psychological support, and support recovery from COVID-19 [23].

Though there are few large-scale studies, there is a growing number of observational studies from some affected countries that indicate an increase of mental health problems during the acute phase of the pandemic [24,25]. The largest study to date used an online questionnaire publicly accessible nationwide in China, and reported that almost 35% of the respondents experienced psychological distress during the first weeks of the pandemic [26]. Existing evidence from the 2003 outbreak of severe acute respiratory syndrome (SARS) indicates that factors such as physical isolation and distance from loved ones and peers, fear of becoming infected themselves or their relatives, risk of losing their income, and uncertainty about the future, contributed to the upsurge of a wide range of anxious and depressive symptoms among the population [27]. There is a need for more representative and population-based studies about the effect of the specific consequences of confinement (such as social restriction, changes in the job situation, economic distress, and physical activity limitations), on the affective health of the population during the COVID-19 outbreak.

We aimed to assess the relationship between the consequences of the confinement due to the COVID-19 pandemic on the physical and mental health status, on the dietary pattern, on people's daily activities, including their job, social interactions, physical activities, and worries about being infected and the risk of possible depressive episode and depressive symptomatology in the general population aged 18 years or over.

#### 2. Methods

#### 2.1. Subjects

The subjects came from the *Girona Healthy Region Study*, which is an ongoing population-based observational study to identify healthy lifestyle determinants in the general population aged 18 years or over living in the province of Girona (Catalonia). Participants were selected by a stratified random sampling procedure according to the population structure. The inclusion criteria included age equal to 18 years or above, and signature of the informed consent. Subjects with terminal illness, cognitive impairment or dementia, intellectual disability, or institutionalized were not included. The fieldwork of the *Girona Healthy Region* study started on February 22, 2019 and was temporally interrupted on January 30, 2020. Up to such date of fieldwork interruption we included 930 participants, 847 of whom agreed to be contacted in the future for further health examinations.

After the state of alarm implemented by the Spanish government on March 15, 2020, the *Girona Healthy Region* study investigators agreed to contact the study participants by telephone to examine the consequences of the population movement restrictions and confinement on health. A specific study protocol for the new objective was developed and approved by the Ethics Committee of the IDIAP Jordi Gol (ref. 20/063-PCV).

#### 2.2. Questionnaires

The telephone-based questionnaire of COVID-19 confinement consequences comprised questions related to current work situation, expected economic difficulties, consequences on physical and mental health, perception of changes in dietary pattern, and sport practice and social contact frequency changes. The specific questions and the response options are reported in Table 1. To assess depressive symptomatology we used the Patient Health Questionnaire-9 (PHQ-9) [28]. The PHQ-9 is a common questionnaire used as depression screening tool in primary care and other medical settings with a cutoff  $\geq 10$ , which has a sensitivity and specificity of 0.88 and 0.85, respectively, to detect a major depressive episode [29]. The PHQ-9 includes nine questions to quantify the frequency over the last two weeks of nine symptoms derived from diagnostic criteria for a major depressive episode of the Diagnostic and Statistical Manual of Mental Disorders (DSM-IV) [30]. The PHQ-9 score can range between 0 and 27, higher scores indicate higher severity. The PHQ-9 has a two-factor item structure including an affective and a somatic factor [31]. The affective factor includes the items "little interest or pleasure in doing things", "feeling down, depressed or hopeless", "feeling tired or having little energy", "feeling bad about yourself" and "thoughts of being better off dead"; and the somatic factor includes the items "trouble falling asleep", "poor appetite or overeating", "trouble concentrating on things" and "moving or speaking slowly".

#### Table 1

The COVID-19 confinement telephone-based questions.	
---	--

1. Has this situation of confinement affected in any way your employm	ent
situation?	

- a) No, my working conditions are the same as before; b) No, I am now working from home; c) No, I'm currently not working due to the lockdown of my company, but I'm still employed; d) Yes, my company has temporarily closed, and I am temporarily laid off; e) Yes, my company has closed, and I have been laid off; f) No, I did not work before confinement; g) No, I'm retired
- 2. To what extent do you think that this health crisis will affect your home income in the future?
- a) Not at all; b) Somewhat; c) Considerably; d) A lot
- 3. With regard to your physical health, you would say that during the confinement:
  - a) It grew worse; b) It did not change; c) It improved
- 4. With regard to your mental health status, you would say that during the confinement:
- a) It grew worse; b) It did not change; c) It improved
- **5.** With regard to your daily diet, you would say that during the confinement: a) It grew worse; b) It did not change; c) It improved
- 6. Have you been able to practice sport during the confinement? a) Less than usual; b) As usual; c) More than usual
- 7. Have you been able to maintain your social relationships through the phone or video calls during the confinement?
- a) Less than usual; b) As usual; c) More than usual
- 8. How worried are you about being infected by coronavirus? a) Not worried; b) Neutral; c) Worried
- 9. How worried are you that a member of your family may be infected by coronavirus?
- a) Not worried; b) Neutral; c) Worried

## 2.3. Local circumstances of the COVID-19 pandemic and data collection procedure

The state of alarm in Spain was active between March 15 and June 19, 2020, and the data collection was performed between April 8 and May 4, 2020. Under the state of alarm the restrictions included the suspension of all academic activities and Spanish citizens were obliged to stay at home except to purchase food and medicines, to go to work, or to attend emergencies. Moreover, an extraordinary Council of Ministers of the Spanish Government approved a more restrictive lockdown period that included the temporary closure of all the non-essential activities and businesses between March 29 and April 9, and established a recoverable paid leave for affected workers.

At the beginning of the fieldwork there were 149,690 confirmed cases of COVID-19 and an increase of 6180 cases from the previous day. In such date there were 16,720 confirmed deaths, and an increase of 642 deaths from the previous day. At the end of the fieldwork there were 221,025 confirmed cases of COVID-19 and an increase of 884 cases from the previous day. In such date there were 25,740 confirmed deaths, and an increase of 177 deaths from the previous day.

The work team of four nurses that performed the fieldwork of the *Gi*rona Healthy Region Study and two junior researchers received training on administration of the telephone-based questionnaire, including a virtual briefing session to harmonize the questionnaire administration procedures. The first part of the telephone conversation included a brief presentation of the survey objectives and of the statement on data protection. After verbal acceptance to participate by the subjects, the interviewers read aloud each question and the response options. Candidates were classified as not-located if they did not respond to the telephone calls in five occasions performed in different day-time frames during the study fieldwork period.

#### 2.4. Statistical analysis

A descriptive analysis of the study variables was carried out using absolute and relative frequencies for qualitative variables, and central tendency and dispersion measures for quantitative variables. A bivariate analysis was performed to assess differences between participants' characteristics below and above the PHQ-9 cutoff score using the Student's *t*-test or the Chi-square test.

The following multivariate analyses were performed to quantify the association between the consequences of the confinement and the risk of depressive episode or depressive symptomatology. First, a multivariate logistic regression analysis was adjusted setting the score of the PHQ-9 as dependent variable (depressive episode vs. no-depression defined by the cutoff) and variables on side effects of the confinement as independent variables. Further, three multivariate linear regression analyses were adjusted to explore the dimensionality of depressive symptomatology using the global PHQ-9 score and the affective and somatic factors as dependent variables. For each linear regression model adjusted, we assessed homoscedasticity, normal distribution of residuals, absence of multicollinearity, and absence of extreme values. Homoscedasticity was determined with the Levene's test of variance homogeneity for the residuals of the predicted score for the stratified regression model according to the grouping by quartiles of the predicted score. The normal distribution of the residuals was determined by visual inspection of the histogram. The presence of multicollinearity was evaluated with the Variance Inflation Factors (VIFs) which must not be above 10 [32]. Cook's distance was calculated to identify possible influential cases defined as values equal to or above 1 [33].

Results are expressed as absolute numbers and percentages, means, standard deviations, standard errors, odd ratios, standardized regression coefficients, and 95% confidence intervals (CI). All statistical analyses were conducted using STATA 12 SE (STATA Corp. College Station, TX, USA), and an alpha level for statistical significance of 0.05 (two-tailed) was employed.

#### 3. Results

#### 3.1. Sample description

The sample consisted of 692 participants that agreed to respond the telephone-based questionnaire and represented 90.4% of the contacted candidates. Fig. 1 shows the flow chart of the enrollment. Their mean age was 50.2 years (SD = 16.3; range = 18.9–90.9), 54.8% were women, and the mean number of days confined at home since the restrictive lockdown period was 35.1 days (SD = 10.9; range = 1–62). There were no differences by age or gender between participants and persons who refused (50.2 ± 16.3 vs. 48.1 ± 18.1, *p* = 0.313; and 54.8% vs. 60.0% of women, *p* = 0.402). Candidates who were not located were slightly younger than study participants (50.2 ± 16.3 vs. 46.1 ± 17.0, *p* = 0.032), and had a similar gender distribution (54.8% vs. 56.1% of women, *p* = 0.819).

Regarding the work situation of the subjects during confinement, 21.4% (95% CI = 18.3–24.6) were working, 18.0% (95% CI =

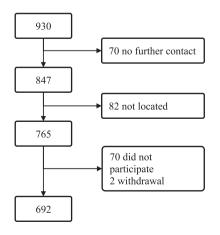


Fig. 1. Study participation flow-chart.

15.2-21.1) were working from home, 6.1% (95% CI = 4.4-8.2) were on a temporary lockdown, 12.8% (95% CI = 10.3–15.4) were temporarily laid off, 3.1% (95% CI = 1.9–4.6) had a definite laid off, 13.5% (95% CI = 11.0–16.2) did not work before the confinement, 24.1% (95% CI =20.8–27.4) were retired, and 7 subjects (1.0%) were on sick leave or on maternity/paternity leave. The last group was not included in the further multivariate analyses due to its low sample size. Of all participants, 12.2% (95% CI = 9.8–14.8) expected that the COVID-19 outbreak would affect their household economy a lot, 23.3% (95% CI = 20.1-26.5) expected a considerable effect, 33.3% (95% CI = 29.7–36.9) expected to be somewhat affected, and 31.2% (95% CI = 27.8–34.8) did not consider the health crisis a threat for their economic situation in the future. With regard to the effect of confinement on their health status and their lifestyle, 38.4% (95% CI = 34.7-42.1) indicated that the current situation had worsened their physical health, 31.2% (95% CI = 27.8–34.9) their mental health, and 19.4% (95% CI = 16.5-22.5) their daily diet. Moreover, 60.9% (95% CI = 57.1-64.5) of individuals stated that they practiced sport less frequently, and 13.7% (95% CI = 11.2-16.4) had less social contact. Finally, 21.8% (95% CI = 18.7-25.0) of participants expressed worries about the risk of being infected, and 51.8%, (95% CI = 48.0–55.6) about their relatives' risk. The mean score of the PHO-9 was 4.1 (SD = 4.4; range = 0-24), and the prevalence of subjects with a score above the cutoff for suspected depression was 12.7% (95% CI = 10.3-15.4), 10.1% (955 CI = 7.0-14.1) among men and 15.2% (95% CI = 11.7-19.2) among women. Table 2 shows the work situation and the effect of confinement on health and lifestyle stratified by PHQ-9 cutoff score.

#### 3.2. Variables associated with depressive episode

Results of the binary multivariate logistic regression analysis showed that work situation, expected future economic consequences,

#### Table 2

Characteristics of study participants regarding confinement consequences according to the PHQ-9 score.

	PHQ-9 score < 10 ( <i>n</i> = 604)	PHQ-9 score $\ge 10$ (n = 88)	p value
Female, n (%)	322 (53.2)	58 (64.4)	0.046
Age groups, n (%)			< 0.001
18–24	40 (71.4)	16 (28.6)	
25-44	200 (89.7)	23 (10.3)	
45-64	235 (85.1)	41 (14.9)	
65+	129 (92.9)	10 (7.1)	
Job situation, n (%) <sup>a</sup>			< 0.001
Working	142 (97.2)	4 (2.8)	
Working from home	110 (89.4)	13 (10.6)	
Lockdown	38 (90.5)	4 (9.5)	
Temporarily laid off	71 (81.6)	16 (18.4)	
Laid off	15 (71.4)	6 (28.6)	
Not working	64 (69.6)	28 (30.4)	
Retired	151 (92.6)	13 (7.4)	
Other	5 (71.4)	2 (28.6)	
Future economic consequences, n (%) <sup>b</sup>			< 0.001
Not at all	204 (94.9)	11 (5.1)	
Somewhat	208 (90.8)	21 (9.2)	
Considerably	131 (81.8)	29 (18.2)	
A lot	59 (71.1)	25 (28.9)	
Worsening physical health, n (%)	215 (35.6)	50 (58.1)	< 0.001
Worsening mental health, n (%)	160 (26.4)	56 (65.1)	< 0.001
Worsening dietary pattern, n (%)	101 (16.7)	33 (38.4)	< 0.001
Diminished sport practice, n (%)	362 (59.8)	58 (68.2)	0.137
Diminished social activities, n (%)	81 (13.5)	13 (15.3)	0.644
Infection worries, n (%)	115 (19.0)	36 (40.4)	< 0.001
Relatives' infection worries, n (%)	292 (48.3)	67 (76.1)	< 0.001

<sup>a</sup> 10 missing values.

<sup>b</sup> 4 missing values.

perception of worsening mental health and dietary pattern, and being worried about a relative's potential infection were variables related to an increased risk of clinically significant depressive episode (Table 3).

#### 3.3. Variables associated with depressive symptomatology

All the requirements to apply multivariate linear regression analyses were met on the direct and derived scores of the PHO-9. The Levene's test for the residuals of each quartile PHO-9scores did not reject the assumption of homogeneity of the variances. The largest mean VIF value was 1.97. No extreme values were observed, as the highest Cook's distance was 0.151. The coefficient of determination was 0.35 for the PHQ-9 total score, 0.27 for the PHQ-9 affective factor score, and 0.32 for the somatic PHQ-9 factor score. Although there were common significant variables among the three models (not working, future economic consequences, worsening of physical and mental health, worsening of dietary pattern, and personal and relatives' infection worries), there were also specific significant variables for the affective (days of confinement) and the somatic (aged 65 and over, temporarily laid off, laid off, retired, diminished sports practices) factors of the PHQ-9. Table 4 reports the regression coefficients and their related standard errors for each model.

#### 4. Discussion

#### 4.1. Major findings

To our knowledge, this is the first study that has used a population-based sample to examine the relationship between the changes in lifestyle resulting from confinement due to COVID-19 and the risk of depressive episode or depressive symptomatology in general population aged 18 years and over. Our results indicate that the confinement has produced important negative consequences on the person's lifestyles. The strict measures adopted to control the COVID-19 spread have modified the work situation in 65.2% of the subjects that were working before the outbreak. Furthermore, a large proportion of the subjects expected economic

Table 3

Binomial multivariate logistic regression model for PHQ-9 ≥ 10 points.

	Odds ratio	95% Confidence interval	p value
Women	1.57	0.85-2.89	0.141
Age groups			
18-24	reference	_	-
25-44	0.32	0.12-0.86	0.025
45-64	0.63	0.25-1.60	0.338
65+	0.43	0.08-2.14	0.307
Job situation			
Working	reference	_	-
Working from home	4.40	1.15-16.87	0.030
Lockdown	2.91	0.56-15.10	0.204
Temporarily laid off	5.21	1.34-20.18	0.017
Laid off	6.08	1.14-32.37	0.034
Not working	10.16	2.68-38.38	0.001
Retired	3.45	0.65-18.14	0.143
Future economic consequences			
Not at all	reference	_	-
Somewhat	1.11	0.47-2.60	0.804
Considerably	1.93	0.82-4.54	0.128
A lot	2.94	1.11-7.76	0.029
Worsening physical health	1.71	0.92-3.18	0.088
Worsening mental health	2.82	1.58-5.02	< 0.001
Worsening dietary pattern	2.44	1.33-4.47	0.004
Diminished sports practices	1.43	0.76-2.67	0.261
Diminished social activities	1.06	0.50-2.26	0.871
Infection worries	1.49	0.76-2.92	0.244
Relatives' infection worries	2.27	1.15-4.47	0.018
Days of confinement	1.01	0.98-1.04	0.415

#### Table 4

Multivariate linear regression models for PHQ-9 scores (total and factors scores) [Coef. (Std. Err.)]

	PHQ-9 total score	PHQ-9 affective score	PHQ-9 somatic score
Women	0.811 (0.29) *	0.068 (0.16)	0.743 (0.17) **
Age groups			
18-24	reference	reference	reference
25-44	-1.23 (0.60) *	-0.64 (0.34)	-0.58 (0.36)
45-64	-0.65(0.59)	-0.18 (0.33)	-0.46(0.35)
65+	-1.84 (0.86) *	-0.56 (0.48)	-1.28 (0.51) *
Job situation			
Working	reference	reference	reference
Working from home	0.47 (0.46)	0.45 (0.25)	0.01 (0.27)
Lockdown	0.43 (0.65)	0.18 (0.36)	0.24 (0.38)
Temporarily laid off	0.77 (0.51)	0.13 (0.28)	0.64 (0.30) *
Laid off	1.76 (0.89) *	0.67 (0.50)	1.08 (0.53) *
Not working	2.76 (0.54) **	1.39 (0.30) **	1.37 (0.32) **
Retired	1.24 (0.67)	0.41 (0.37)	0.83 (0.39) *
Future economic consequences			
Not at all	reference	reference	reference
Somewhat	0.52 (0.36)	0.15 (0.20)	0.37 (0.21)
Considerably	0.83 (0.41) *	0.24 (0.23)	0.58 (0.23) *
A lot	1.97 (0.53) **	0.90 (0.29) **	1.06 (0.31) **
Worsening physical health	0.79 (0.32) *	0.39 (0.18) *	0.39 (0-19) *
Worsening mental health	2.08 (0.33) **	1.23 (0.18) **	0.84 (0.19) **
Worsening dietary pattern	2.07 (0.36) **	0.80 (0.20) **	1.26 (0.21) **
Diminished sports practices	0.36 (0.30)	-0.17 (0.17)	0.54 (0.18) **
Diminished social activities	-0.25 (0.41)	-0.08 (0.23)	-0.17 (0.24)
Infection worries	1.10 (0.39) *	0.54 (0.22) *	0.55 (0.23) *
Relatives' infection worries	1.22 (0.32) **	0.58 (0.18) **	0.54 (0.19) **
Days of confinement	0.03 (0.01)	0.02 (0.01) *	0.01 (0.01)

<sup>\*</sup> *p* value <0.05.

\*\* *p* value <0.005.

distress for their households in the future due to the COVID-19 health crisis. Three out of ten experienced worsening of their physical and mental health, and more than a half reduced the frequency of sport practice and were worried about being infected, either themselves or their relatives. Most of these negative consequences of confinement were more frequent in persons with a PHQ-9 score above the cutoff for a depressive disorder. Unemployment during confinement or negative changes of the work situation, including working from home, or temporary or definite laid off were among the most important predictors of depressive episode or increase of depressive symptomatology. In addition, expecting economic distress for the household was also independently associated with depressive symptoms. These results illustrate the negative effects that the measures addressed to mitigate the COVID-19 pandemic may produce in the most vulnerable, especially those in vulnerable workplaces [34].

#### 4.2. Comparison with other studies

Our findings indicate that the prevalence of symptoms suggestive of depressive episode in the general population aged 18 years or over during confinement ranged between 10.3% and 15.4%, which is slightly below recent estimates in Spain and in other countries, which have reported estimates of around 20% during the pandemic. However, recent published studies that examined the mental health consequences of the COVID-19 outbreak have used other sampling methodologies, including snowball sampling techniques or pre-existing web-based databases [26,35-39]. These studies used convenience samples with an over-representation of women, younger and more educated participants, and underrepresentation of elderly groups. Moreover, data collection procedures were based on online questionnaires and thus duplicates during fieldwork cannot be ruled out. Comparison of the point-prevalence estimated in our study with the results from the European Health Interview Survey in Spain (2014-2015), which used the PHQ-8 to assess depressive episode, shows that the prevalence of depressive episode during the COVID-19 confinement has increased by 7.3% in women and 6% in men [40].

Regarding the consequences of the confinement related to depressive episode or to the increase of depressive symptoms, our findings indicate that variables related to finances, including work changes or expected financial distress showed the strongest association. Previous studies on the consequences of the containment measures adopted during the SARS and Ebola outbreak also identified an important relationship of financial worries with symptoms of psychological disorders [41,42]. A recent study conducted in Saudi Arabia during the early stage of the COVID-19 outbreak found an association of the low family monthly income and depressive symptomatology [43]. We also found a linear association of an adverse work situation with the somatic symptoms of depression severity. Self-reporting of worsening physical and mental health and a worse dietary pattern during confinement were also related with depressive symptomatology. However, the direction of the association between depressive symptoms and self-reporting of worsening physical and mental health and dietary pattern is indeed challenging to ascertain due to the cross-sectional design of our study. Surprisingly, the decrease of social contact was low and was not related to depressive symptomatology. In fact, 58.8% of participants reported an increase of social contact during confinement through the use of phone or video calls. This finding is consistent with previous results from a study about mental health and guality of life in Hong Kong residents during the SARS outbreak in which the authors reported increased social and family support [44]. Emotional symptomatology of depression was related to the number of days of confinement since the restrictive lockdown period in our study. This is in line with previous results indicating that the number of days or an extension of a quarantine, no matter how small, is likely to exacerbate any sense of frustration or demoralization, which in turn may increase current depressive symptomatology or symptoms of post-traumatic stress disorder in the future [45,46]. Likewise, we observed that the somatic symptomatology of depression was associated with the decrease in the frequency of sport practice caused by the confinement situation. These results are also biologically plausible, because sedentarism and lack of exercise have been related to depression. In a revision, 66 out of 76 cohort studies found that physical inactivity increased the risk of depression [47]. Worries about the family members' risk of contracting COVID-19 increased the depressive symptomatology. A recent study in China found that 75% of respondents were either somewhat or very worried about infection of other family members, and this concern was related with a measure of stress [37].

#### 4.3. Strengths and limitations

This study has three relevant strengths to take into account. First, to the best of our knowledge, this is one of the first epidemiological studies to assess the impact on the affective health of the movement restriction and social distancing measures adopted to control the COVID-19 pandemic. The population-based sampling frame and the achieved high participation rate prevent a selection bias and provide valid external generalization of the results. Second, the fieldwork was conducted during the state of alarm in Spain, which is particularly important because this prevents a recall bias of the participants about their situation including their physical and mental health status during the confinement period. Third, data was collected by trained personnel, diminishing the risk of information bias. However, this study has limitations that should be noted when interpreting the main findings. First, it is an observational and cross-sectional study, which precludes causal inferences among the variables analyzed. Second, we did not include questions on socioeconomic and educational level in the telephone-based interview, which are factors that could have influenced the results. Moreover, we did not include information related to the health characteristics, such as chronic medical illness or previous mental health disorders, nor information regarding the COVID-19 infection history of the participants. Third, it should be noted that depressive episode was assessed through the PHQ-9, which is a screening tool, instead of using a validated standardized interview such as the Structured Clinical Interview for DSM-5 [48].

#### 4.4. Conclusion

The risk factors for a possible depressive episode during confinement included negative changes in the work situation, including working at home and being temporarily or permanently laid off, unemployment before the confinement, expecting economic difficulties in the future, perceived worsening of mental health and of the dietary pattern, and concern for the family members' infection risk. In addition, perceived worsening of physical health, reduction of the frequency of sport practice, worries about becoming infected, and number of days of confinement were variables that contributed to increase the risk of depressive symptomatology. Our findings suggest that financial support for workers and other measures addressed to keep working positions may help to prevent mental health inequalities in the most vulnerable people. A recent study suggest that prevention measures including the frequent practice of hand hygiene, wearing face masks and organizational measures addressed to improve the workplace hygiene were associated with less psychiatric symptoms in employees [15]. Further studies are needed to track the course of depressive symptomatology experienced during the control of the COVID-19 pandemic to understand better the negative impact of outbreaks of infectious diseases on people's mental health.

#### Funding

The Girona Healthy Region Study is funded by the Girona, Health LivingLab operation, which is granted by the Projectes d'Especialització i Competitivitat Territorial (PECT) of the RIS3Cat and the Operative Programme of the European Regional Development Fund of Catalonia 2014–2020. The funding source was not involved in analysis, interpretation of data, or in writing the manuscript.

## The Girona Healthy Region Study Group consists of the following investigators

Xavier Aldeguer Manté, Department of Gastroenterology, Dr. Josep Trueta University Hospital, Girona, Spain; Judit Bassols Casedevall, Pediatrics Research Group, Girona Biomedical Research Institute, Girona, Spain; Jordi Barretina Ginesta, Girona Biomedical Research Institute, Girona, Spain; Ramon Brugada Terradellas, Department of Cardiology, Dr. Josep Trueta University Hospital, Girona, Spain; Laia Calvó Perxas, Technical Office, Institut d'Assistència Sanitaria, Girona, Spain; Jordi Cid Colom, Mental Health Network, Institut d'Assistència Sanitaria, Girona, Spain; José Manuel Fernández Real, Department of Diabetes, Endocrinology and Nutrition, Dr. Josep Trueta University Hospital, Girona, Spain; Jaume Heredia Quicios, Hospital d'Olot, Girona, Spain; Abel López Bermejo, Department of Pediatrics, Dr. Josep Trueta University Hospital, Girona, Spain; Rafael Marcos Gragera, Epidemiology Unit and Girona Cancer Registry, Catalan Institute of Oncology, Girona, Spain; Ana Molina del Rio, Primary Care, Institut Català de la Salut, Girona, Spain; José Maria Moreno Navarrete, Department of Diabetes, Endocrinology and Nutrition, Dr. Josep Trueta University Hospital, Girona, Spain; Josep Lluís Nicolau, Primary Care, Institut Català de la Salut, Girona, Spain; Ramon Orriols Martinez, Department of Pneumology, Dr. Josep Trueta University Hospital, Girona, Spain; Ana Prada Compta, Primary Care, Institut Català de la Salut, Girona, Spain; Salvador Pedraza Gutierrez, Department of Radiology (IDI), Dr. Josep Trueta University Hospital, Girona, Spain; Josep Puig Alcántara, Department of Radiology (IDI), Dr. Josep Trueta University Hospital, Girona, Spain; Lluís Ramió Torrentà, Department of Neurology, Dr. Josep Trueta University Hospital, Girona, Spain; Glòria Reig García, Primary Care, Institut d'Assistència Sanitària, Girona, Spain; Joaquin Serena, Department of Neurology, Dr. Josep Trueta University Hospital, Girona, Spain; Montse Vendrell Relat, Department of Pneumology, Dr. Josep Trueta University Hospital, Girona, Spain; Joan C Vilanova, Department of Radiology (IDI), Dr. Josep Trueta University Hospital, Girona, Spain.

#### **Declaration of Competing Interest**

All authors declare that they have no competing interest.

#### Acknowledgments

We thank all the participants of the Girona Healthy Region Study for their disposition to collaborate with this specific research during the COVID-19 pandemic lockdown. We also thank Esther Cáceres, Lluïsa Piña, Martina Sidera and Ana Suárez for their commitment with the data collection and for their efforts adapting the telephone calls to the availability of the study participants.

#### References

- Lu R, Zhao X, Li J, Niu P, Yang B, Wu H, et al. Genomic characterisation and epidemiology of 2019 novel coronavirus: implications for virus origins and receptor binding. Lancet. 2020;395:565–74. https://doi.org/10.1016/S0140-6736(20)30251-8.
- [2] Zhu N, Zhang D, Wang W, Li X, Yang B, Song J, et al. A novel coronavirus from patients with pneumonia in China, 2019. N Engl J Med. 2020;382:727–33. https:// doi.org/10.1056/NEJMoa2001017.
- [3] WHO Emergency Committee. Statement on the second meeting of the International Health Regulations (2005). Emergency Committee Regarding the Outbreak of Novel Coronavirus (COVID-19). Geneva: WHO; 2020. p. 1–6.
- World Health Organization W. WHO Director-General's opening remarks at the media briefing on COVID-19 - 11. WHO Dir Gen Speeches 2020; March 2020.
  https://www.who.int/dg/speeches/detail/who-director-general-s-openingremarks-at-the-media-briefing-on-covid-19–11-march-2020. [Accessed 23 April 2020].
- [5] Wang C, Chudzicka-Czupała A, Grabowski D, Pan R, Adamus K, Wan X, et al. The association between physical and mental health and face mask use during the COVID-19 pandemic: a comparison of two countries with different views and practices. Front Psych. 2020;11. https://doi.org/10.3389/fpsyt.2020.569981.
- [6] Nussbaumer-Streit B, Mayr V, Dobrescu AI, Chapman A, Persad E, Klerings I, et al. Quarantine alone or in combination with other public health measures to control COVID-19: a rapid review. Cochrane Database Syst Rev. 2020;4:CD013574. https:// doi.org/10.1002/14651858.CD013574.
- [7] Sandford A. Coronavirus: half of humanity now on lockdown as 90 countries call for confinement. Euronews. 2020https://www.euronews.com/2020/04/02/coronavirusin-europe-spain-s-death-toll-hits-10-000-after-record-950-new-deaths-in-24-hou. [Accessed 23 April 2020].
- [8] Hellewell J, Abbott S, Gimma A, Bosse NI, Jarvis CI, Russell TW, et al. Feasibility of controlling COVID-19 outbreaks by isolation of cases and contacts. Lancet Glob Heal. 2020;8:e488–96. https://doi.org/10.1016/S2214-109X(20)30074-7.
- [9] Sjödin H, Wilder-Smith A, Osman S, Farooq Z, Rocklöv J. Only strict quarantine measures can curb the coronavirus disease (COVID-19) outbreak in Italy, 2020. Eurosurveillance. 2020;25. https://doi.org/10.2807/1560-7917.ES.2020.25.13. 2000280.
- [10] Saez M, Tobias A, Varga D, Barceló MA. Effectiveness of the measures to flatten the epidemic curve of COVID-19. The case of Spain. Sci Total Environ. 2020;727: 138761. https://doi.org/10.1016/j.scitotenv.2020.138761.
- [11] Matrajt L, Leung T. Evaluating the effectiveness of social distancing interventions to delay or flatten the epidemic curve of coronavirus disease. Emerg Infect Dis. 2020; 26. https://doi.org/10.3201/eid2608.201093.
- [12] Wang C, Pan R, Wan X, Tan Y, Xu L, McIntyre RS, et al. A longitudinal study on the mental health of general population during the COVID-19 epidemic in China. Brain Behav Immun. 2020. https://doi.org/10.1016/j.bbi.2020.04.028.
- [13] Le XTT, Dang AK, Toweh J, Nguyen QN, Le HT, Do TTT, et al. Evaluating the psychological impacts related to COVID-19 of Vietnamese people under the First Nationwide partial lockdown in Vietnam. Front Psych. 2020;11. https://doi.org/10.3389/ fpsyt.2020.00824.
- [14] Tee ML, Tee CA, Anlacan JP, Aligam KJG, Reyes PWC, Kuruchittham V, et al. Psychological impact of COVID-19 pandemic in the Philippines. J Affect Disord. 2020;277: 379–91. https://doi.org/10.1016/j.jad.2020.08.043.
- [15] Tan W, Hao F, McIntyre RS, Jiang L, Jiang X, Zhang L, et al. Is returning to work during the COVID-19 pandemic stressful? A study on immediate mental health status and psychoneuroimmunity prevention measures of Chinese workforce. Brain Behav Immun. 2020. https://doi.org/10.1016/j.bbi.2020.04.055.
- [16] Organization For Economic Co-operation and Development O. Evaluating the initial impact of COVID-19 containment measures on economic activity. Tacklign Coronavirus (COVID-19), 5. ; 2020.

- [17] Greenberg N, Docherty M, Gnanapragasam S, Wessely S. Managing mental health challenges faced by healthcare workers during covid-19 pandemic. BMJ. 2020;368. https://doi.org/10.1136/bmj.m1211.
- [18] Huang Y, Zhao N. Mental health burden for the public affected by the COVID-19 outbreak in China: who will be the high-risk group? Psychol Health Med. 2020:1–12. https://doi.org/10.1080/13548506.2020.1754438.
- [19] Tian F, Li H, Tian S, Yang J, Shao J, Tian C. Psychological symptoms of ordinary Chinese citizens based on SCL-90 during the level I emergency response to COVID-19. Psychiatry Res. 2020;288:112992. https://doi.org/10.1016/i.psychres.2020.112992.
- [20] Bojdani E, Rajagopalan A, Chen A, Gearin P, Olcott W, Shankar V, et al. COVID-19 pandemic: impact on psychiatric care in the United States. Psychiatry Res. 2020; 289:113069. https://doi.org/10.1016/j.psychres.2020.113069.
- [21] Chew NWS, Lee GKH, Tan BYQ, Jing M, Goh Y, Ngiam NJH, et al. A multinational, multicentre study on the psychological outcomes and associated physical symptoms amongst healthcare workers during COVID-19 outbreak. Brain Behav Immun. 2020. https://doi.org/10.1016/j.bbi.2020.04.049.
- [22] Tan BYQ, Chew NWS, Lee GKH, Jing M, Goh Y, Yeo LLL, et al. Psychological Impact of the COVID-19 Pandemic on Health Care Workers in Singapore. Ann Intern Med. 2020;173:317–20. https://doi.org/10.7326/M20-1083.
- [23] United Nations. COVID-19 and the need for action on mental health (policy brief 05–13); 2020.
- [24] Tran BX, Ha GH, Nguyen LH, Vu GT, Hoang MT, Le HT, et al. Studies of novel coronavirus disease 19 (Covid-19) pandemic: a global analysis of literature. Int J Environ Res Public Health. 2020;17:1–20. https://doi.org/10.3390/ijerph17114095.
- [25] Xiong J, Lipsitz O, Nasri F, Lui LMW, Gill H, Phan L, et al. Impact of COVID-19 pandemic on mental health in the general population: a systematic review. J Affect Disord. 2020;277:55–64. https://doi.org/10.1016/j.jad.2020.08.001.
- [26] Qiu J, Shen B, Zhao M, Wang Z, Xie B, Xu Y. A nationwide survey of psychological distress among Chinese people in the COVID-19 epidemic: implications and policy recommendations. Gen Psychiatry. 2020;33. https://doi.org/10.1136/gpsych-2020-100213.
- [27] Brooks SK, Webster RK, Smith LE, Woodland L, Wessely S, Greenberg N, et al. The psychological impact of quarantine and how to reduce it: rapid review of the evidence. Lancet. 2020;395:912–20. https://doi.org/10.1016/S0140-6736(20)30460-8.
- [28] Kroenke K, Spitzer RL, Williams JBW. The PHQ-9: validity of a brief depression severity measure. J Gen Intern Med. 2001;16:606–13. https://doi.org/10.1046/j.1525-1497.2001.016009606.x.
- [29] Levis B, Benedetti A, Thombs BD. Accuracy of Patient Health Questionnaire-9 (PHQ-9) for screening to detect major depression: individual participant data metaanalysis. BMJ. 2019;365. https://doi.org/10.1136/bmj.11476.
- [30] American Psychiatric Association. Diagnostic and Statistical Manual of Mental Disorders. 4th ed.. Washington DC: American Psychiatric Association; 2000 4th ed., text rev.
- [31] Guo B, Kaylor-Hughes C, Garland A, Nixon N, Sweeney T, Simpson S, et al. Factor structure and longitudinal measurement invariance of PHQ-9 for specialist mental health care patients with persistent major depressive disorder: exploratory structural equation Modelling. J Affect Disord. 2017;219:1–8. https://doi.org/10.1016/j. jad.2017.05.020.
- [32] Belsley D, Kuh E, Welsch R. Regression Diagnostics: Influential Data and Sources of Collinearity. Wiley; 1980.
- [33] Cook RD, Weisberg S. Residuals and Influence in Regression. Chapman and Hall; 1982.

- [34] Douglas M, Katikireddi SV, Taulbut M, McKee M, McCartney G. Mitigating the wider health effects of covid-19 pandemic response. BMJ. 2020;369:m1557. https://doi. org/10.1136/bmj.m1557.
- [35] Ko N-Y, Lu W-H, Chen Y-L, Li D-J, Wang P-W, Hsu S-T, et al. COVID-19-related information sources and psychological well-being: an online survey study in Taiwan. Brain Behav Immun. 2020. https://doi.org/10.1016/j.bbi.2020.05.019.
- [36] González-Sanguino C, Ausín B, ÁngelCastellanos M, Saiz J, López-Gómez A, Ugidos C, et al. Mental health consequences during the initial stage of the 2020 coronavirus pandemic (COVID-19) in Spain. Brain Behav Immun. 2020. https://doi.org/10. 1016/j.bbi.2020.05.040.
- [37] Wang C, Pan R, Wan X, Tan Y, Xu L, Ho CS, et al. Immediate psychological responses and associated factors during the initial stage of the 2019 coronavirus disease (COVID-19) epidemic among the general population in China. Int J Environ Res Public Health. 2020;17:1729. https://doi.org/10.3390/ijerph17051729.
- [38] Cao W, Fang Z, Hou G, Han M, Xu X, Dong J, et al. The psychological impact of the COVID-19 epidemic on college students in China. Psychiatry Res. 2020;287: 112934. https://doi.org/10.1016/j.psychres.2020.112934.
- [39] Pappa S, Ntella V, Giannakas T, Giannakoulis VG, Papoutsi E, Katsaounou P. Prevalence of depression, anxiety, and insomnia among healthcare workers during the COVID-19 pandemic: a systematic review and meta-analysis. Brain Behav Immun. 2020. https://doi.org/10.1016/j.bbi.2020.05.026.
- [40] Arias-de la Torre J, Vilagut G, Martín V, Molina AJ, Alonso J. Prevalence of major depressive disorder and association with personal and socio-economic factors. Results for Spain of the European Health Interview Survey 2014–2015. J Affect Disord. 2018; 239:203–7. https://doi.org/10.1016/j.jad.2018.06.051.
- [41] Mihashi M, Otsubo Y, Yinjuan X, Nagatomi K, Hoshiko M, Ishitake T. Predictive factors of psychological disorder development during recovery following SARS outbreak. Health Psychol. 2009;28:91–100. https://doi.org/10.1037/a0013674.
- [42] Pellecchia U, Crestani R, Decroo T, Van den Bergh R, Al-Kourdi Y. Social consequences of Ebola containment measures in Liberia. PLoS One. 2015;10:e0143036. https://doi. org/10.1371/journal.pone.0143036.
- [43] Alkhamees AA, Alrashed SA, Alzunaydi AA, Almohimeed AS, Aljohani MS. The psychological impact of COVID-19 pandemic on the general population of Saudi Arabia. Compr Psychiatry. 2020;152192. https://doi.org/10.1016/j.comppsych.2020. 152192.
- [44] Lau JTF, Yang X, Tsui HY, Pang E, Wing YK. Positive mental health-related impacts of the SARS epidemic on the general public in Hong Kong and their associations with other negative impacts. J Infect. 2006;53:114–24. https://doi.org/10.1016/j.jinf. 2005.10.019.
- [45] Rona RJ, Fear NT, Hull L, Greenberg N, Earnshaw M, Hotopf M, et al. Mental health consequences of overstretch in the UK armed forces: First phase of a cohort study. Br Med J. 2007;335:603–7. https://doi.org/10.1136/bmj.39274.585752.BE.
- [46] Reynolds DL, Garay JR, Deamond SL, Moran MK, Gold W, Styra R. Understanding, compliance and psychological impact of the SARS quarantine experience. Epidemiol Infect. 2008;136:997–1007. https://doi.org/10.1017/S0950268807009156.
- [47] Booth FW, Roberts CK, Laye MJ. Lack of exercise is a major cause of chronic diseases. Compr Physiol. 2012;2:1143–211. https://doi.org/10.1002/cphy.c110025.
- [48] First MB, Williams JBW, Karg RS. Structured clinical interview for DSM-5, research version. Arlington, VA: American Psychiatric Association; 2015.