Substance Use During Imprisonment in Low- and Middle-Income Countries

Adrian P. Mundt, Gergő Baranyi, Caroline Gabrysch, and Seena Fazel*

*Correspondence to Seena Fazel, Department of Psychiatry, University of Oxford, Warneford Hospital, Oxford, OX2 7LB, United Kingdom (e-mail: fazel.pa@psych.ox.ac.uk).

Accepted for publication November 7, 2017.

Substance use disorders are among the most common health problems of people involved with the criminal justice system. Scaling up addiction services in prisons is a global public health and human rights challenge, especially in poorly resourced countries. We systematically reviewed the prevalence of substance use in prison populations in low- and middle-income countries. We searched for studies reporting prevalence rates of nicotine, alcohol, illicit drug, and injection drug use during imprisonment in unselected samples of imprisoned people in low- and middle-income countries. Data meta-analysis was conducted and sources of heterogeneity were examined by meta-regression. Prevalence of nicotine use during imprisonment ranged from 5% to 87%, with a random-effects pooled estimate of 56% (95% confidence interval (CI): 45, 66) with significant geographical heterogeneity. Alcohol use varied from 1% to 76% (pooled prevalence, 16%, 95% CI: 9, 25). Approximately one-quarter of people (25%; 95% CI: 17, 33; range, 0–78) used illicit drugs during imprisonment. The prevalence of injection drug use varied from 0% to 26% (pooled estimate, 1.6%, 95% CI: 0.8, 3.0). Lifetime substance use was investigated in secondary analyses. The high prevalence of smoking in prison suggests that policies regarding smoking need careful review. Furthermore, the findings underscore the importance of timely, scalable, and available treatments for alcohol and illegal drug use by people involved with the criminal justice system.

alcohol; illicit drugs; injection drug use; nicotine; prevalence; prison; substance use

Abbreviations: CI, confidence interval; LMIC, low- and middle-income country.

INTRODUCTION

Prison populations in low- and middle-income countries (LMICs) have been increasing over the past few decades (1). The increase has been especially pronounced in the Americas and in Oceania. Since the year 2000, prison populations increased by 60% in Oceania, by 80% in Central America, and by 145% in South America (1, 2). Little is known about major causes of morbidity in people involved with the criminal justice system in LMICs, and prison health services rely on evidence from high-income countries. In such settings, a major health problem is substance use disorders (3, 4). These disorders increase the risk of a range of adverse outcomes, including infectious diseases (5), other mental health problems (6), and death (7, 8), and of reoffending on release (9). Although there is high-quality evidence from the general population and prison populations (10) for treatment, there appear to be substantial unmet treatment needs in people involved with the criminal justice system (11). In Latin America, for example, only 1% to 20% of prisons have been reported to have specialized mental health services

(11). Bans and treatments in prisons may have continuing effects after release, in contrast to approaches only focusing on forced abstinence in the controlled prison environment (10, 12).

Imprisonment in LMICs is characterized by low budgets that permit providing only basic services, and by overcrowding and human rights violations (11, 13, 14). Human rights concerns have been raised particularly for people with substance use and other psychiatric disorders in prisons (15). In addition to the lack of basic care, there has been little mental health research in prison populations in LMICs (16); such research could assist in providing an evidence base from which to develop services. Based on limited research, it has been suggested that there is a higher prevalence of mental disorders in imprisoned LMIC populations (17); to our knowledge, however, substance use disorders have not been systematically reviewed. This study aims to present a systematic review and meta-analysis of substance use problems in imprisoned people of LMICs while they are in custody and, secondarily, to determine lifetime substance abuse rates.

METHODS

This systematic review followed the Meta-analysis of Observational Studies in Epidemiology guidelines (18) and data are reported according to the Preferred Reporting Items for Systematic Reviews and Meta-Analyses (19).

Search strategy

A systematic search of the literature was conducted covering the time from 1987, when the distinction between analytical classification of countries in low-, middle-, and high-income economies was introduced by the World Bank as a development indicator (www.worldbank.org), until March 2017. The search included 1) online databases (i.e., CAB Abstracts; Embase; Global Health; MEDLINE; PsycINFO; Applied Social Sciences Index and Abstracts; Criminal Justice Database; International Bibliography of the Social Sciences; PAIS Index; Social Services Abstracts; LILACS; and Scopus); 2) key journals (e.g., Addiction; Addictive Behaviors), 3) reference lists of identified papers and relevant systematic reviews; and 4) ProQuest Dissertations & Theses Global, Open Grey, and correspondence with authors. For the online database searches, we used a combined strategy of free-text strings and subject headings related to substance use, prison settings, and prevalence studies (detailed search terms and strings are shown in Web Appendix 1, available at https:// academic.oup.com/aje; the results for each online database are shown in Web Table 1, and those for the grey literature are listed in Web Table 2). Non-English articles were translated.

Inclusion and exclusion criteria

We identified studies in which prevalence rates were reported of substance use in the general prison population. The following inclusion criteria were applied: 1) Data were collected from unselected general prison populations; 2) the prevalence rates of the use of nicotine, alcohol, illicit drugs, cannabis, cocaine, opiates, and/or injection drugs were established with questionnaires or as part of a research interview; 3) the sampling was representative for the prison population or the population of a facility; and 4) the study was conducted in an LMIC at the time of data collection.

The following exclusion criteria were applied: 1) studies in which a particular age group was selected, such as adolescents or a particular offender type; 2) publications reporting data from the same samples as other publications (the most comprehensive publication was retained); 3) convenience sampling; 4) studies only reporting the prevalence of substance use, applying the disorder criteria (and not the prevalence of substance use without necessarily fulfilling disorder criteria); and 5) studies reporting data collected before 1987 (Web Figure 1).

Data extraction

Two reviewers (G.B., C.G.) independently extracted the data from the included studies. The following data were extracted: sex, mean age, year and country of data collection, sample size, nonresponse rate, type of substance use, and number of people with any specific type of substance use. The periods covered by the reported prevalence estimates were extracted and coded as during imprisonment (i.e., point prevalence, including ≤1 year) and before imprisonment (including 1 year before imprisonment up to lifetime). When data were missing or clarification was needed, authors of primary studies were contacted. We included people on remand (i.e., in jails, pretrial, and detainees) and sentenced individuals. If the prevalence of heroin use was reported in addition to the prevalence of other opiate use, rates were added to infer the overall prevalence of opiate use. If the prevalence of heroin use was reported as being part of the group of opiate use or vice versa, the higher rate was extracted as the overall prevalence of opiate use. For countries in Europe, Asia, and Africa that did not report opiate use but did report injection drug use, the latter was taken as a proxy for opiate use as well.

Statistical analysis

If publications reported prevalence estimates separately for men and women or for samples from different countries, they were included in the statistical analyses as different samples. As a consequence, the number of samples is higher than the number of studies. Studies in which less than 10% of participants were of 1 sex were considered representative for the other sex. Separate meta-analyses were conducted for the rates before and during imprisonment. To account for high heterogeneity between the samples, we used random-effects models to balance the weighting of studies for data syntheses (20). To allow comparison between random- and fixed-effects models, fixedeffects meta-analyses also were calculated. Wilson's method was used to calculate 95% confidence intervals for prevalence estimates (21). Heterogeneity among studies was estimated based on Cochran Q test and reported using the I^2 statistic and 95% confidence interval. $I^2 > 75\%$ indicated high heterogeneity (22).

Random-effects meta-regressions were conducted to assess the effects of prespecified sample characteristics on the prevalence of substance use. In additional secondary analyses, we included rates of substance use before imprisonment as variables in the regression analyses when assessing the heterogeneity of substance use during imprisonment. Ratios of pooled randomeffects prevalence estimates before and during imprisonment were calculated. Ratios (and 95% confidence intervals) of the prevalence in the prison population to the prevalence of the sex-matched general population were calculated for nicotine use because data from the general population were available for most countries. Statistical analyses were conducted with Stata, version 13 (StataCorp LP, College Station, Texas), using the commands metaprop for meta-analyses, metareg for metaregressions, and *metan* for the prevalence ratios.

RESULTS

In 83 studies (n = 94 samples), prevalence rates were reported for substance use by 89,667 individuals who were imprisoned in 32 LMICs within 6 regions as defined by the World Health Organization: Africa, Americas, Eastern Mediterranean, Europe, Southeast Asia, and Western Pacific (Web Figure 2).

Nicotine use

We identified 24 samples from 17 LMICs reporting prevalence data on nicotine use during imprisonment (23–43). The

prevalence of nicotine use during imprisonment ranged from 5% in Ethiopia to 87% in Lithuania. The heterogeneity among the studies was very high ($I^2 = 99\%$; P < 0.01). The prevalence was 56% (95% confidence interval (CI): 45, 66), according to pooled random-effects models, among people imprisoned in LMICs (Figure 1). Prevalence of nicotine use was higher in the Americas (58%; $\beta = 0.327$; P = 0.03) and in Europe

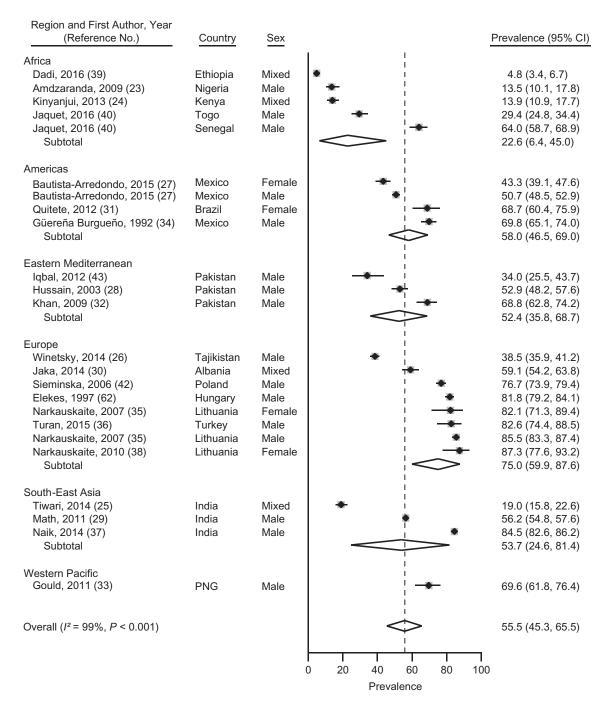


Figure 1. Prevalence and random-effects meta-analyses of nicotine use during imprisonment in low- and middle-income countries by regions as defined by the World Health Organization, 1987–2017. The dashed line indicates the overall pooled random-effects prevalence. CI, confidence interval; PGN, Papua New Guinea.

 $(75\%; \beta = 0.483; P = 0.001)$ as compared with Africa, according to meta-regression (Web Table 3).

study characteristics and alcohol use during imprisonment (Web Table 4).

Alcohol use

Alcohol use during imprisonment was reported in 19 samples from 15 LMICs (23, 24, 29, 30, 32-34, 40, 41, 44-51). Prevalence ranged from 1% to 76%; between-study heterogeneity was very high $(I^2 = 99\%; P < 0.01)$. The random-effects pooled prevalence was 16% (95% CI: 9, 25) (Figure 2). Meta-regression analyses did not show any associations between predetermined

Illicit drug use during imprisonment

There were 26 samples from 14 LMICs reporting prevalence estimates for any illicit drug use during imprisonment (30, 31, 34, 35, 38, 45, 47–49, 51–65). These estimates ranged from 0% for imprisoned women in Lithuania to 78% for male prisoners in Kyrgyzstan ($I^2 = 99\%$; P < 0.01) (Figure 3). Random-effects pooled prevalence was 25% (95% CI: 17, 33) (Figure 3). No

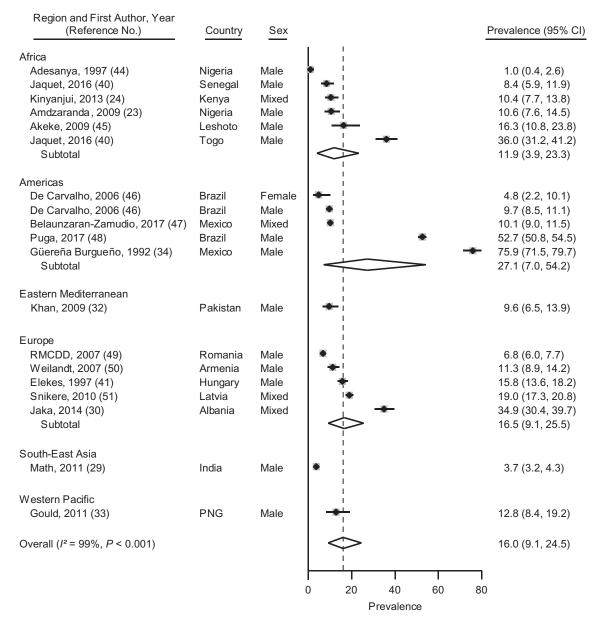


Figure 2. Prevalence and random-effects meta-analyses of alcohol use during imprisonment in low- and middle-income countries by regions as defined by the World Health Organization, 1987-2017. The dashed line indicates the overall pooled random-effects prevalence. CI, confidence interval; PGN, Papua New Guinea.

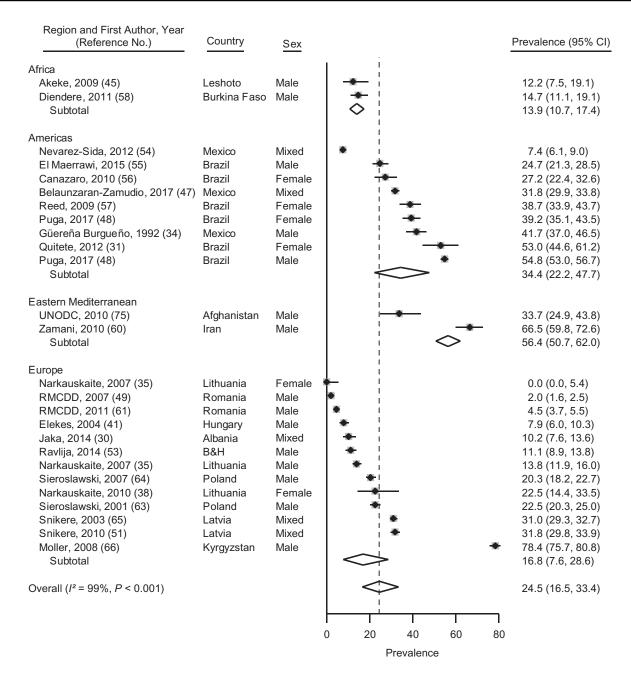


Figure 3. Prevalence and random-effects meta-analyses of illicit drug use during imprisonment in low- and middle-income countries by regions as defined by the World Health Organization, 1987–2017. The dashed line indicates the overall pooled random-effects prevalence. B&H, Bosnia and Herzegovina; CI, confidence interval.

significant associations between study characteristics were found on meta-regression analysis (Web Table 5).

Cannabis use. Prevalence estimates of cannabis use during imprisonment were reported for 30 samples in 16 LMICs (23, 24, 27, 31, 32, 34, 40, 41, 43, 44, 46, 47, 50, 51, 53, 56–58, 60–66); these varied from 1% to 55% (Web Figure 3), with high heterogeneity ($I^2 = 99\%$; P < 0.01). Pooled prevalence on random-effects meta-analysis was 17% (95% CI: 12, 23) for cannabis use during imprisonment in LMICs. In the Americas,

cannabis use was more frequent (25%; β = 0.145; P = 0.041) than in Africa (Web Table 6).

Other drugs. Prevalence estimates of cocaine use during imprisonment were reported for 20 samples in 8 LMICs (23, 27, 31, 32, 34, 41, 44, 46–48, 51, 53, 56, 60–64). Prevalence estimates for cocaine use during imprisonment ranged from 0% to 29% (Web Figure 4). The heterogeneity between the studies was high ($I^2 = 99.2\%$; P < 0.001). According to pooled rates, the prevalence of cocaine use during imprisonment in

LMICs was 5% (95% CI: 2, 8). On meta-regression, no study characteristics were associated with the prevalence of cocaine use during imprisonment (Web Table 7).

Prevalence estimates of opiate use during imprisonment were reported for 26 samples in 14 LMICs (23, 32, 34, 35, 41, 43, 44, 47, 50–52, 58–60, 62–65, 67–71); these rates varied from 0% to 80% (Web Figure 5), with a pooled prevalence of 6% (95% CI: 3, 11). No associations were found on metaregression (Web Table 8).

Injection drug use during imprisonment. Prevalence estimates for injection drug use during imprisonment were reported for 28 samples from 16 LMICs (27, 32, 35, 41, 45–48, 52, 54, 57-59, 64, 68-76); these rates varied from 0% to 26% (Figure 4). The pooled random-effects prevalence was 1.7% (95% CI: 0.6, 3.1). The rate of injection drug use in European LMICs was higher than in Africa, according to meta-regression analyses $(6.5\%; \beta = 0.087; P = 0.027)$ (Web Table 9).

Other analyses

Prevalence rates of substance use before imprisonment are reported in the Web Appendices 2–8 and in the Web Figures 6–12 (24–27, 29, 32–35, 38, 40–42, 44–52, 54, 55, 57–106). Pooled random-effects estimates were 70% for nicotine use (Web Appendix 2 and Web Figure 6), 71% for alcohol use (Web Appendix 3 and Web Figure 7), 48% for illicit drug use (Web Appendix 4 and Web Figure 8), 37% for cannabis use (Web Appendix 5 and Web Figure 9), 23% for cocaine use (Web Appendix 6 and Web Figure 10), 10% for opiate use (Web Appendix 7 and Web Figure 11), and 10% for injection drug use (Web Appendix 8 and Web Figure 12). There was clear geographical heterogeneity for nicotine use, alcohol use, cocaine use, opiate use, and injection drug use before imprisonment (Web Tables 3–9). Web Table 10 lists all included studies reporting the prevalence of substance use in prison populations during or before imprisonment.

We assessed whether substance use before imprisonment explained part of the heterogeneity of substance use during imprisonment. For nicotine, alcohol, any illicit drug use, and injection drug use, the prevalence before imprisonment was not associated with heterogeneity. However, for cannabis (P < 0.001), cocaine (P < 0.001), and opiate use (P < 0.001), the prevalence before imprisonment was significantly associated with the prevalence during imprisonment, according to univariate analyses (Web Tables 3–9). According to multivariate meta-regression, sex ($\beta = 0.198$; P = 0.050) and imprisonment in Europe ($\beta = 0.236$; P = 0.009) retained statistical significance for the prevalence of nicotine use before imprisonment (Web Table 3). Only cannabis use before imprisonment (β = 0.00018; P < 0.001) remained significant for cannabis use during imprisonment (Web Table 6). Regional heterogeneity for cocaine use before imprisonment was supported by multivariate regression analysis, with higher prevalence in the Americas ($\beta = 0.389$; P < 0.001) and in Europe ($\beta = 0.104$; P = 0.031) (Web Table 7). For the prevalence of opiate use before imprisonment, the prevalence in the Eastern Mediterranean region ($\beta = 0.135$; P < 0.046) and the nonresponse rate $(\beta = 0.0022; P = 0.018)$ were significant in multivariate analyses (Web Table 8). Ratios of pooled random-effects prevalence rates before compared with during imprisonment were 1.3 (95% CI:

1.2, 1.3) for nicotine use; 4.4 (95% CI: 4.3, 4.6) for alcohol use; 2.0 (95% CI: 1.9, 2.0) for any illicit drug use; 2.2 (95% CI: 2.1, 2.3) for cannabis use; 4.9 (95% CI: 4.6, 5.2) for cocaine use; 1.7 (95% CI: 1.6, 1.8) for use of opiates; and 60 (95% CI: 55, 66) for injection drug use. Ratios were consistently higher than 1, indicating higher rates for substance use before than during imprisonment. Fixed-effects models for all analyses are presented in Web Table 11.

We estimated prevalence ratios for nicotine use, which were prevalence rates among prison populations compared with sexmatched estimates in the general population from the countries where those prisons were located. For nicotine, prevalence ratios were all higher than 1 and ranged from 1.2 (95% CI: 0.9, 1.7) in Ethiopia to 11.2 (95% CI: 10.4, 12.1) in Mexico (Figure 5).

DISCUSSION

Main results

We have provided estimates of nicotine, alcohol, and illicit drug use during imprisonment from a systematic review and meta-analysis of 94 samples in 83 studies and nearly 90,000 people imprisoned in LMICs. There were 3 main findings. First, the pooled random-effects prevalence of nicotine use during imprisonment was 56%; the prevalence ratios of all the included primary studies were higher than those of the general populations. Second, a pooled prevalence of 16% was calculated for alcohol use during imprisonment, with wide variations in geographical prevalence. Third, it was estimated that approximately one-quarter of the imprisoned people (pooled prevalence, 25%, 95% CI: 17, 33) used illicit drugs during imprisonment, and injection drug use during imprisonment was estimated at 1.7% (95% CI: 0.6, 3.1).

Strength and limitations

To our knowledge, this is the first systematic review of substance use problems in prison populations of LMICs worldwide. We provide a sufficient body of evidence from data synthesis and have conducted meta-regression analyses examining sources of heterogeneity. The pooled prevalence estimates have to be interpreted with caution because of the high between-study heterogeneity of the data, which would be expected, considering the differences in criminal justice systems and prisons around the world. As a consequence, in addition to a randomeffects prevalence that assumes heterogeneity, we have provided prevalence ranges and fixed-effects models. The latter weigh studies more by sample size and may be informative when small study effects are considered strong. An additional limitation of this study is the variability of the policy contexts with respect to (partial) smoking bans and the implementation of drug and alcohol bans.

Implications

In contrast to the other substances reviewed here, nicotine use is legal in prisons in LMICs, to our knowledge. A principal implication of this review is the need to review smoking policies inside prisons in LMICs. Policy initiatives in this regard are relatively new in high-income countries, where tobacco

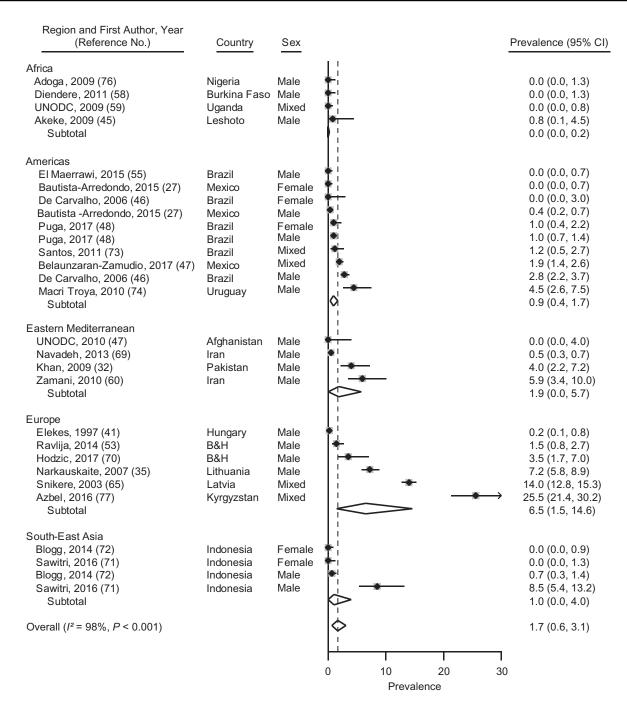


Figure 4. Prevalence and random-effects meta-analyses of injection drug use during imprisonment in low- and middle-income countries by regions as defined by the World Health Organization, 1987-2017. The dashed line indicates the overall pooled random-effects prevalence. B&H, Bosnia and Herzegovina; CI, confidence interval.

control generally has been more effective (107). Several highincome countries have introduced smoking bans in prisons and jails (108–111), which should reduce morbidity and death among people involved in the criminal justice system (108). Smoking bans during imprisonment combined with psychological interventions before release can be successful in prolonging abstinence from smoking after release (10). In the current meta-analysis, we report more than half of the people imprisoned in LMICs smoked during imprisonment, and thus, the potential for addressing this is considerable. We also have shown that these rates of nicotine use are substantially higher than in the general population of the specific countries of the primary studies included in the review. Therefore, policies to ban smoking in prisons and treatments to reduce

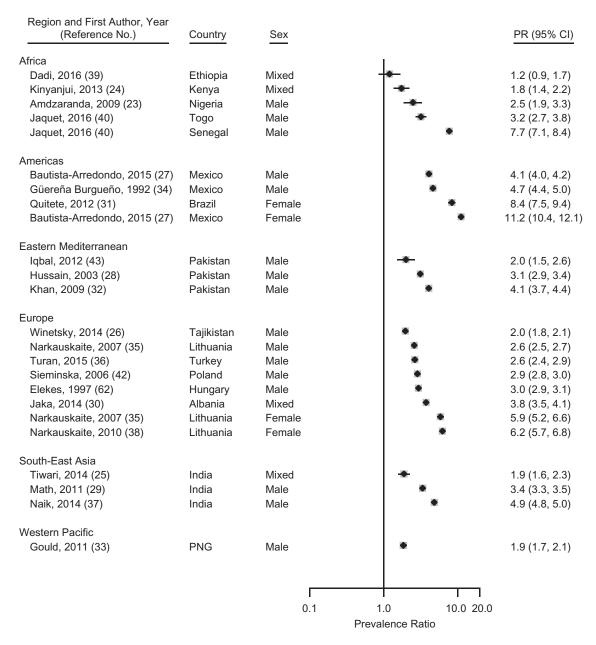


Figure 5. Prevalence ratios of nicotine use during imprisonment to nicotine use in the general population by regions as defined by the World Health Organization, 1987–2017. The dashed line indicates the overall pooled random-effects prevalence. CI, confidence interval; PGN, Papua New Guinea; PR, prevalence ratio.

nicotine addiction should be considered in LMICs, especially in the Americas and in Europe, where the rates are particularly high.

A second implication is the importance of ensuring that alcohol treatments are available in prisons in LMICs. There has been considerable interest in addressing drug use, particularly as it is associated with infectious diseases, but in this review, we found that approximately 1 in 6 imprisoned people consumes alcohol inside prison. Many of these individuals may not have alcohol use disorders, but many do and will continue to on release. Because alcohol is usually banned in prisons and difficult to

smuggle, it is often produced inside prisons and, consequently, tends to be of low quality and high toxicity (33, 112). Prison services need to have available appropriate alcohol detoxification treatments on entry and to consider other interventions, including group therapies and other psychosocial treatments that are scalable (113). In addition, the heterogeneity of prevalence estimates for alcohol use during imprisonment indicates the need for local surveys to best inform service development. Such local surveys may not be feasible owing to financial pressures in some countries; therefore, the estimates presented here could be of assistance.

A third implication is that the findings underscore the importance of addressing illicit drug use during imprisonment. High-income countries have high rates and persistence of illicit drug use during imprisonment, especially heroin use (114). We found that approximately one-quarter of the prison population uses illicit drugs during imprisonment. There is good evidence for the effectiveness of opioid-substitution treatment in prison populations (115). However, apart from initiatives in a few countries (116), treatment interventions are mostly unavailable in LMICs. In addition, we report important regional differences in the prevalence of cannabis and possibly of opiate and cocaine use. This would suggest that rather than 1 treatment model for all countries, interventions may need to be tailored at regional or national levels for specific types of drug use problems.

Injection drug use is a risk factor for spreading HIV in prisons in LMICs (117, 118). There remains a paucity of data available from LMICs (117), with data from 32 countries and considerable heterogeneity in the findings. More research on the changing dynamics of injection drug use in LMICs is required.

Individual prevalence rates of specific types of illicit drugs used before imprisonment, including cannabis, opiates, and cocaine, explained part of the heterogeneity in illicit drug use prevalence during imprisonment. We also found that prevalence rates of substance use before imprisonment were consistently higher than those during imprisonment for all substances. This difference was more pronounced for alcohol than for illicit drugs, suggesting that prison systems more effectively limit alcohol than illicit drugs. Overall, this suggests that people import their substance use problems into prison and further underscores the need for intervention programs to be integrated between the community and prison.

Conclusion

We report estimates of smoking, alcohol, and illicit drug use during imprisonment in LMICs. Approximately 1 in 2 prisoners smokes, 1 in 6 drinks alcohol, and 1 in 4 uses illicit drugs. From a public health perspective, these high rates represent an opportunity for intervention, particularly because interventions that are effective in other settings can be transferred to prisons. Smoking bans in prisons, and scalable and available detoxification and addiction services have the potential to address the large burdens of smoking and substance use in LMICs.

ACKNOWLEDGMENTS

Author affiliations: Medical Faculty, Universidad Diego Portales, Santiago, Chile (Adrian P. Mundt); Medical School, Universidad San Sebastián, Puerto Montt, Chile (Adrian P. Mundt); Center for Research on Environment Society and Health, School of Geosciences, University of Edinburgh, Edinburgh, United Kingdom (Gergő Baranyi); Institute and Polyclinic for Occupational and Social Medicine, Technische Universität Dresden, Germany (Gergő Baranyi); Department of Psychiatry and Psychotherapy Campus Mitte, Charité Universitätsmedizin Berlin, Berlin, Germany (Caroline Gabrysch); and Department of Psychiatry, Oxford University, Oxford, United Kingdom (Seena Fazel).

This work was funded by the Comisión Nacional de Investigación Científica y Tecnológica of the Republic of Chile (Fondo Nacional de Desarrollo Científico y Tecnológico Regular, grant 1160260 to A.P.M.) and The Wellcome Trust (grant 202836/Z/16/Z to S.F.).

We thank Vanise Cleto Murta for participation in the screening of the studies.

Conflict of interest: none declared.

REFERENCES

- Walmsley R. World Prison Population List. 11th ed. London, UK: Institute for Criminal Policy Research; 2016.
- Mundt AP, Chow WS, Arduino M, et al. Psychiatric hospital beds and prison populations in South America since 1990: does the Penrose hypothesis apply? *JAMA Psychiatry*. 2015; 72(2):112–118.
- Fazel S, Bains P, Doll H. Substance abuse and dependence in prisoners: a systematic review. *Addiction*. 2006;101(2):181–191.
- Fazel S, Yoon IA, Hayes AJ. Substance use disorders in prisoners: an updated systematic review and meta-regression analysis in recently incarcerated men and women. *Addiction*. 2017;112(10):1725–1739.
- 5. Rubenstein LS, Amon JJ, McLemore M, et al. HIV, prisoners, and human rights. *Lancet*. 2016;388(10050):1202–1214.
- Mir J, Kastner S, Priebe S, et al. Treating substance abuse is not enough: comorbidities in consecutively admitted female prisoners. *Addict Behav*. 2015;46:25–30.
- 7. Chang Z, Lichtenstein P, Larsson H, et al. Substance use disorders, psychiatric disorders, and mortality after release from prison: a nationwide longitudinal cohort study. *Lancet Psychiatry*. 2015;2(5):422–430.
- 8. Zlodre J, Fazel S. All-cause and external mortality in released prisoners: systematic review and meta-analysis. *Am J Public Health*. 2012;102(12):e67–e75.
- Chang Z, Larsson H, Lichtenstein P, et al. Psychiatric disorders and violent reoffending: a national cohort study of convicted prisoners in Sweden. *Lancet Psychiatry*. 2015; 2(10):891–900.
- Clarke JG, Stein LA, Martin RA, et al. Forced smoking abstinence: not enough for smoking cessation. *JAMA Intern Med*. 2013;173(9):789–794.
- 11. Almanzar S, Katz CL, Harry B. Treatment of mentally ill offenders in nine developing Latin American countries. *J Am Acad Psychiatry Law*. 2015;43(3):340–349.
- de Andrade D, Kinner SA. Systematic review of health and behavioural outcomes of smoking cessation interventions in prisons. *Tob Control*. 2016;26(5):495–501.
- 13. Garcia-Guerrero J, Marco A. Overcrowding in prisons and its impact on health. *Rev Esp Sanid Penit*. 2012;14(3):106–113.
- Joshua IA, Dangata YY, Audu O, et al. Human rights and Nigerian prisoners – are prisoners not humans? *Med Law*. 2014;33(4):11–20.
- Cohen JE, Amon JJ. Health and human rights concerns of drug users in detention in Guangxi Province, China. PLoS Med. 2008;5(12):e234.
- 16. Fazel S, Baillargeon J. The health of prisoners. *Lancet*. 2011; 377(9769):956–965.
- Fazel S, Seewald K. Severe mental illness in 33,588 prisoners worldwide: systematic review and meta-regression analysis. *Br J Psychiatry*. 2012;200(5):364–373.
- 18. Stroup DF, Berlin JA, Morton SC, et al. Meta-analysis of observational studies in epidemiology: a proposal for

- reporting. Meta-analysis of Observational Studies in Epidemiology (MOOSE) group. JAMA. 2000;283(15): 2008-2012.
- 19. Moher D, Liberati A, Tetzlaff J, et al. Preferred reporting items for systematic reviews and meta-analyses: the PRISMA statement. Int J Surg. 2010;8(5):336-341.
- 20. Borenstein M, Hedges LV, Higgins JP, et al. A basic introduction to fixed-effect and random-effects models for meta-analysis. Res Synth Methods. 2010;1(2):97-111.
- 21. Nyaga VN, Arbyn M, Aerts M. Metaprop: a Stata command to perform meta-analysis of binomial data. Arch Public Health. 2014;72(1):39.
- 22. Higgins JP, Thompson SG, Deeks JJ, et al. Measuring inconsistency in meta-analyses. BMJ. 2003;327(7414):
- 23. Amdzaranda PA, Fatoye FO, Oyebanji AO, et al. Factors associated with psychoactive substance use among a sample of prison inmates in Ilesa, Nigeria. Niger Postgrad Med J. 2009;16(2):109-114.
- 24. Kinyanjui DW, Atwoli L. Substance use among inmates at the Eldoret prison in Western Kenya. BMC Psychiatry. 2013;13:53.
- 25. Tiwari RV, Megalamanegowdru J, Parakh A, et al. Prisoners' perception of tobacco use and cessation in Chhatisgarh, India - the truth from behind the bars. Asian Pac J Cancer Prev. 2014;15(1):413-417.
- 26. Winetsky DE, Almukhamedov O, Pulatov D, et al. Prevalence, risk factors and social context of active pulmonary tuberculosis among prison inmates in Tajikistan. PLoS One. 2014;9(1):e86046.
- 27. Bautista-Arredondo S, Gonzalez A, Servan-Mori E, et al. A cross-sectional study of prisoners in Mexico City comparing prevalence of transmissible infections and chronic diseases with that in the general population. *PLoS One*. 2015;10(7): e0131718.
- 28. Hussain H, Akhtar S, Nanan D. Prevalence of and risk factors associated with Mycobacterium tuberculosis infection in prisoners, North West Frontier Province, Pakistan. Int J Epidemiol. 2003;32(5):794-799.
- 29. Math SB, Murthy P, Parthasarathy R, et al. Mental health and substance use problems in prisons. The Bangalore prison mental health study: Local lessons for national action. Bangalore, India: National Institute of Mental Health and Neuro Sciences; 2011.
- 30. Jaka D, Roshi E, Burazeri G. Prison health in transitional Albania. Med Arch. 2014;68(3):188-190.
- 31. Quitete B, Paulino B, Hauck F, et al. Posttraumatic stress disorder and illicit drug use among incarcerated women in Rio de Janeiro. Rev Psiquiatr Clin. 2012;39(2):43-47.
- 32. Khan GS, Hussain H, Khan A, et al. Incidence of substance abuse among inmate at Peshawar Prison, Pakistan. HealthMED. 2009;3(4):374-378.
- 33. Gould CA. Nutritional Optic Neuropathy in Papua New Guinean Prisoners [dissertation]. Dunedin, New Zealand: University of Otago; 2011.
- 34. Guerena Burgueno F, Benenson AS, Bucardo Amaya J, et al. Sexual behavior and drug abuse in homosexuals, prostitutes, and prisoners in Tijuana, Mexico. Rev Latinoam Psicol. 1992; 24(1-2):85-96.
- 35. Narkauskaite L, Juozulynas A, Mackiewicz Z, et al. The prevalence of psychotropic substance use and its influencing factors in Lithuanian penitentiaries. Med Sci Monit. 2007; 13(3):CR131-CR135.
- 36. Turan O. Smoking status and the presence of chronic obstructive pulmonary disease in prison. J Addict Med. 2015; 9(2):118-122.

- 37. Naik S, Khanagar S, Kumar A, et al. Assessment of effectiveness of smoking cessation intervention among male prisoners in India: a randomized controlled trial. J Int Soc Prev Communit Dent. 2014;4(suppl 2):S110–S115.
- 38. Narkauskaite L, Juozulynas A, Mackiewicz Z, et al. Prevalence of psychoactive substances use in a Lithuanian women's prison revisited after 5 years. Med Sci Monit. 2010; 16(11):PH91-PH96.
- 39. Dadi AF, Dachew BA, Kisi T, et al. Anxiety and associated factors among prisoners in North West of Amhara Regional State, Ethiopia. BMC Psychiatry. 2016;16:83.
- 40. Jaquet A, Wandeler G, Tine J, et al. HIV infection, viral hepatitis and liver fibrosis among prison inmates in West Africa. BMC Infect Dis. 2016;16:249.
- 41. Elekes Z, Paksi B. Szabadságvesztés Büntetést Töltők Kábítószer-Fogyasztással Kapcsolatos Rizikócsoportjainak Feltárása. Budapest, Hungary: Büntetés-végrehajtás Országos Parancsnokság Módszertani Igazgatóság; 1997.
- 42. Sieminska A, Jassem E, Konopa K. Prisoners' attitudes towards cigarette smoking and smoking cessation: a questionnaire study in Poland. BMC Public Health. 2006;6: 181.
- 43. Iqbal KJ, Arshad J, Muhammad A, et al. Health status and imprisonment profile of jail inmates of district jail Rahim Yar Khan, Pakistan. Expl Animal Med Res. 2012;2(2):146-150.
- 44. Adesanya A, Ohaeri JU, Ogunlesi AO, et al. Psychoactive substance abuse among inmates of a Nigerian prison population. Drug Alcohol Depend. 1997;47(1):39-44.
- 45. Akeke VA, Mokgatle M, Oguntibeju OO. Prevalence of risk factors for transmission of HIV and blood-borne viruses in a prison population. Afr J Micro Res. 2009;3(7):379-384.
- 46. De Carvalho ML, Valente JG, De Assis SG, et al. Profile of prisoners in the Rio de Janeiro prison system: specifities of gender in the social exclusion process. Cien Saude Colet. 2006;11(2):461–471.
- 47. Belaunzaran-Zamudio PF, Mosqueda-Gomez JL, Macias-Hernandez A, et al. Burden of HIV, syphilis, and hepatitis B and C among inmates in a prison state system in Mexico. AIDS Res Hum Retroviruses. 2017;33(6):524-533.
- 48. Puga MA, Bandeira LM, Pompilio MA, et al. Prevalence and incidence of HCV infection among prisoners in Central Brazil. PLoS One. 2017;12(1):e0169195.
- 49. Romanian Monitoring Centre for Drugs and Drug Addiction (RMCDD). 2007 National Report to the EMCDDA, Romania, New Developments, Trends and In-Depth Information on Selected Issues. Bucharest, Romania: Romanian Monitoring Centre for Drugs and Drug Addiction (RMCDD); 2007.
- 50. Weilandt C, Stover H, Eckert J, et al. Anonymous survey on infectious diseases and related risk behaviour among Armenian prisoners and prison staff. Int J Prison Health. 2007;3(1):17-28.
- 51. Snikere S, Karkliņa I, Koroleva I, et al. Drug Use Prevalence in Latvia's Prisons. Riga, Latvia: Veselibas ekonomikas centrs, Sociologisko petijumu instituts; 2010.
- 52. Ravlija J, Vasilj I, Marijanović I, et al. Risk behaviour of prison inmates in relation to HIV/STI. Psychiatr Danub. 2014;26(suppl 2):395–401.
- 53. Nevárez-Sida A, Constantino-Casas P, Castro-Ríos A. Socioeconomic factors associated with drug consumption in prison population in Mexico. BMC Public Health. 2012;
- 54. El Maerrawi I, Carvalho HB. Prevalence and risk factors associated with HIV infection, hepatitis and syphilis in a state prison of São Paulo. Int J STD AIDS. 2015;26(2):120-127.

- 55. Canazaro D, Lima Argimon II. Characteristics, depressive symptoms, and associated factors in incarcerated women in the State of Rio Grande do Sul, Brazil. Cad Saude Publica. 2010;26(7):1323-1333.
- 56. Reed E, Raj A, Falbo G, et al. The prevalence of violence and relation to depression and illicit drug use among incarcerated women in Recife, Brazil. Int J Law Psychiatry. 2009;32(5):
- 57. Diendéré EA, Tiéno H, Bognounou R, et al. Prevalence and risk factors associated with infection by human immunodeficiency virus, hepatitis B virus, syphilis and bacillary pulmonary tuberculosis in prisons in Burkina Faso. Med Trop (Mars). 2011;71(5):464-467.
- 58. United Nations Office on Drugs and Crime (UNODC). Drug Use Survey 2010. Sarpoza Prison, Kandahar, Afghanistan. Assessment of Drug Use Levels and Associated High-Risk Behaviours Amongst the Prison Population of Sarpoza, Kanfahar. Vienna, Austria: UNODC; 2010.
- 59. Zamani S, Farnia M, Torknejad A, et al. Patterns of drug use and HIV-related risk behaviors among incarcerated people in a prison in Iran. J Urban Health. 2010;87(4):603-616.
- 60. Romanian Monitoring Centre for Drugs and Drug Addiction (RMCDD). 2011 National Report to the EMCDDA, Romania, New Developments, Trends and In-Depth Information on Selected Issues. Bucharest, Romania: RMCDD; 2011.
- 61. Elekes Z, Paksi B. A Jogersőn Elítélt Fogvatartottak Kábitószer – És Egyéb Szenvedélyszer Használata. Budapest, Hungary: Büntetés-végrehajtás Országos Parancsnokság Módszertani Igazgatóság; 2004.
- 62. Sieroslawski J. Projekt Badan nad Problemem Narkomanii w Zakladach Karnych i Aresztach Sledczych: Raport za rok 2001. Warsaw, Poland: Institute of Psychiatry and Neurology; 2001.
- 63. Sieroslawski J. Problem Narkotyków i Narkomanii w Zakładach Karnych i Aresztach Sledczych. Warsaw, Poland: Institute of Psychiatry and Neurology; 2007.
- 64. Snikere S, Trapencieris M, Vanaga S. Survey of prison inmates. In: Koroleva I, ed. Drug Abuse Prevalence in Latvia. Riga, Latvia: Institute of Philosophy and Sociology, University of Latvia; 2003:73-105. https://issuu.com/lufsi/ docs/drug_abuse_prevalence_in_latvia_2003. (Accessed November 7, 2017).
- 65. Moller LF, van den Bergh BJ, Karymbaeva S, et al. Drug use in prisons in Kyrgyzstan: a study about the effect of health promotion among prisoners. Int J Prison Health. 2008;4(3): 124-133.
- 66. Vaz RG, Gloyd S, Folgosa E, et al. Syphilis and HIV infection among prisoners in Maputo, Mozambique. Int J STD AIDS. 1995;6(1):42-46.
- 67. Cravioto P, Medina-Mora ME, de la Rosa B, et al. Heroin consumption patterns in a northern Mexican border prison: obstacles to treatment access. Salud Publica Mex. 2003;45(3): 181-190.
- 68. Navadeh S, Mirzazadeh A, Gouya MM, et al. HIV prevalence and related risk behaviours among prisoners in Iran: results of the national biobehavioural survey, 2009. Sex Transm Infect. 2013;89(suppl 3):iii33-iii36.
- 69. Hodžić H, Bajramović A, Obradović Z, et al. Intravenous drugs abuse as the main risk factor of increasing hepatitis C infection prevalence in prisoners in Zenica, Bosnia and Herzegovina. Med Glas (Zenica). 2017;14(1):73-78.
- 70. Sawitri AA, Hartawan AA, Craine N, et al. Injecting drug use, sexual risk, HIV knowledge and harm reduction uptake in a

- large prison in Bali, Indonesia. Int J Prison Health. 2016; 12(1):27-38.
- 71. Blogg S, Utomo B, Silitonga N, et al. Indonesian national inmate bio-behavioral survey for HIV and syphilis prevalence and risk behaviors in prisons and detention centers, 2010. SAGE Open. 2014;4(1):215824401351892.
- 72. Santos BF, de Santana NO, Franca AV. Prevalence, genotypes and factors associated with HCV infection among prisoners in Northeastern Brazil. World J Gastroenterol. 2011;17(25):3027-3034.
- 73. Macri Troya M, Berthier Vila R. HIV infection and associated risk behaviours in a prison in Montevideo, Uruguay. Rev Esp Sanid Penit. 2010;12(1):21-28.
- 74. United Nations Office on Drugs and Crime (UNODC). A rapid situation assessment of HIV/STI/TB and drug abuse among prisoners in Uganda Prisons Service. Kampala, Uganda: UNODC; 2009.
- 75. Adoga MP, Banwat EB, Forbi JC, et al. Human immunonodeficiency virus, hepatitis B virus and hepatitis C virus: sero-prevalence, co-infection and risk factors among prison inmates in Nasarawa State, Nigeria. J Infect Dev Ctries. 2009;3(7):539-547.
- 76. Azbel L, Polonsky M, Wegman M, et al. Intersecting epidemics of HIV, HCV, and syphilis among soon-to-be released prisoners in Kyrgyzstan: implications for prevention and treatment. Int J Drug Policy. 2016;37:9-20.
- 77. Miranda AE, Vargas PM, St Louis ME, et al. Sexually transmitted diseases among female prisoners in Brazil: prevalence and risk factors. Sex Transm Dis. 2000;27(9): 491-495.
- 78. Ksel M, Wroblewski R, Adamowski T, et al. Assessment of the mental health of convicted prisoners and those under temporary arrest. Arch Psychiatry Psychother. 2010.(1): 37-45.
- 79. Kaya N, Guler O, Cilli AS. Prevalence of psychiatric disorders among prisoners in Konya prison. Anadolu Psikiyatri Dergisi. 2004;5(2):85-91.
- 80. Olubodun J. Prison life and the blood pressure of the inmates of a developing community prison. J Hum Hypertens. 1996; 10(4):235-238.
- 81. Falquetto TC, Endringer DC, Andrade TU, et al. Hepatitis C in prisoners and non-prisoners in Colatina, Espirito santo, Brazil. Braz J Pharm Sci. 2013;49(4):737-744.
- Khajedaluee M, Babaei A, Vakili R, et al. Sero-prevalence of bloodborne tumor viruses (HCV, HBV, HTLV-I and KSHV infections) and related risk factors among prisoners in Razavi Khorasan Province, Iran, in 2008. Hepat Mon. 2016;16(12): e31541.
- 83. Kazi AM, Shah SA, Jenkins CA, et al. Risk factors and prevalence of tuberculosis, human immunodeficiency virus, syphilis, hepatitis B virus, and hepatitis C virus among prisoners in Pakistan. Int J Infect Dis. 2010;14(suppl 3): e60-e66.
- 84. Zhang J, Liang B, Zhou Y, et al. Prison inmates' suicidal ideation in China: a study of gender differences and their impact. Int J Offender Ther Comp Criminol. 2010;54(6): 959-983.
- 85. Navarro PD, Almeida IN, Kritski AL, et al. Prevalence of latent Mycobacterium tuberculosis infection in prisoners. J Bras Pneumol. 2016;42(5):348-355.
- 86. Silva FF, Thome MPM, Oliveira CGAd. Mycobacterium tuberculosis prevalence in the prison complex in the city of Itaperuna, RJ. Acta Biomed Brasiliensia. 2014;5(2): 31 - 39.

- 87. Mamani M, Mahmudian H, Majzoobi MM, et al. Prevalence and incidence rates of latent tuberculous infection in a large prison in Iran. Int J Tuberc Lung Dis. 2016;20(8):1072-1077.
- 88. Adesokan HK, Cadmus EO, Adeyemi WB, et al. Prevalence of previously undetected tuberculosis and underlying risk factors for transmission in a prison setting in Ibadan, southwestern Nigeria. Afr J Med Med Sci. 2014;43(suppl 1):45–50.
- 89. Ferreira MM, Ferrazoli L, Palaci M, et al. Tuberculosis and HIV infection among female inmates in São Paulo, Brazil: a prospective cohort study. J Acquir Immune Defic Syndr Hum Retrovirol. 1996;13(2):177-183.
- 90. Barros LA, Pessoni GC, Teles SA, et al. Epidemiology of the viral hepatitis B and C in female prisoners of Metropolitan Regional Prison Complex in the State of Goiás, Central Brazil. Rev Soc Bras Med Trop. 2013;46(1):24-29.
- 91. Monsalve F, Bonilla LC, Atencio RJ, et al. [Low prevalence of hepatitis C virus infection in a prisoner population from Maracaibo, Venezuela]. *Biomedica*. 2009;29(4):647–652.
- 92. Marins JR, Page-Shafer K, de Azevedo Barros MB, et al. Seroprevalence and risk factors for HIV infection among incarcerated men in Sorocaba, Brazil. AIDS Behav. 2000; 4(1):121-128.
- 93. Coelho HC, de Oliveira SA, Miguel JC, et al. Predictive markers for hepatitis C virus infection among Brazilian inmates. Rev Soc Bras Med Trop. 2009;42(4):369-372.
- 94. Nokhodian Z, Yazdani MR, Yaran M, et al. Prevalence and risk factors of HIV, syphilis, hepatitis B and C among female prisoners in Isfahan, Iran. Hepat Mon. 2012;12(7):442-447.
- 95. Ziaee M, Sharifzadeh G, Namaee MH, et al. Prevalence of HIV and hepatitis B, C, D infections and their associated risk factors among prisoners in Southern Khorasan Province, Iran. Iran J Public Health. 2014;43(2):229-234.
- 96. Burek V, Horvat J, Butorac K, et al. Viral hepatitis B, C and HIV infection in Croatian prisons. Epidemiol Infect. 2010; 138(11):1610-1620.
- 97. Azbel L, Wickersham JA, Wegman MP, et al. Burden of substance use disorders, mental illness, and correlates of infectious diseases among soon-to-be released prisoners in Azerbaijan. Drug Alcohol Depend. 2015;151:68-75.
- 98. Zhu XM, Zhou JS, Chen C, et al. Prevalence of borderline personality disorder and its risk factors in female prison inmates in China. Psychiatry Res. 2017;250:200-203.
- 99. Strazza L, Azevedo RS, Carvalho HB, et al. The vulnerability of Brazilian female prisoners to HIV infection. Braz J Med Biol Res. 2004;37(5):771-776.
- 100. de Albuquerque AC, da Silva DM, Rabelo DC, et al. Seroprevalence and factors associated with human immunodeficiency virus (HIV) and syphilis in inmates in the state of Pernambuco, Brazil. Cien Saude Colet. 2014;19(7): 2125-2132.
- 101. Mohamed HI, Saad ZM, Abd-Elreheem EM, et al. Hepatitis C, hepatitis B and HIV infection among Egyptian prisoners: seroprevalence, risk factors and related chronic liver diseases. J Infect Public Health. 2013;6(3):186-195.
- 102. Memon AR, Shafique K, Memon A, et al. Hepatitis B and C prevalence among the high risk groups of Pakistani population. A cross sectional study. Arch Public Health. 2012;70(1):9.

- 103. Azbel L, Wickersham JA, Grishaev Y, et al. Burden of infectious diseases, substance use disorders, and mental illness among Ukrainian prisoners transitioning to the community. PLoS One. 2013;8(3):e59643.
- 104. Niriella MA, Hapangama A, Luke HP, et al. Prevalence of hepatitis B and hepatitis C infections and their relationship to injectable drug use in a cohort of Sri Lankan prison inmates. Ceylon Med J. 2015;60(1):18-20.
- 105. Massad E, Rozman M, Azevedo RS, et al. Seroprevalence of HIV, HCV and syphilis in Brazilian prisoners: preponderance of parenteral transmission. Eur J Epidemiol. 1999;15(5):
- 106. Zhang X. Analysis on HIV infection status of new prisoners in detention places of Xinyang area from 2007–2011. Occup Health. 2012;28(20):2524-2525.
- 107. GBD 2015 Tobacco Collaborators. Smoking prevalence and attributable disease burden in 195 countries and territories, 1990-2015: a systematic analysis from the Global Burden of Disease Study 2015. Lancet. 2017;389(10082):1885–1906.
- 108. Binswanger IA, Carson EA, Krueger PM, et al. Prison tobacco control policies and deaths from smoking in United States prisons: population based retrospective analysis. BMJ. 2014;349:g4542.
- 109. Puljević C, Kinner SA, de Andrade D. Extending smoking abstinence after release from smoke-free prisons: protocol for a randomised controlled trial. Health Justice. 2017;5(1):1.
- 110. Gautam J, Glover M, Scott A, et al. Smokefree prisons in New Zealand: maximising the health gain. NZMed J. 2011; 124(1338):100–106.
- 111. Lasnier B, Cantinotti M, Guyon L, et al. Implementing an indoor smoking ban in prison: enforcement issues and effects on tobacco use, exposure to second-hand smoke and health of inmates. Can J Public Health. 2011;102(4):249-253.
- 112. Yasmin S, Adams L, Briggs G, et al. Outbreak of botulism after consumption of illicit prison-brewed alcohol in a maximum security prison-Arizona, 2012. J Correct Health Care. 2015;21(4):327-334.
- 113. Yoon IA, Slade K, Fazel S. Outcomes of psychological therapies for prisoners with mental health problems: a systematic review and meta-analysis. J Consult Clin Psychol. 2017;85(8):783-802.
- 114. Strang J, Gossop M, Heuston J, et al. Persistence of drug use during imprisonment: relationship of drug type, recency of use and severity of dependence to use of heroin, cocaine and amphetamine in prison. Addiction. 2006;101(8):1125–1132.
- 115. Fazel S, Hayes AJ, Bartellas K, et al. Mental health of prisoners: prevalence, adverse outcomes, and interventions. Lancet Psychiatry. 2016;3(9):871-881.
- 116. Farnia M, Ebrahimi B, Shams A, et al. Scaling up methadone maintenance treatment for opioid-dependent prisoners in Iran. Int J Drug Policy. 2010;21(5):422-424.
- 117. Dolan K, Kite B, Black E, et al. HIV in prison in low-income and middle-income countries. *Lancet Infect Dis.* 2007;7(1):
- 118. Jürgens R, Ball A, Verster A. Interventions to reduce HIV transmission related to injecting drug use in prison. Lancet Infect Dis. 2009;9(1):57-66.