Original article

Using binary classification to prioritize and curate articles for the Comparative Toxicogenomics Database

Dina Vishnyakova^{1,2,*}, Emilie Pasche^{1,2} and Patrick Ruch^{1,3}

¹Bibliomics and Text Mining (BiTeM) Group, ²Division of Medical Information Sciences, University and University Hospitals of Geneva and ³Information sciences department, HES-SO//Geneva, Switzerland

*Corresponding author: Tel: +41 22 372 6; Fax: +41 22 372 6255; Email: dina.vishnyakova@hcuge.ch

Submitted 31 May 2012; Revised 7 November 2012; Accepted 8 November 2012

We report on the original integration of an automatic text categorization pipeline, so-called ToxiCat (Toxicogenomic Categorizer), that we developed to perform biomedical documents classification and prioritization in order to speed up the curation of the Comparative Toxicogenomics Database (CTD). The task can be basically described as a binary classification task, where a scoring function is used to rank a selected set of articles. Then components of a question-answering system are used to extract CTD-specific annotations from the ranked list of articles. The ranking function is generated using a Support Vector Machine, which combines three main modules: an information retrieval engine for MEDLINE (EAGLi), a gene normalization service (NormaGene) developed for a previous BioCreative campaign and finally, a set of answering components and entity recognizer for diseases and chemicals. The main components of the pipeline are publicly available both as web application and web services. The specific integration performed for the BioCreative competition is available via a web user interface at http://pingu.unige.ch:8080/Toxicat.

Introduction

We report on the original integration of an automatic text categorization pipeline, so-called ToxiCat (Toxicogenomic Categorizer), that we developed to perform biomedical documents classification and prioritization in order to speed up the curation of the Comparative Toxicogenomics Database (CTD). The task can be basically described as a binary classification task, where a scoring function is used to rank a selected set of articles. Then components of a question-answering system are used to extract CTD-specific annotations from the ranked list of articles. The ranking function is generated using a Support Vector Machine (SVM), which combines three main modules: an information retrieval engine for MEDLINE (EAGLi), a gene normalization (GN) service (NormaGene) developed for a previous BioCreative campaign and finally, a set of answering components and entity recognizer for diseases and chemicals. The main components of the pipeline are publicly available both as web application and web services. The specific integration performed for the BioCreative competition is available via a web user interface at http://pingu.unige. ch:8080/Toxicat.

Biocuration pipeline

Biocuration is a complex task, which requires domain expertise and specific training. The task, when performed by a professional curator or by an automatic annotation system, can be simplified into the following workflow (R.S.R.E.N.):

- Retrieval of documents given a particular query (e.g. proteins, chemicals) in a particular document repository (MEDLINE, patent library, PubMed Central, etc.).
- (2) Selection of articles: a subset of articles is chosen by the curator, usually based on the title and the abstract.

[©] The Author(s) 2012. Published by Oxford University Press.

This is an Open Access article distributed under the terms of the Creative Commons Attribution License (http://creativecommons.org/ licenses/by-nc/3.0/), which permits non-commercial reuse, distribution, and reproduction in any medium, provided the original work is properly cited. For commercial re-use, please contact journals.permissions@oup.com. Page 1 of 9

- (3) Reading of a particular article (or passage retrieval for an automat): the full-text article is read by the biologist.
- (4) Extraction of information: a particular passage is analyzed to obtain a representation of the level of entities such as proteins, diseases, methods used to generate a particular result (e.g. yeast two-hybrid) and evidence codes (e.g. automatic inference, direct interactions).
- (5) Normalization of the extracted information: the biologist transforms a particular passage into a normalized identifier (e.g. a disease for CTD) or a set of normalized descriptors (e.g. several protein identifiers and an interaction type for protein-protein interaction databases such as IntAct).
- (6) Feed-back: this step is optional; it aims at using the generated annotation to improve or refine the search initiated in Step 1.

It is worth observing that Step 1 is directly dependent on the user interface of the curation platform. Various user interaction models can be designed here: interactive search (e.g. PubMed, EBIMed, EAGLi, etc.) or batch search, where the curator receives regular (daily, weekly, etc.) alerts and notifications. In the alerting model, queries must have been previously registered by the curator. Moreover, in many biocuration systems, Steps 1 and 2, which are sometimes called 'triage' tasks, are performed by professional biologists. Thus, functional annotation systems, like those originally designed during BioCreative I (1), help curators to assign Gene Ontology descriptors to gene products; only Steps 3–5 are performed by a computer, see e.g. the GO categorizer (2). For the BioCreative 2012 evaluation campaign, the organizers provided a flat list of PMIDs so most systems did not need to provide any retrieval functionalities (Step 1). Step 6 is also often ignored by designers of text mining systems for biocuration and was not mandatory for the competition.

The system we designed tentatively covered all steps. A graphic user interface (GUI) has been designed for the sake of the BioCreative competition; however, such a GUI must be regarded as a basic demonstrator; see Table 1 for an overview of the basic integration we designed. This integration step is obviously critical for the success of a curation system. However, it goes far beyond the scope of our report, which focuses on the integration and evaluation of a set of text mining services. The light integration we prepared for BioCreative is thus based on the existing EAGLi platform, which is used to acquire PMIDs and to further answer questions resulting from an automatic annotation process. Table 1 explains how the curation workflow has been instantiated in our CTD curation system (ToxiCat). The construction and evaluation of the ToxiCat binary classifier is then the main subject of this report since other components have been described elsewhere: EAGLi search (3), EAGLi's question-answering (3), EAGLi's Keyword extractor (3), GOCat (2) and NormaGene (4).

Data and methods

Data overview

BioCreative 2012 proposes to explore how text mining methods can successfully be applied to practically help biocuration of a large molecular biology knowledge base. The main objective of the Triage-I task is to explore how a set of MEDLINE records, directly retrieved from PubMed using the name of a particular chemical compound, can be ranked to prioritize the most relevant articles. In addition to the prioritized list of PMIDs, competitors are also asked to provide additional annotations of interest to maintain the CTD with the interacting entities (small molecules and gene products) and the pathologies likely to reflect the toxicity of the chemical compound; see (5) for more detailed information about all tasks of BioCreative 2012 and CTD.

The organizers provided a set of 1725 abstracts for training. This set was triaged and curated, but it is worth observing that CTD curators also use full-text articles to annotate

	Assisted EAGLi or PubMed	Assisted ToxiCat's binary classifier	Keyword in context (EAGLi)	Named-Entity recognition ad hoc NormaGeneGOCat	Categorization EAGL, NormaGene	EAGLi Question Answering
Retrieval	х					
Selection		х				
Reading			х			
Extraction				х		
Normalization					Х	
Feed-back	Х					Х

 Table 1. Components used to generate the ToxiCat system that was designed during BioCreative 2012 to curate the Comparative Toxicogenomics Database

the database. Approximately more than half of these articles contain no information about the chemical compound and/or the genes they are supposed to annotate. Symmetrically, less than half of the articles contain information

 Table 2. Distribution of entities in the provided benchmark

Entity name	Number of articles
Chemical compounds	735
Genes	583
Diseases	204
Co-occurrence of genes and chemical compounds	542
Input chemical compound in titles	381

 Table 3. Distribution of curated articles for each chemical in the selected sample

Chemical compound name	Number of articles per chemical compound	%Positive articles in the sample	
Raloxifene	270	60	
2-Acetylaminofluorene	178	45.5	
Amsacrine	69	53	
Quercetimin	542	77	

Table 4. Selected features for the SVM Classifier

about both a gene and a chemical, and only about an eighth of the articles contain information about diseases. The distribution of entity types in the benchmark is shown in Table 2.

The data were distributed in a set of files that included eight curated CTD entries describing the following chemical compounds: raloxifene, aniline, amasacrine, doxorubicin, aspartame, quercetin, 2-acetylaminofluorene and indomethacin (5). Our preliminary experiments show that using only the four chemicals shown in Table 3 performed better than using the eight compounds. This group of four chemical compounds is annotated with 1059 articles. The distribution of positive and negative instances in this subset is nearly balanced (see Table 3).

Methods

We designed a SVM classifier for the binary classification of articles with two classes: relevant for curation and not relevant for curation. All our experiments and developments use the libSVM package (6). The classifier returns a Boolean value together with a class estimate, which directly expresses the probability to belong either to the positive or the negative class. The features, which were selected to build the classification model, are shown in Table 4. An F-score is provided, which expresses the respective contribution of each feature to the binary classification model, as described in (8).

Features can be split within three subsets. The first feature set contains information about MeSH terms of articles

Features	FScore	Source
Normalized input chemical compound in MeSH terms	0.008	EAGLi
Journal name relevant for CTD task	0.1593	
Appearance of 'pharmacology', 'toxicity', 'drug therapy', 'metabolism', 'drug effects', 'chemistry' and 'chemical synthesis' as the main MeSH terms of the article	0.0672	
Input chemical compound in the abstract	0.025	Ad hoc keywords Recognizer
Input chemical compound in the title	0.028	
Chemical compounds in an abstract	0.023	
Frequency of chemical compounds in an abstract	0.0009	
Frequency of input chemical in an abstract	0.0036	
Input chemical compound detected in first three sentences ^a	0.0027	
Diseases in the abstract	0.0111	
Chemical compounds and genes in an abstract	0.072	NormaGene
Co-occurrence of genes and chemical compounds in a sentence	0.0036	
Co-occurrence of main chemical and genes in a sentence	0.0001	
Sum of score of every feature	0.04	EAGLi + ad hoc keywords Recognizer + NormaGene

The features are grouped according to the sources that produced them.

^aWe tried to use features generated by an argumentative classifier (7), but preliminary experiments were inconclusive.

extracted from the MEDLINE library, which is locally stored and indexed by the EAGLi's engine. The use of EAGLi has two main advantages when compared with PubMed's e-Utilities: (i) the response time is significantly improved from about 1s per PMID to an average of 50 ms for EAGLi, which results in an overall processing time at least one order of magnitude faster; (ii) recently published articles are not yet indexed with MeSH, while EAGLi offers the possibility to automatically index those articles with a modest processing time (~200 ms); see (2) for a presentation of the MeSH assignment system and (9) for a comparison against similar systems such as MetaMap. According to our observations, curated articles are usually indexed with major headings such as pharmacology, toxicity, drug therapy, metabolism, drug effects, chemistry and chemical synthesis. Very often, the indexing with MeSH also normalizes the name of the main chemical with a unique identifier (or preferred term) discussed in the article (i.e. raloxifene or amsacrine). The second subset of features is obtained via the NormaGene named-entity normalizer (4, 10). This gene and protein named-entity recognizer was developed for the BioCreative III task to address the GN task (4). Like other named-entity recognizer, it identifies the boundaries of the gene and protein name, but it also attempts to assign a unique identifier at the level of a UniProt or Entrez-Gene sequence. Thus, NormaGene also attempts to recognize, when possible, what organisms are mentioned in the article to ultimately link a gene/protein name with a unique sequence. When the species are not explicitly mentioned, NormaGene attempts to derive it from other textual entities such as cell lines or gene products. Internally, NormaGene is able to recognize all gene candidates stored in the Gene and Protein Synonyms DataBase (GPSDB) (11), as well as all species stored in NEWT (12), which is appropriate to annotate contents for UniProt/SwissProtKB but which does exceed the coverage of CTD. The internal gene and gene product dictionaries of NormaGene are therefore reduced to curate CTD. Finally, results returned by NormaGene are compared with the CTD genes controlled vocabulary to further reduce the list of results. The controlled vocabulary of CTD contains over 257 000 NCBI genes' identifiers and over 479 000 genes' names including synonyms. If the entities recognized by NormaGene are found in the CTD genes' vocabulary, then we extract all synonyms based on the approved genes ID and match them against the abstract. Indeed, gene and protein identifiers suggested by NormaGene cannot always be explicitly found in the body of the input document as NormaGene uses a generative model, which exploits also functional similarities (13) and not only textual similarities. Gene names used by CTD are imported from EntrezGene but unlike Entrez-Gene, a gene product in CTD is mostly concerned with human-related toxicology, which simplifies the gene recognition process.

The third set of features is an ad hoc keyword recognizer for diseases and chemicals. This keyword recognizer is based on the controlled vocabularies provided by CTD. We discovered that CTD vocabularies for chemicals and diseases contain several descriptors, which seems irrelevant for the curation task. However, the description of CTD vocabularies (see the 'CTD curation overview' on http://www.biocreative.org/tasks/bc-workshop-2012/triage/) explains that several branches of the original MeSH vocabulary were pruned from CTD's chemical and disease vocabularies (14) because of their weak relevance for CTD. Nevertheless, we discovered that in the vocabularies provided by the organizers, we have all these branches. It was therefore challenging to decide a priori which descriptors should have been excluded or not. For this task, we decided to rely on the UMLS Metathesaurus. For both chemical and disease entities, we created a Word-Sense Disambiguator (WSD) based on the UMLS Semantic Types (15). We remove non-relevant types of chemicals and diseases as listed in Table 5. Further, in order to eliminate common English words from the list of

Table 5. UMLS Semantic Types used by WSD to filter entities

UMLS Semantic Type	Name
T023	Body part, organ or organ component
T031	Body substance
T037	Injury or poisoning
T046	Pathologic function
T073	Manufactured object
T080	Qualitative concept
T081	Quantitative concept
T086	Nucleotide sequence
T087	Amino acid sequence
T088	Carbohydrate sequence
T103	Compounds or substances of definite molecular composition.
T114	Nucleic acid, nucleoside or nucleotide
T116	Amino acid, peptide or protein
T118	Carbohydrate
T119	Lipid
T120	Chemical viewed functionally
T123	Biologically active substance
T125	Hormone
T126	Enzyme
T127	Vitamin
T129	Immunologic factor
T168	Food
T196	Element, ion or isotope
T197	Inorganic chemical

candidates, we created a common English word recognizer based on a general-purpose English corpora. Unspecific disease and chemical names were thus discarded.

The general architecture of the ToxiCat workflow is shown in Figure 1. Articles data such as the PMID, the abstract and the journal name are passed to ToxiCat. The PMID is used to guery EAGLi's services in order to retrieve all MeSH terms of the article. The abstract of an article is also passed to the ad hoc keyword recognizer to detect chemicals and diseases candidates. Those candidates are then filtered by the common English word filter and finally by the WSD. In parallel, NormaGene detects the genes' names in the abstract and pass them to the CTD genes Control Vocabulary, which is going to filter out not relevant genes. The remaining gene identifiers are sent to the ad hoc synonyms recognizer, to detect all synonym names in the abstract. The journal Mapper checks the name of the journal against a list of domain-relevant journal names. Finally, the resulting bag of features is processed by the SVM classifier, which returns a score. This score directly expresses the probability that the article is relevant or not to be further annotated for CTD. The parameters of the SVM classification model are obtained using 10-fold cross-validation. We tested the model with a polynomial kernel and a RBF kernel, but the results were not significantly better than with the linear kernel we finally selected.

In Figures 2–5, we show an example of the full biocuration process with the ToxiCat web interface.

Results and conclusion

The results of ToxiCat (Group 120), computed on the official data provided by BioCreative 2012's organizers using official metrics, are shown in Table 6. This table provides two types of results:

- (1) Triage results: the mean average precision obtained when ranking documents (or MAP score).
- (2) Entity recognition results: the recalls obtained when attempting to recognize disease entities (Curated Disease Hit Rate), chemical entities (Curated Chemical Hit Rate) and gene products (Curated Gene Hit Rate).

In Table 6, ToxiCat shows competitive results in the following subtasks: relevance ranking, disease curation and chemical entity curation. From the results in Figure 6, it is also possible to see that recognition of genes and diseases in articles is usually more difficult than recognition of chemical entities. According to the results in Table 6, our gene recognition method (NormaGene) scores relatively low compared with the ad hoc chemical and disease recognition methods we developed for the competition. This result suggests that it is difficult to accurately customize a general purpose gene normalizer for a specific database curation task, although NormaGene obtained competitive results on the cross-species BioCreative III's GN task (4).

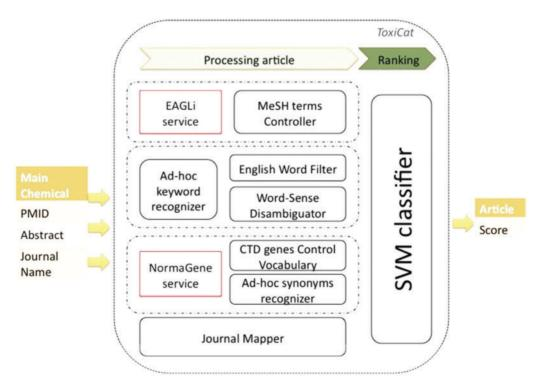


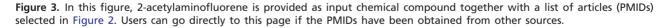
Figure 1. Workflow of ToxiCat and dependencies with existing online services.

Original article

and the second s	what	diseases are associated with 2-Acetylaminofluorene ?
		Search
Your questio Possible ans		: what diseases are associated with 2-Acetylaminofluorene ?, reformulated as diseases associated 2 Acetylaminofluorene are : O Carcinoma, Hepatocellular (16 matches in 7 documents) ; Liver Neoplasms, Experimental (12/6)
		DNA Damage (10 matches in 5 documents); Precancerous Conditions (10/5); Hypertension (9/3); Blood Pressure (10/3); Xeroderma Pigmentosum (7/3); Oxidative Stress (6/4); Disease Models, Animal (6/3); Neoplasms (6/3)
		Urinary Bladder Neoplasms (5 matches in 2 documents); Stress (5/4); Skin Neoplasms (5/2); Cell Transformation, Neoplastic (4/2); Arteriosclerosis (4/1); Lung Neoplasms (4/3) show all
		ToxiCat on the selected articles (Beta) : 🙈
		Carcinoma, Hepatocellular 🔺
Publ@ed	Ð	Hepatic microRNA profiles offer predictive and mechanistic insights after exposure to genotoxic and epigenetic hepatocarcinogens. Koufaris C , Wright J , Currie RA , Gooderham NJ Toxicol Sci. 2012 May Pmd : 22584684 Publiced Repression of this microRNA in a hepatoma cell line led to increased cell growth, thus miR-34a could
Publ@ed	I	Chronic administration of 2-acetylaminofluorene alters the cellular iron metabolism in rat liver. Shovleva SI, Muskhelishvili L, Trvndvak VP, Koturbash I, Tokar EJ, Waalkes MP, Beland FA, Pogribny IP Toxicol Sci. 2011 Oct; 123(2): 433-40 Pmid: 21785164 not only in rodent and human hepatocellular carcinomas but also in several preneoplastic pathological states associated with hepatocarcinogenesis
Pub <mark>l</mark> @ed I	Þ	Characteristics of hepatic nuclear-transcription factor-kappa B expression and quantitative analysis in rat hepatocarcinogenesis. Su Wen-Jing , Li Yue-Ming , Qiu Li-Wei , Sai Wen-Li , Shen Jun-Jun , Wana Yi-Lang , Wu Wei , Wu Xin-Hua , Yao Deng-Fu , Yu Hong-Bo Hepatobiliary Pancreat Dis Int. 2009 Oct, 8(5): 504-9 Pmid : 19922494 Jub Cled BACKGROUND: Hepatocellular carcinoma (HCC) is one of the most common malignant tumors METHODS: Hepatoma models were induced by oral administration of 2-acetamidoflurene (2-FAA) to male Sprague-Dawley rats
Publed	_	Quantitative analysis of hepatic hypoxia-inducible factor-1alpha and its abnormal gene expression during the formation of hepatocellular carcinoma. Gu Wen-Jing, Jiang Hua , Li Yue-Ming , Qiu Li-Wei , Sai Wen-Li , Shen Yu-Cheng , Wu Wei , Wu Xin-Hua , Yao Deng-Fu , Yao Min

Figure 2. This is the starting point and also—if the user decides to click on the final questions generated by the system, see Figure 5—the end point of the search and annotation process. Here, the user can select some PMIDs, which will be then sent to ToxiCat (Figure 3) to be prioritized (Figure 4) and finally processed to generate an annotation (Figures 4 and 5).

ToxiCat Web	Interface	BITEM Bibliomice and Text Mining Group
he list of articles should be either in th		icles to be ranked and annotated by the ToxiCat annotation engine. format for Track I, or as a list of pubmed ids separated by tab or a new line.
he list of articles should be either in th Main Chemical		



We evaluated the effectiveness of our ad hoc terms recognizer for diseases using usual recall and precision metrics. Our methods achieved a precision of 95% and a recall of 92% when tagging diseases in the training sample. On the training data, our optimal model obtained an accuracy of 80.5%. Then, we applied this model on the official data and obtained an accuracy of 77%, which suggests some moderate overfitting phenomena of our disease recognizer.

Figure 6 shows the results of the competition for each participating team. Our team (Team 120) was ranked #3

<<	<	Page 1 of 1			3 results		> >	
	Pubmed ID	Title	Journal	Gene	Chemical	Disease	s	Score
æ :	10737359	Bile acid secretion during rat liver carcinogenesis.	Life Sci	AFP	2-ACETYLAMINOFLUORENE DIETHYLNITROSAMINE	NEOPLASTIC PROCESSES CARCINOMA, HEPATOCELLULAR ADENOMA		0.7
•	17149594	Fibronectin and laminin induce expression of islet cell markers in hepatic oval cells in culture.	Cell Tissue Res	FIBRONECTIN LAM LANA FN1	ALLYL ALCOHOL			0.4
•	16603206	Application of a color-shift model with heterogeneous growth to a rat hepatocarcinogenesis experiment.	Math Biosci	FAH	CARCINOGENS PHENOBARBITAL N-NITROSOMORPHOLINE			0.1

Figure 4. The three selected PMIDs are ranked according to the statistical estimate (Score) computed by the SVM binary classifier. Each information extraction module (Gene, Chemical, Disease) provides here a list of descriptors for each PMID together with some meta-data (Journal name, Title, etc.), which are used as features by the classifier.

	Title	Journal	Gene	Chemical	Disease	Score
	ile acid secretion during r arcinogenesis.	at liver Life Sci	AFP	2-ACETYLAMINOFLUORENE DIETHYLNITROSAMINE	NEOPLASTIC PROCESSES CARCINOMA, HEPATOCELLULAR ADENOMA	0.
ody weight, sul onoclonal antib droxysteroid d DENOMA forma ghtly decrease hat happens du th HEPATOCEL	boutaneously, twice a wee body (MAb 14.1.3) against (dehydrogenase method indi ation (16-20 wk), but decre d throughout the whole pe uring cholestatic disease, a LULAR CARCINOMA) occurs	k from day 14 to day 35). In or SST-P with no cross-reactivity again cated that a significant reduction ased again during carcinoma tran- riod under study. HPLC analysis of continuous and progressive incree . A significant and transient incree	der to carry out planime inst the major liver isoforu (~26%) occurred during th isformation (32 wk). Thes f bile samples collected for ase in the cholic acid-to- ase at 16 wk (+120%) in th	partial hepatectomy (at day 21) plus 2 ACETA tric measurements of neoplastic tissue after n of CST (CST-H) was raised. Analysis of tota e formation of CST-P-positive foci (12 wk). e changes were not parallel to that observed r l h at different time points during hepato chenodeoxycholic acid ratio (from 4.4+/-0.). e proportion of bile acids amidated with gly alor bile acids are modified differently at van	r immunohistochemical stain I biliary bile acid output using This was restored to normal v i ni bile flow, which was prog carcinogenesis revealed that i 5 in control animals to 15.1+ ine as compared to those con	hing, a novel the 3alpha- values during pressively but n contrast to /-1.9 in rats hjugated with
More						Constraint Constraints
More						
What human	diseases can be ith a gene ?	What human diseases can be asso	ociated with AFP?			3
What human associated wi	and the state of the state of the state	What human diseases can be asso What chemicals can interact with				
What human (associated wi What chemica gene ? What human (ith a gene ?		AFP ? ociated with 2-ACETYLAM			
What human (associated wi What chemica gene ? What human (associated wi	ith a gene ? als can interact with a diseases can be	What chemicals can interact with What human diseases can be asso	AFP ? ociated with 2-ACETYLAM ociated with DIETHYLNTR -ACETYLAMINOFLUORENE	DSAMINE ?		

Figure 5. The user can request to visualize in the abstract the context of the annotation proposed in Figure 4. Toxicat tags genes/ proteins, chemicals and diseases in the abstract, providing a direct link to the CTD database for each of these entities. Finally, ToxiCat generates a set of questions ('More...') based on the entities that were earlier extracted. Optionally, the user can then return to the EAGLi's question-answering engine to obtain more information. The user can also obtain a list of Gene Ontology descriptors proposed by the GOCat Gene Ontology categorizer (http://eagl.unige.ch/GOCat/) based on the content of the PMID, cf. last line of the table.

Chemical/number of articles	Intermediate MAP score	Curated Gene Hit Rate	Curated Chemical Hit Rate	Curated Disease Hit Rate
Urethane/204	0.637	0.08	0.705	0.3
Phenacetin/86	0.831	0.203	0.676	0.5
Cyclophosphamide/154	0.716	0.117	0.747	0.582

Table 6. Comparative results of ToxiCat (Team 120) for the Task-I of BioCreative 2012

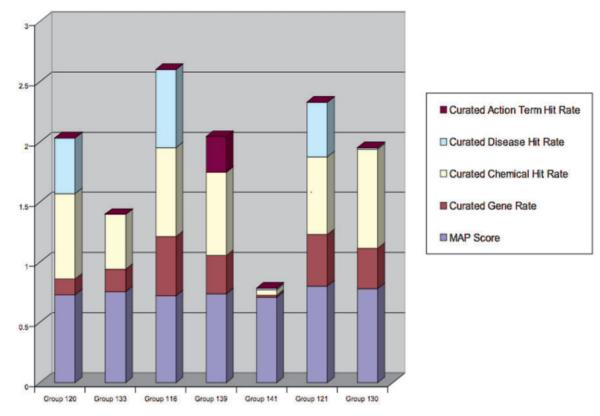


Figure 6. Aggregated scores of all participants in Track-I. ToxiCat is denoted under Team 120 (5).

when adding together entity recall and mean average precision. Such a result seems satisfying considering that our main work was to integrate existing components. However, it is worth to observe that the official evaluation was mainly driven by recall; therefore, it was theoretically possible to achieve top performances by providing low-quality precision. Thus, Team 116 apparently reports on competitive results, while in fact it underperforms most other competitors when looking at precision (mean average precision). This observation suggests that results submitted by this team contained more relevant descriptors but it is also possible that the results obtained by this team do contain more irrelevant descriptors!

Although current results seem suggesting that text mining can effectively help curators' tasks by providing access to more relevant contents, it is worth noticing that the effectiveness of ToxiCat is obtained by specializing some of the components. Indirectly, we defined an 'average user', while the real curation work might request a more complex design. When designing the system, we somehow customize a rather generic text processing pipeline (a search engine, EAGLi, a gene named-entity normalizer, NormaGene and several terminological resources such as GPSDB) to answer the specific needs of CTD. Such a step seems both rationale and empirically effective; however, it questions the role of the end-user platform. Indeed, if the system must help the professional annotator to curate CTD by basically speeding up prioritization of articles, then a system like ToxiCat might be suitable. On the opposite, if the system should help curating non-usual contents or novel chemical products, then the system is very likely inappropriate. Ultimately, if the system was to be used as the sole capturing tool for CTD curators, then it may hinder the annotation of new interacting genes, which are not yet listed in CTD as by design non-CTD genes are penalized by the system.

In conclusion, ToxiCat showed competitive performance, in particular for the recognition of disease and chemical compounds, but such an observation must be handled carefully since precision of the annotation has not been officially evaluated. More informative, the mean average precision (MAP), which measures the ranking effectiveness of ToxiCat, is also fairly competitive. MAP score showed that the selected SVM model produced promising results. Interestingly, the identification of pathologies seems nearly as difficult as the recognition of genes and gene products, while compared with gene and protein names such entities have been largely neglected. Finally, we plan to further investigate how a question-answering engine can be integrated into a biocuration pipeline, in particular to address situations where training data are not available.

Funding

The work presented in this article has been partially supported by the DebugIT project (http://www.debugit.eu/). DebugIT is funded by the European Community's Seventh Framework Programme under grant agreement n° FP7–217139, which is gratefully acknowledged.

Conflict of interest. None declared.

References

- Hirschman, L., Yeh, A., Blaschke, C. et al. (2005) BioCreAtivE I contest overview. BMC Bioinformatics, 6 (Suppl. 1), S1.
- 2. Ruch, P. (2006) Automatic assignment of biomedical categories: toward a generic approach. *Bioinformatics*, 22, 658–664.
- 3. Bauer, M.A. and Berleant, D. (2012) Usability survey of biomedical question answering systems. *Human Genomics*, **6**, 17+.
- 4. Lu,Z., Kao,H.Y., Wei,C.H. *et al.* (2011) The gene normalization task in BioCreative III. *BMC Bioinformatics*, **12** (Suppl. 8), S2.
- 5. Wiegers, T. (2012) Collaborative biocuration-text mining development task for document prioritization for curation. *Proceedings* of *BioCreative 2012*.
- Chang,C.-C. and Lin,C.-J. (2011) LIBSVM: a library for support vector machines. ACM Trans. Intell. Syst. Technol., 2, 27:1–27:27.

- Chen,Y.W. and Lin,C.J. (2006) Combining SVMs with various feature selection strategies. In I. Guyon, S. Gunn, M. Nikravesh, and L. Zadeh, (eds), *Feature extraction, foundations and applications*, Springer Berlin Heidelberg, pp. 315–324.
- 8. Trieschnigg, D., Pezik, P., Lee, V. *et al.* (2009) MeSH Up: effective MeSH text classification for improved document retrieval. *Bioinformatics*, **25**, 1412–1418.
- 9. NormaGene (http://pingu.unige.ch:8080/NormaGene). Gene Normalization web-service. (23 November 2012, date last accessed).
- Pillet, V., Zehnder, M., Seewald, A.K. *et al.* (2005) GPSDB: a new database for synonyms expansion of gene and protein names. *Bioinformatics*, 21, 1743–1744.
- 11. NEWT (www.ebi.ac.uk/newt/). UniProtKB taxonomy data. (23 November 2012, date last accessed).
- 12. Ehrler, F., Jimeno, A., Geissbühler, A. et al. (2005) Data-poor categorization and passage retrieval for Gene Ontology annotation in Swiss-Prot. *Bioinformatics*, **6** (Suppl. 1), s23.
- 13. Davis, A.P., Wiegers, T.C., Murphy, C.G. *et al.* (2011) The curation paradigm and application tool used for manual curation of the scientific literature at the Comparative Toxicogenomics Database. Database (Oxford), 2011:bar034.
- Jimeno-Yepes, A., McInnes, B. and Aronson, A. (2011) Collocation analysis for UMLS knowledge-based word sense disambiguation. *BMC Bioinformatics*, 12 (Suppl. 3), 54.
- Ruch, P., Boyer, C., Chichester, Ch. et al. (2007) Using argumentation to extract key sentences from biomedical abstracts. Int. J. Med Inform., 76, 195–200.