Chinese Herbal Medicines 15 (2023) 15-26



Review

Contents lists available at ScienceDirect

Chinese Herbal Medicines



journal homepage: www.elsevier.com/locate/chmed

Ethnopharmacology, phytochemistry and pharmacology of *Benincasae Exocarpium*: A review

Meng Zhang^{a,b,1}, Jialong Lei^{a,b,1}, Yansheng Wang^{a,b}, Jingze Zhang^{a,b,*}, Dailin Liu^{a,b,*}

^a Tianjin University of Traditional Chinese Medicine, Tianjin 301617, China

^b Tianjin Modern Innovation Chinese Medicine Technology Co., Ltd., Tianjin 300380, China

ARTICLE INFO

Article history: Received 5 July 2022 Revised 7 September 2022 Accepted 15 October 2022 Available online 9 December 2022

Keywords: Benincasa hispida (Thunb.) Cogn. Benincasae Exocarpium medicine and food homology modern pharmacology functional constituents

ABSTRACT

Benincasae Exocarpium (BE, Dongguapi in Chinese), as the dried outer pericarp of *Benincasa hispida* (wax gourd) in Cucurbitaceae family, is one of traditional Chinese medicines with the same origin as medicine and food. Up to now, 43 compounds were isolated from BE, including flavonoids, alkaloids, tannins, phenolic acids, soluble fiber and carbohydrates. Modern pharmacological studies and clinical practice showed that BE has diuretic, hypolipidemic effects, hypoglycemic, antioxidant, antibacterial, and other effects. The folk uses, functional factors, pharmacological activities, patents and clinical applications of BE were reviewed in this paper. In addition, the paper also discussed the current problems for the further studies. The information summarized in this paper provides valuable clues for the comprehensive utilization of medicine and food resources and gives a scientific basis for the development of medicinal plants of BE.

© 2022 Tianjin Press of Chinese Herbal Medicines. Published by ELSEVIER B.V. This is an open access article under the CC BY-NC-ND license (http://creativecommons.org/licenses/by-nc-nd/4.0/).

Contents

1.	1. Introduction				
2.	Ethno	pharmacology of Benincasa Exocarpium	16		
3.					
4.	Mode	Modern pharmacology of Benincasa Exocarpium			
	4.1.	Diuretic function	17		
	4.2.	Lipid-lowering function			
	4.3.	Hypoglycemic function	18		
	4.4.	Antioxidant function			
	4.5.	Antibacterial function			
	4.6.	Other functions			
5.	Applic	cation			
	5.1.	Patents of Benincasae Exocarpium			
	5.2.	Food application	23		
	5.3.	Clinical application			
6.		usion and prospect			
		Declaration of Competing Interest			
		owledgments			
		ences			

* Corresponding authors.

E-mail addresses: zhangjingze1977@163.com (J. Zhang), dailinlch@163.com (D. Liu).

¹ These two authors contributed equally to this work.

https://doi.org/10.1016/j.chmed.2022.10.001

1674-6384/© 2022 Tianjin Press of Chinese Herbal Medicines. Published by ELSEVIER B.V.

This is an open access article under the CC BY-NC-ND license (http://creativecommons.org/licenses/by-nc-nd/4.0/).

1. Introduction

Benincasa hispida (Thunb.) Cogn. (Wax gourd) is a plant of the Cucurbitaceae family, whose fruits have been used as food for thousands of years. B. hispida was originated in China and East India and later widely distributed in tropical, subtropical and temperate regions of Asia for now (Palamthodi, Kadam, & Lele, 2019). In addition to being used as vegetables, the fruits of B. hispida can also be dipped into various candies. The dried outer peels can be used as a medicinal, called Benincasae Exocarpium (BE, Dongguapi in Chinese), as traditional Chinese medicine (TCM) in China with a long history of use (Fig. 1). As a TCM, BE was first recorded in Materia Medica of the Kaibao Reign for removing lower abdomen water distension, diuresis and quenching thirst with taste sweet and slightly cold, authored by Han Liu and Zhi Ma in Song Dynasty. Now, BE, a kind of homology of medicine and food with some curative effects (Guo et al., 2022; Lee, Choi, & Kim, 2005), is documented in the first part of the 2020 edition of the Chinese Pharmacopoeia and its main functions are to dilute water to remove edema, relieve dysuria and heat (Commission, 2020). Phytochemistry analysis displayed that the main components of BE are flavonoids, alkaloids, tannins, trace elements and vitamins, which have pharmacological effects such as anti-oxidation, lipidlowering, anti-cancer and bacteriostasis (Lee, Choi, & Kim, 2005: Shetty et al., 2008: Soliman et al., 2020). This review summarized the ethnopharmacology, functional constituents, modern pharmacology and applications of BE by searching the literatures over the years, with view to providing a trustworthy basis for the follow-up research on the homology of medicine and food of BE.

2. Ethnopharmacology of Benincasa Exocarpium

BE had been used in various countries for thousands of years as medicine and food. It not only appeared on the dining-table, but also often was made into medicinal food (Lan, Chen, & Yanagida, 2009; Yao et al., 2019). As food, it is a vegetable that is loved by people, especially in Asian regions such as China, India, Korea, and Japan. BE can be cooked on its own or eaten with meat or other vegetables, and it is mostly used as kimchi in Korea (Al-Snafi, 2013). As medicine, BE can be used as a single drug or in combination with other natural medicines to prevent or treat diseases such as poor urination, obesity and high blood sugar. In India, BE, known as Kushmanda, had been used to treat diabetes, diuretic diseases, urinary tract infections, and chronic inflammatory diseases under the guidance of traditional Ayurvedic medicine (Deeksha et al., 2021). A review, published in 2021, sorted out antiviral drugs or local plants commonly used in Thailand since ancient times, showing that BE has antiviral pharmacological activity (Julsrigival et al., 2021). Compared with the above countries, BE is more widely used





Benincasa hispida

Dried peel of Benincasa hispida

Fig. 1. Photograph of Benincasae Exocarpium.

in China. According to the guidance of traditional Chinese medicine theory, the nature of BE is slightly cool, and the taste is sweet (Li, 2020), mainly attributed to the spleen and small intestine meridians (Shih et al., 2001). BE has a long history of folk medicine to treat symptoms such as heat syndrome, dysuria, low back pain and urticaria. The ancient medical books about BE were arranged in Fig. 2. BE was recorded in various medical books, including *Materia Medica of the Kaibao Reign* published in A.D. 974, and recorded in books such as *Illustrated Classic of Materia Medica* and *Compendium of Materia Medica* latterly. In the *Compendium of Materia Medica*, BE is sweet, flat, non-toxic and mainly used to treat fall damage and low back pain. In 2020, BE was included in *Chinese Pharmacopoeia* as a traditional Chinese medicine.

3. Functional constituents

In recent years, there had been many studies on the chemical constituents of the whole fruit of *B. hispida*, which mainly contain phenolic compounds, flavonoids, alkaloids, volatile compounds, and polysaccharides. However, there were few studies on the chemical constituents of BE, and only 43 compounds have been reported at present. The analysis of functional factors has demonstrated that BE contains flavonoids, alkaloids, tannins, trace elements and vitamins. Flavonoids and alkaloids are the main chemical components related to the biological activity and pharmacological properties of BE. The main compounds obtained from BE were exhibited in Table 1.

Flavonoids, a class of substances with a wide range of pharmacological activities, are one of the main chemical components in BE (Hakiki, Fauziyyah, & Wijanarti, 2021; Ryu, Lee, & Whang, 2021). A total of 14 flavonoids were isolated and identified from BE (1–14). These flavonoids were classified according to the structure, including six flavones (1–6), one flavonol (7), four isoflavones (8–11), one flavanone (12) and two flavanonols (13–14). The chemical structures of flavonoids in BE were shown in Fig. 3. There was a total of nine flavonoid glycosides in BE, among which there were five C8-glycosides and one C6-glycoside. Vitexin and orientin are both flavone C8-glycosides, while isovitexin belongs to flavone C6glycoside. Flavonoids gained from medicinal and food homologous plants had special significance for the treatment of chronic diseases, due to the advantages of low cost, high safety, and high patient compliance (Hajiaghaalipour et al., 2015).

There were 11 alkaloids isolated and identified from BE (**15–25**), and their structures were exhibited in Fig. 4. These alkaloids were classified as heterocyclic alkaloids and non-heterocyclic alkaloids based on the position of nitrogen atoms. In 11 alkaloids of BE, nine compounds (**15–24**) were heterocyclic alkaloids and one (**25**) was non-heterocyclic alkaloid (Bhambhani, Kondhare, & Giri, 2021). According to the chemical structures, there were two piperidine alkaloids (**15,16**), four terpenoids alkaloids (**17, 21–23**), one steroid alkaloid (**18**), one macrocyclic spermine alkaloid (**19**), one tetrahydroisoquinoline alkaloid (**20**), one carboline alkaloid (**24**), and one spermidine alkaloid (**25**). Through combing and analyzing the pharmacological effects of alkaloids, it was exposed that they have preventive effects on obesity, diabetes, and oxidation and might be the functional constituents of BE (Dinda et al., 2020).

Phenolic acids are polyphenols with a carboxylic acid (–COOH) functional group. Phenolic acids are commonly classified as hydroxybenzoic acid and hydroxycinnamic acid based on the carbon framework (Tatipamula & Kukavica, 2021). Five phenolic acids, *p*-hydroxybenzoic acid (**26**), protocatechuic acid (**27**), gallic acid (**28**), methyl chlorogenate (**29**), and caffeic acid (**30**) were also discovered in BE and their structures were listed were listed in Fig. 5. Three phenolic acids (**26–28**) belong to hydroxybenzoic acid struc-




Fig. 2. Ancient medical books of Benincasae Exocarpium.

Diuretic detumescence used for water swelling, bad urination, hot thirst, short red

ture, and the other two (29-30) belong to hydroxycinnamic acid structure.

In addition, other types of components in BE, such as triterpenes, heptane, adenosine, soluble fibers, vitamins, trace elements and carbohydrates, were also identified. Some of these ingredients were listed in Table 1, and the structures were displayed in Fig. 6. Trace elements such as potassium and calcium may be diuretic components in BE (Kumar, Mythily, & Mythily, 2012). In addition, the study found that galactose, glucose, xylose and sorbose were identified in BE by thin-layer analysis (Kumar, Mythily, & Chandraju, 2012).

4. Modern pharmacology of Benincasa Exocarpium

BE contains a variety of functional ingredients that are beneficial to the human body, and has high edible and medicinal value. Modern pharmacological studies have verified that BE showed many biological functions, such as lipid-lowering, hypoglycemic, anti-oxidation, antibacterial, diuretic and so on (Fig. 7).

4.1. Diuretic function

The number of patients with hypertension, chronic kidney disease, and edema is increasing, and medicinal and food homologous substances with diuretic properties have been found to help urinate, reduce fluid retention, and assist in the treatment of cardiovascular disease (de Souza, Mariano, Cechinel-Zanchett, & Cechinel-Filho, 2021). The diuretic effect of BE had been reported since it was recorded for the first time in Materia Medica of the Kaibao Reign. There has been extensive clinical experience using BE to treat patients with systemic edema and dysuria, dating back to ancient times. A Chinese herbal tea containing BE has been shown to increase the urine production of rats (Chen et al., 2000). After drinking Chinese tea for two weeks, the urine volume of the control group was (20.7 ± 5.6) mL/d, and the urine volume of the administration group was (28.4 ± 8.9) mL/d, which indicated that there was a significant difference between the two groups of data (P < 0.001).

At the same time, a decrease in blood pressure afterward was also observed, possibly due to the diuretic effect of the Chinese tea.

Although the diuretic effect of BE had a long history, there was little research on the active ingredient and mechanism of action with diuretic function. Therefore, the diuretic effect of BE still has great potential in modern pharmacological research.

4.2. Lipid-lowering function

Occasionally, medicinal and food homologous substances are referred to as "functional foods". BE is one of the functional foods, which has a certain relieving effect on obesity and a controlling effect on weight (Choudhary & Grover, 2012). In the study on the prevention of obesity with BE, the weight gain of mice fed in the extract of BE (EBE), which was derived from 75% ethanol, was significantly inhibited (P < 0.05), by comparing with the normal highfat diet group. Meanwhile, there was no significant difference in food consumption among each group, but the contents of lowdensity cholesterol, total protein, and triglycerides in serum and liver were reduced in C57BL/6 mice in EBE group. In the study of BE in treating obesity, mice were divided into normal HF group and HF with 1% EBE group, accompanied by two weeks of feeding. However, the weight of the administration group did not decrease significantly. These results suggested that the ethanolic extract of BE had the function of preventing obesity, but the treatment was not observed. It was indicated that the lipid-lowering effect of BE could originate from the inhibition of peroxisome proliferatorsactivated receptor (PPAR) and HMG-CoA reductase (HMGCR) signaling through studies at the cellular level and gene expression level (Gu et al., 2013).

At present, lipid-lowering effects of drugs were mainly through the following four pathways: affecting total cholesterol (TC) pathway, triglyceride (TG) pathway, TC and TG pathway, and genomics intervention. Genistin is an isoflavone component of BE, which could inhibit lipid accumulation by adipocytes by affecting TC and TG pathways. The inhibition rate was 21.7% with the concentration of genistin 50 µmol/L and 69.2% with the concentration of

Table 1

Functional factors isolated from Benincasae Exocarpium.

Classes	No.	Formula	Compounds	References
Flavonoids	1	C ₂₈ H ₃₂ O ₁₅	Diosmin	Hakiki, Fauziyyah, & Wijanarti, 2021
	2	$C_{21}H_{20}O_{10}$	Isovitexin	Ryu, Lee, & Whang, 2021
	3	$C_{21}H_{20}O_{10}$	Vitexin	Ryu, Lee, & Whang, 2021
	4	$C_{21}H_{20}O_{11}$	Orientin	Ryu, Lee, & Whang, 2021
	5	C ₂₇ H ₃₀ O ₁₄	Vitexin-2"-O-rhamnoside	Hussain et al., (2022)
	6	C ₂₇ H ₃₀ O ₁₅	Vitexin-4"-O-glucoside	Hussain et al., (2022)
	7	$C_{15}H_{10}O_7$	Quercetin	Deeksha et al., (2021)
	8	$C_{20}H_{18}O_4$	Neobavaisoflavone	Hakiki, Fauziyyah, & Wijanarti, 2021
	9	$C_{22}H_{22}O_{11}$	Tectoridin	Hakiki, Fauziyyah, & Wijanarti, 2021
	10	$C_{21}H_{20}O_{10}$	Genistin	Hakiki, Fauziyyah, & Wijanarti, 2021
	11	C ₂₇ H ₃₀ O ₁₄	Puerarin-4'-O-glucoside	Hakiki, Fauziyyah, & Wijanarti, 2021
	12	C ₂₀ H ₂₀ O ₅	Kushenol S	Hakiki, Fauziyyah, & Wijanarti, 2021
	13	C ₃₀ H ₃₆ O ₇	Kushenol M	Hakiki, Fauziyyah, & Wijanarti, 2021
	14	C ₃₀ H ₃₈ O ₈	Kosamol A	Hakiki, Fauziyyah, & Wijanarti, 2021
Alkaloids	15	C ₃₄ H ₅₇ NO ₇	Ningpeisinoside	Hakiki, Fauziyyah, & Wijanarti, 2021
	16	C ₂₂ H ₂₅ NO ₂	Lobelanine	Hakiki, Fauziyyah, & Wijanarti, 2021
	17	C24H39NO6	Neoline	Hakiki, Fauziyyah, & Wijanarti, 2021
	18	C ₃₀ H ₃₇ N ₅ O ₅	Ergosine	Hakiki, Fauziyyah, & Wijanarti, 2021
	19	C ₂₇ H ₄₃ NO ₆	Pingpeimine C	Hakiki, Fauziyyah, & Wijanarti, 2021
	20	$C_{30}H_{40}N_4O_5$	Ephedradine C	Hakiki, Fauziyyah, & Wijanarti, 2021
	21	C24H39NO7	Fuziline	Hakiki, Fauziyyah, & Wijanarti, 2021
	22	C ₂₆ H ₄₁ NO ₇	Delbruline	Hakiki, Fauziyyah, & Wijanarti, 2021
	23	$C_{37}H_{42}N_2O_6$	Daurinoline	Hakiki, Fauziyyah, & Wijanarti, 2021
	24	C ₁₈ H ₂₃ N ₃ O ₂	Picrasidine K	Hakiki, Fauziyyah, & Wijanarti, 2021
	25	$C_{28}H_{42}N_4O_6$	Kukoamine A	Hakiki, Fauziyyah, & Wijanarti, 2021
Phenolic acids	26	C ₇ H ₆ O ₃	p-hydroxybenzoic acid	Ryu, Lee, & Whang, 2021
	27	C ₇ H ₆ O ₄	Protocatechuic acid	Ryu, Lee, & Whang, 2021
	28	C ₇ H ₆ O ₅	Gallic acid	Ryu, Lee, & Whang, 2021
	29	C ₁₇ H ₂₀ O ₉	Methyl chlorogenate	Hakiki, Fauziyyah, & Wijanarti, 2021
	30	C ₉ H ₈ O ₄	Caffeic acid	Ryu, Lee, & Whang, 2021
Others	31	C ₁₃ H ₁₈ O ₈	Tachioside	Hakiki, Fauziyyah, & Wijanarti, 2021
	32	$C_{14}H_{20}O_8$	Cimidahurinine	Hakiki, Fauziyyah, & Wijanarti, 2021
	33	$C_{14}H_6O_8$	Ellagic acid	Deeksha et al., (2021)
	34	$C_{30}H_{46}O_{6}$	Elculentic acid	Hakiki, Fauziyyah, & Wijanarti, 2021
	35	$C_9H_{20}N_2O_2$	Laminine	Hakiki, Fauziyyah, & Wijanarti, 2021
	36	$C_{10}H_{13}N_5O_4$	Adenosine	Hakiki, Fauziyyah, & Wijanarti, 2021
	37	C ₈ H ₈ O ₃	Isovanillin	Ryu, Lee, & Whang, 2021
	38	$C_{20}H_{20}O_4$	Tsaokoarylone	Hakiki, Fauziyyah, & Wijanarti, 2021
	39	$C_{25}H_{28}O_4$	Mulberrofuran N	Hakiki, Fauziyyah, & Wijanarti, 2021
	40	$C_6H_6O_3$	5-Hydroxymethylfurfural	Hakiki, Fauziyyah, & Wijanarti, 2021
	41	$C_{19}H_{22}O_5$	Thannilignan	Hakiki, Fauziyyah, & Wijanarti, 2021
	42	C ₁₇ H ₂₄ O ₃	Shogaol	Hakiki, Fauziyyah, & Wijanarti, 2021; Yao et al., 2016
	43	$C_{19}H_{18}O_4$	Moracin C	Ryu, Lee, & Whang, 2021

100 µmol/L. Further studies discovered that genistin can inhibit the production of specific proteins in adipocytes and the expression of genes responsible for these proteins, including adipocyte binding protein 2 (aP2)/fatty acid-binding protein 4 (FABP4), CCAAT-enhancer-binding protein α (C/EBP α), and peroxisome proliferator-activated receptor γ (PPAR γ). At the same time, the production of lipase was also inhibited, such as fatty acid synthase (FAS), ATP citrate lyase (ACL), and acetyl-CoA carboxylase 1 (ACC1) (Choi, Shim, & Kim, 2020).

Delbruline is an alkaloid found in BE that exhibits bioactivity against lipid aggregation *in vitro*. The levels of TG, TC, alanine transaminase (ALT) and Aspartate transaminase (AST) in free fatty acid (FFA)-induced BRL cells were evaluated. Results indicated that Delbruline (1, 5, and 10 μ mol/L) inhibited the levels of TG, ALT, and AST in a dose-dependent manner (Ma et al., 2022).

p-Hydroxybenzoic acid obtainedfrom BE also had the effect on lipid-lowering by affecting the TC pathway. After administration of *p*-hydroxybenzoic acid, the mRNA expression of stearoyl-CoA desaturase-1, ACC1, sterol regulatory element-binding protein 1c, peroxisome proliferator- activated receptor were decreased, compared with the comparison model group (Lin, Yang, Chen, & Yin, 2021). Through network pharmacology and molecular docking technology analysis, the total docking score of *p*-hydroxybenzoic acid in low density lipoprotein receptor (LDLR) was 5.75, indicating a good affinity with LDLR. LDLR is the receptor that encodes low

density lipoprotein. Lan et al. speculated that *p*-hydroxybenzoic acid increased the expression of LDLR, enhanced low density lipoprotein (LDL) absorption and metabolism in the liver, and decreased the level of LDL in the serum. Therefore, *p*-hydroxybenzoic acid showed the activity of lipid-lowering (Lan et al., 2020). The lipid-lowering mechanisms of these components were shown in Fig. 8. The lipid-lowering effect of BE is widely used in the folk, and the mechanism of action could be the TC and TG pathway, which regulates lipid-metabolizing enzymes and other proteins such as PPAR.

4.3. Hypoglycemic function

BE, as food with hypoglycemic function, could not only play an important role in lowering blood sugar, slowing down the occurrence of complications caused, but also reduce the frequency of use of conventional drugs (Jia, Gao, & Tang, 2003; Sharma, Chatterjee, Kumar, Variyar, & Sharma, 2010). In order to explore the hypoglycemic effect of BE, the experiment was conducted with the produced advanced glycation end products (AGE), α -glucosidase (α -G) and α -amylase (α -A) as indicators. The inhibitory effects of various extracts of BE (water, BuoH, ethyl acetate, *n*-hexane) on hypoglycemic indexes were determined. Among them, the comprehensive inhibitory effect of *n*-BuOH extract and ethyl acetate (EtOAc) extract of BE was better than others, showing sig-

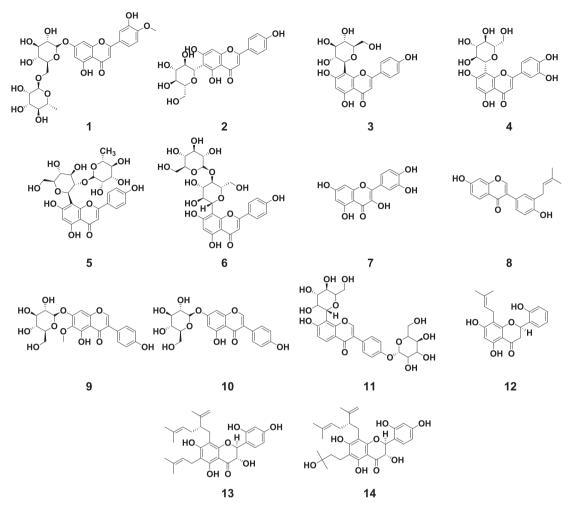


Fig. 3. Flavonoids compounds isolated from Benincasae Exocarpium.

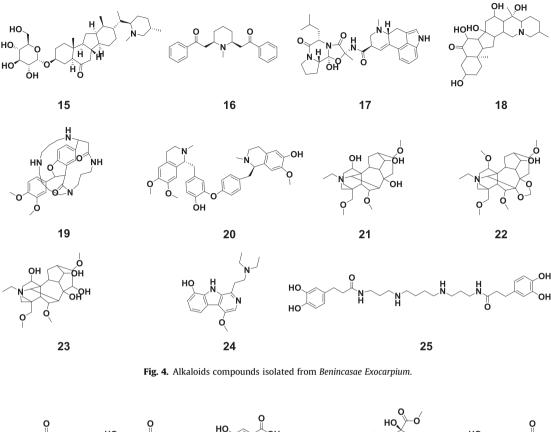
nificant differences with acarbose group (Ryu, Lee, & Whang, 2021). In another study, the water extract of BE had about three times the inhibitory effect on α -A than the methanol extract. The reason could be that the water extract of BE had the highest content of polyphenols (335.39 mg/g), the methanol extract had the highest content of flavonoids (0.58 mg/g), therefore, polyphenols may be the active ingredients in BE (Bellur Nagarajaiah & Prakash, 2014).

At present, the anti-diabetic mechanisms of natural products include the following: inhibition of α -glucosidase and α -amylase in the digestive tract; mediating glucose uptake and glucose transporter through the insulin pathway; promotion of insulin secretion and pancreatic β -cell proliferation; inhibition of protein tyrosine phosphatase 1B activity (Rios, Francini, & Schinella, 2015).

Caffeic acid, a small phenolic acid in BE, has insulin-mediated hypoglycemic effects. C57BL/ KsJ-db/db mice were given a 0.02% caffeic acid diet for five weeks. The caffeic acid group significantly reduced blood glucose levels compared to the control group. In the treated group, plasma insulin, c-peptide, and leptin levels were significantly higher than those in the control group, while plasma glucagon levels were significantly lower. Glucokinase activity and glycogen content were increased, while the activities of glucose-6-phosphatase and phosphoenolpyruvate carboxykinase were decreased in the administration group. At the same time, glucose transporter 2 (GLUT2) expression was decreased in the liver, and glucose transporter 4 (GLUT4) expression was significantly increased in adipose cells. Caffeic acid works (Fig. 9A) by increasing insulin secretion and reducing glucose output from the liver in animals with type 2 diabetes while increasing glucose processing levels in fat cells (Espinoza-Hernandez et al., 2021).

The therapeutic effect of flavonoids with multiple phenolic hydroxyl groups on diabetes could be due to its inhibitory effect on α -A and α -G, and the strength of this effect may be related to the structure of the compound. Isovitexin and vitexin have hypoglycemic effects, and the mechanism of action could be the certain inhibitory effect on α -G and α -A. Isovitexin (IC₅₀ value of 23.26 μ mol/L) had a stronger inhibitory effect on α -G than vitexin $(IC_{50} \text{ value of } 25.11 \, \mu \text{mol/L})$ (Li et al., 2009), which may be due to different sugar binding sites in their structures. Isovitexin is a C6 glycoside and vitexin is a C8 glycoside (Zhu et al., 2020). Vitexin-2"-O-rhamnoside, a C8 glycoside compound with multiple phenolic hydroxyl groups, was reported from *n*-BuOH and ethyl acetate extracts of BE (Hussain et al., 2022). It had inhibitory effects on both α -A and AGE of bovine serum albumin (BSA) -glucose and BSA-methylglyoxal (MGO) systems with IC₅₀ values of (12.82 \pm 1.18), (29.58 \pm 1.02) and (12.49 \pm 0.81) $\mu mol/L$, respectively (Ryu, Lee, & Whang, 2021).

Orientin had been shown to improve substrate utilization during insulin resistance. The basic mechanism of orientin could be through the regulation of insulin signaling and energy metabolism (Mazibuko-Mbeje et al., 2021). C3A liver cells were treated with palmitate at 0.75 mmol/L concentration for 16 h, and the model cells were treated with orientin at 10 μ mol/L for 3 h to observe the effect of orientin. Enhancing palmitate and glucose uptake in



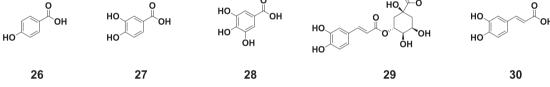


Fig. 5. Small-molecule phenolic acids compounds isolated from Benincasae Exocarpium.

cells by maintaining substrate utilization showed that orientin could effectively improve metabolic activity. Further studies had shown that the hypoglycemic effect of orientin may be associated with improved expression of genes related to insulin signal transduction (Irs1 and Pi3k), GLUT 2, and energy regulation (Ampk and Cpt1). The hypoglycemic mechanisms of orientin were shown in Fig. 9B.

4.4. Antioxidant function

Diseases caused by free radicals can be prevented by the use of antioxidants, which are used to eliminate over oxidizing free radicals (Abeyrathne, Nam, & Ahn, 2021; Munteanu & Apetrei, 2021). The DPPH free radical scavenging method was used to investigate the antioxidant effect of BE and its antioxidant components. The results showed that at the concentration range of 10–100 μ g/mL, 80 μ g/mL water extract had the highest scavenging ability, reaching 86.36%, while methanol extract had the highest antioxidant activity, reaching 88.02% at the concentration of 100 μ g/mL (Rana & Suttee, 2012). In addition, it was also reported that the antioxidant capacity of BE 50% methanol extract was 83.85%, and the antioxidant capacity of BE 75% methanol extract was 82.30% (Huang, Huang, Tso, Tsai, & Chang, 2004).

Flavonoids are the main antioxidant components of BE. Orientin is a flavonoid glycoside of BE with certain antioxidant capacity. The antioxidant capacity was investigated by scavenging DPPH experiment, and the result displayed that the IC_{50} value of orientin was 0.84 μ mol/L (Ma et al., 2020). In addition, the antioxidant activity of orientin was stronger than vitexin, and investigators speculated that the reason could be that the orientin has more *O*-phenolic hydroxyl structure (An et al., 2012; Xie et al., 2022).

Dietary plants have extensive antioxidant pharmacological effects. As a very popular vegetable in Asia, BE has been proved by experiments.

4.5. Antibacterial function

The bacteriostatic effect of BE has been concerned. The experimenters used the disc diffusion method to determine that the water extract of BE exhibited inhibitory effect on *Staphylococcus epidermidis* (the inhibition zone was 6.6 ± 0.07 mm) and *Proteus vulgaris* (the inhibition zone was 6.5 ± 0.08 mm) (Noriham Abdullah et al., 2012). In addition, the antibacterial effect of different extracts of BE was studied by pore diffusion method. The results showed that methanol extract and ethyl acetate extract had stronger antibacterial activity than chloroform extract. The MIC of methanol extract against *Bifidobacterium subtilis*, *Sarcina lutea*, *Xanthomonas campestris*, *Escherichia coli* and *Pseudomonas denitrificans* were 510, 260, 120, 510 and 120 µg/mL, respectively (Md et al., 2021). Gold nanoparticles (GNPs) was synthesized by the aqueous extract of BE. The effects of BE nanoparticles on the viability of *Klebsiella pneumonia*, *Salmonella abony*, Gram-positive *Staphylococ*.

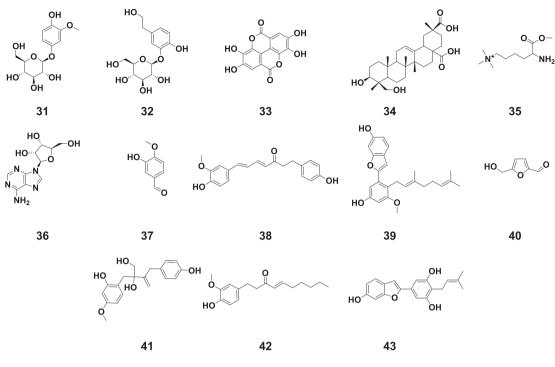


Fig. 6. Other compounds isolated from Benincasae Exocarpium.

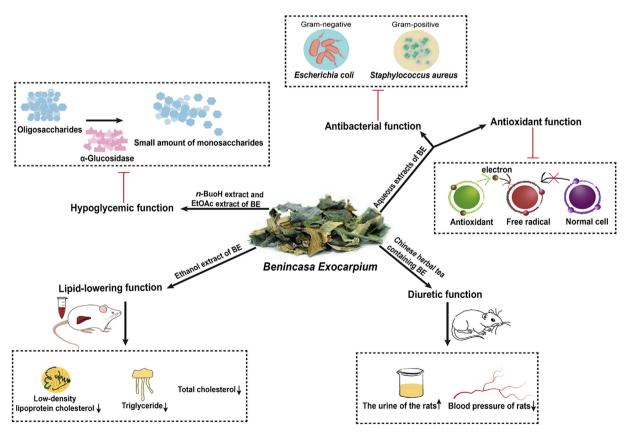


Fig. 7. Modern pharmacological functions of Benincasae Exocarpium.

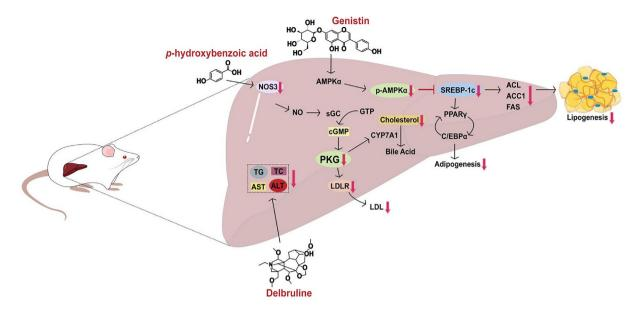


Fig. 8. Lipid-lowering function of some compositions of Benincasae Exocarpium.

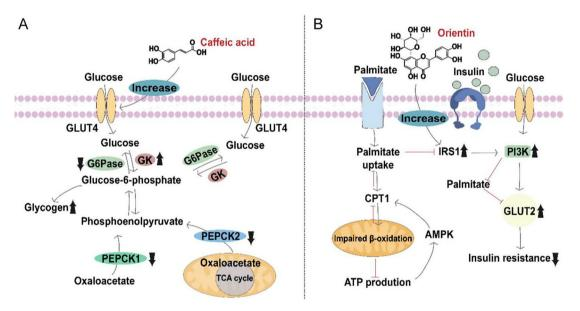


Fig. 9. Hypoglycemic function of caffeic acid and orientin from Benincasae Exocarpium.

cus aureus and Gram-negative *E. coli* were investigated. In addition, the minimum bactericidal concentration (MBC) values of the GNPs assayed against bacteria were 65.5, 84.5, 111.5 and 80.8 μ g/mL, respectively. The above experimental results showed that BE had antibacterial effect, and the antibacterial effect was improved when BE was made into nanoparticles (Al Saqr et al., 2021; Devi & Ahmaruzzaman, 2016).

4.6. Other functions

In addition, BE had anti-inflammatory and analgesic effects. Methanol extract of BE inhibited hot plate pain in mice, acetic acid-induced writhing, and formalin-induced pain in a dose-dependent manner (0.25–1.5 g/kg). Moreover, the extract could inhibit the inflammatory response induced by fresh egg albumin in rats and the convulsion response induced by pentetetrazole in mice. These inhibitions were statistically significant (Parida, Sahu, Debata, & Panda, 2010).

Moreover, some scholars synthesized gold nanoparticles, namely GNPs, using water extract of BE as raw material. The MTT method was used to investigate the toxicity of BE Gold Nanoparticles on cancer cells (Hela) and normal cells (osteoblasts). The results presented that when the concentration of Nanoparticles was $0.62-20 \ \mu g/mL$, cancer cells lost their viability quickly, and the IC_{50} value was 2.25 $\mu g/mL$. Interestingly, the nanoemulsion was less toxic to normal cells, and at a concentration of 20 $\mu g/mL$, the inhibition rate against normal cells was still<30% (Al Saqr et al., 2021). This means that GNPs have certain selectivity for tumor cells and have significance for targeted drug delivery of tumor cells.

5. Application

5.1. Patents of Benincasae Exocarpium

As "medicine and food homologous" food has received growing attention in the world, the research and product development of medicine and food homologous food have been become the focus of studying (Wang et al., 2022). The Baiten website (https:// www1.baiten.cn/) can be used to find patent information (Ji et al., 2020). As shown in Fig. 10, the patent application began in 1983. Till now, there are 2188 patents related to BE, of which 2057 published patents were applied for in China at most. And the number of applications reached a staged peak (413) and set a new record high in 2016. The number of patent applications in China was the top one, indicating that the region had a high degree of activity in technological innovation and fierce market competition. After technical classification analysis, it was found that most of these patents were developed around the necessities of human life, accounting for 91.91% of the total number of patents. Further data analysis revealed that most of the patents were related to drugs and food. The number of pharmaceutical and food patents accounted for a large proportion, accounting for 47.8% and 38.2% of the total number of patents respectively. Among them, foodrelated patents mainly include the production of tea, noodles, beverages, biscuits and other food products. In addition, there was also a patent for designing the waxy surface of BE as a fruit preservation layer, which is for the preservation of strawberries (Sreenivas, Chaudhari, & Lele, 2011).

5.2. Food application

The fruits of *B. hispida* can be used as vegetables and fruits, and the peel is also used as food in daily life. The application about BE as food were arranged in Fig. 11. The nutritious compositions of peel and pulp are similar, but the content of each component is different (Deeksha et al., 2021). Interestingly, BE can also be used alone to make medicinal diet and tea. Wax gourd peel-black bean soup is the medicinal food using BE as the raw material with the effect of clearing heat and removing dampness, diuresis and detoxification. In addition, crucian carp-wax gourd peel soup is also a delicacy that was often eaten on the table. Soup can be used to relieve body edema and relieve bloating caused by irregular diet (Tan & Zhang, 2017).

Tea was the first Chinese herbal medicine used by the Chinese. Currently, tea has become an attractive complementary and alternative medicine (Pan et al., 2022). However, for people with weak spleen and stomach, long-term use of BE has certain sub-health risks, because the essence of BE is cool. Therefore, people tend to add warm ingredients to neutralize the cold of BE. As a material of tea, BE was often used with lotus leaf, cassia seed, adlay and tuckahoe. Wax gourd peels tea and wax gourd peel-lotus leaf tea had a great sales volume on Chinese shopping applications. These teas can be used daily, with a certain diuretic and detumescent effect, and they are benefit for edema and weight loss as one of the choices of daily drinks.

Furthermore, the dried and crushed BE was good food ingredient, which was added to the walnut cake to help reduce the content of oil and sucrose, and could decrease the risk of obesity and high blood sugar caused by long-term consumption (Li, Li, & Zhao, 2015). BE powder with an added amount of 4.6% was made into steamed bread together with strong flour. The final sensory evaluation was 95 points (Li, Li, & Zhang, 2015).

5.3. Clinical application

The diuresis and swelling effect of BE had been used by experts since ancient times. BE can be used as a single prescription or as a traditional Chinese medicine (TCM) compound with other TCM for the treatment of edema symptoms in all ages. A total of 100 patients with acute nephritis from Daye County People's Hospital in Hubei Province received the compound TCM containing BE, which reduced facial swelling and increased urination. The formula consists of 10 TCMs, among which the amount of BE was the largest. The 68% of patients were cured, and other patients supplied signs of improvement (Hu, 1991). Decoction of BE and red bean was recorded in Modern Practical Chinese Medicine, published in 1956, which can reduce swelling and diuresis. A total of 120 patients with primary nephrotic syndrome in the Department of Nephrology of the First Affiliated Hospital and the Second Affiliated Hospital of the Hunan University of Chinese Medicine from June 2016 to June 2017 were selected as clinical samples. A total of 60 patients were treated with conventional western medicine, and the other 60 patients were treated with BE decoction. The time of edema resolution was (13.6 ± 4.0) d in the BE group and (22.9 ± 5.0) d in the western medicine group. The time of edema resolution in BE group was significantly shorter than that in western medicine group (P < 0.05) (Cai et al., 2019). The experimental group used BE concentrate, and in the control group, the 11 patients were given the same amount of water (Antian Wang, 1964). The study found that patients in BE group urinated faster and had higher urine output in the first 2 h by compared with the two groups (P < 0.01). Professor Nie, a famous TCM expert, attributed kidney disease to edema of TCM. The frequency of BE

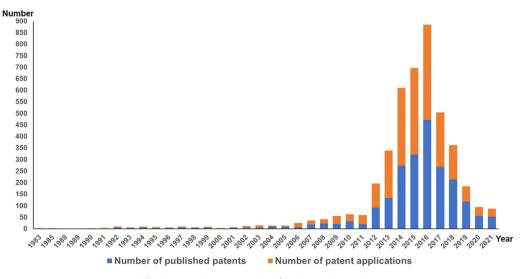


Fig. 10. Annual patent quantity of Benincasae Exocarpium.



Fig. 11. Application of Benincasae Exocarpium. in food and medicine.

used by Nie in the treatment of kidney diseases was 65.37% (Li, 2012).

In particular, BE can be used to treat urticaria, both acute and chronic. Dr. Chen had 495 prescriptions for urticaria, including 379 cases (76.57%) of BE (Xiao, 2021). BE treatment of acute urticaria in Guangdong folk has a long history. Later, under the guidance of folk experience, BE was designed as internal and external washing prescriptions, for the treatment of wind-heat and wind-cold acute urticaria (Huang, 1995).

Due to the reasons for pregnancy, the range of treatment options is greatly limited, but clinically, some doctors used BE and corn silk to prevent the occurrence of pregnancy poisoning. As wax gourd and corn are commonly used foods, they have less toxic and side effects, and are inexpensive and simple to prepare. Therefore, it is suitable for most pregnant women to prevent the occurrence of diseases at an early stage (Liu, 2017). Other doctors boiled BE and *Cyperi Rhizoma* (Xiangfu in Chinese), seasoned with honey, and relieved the swelling of the limbs and face of pregnant women (Guo, 2021). BE was widely used in clinical and was shown in Fig. 11.

6. Conclusion and prospect

BE has been used as a diuretic and dampness drug for thousands of years of clinical experience in the treatment of diseases. With practice and improvement, it gradually became a well-known medicine and food homologous substance. Current studies indicated that BE mainly contains flavonoids, alkaloids, tannins, trace elements, vitamins and other functional factors. Modern pharmacology of BE extract showed that BE had diuretic, hypoglycemic, lipid-lowering and antioxidant effects, but its specific active components were not clear. Guided by the theory of TCM, the effects of BE are detumescence, diuresis and antipyretic, which is a common drug in the treatment of nephrotic syndrome, diabetes and skin disease in TCM. At the same time, BE is also widely welcomed as a food. According to the history of medicine and food homology and modern pharmacological research of BE, it can be seen that it has very objective potential. Whereas studies on the efficacy of BE are mostly carried out on the extract, and its pharmacodynamic material basis and mechanism of action still need to be further studied. It is hoped that in future study, the quality evaluation, active fractionation and drug design of BE will be paid attention to by researchers.

Declaration of Competing Interest

The authors declare that they have no known competing financial interests or personal relationships that could have appeared to influence the work reported in this paper.

Acknowledgments

The work was supported by the National Natural Science Foundation of China (No. 81673693) and Tianjin Intelligent Manufacturing Special Project of China (No. 20201178) for financial support.

References

Al-Snafi, A. E. (2013). The pharmacological importance of *Benincasa hispida*. A review. *International Journal of Pharma Sciences and Research*, *4*, 165–170.

- Abeyrathne, E., Nam, K., & Ahn, D. U. (2021). Analytical methods for lipid oxidation and antioxidant capacity in food systems. *Antioxidants (Basel)*, 10(10), 1587.
- Al Saqr, A., Khafagy, E. S., Alalaiwe, A., Aldawsari, M. F., Alshahrani, S. M., Anwer, M. K., ... Hegazy, W. A. H. (2021). Synthesis of Gold Nanoparticles by using green machinery: Characterization and *in vitro* toxicity. *Nanomaterials (Basel)*, 11(3), 808.
- An, F., Yang, G., Tian, J., & Wang, S. (2012). Antioxidant effects of the orientin and vitexin in *Trollius chinensis* Bunge in *D*-galactose-aged mice. *Neural Regeneration Research*, 7(33), 2565–2575.
- Antian Wang, F. S. (1964). Experimental observation on diuretic effect of Wax gourd peel. *Jiangsu Journal of Traditional Chinese Medicine*, 10, 10–12.
- Bellur Nagarajaiah, S., & Prakash, J. (2014). Chemical composition and bioactive potential of dehydrated peels of *Benincasa hispida*, *Luffa acutangula*, and *Sechium edule*. *Journal of Herbs*, *Spices & Medicinal Plants*, 21(2), 193–202.
- Bhambhani, S., Kondhare, K. R., & Giri, A. P. (2021). Diversity in chemical structures and biological properties of plant alkaloids. *Molecules*, 26(11), 3374.
- Cai, Y., Chen, X., Feng, J., Liu, Q., Ai, M., & Yang, N. (2019). Clinical observation on improving edema and renal function of patients with nephrotic syndrome by Jiyu Dongguangpi decoction. *Journal of Hunan University of Chinese Medicine*, 05, 631–634.
- Chen, X., Qian, X., & Huang, Z. (2000). Effects of Chinese herbal decoction on blood pressure and diuresis in rats. *Negative*, *12*, 1563–1564.
- Choi, Y. R., Shim, J., & Kim, M. J. (2020). Genistin: A novel potent anti-adipogenic and anti-lipogenic agent. *Molecules*, 25(9), 2042.
- Choudhary, M., & Grover, K. (2012). Development of functional food products in relation to obesity. *Functional Foods in Health and Disease*, 2(6), 188–197.
- Commission, C. P. (2020). *Pharmacopoeia of the People's Republic of China* (2020 edition). China Medical Science Press.
- de Souza, P., Mariano, L. N. B., Cechinel-Zanchett, C. C., & Cechinel-Filho, V. (2021). Promising medicinal plants with diuretic potential used in brazil: State of the art, challenges, and prospects. *Planta Medica*, 87(1–2), 24–37.
- Devi, T. B., & Ahmaruzzaman, M. (2016). Bio-inspired sustainable and green synthesis of plasmonic Ag/AgCl nanoparticles for enhanced degradation of organic compound from aqueous phase. *Environmental Science and Pollution Research*, 23(17), 17702–17714.
- Dinda, B., Dinda, M., Roy, A., & Dinda, S. (2020). Dietary plant flavonoids in prevention of obesity and diabetes. Advances in Protein Chemistry and Structural Biology, 120, 159–235.
- Espinoza-Hernandez, F., Andrade-Cetto, A., Escandon-Rivera, S., Mata-Torres, G., & Mata, R. (2021). Contribution of fasting and postprandial glucose-lowering mechanisms to the acute hypoglycemic effect of traditionally used *Eryngium cymosum* F. Delaroche. *Journal of Ethnopharmacology*, 279 114339.
- Gu, M., Fan, S., Liu, G., Guo, L., Ding, X., Lu, Y., ... Huang, C. (2013). Extract of Wax Gourd peel prevents high-fat diet-induced hyperlipidemia in C57BL/6 mice via the inhibition of the PPARgamma Pathway. *Evidence-Based Complementary and Alternative Medicine*, 2013 342561.
- Guo, P., Zhang, B., Zhao, J., Wang, C., Wang, Z., Liu, A., & Du, G. (2022). Medicine-Food herbs against Alzheimer's disease: A review of their traditional functional features, substance basis, clinical practices and mechanisms of action. *Molecules*, 27(3), 901.
- Guo, X. (2021). Decoction of honey and wax gourd peel Corydalis to eliminate pregnancy edema. *Journal of Bee, 5*, 57.
- Hajiaghaalipour, F., Khalilpourfarshbafi, M., & Arya, A. (2015). Modulation of glucose transporter protein by dietary flavonoids in type 2 diabetes mellitus. *International Journal of Biological Sciences*, 11(5), 508–524.
- Hakiki, D. N., Fauziyyah, A., & Wijanarti, S. (2021). Aktivitas Antioksidan dan screening Fitokimia Kulit Bligo (Benincasa hispida). ALCHEMY Jurnal Penelitian Kimia, 17(1), 27.
- Huang, H. Y., Huang, J. J., Tso, T. K., Tsai, Y. C., & Chang, C. K. (2004). Antioxidant and angiotension-converting enzyme inhibition capacities of various parts of *Benincasa hispida* (wax gourd). *Nahrung*, 48(3), 230–233.
- Huang, J. (1995). 50 cases of acute urticaria treated with Donggua peel soup. Shandong Journal of Traditional Chinese, 6, 252–253.
- Hussain, H., Mamadalieva, N. Z., Hussain, A., Hassan, U., Rabnawaz, A., Ahmed, I., & Green, I. R. (2022). Fruit peels: Food waste as a valuable source of bioactive natural products for drug discovery. *Current Issues in Molecular Biology*, 44(5), 1960–1994.
- Ji, M. Y., Bo, A., Yang, M., Xu, J. F., Jiang, L. L., Zhou, B. C., & Li, M. H. (2020). The pharmacological effects and health benefits of platycodon grandiflorus-A medicine food homology species. *Foods*, 9(2), 142.
- Jia, W., Gao, W., & Tang, L. (2003). Antidiabetic herbal drugs officially approved in China. Phytotherapy Research, 17(10), 1127–1134. Julsrigival, J., Sirisa-Ard, P., Julsrigival, S., & Akarchariya, N. (2021). Antiviral
- Julsrigival, J., Sirisa-Ard, P., Julsrigival, S., & Akarchariya, N. (2021). Antiviral medicinal plants found in Lanna traditional medicine. *Chinese Herbal Medicines*, 13(4), 494–501.
- Kumar, C. S. C., Mythily, R., & Chandraju, S. (2012). Extraction and mass characterization of sugars from ash gourd peels (*Benincasa hispida*). *Rasayan Journal of Chemistry*, 5, 280–285.
- Kumar, C. S. C., Mythily, R., & Mythily, R. (2012). Extraction and mass characterization of sugars from ash gourd peels (*Benincasa hispida*). *Rasayan Journal of Chemistry*, 5, 280–285.
- Lan, T., Li, Q., Chang, M., Yin, C., Zhu, D., Wu, Z., ... Guo, H. (2020). Lei-gong-gen formula granule attenuates hyperlipidemia in rats via cGMP-PKG signaling pathway. *Journal of Ethnopharmacology*, 260 112989.
- Lan, W. T., Chen, Y. S., & Yanagida, F. (2009). Isolation and characterization of lactic acid bacteria from Yan-dong-gua (fermented wax gourd), a traditional

fermented food in Taiwan. Journal of Bioscience and Bioengineering, 108(6), 484-487.

- Lee, K. H., Choi, H. R., & Kim, C. H. (2005). Anti-angiogenic effect of the seed extract of *Benincasa hispida* Cogniaux. *Journal of Ethnopharmacology*, 97(3), 509–513.
- Li, A. (2012). The study of professor Nie Lifeng's treatment experience of primary nephrotic syndrome based on complex network and mutual infoemation. China Academy of Chinese Medical Sciences. Thesis of Master Degree.
- Li, H., Song, F., Xing, J., Tsao, R., Liu, Z., & Liu, S. (2009). Screening and structural characterization of alpha-glucosidase inhibitors from hawthorn leaf flavonoids extract by ultrafiltration LC-DAD-MS(n) and SORI-CID FTICR MS. *Journal of the American Society for Mass Spectrometry*, 20(8), 1496–1503.
- Li, N., Li, Y., & Zhang, Y. (2015). Using response surface methodology to optimization of steam bread made from exocarpium benincasae powder. *Grain Processing*, 3, 44–48.
- Li, N., Li, Y., & Zhao, G. (2015). Preparation of low sugar and low fat wax melon peel powder and peach cake. *Packaging and Food. Machinery*, 33.
- Li, X. (2020). The research on cognition and development of the efficacy of waterdisinhibiting damp-percolationg medicine on the basis of ancient and modern literature. Nanjing University of Chinese Medicine. Thesis of Master Degree.
- Lin, C. C., Yang, Y. C., Chen, C. Y., & Yin, M. C. (2021). Combination of s-methyl cysteine and protocatechuic acid provided greater lipid-lowering and antiinflammatory effects in mice liver against chronic alcohol consumption. *Iranian Journal of Basic Medical Sciences*, 24(8), 1146–1152.
- Liu, Q. (2017). Winter melon rind and corn silk boiled in water to prevent pregnancy poisoning. Electronic Journal of Clinical Medical Literature, 4, 16801.
- Ma, H., Ma, Y., Dawa, Z., Yao, Y., Wang, M., Zhang, K., ... Lin, C. (2022). Diterpenoid alkaloids isolated from *Delphinium brunonianum* and their inhibitory effects on hepatocytes lipid accumulation. *Molecules*, 27(7), 2257.
- Ma, N. H., Guo, J., Xu Chen, S. H., Yuan, X. R., Zhang, T., & Ding, Y. (2020). Antioxidant and compositional HPLC analysis of three common bamboo leaves. *Molecules*, 25(2), 409.
- Munteanu, I. G., & Apetrei, C. (2021). Analytical methods used in determining antioxidant activity: A Review. *International Journal of Molecular Sciences*, 22(7), 3380.
- Palamthodi, S., Kadam, D., & Lele, S. S. (2019). Physicochemical and functional properties of ash gourd/bottle gourd beverages blended with jamun. *Journal of Food Science and Technology*, 56(1), 473–482.
- Pan, S. Y., Nie, Q., Tai, H. C., Song, X. L., Tong, Y. F., Zhang, L. J., ... Liang, C. (2022). Tea and tea drinking: China's outstanding contributions to the mankind. *Chinese Medicine*, 17(1), 27.
- Parida, N. K., Sahu, M. R., Debata, P. C., & Panda, P. K. (2010). Antinociceptive and antiinflammatory effects of methanolic extract of *Benincasa hispida* fruit peel in Rodents. *Asian Journal of Chemistry*, 22, 7573–7579.
- Rana, S., & Suttee, A. (2012). Phytochemical investigation and evaluation of free radical scavenging potential of Benincasa hispida peel extracts. International Journal of Current Pharmaceutical Review and Research, 3, 43–46.
- Rios, J. L., Francini, F., & Schinella, G. R. (2015). Natural products for the treatment of type 2 diabetes mellitus. *Planta Medica*, 81(12–13), 975–994.
- Ryu, H. S., Lee, S. J., & Whang, W. K. (2021). Isolation of anti-diabetic active compounds from *Benincasae Exocarpium* and development of simultaneous analysis by HPLC-PDA. *Molecules*, 27(1), 9.
- Sharma, J., Chatterjee, S., Kumar, V., Variyar, P. S., & Sharma, A. (2010). Analysis of free and glycosidically bound compounds of ash gourd (*Benincasa hispida*): Identification of key odorants. *Food Chemistry*, 122(4), 1327–1332.
- Shetty, B. V., Arjuman, A., Jorapur, A., Samanth, R., Yadav, S. K., Valliammai, N., ... Rao, G. M. (2008). Effect of extract of *Benincasa hispida* on oxidative stress in rats with indomethacin induced gastric ulcers. *Indian Journal of Physiology and Pharmacology*, 52(2), 178–182.
- Shih, C. T., Wu, J. Jia, S., Khan, A. A., Ting, K. H., & Shih, D. S. (2001). Purification of an osmotin-like protein from the seeds of *Benincasa hispida* and cloning of the gene encoding this protein. *Plant Science*, 160(5), 817–826.
- Soliman, W. E., Khan, S., Rizvi, S. M. D., Moin, A., Elsewedy, H. S., Abulila, A. S., & Shehata, T. M. (2020). Therapeutic applications of Biostable Silver Nanoparticles synthesized using peel extract of *Benincasa hispida*: Antibacterial and anticancer activities. *Nanomaterials (Basel)*, 10(10), 1954.
- Sreenivas, K. M., Chaudhari, K., & Lele, S. S. (2011). Ash gourd peel wax: Extraction, characterization, and application as an edible coat for fruits. *Food Science and Biotechnology*, 20(2), 383–387.
- Tan, L., & Zhang, Q. (2017). Crucian Carp-Wax Gourd Peel Soup relieve abdominal distension. Friends of the Farmhouse, 08, 45.
- Tatipamula, V. B., & Kukavica, B. (2021). Phenolic compounds as antidiabetic, antiinflammatory, and anticancer agents and improvement of their bioavailability by liposomes. *Cell Biochemistry and Function*, 39(8), 926–944.
- Upadhyaya, Deeksha K. G., Konety, Rucha, & Shruthi, S. D. (2021). Comparative phytochemical and antimicrobial analysis of extracts from different parts of ash gourd. *International Journal of Current Science*, 11(4), 274–285.
- Wang, Y., Zhao, Y., Liu, X., Li, J., Zhang, J., & Liu, D. (2022). Chemical constituents and pharmacological activities of medicinal plants from *Rosa* genus. *Chinese Herbal Medicines*, 14(2), 187–209.
- Xiao, X. (2021). Summary and analysis of professor Chen Tongyun's experience in treating chronic urticaria. Beijing university of Chinese Medicine. Thesis of Master Degree.
- Xie, L., Deng, Z., Zhang, J., Dong, H., Wang, W., Xing, B., & Liu, X. (2022). Comparison of flavonoid O-glycoside, C-glycoside and their aglycones on antioxidant capacity and metabolism during *in vitro* digestion and *in vivo*. Foods, 11(6), 882.

Yao, X., Wu, D., Dong, N., Ouyang, P., Pu, J., Hu, Q., ... Huang, J. (2016). Moracin C, A phenolic compound isolated from Artocarpus heterophyllus, suppresses lipopolysaccharide-activated inflammatory responses in murine Raw264.7 macrophages. International Journal of Molecular Sciences, 17(8), 1199.

Yao, Y., Liu, W., Zhou, H., Zhang, D., Li, R., Li, C., & Wang, S. (2019). The relations between minor components and antioxidant capacity of five

fruits and vegetables seed oils in China. Journal of Oleo Science, 68(7), 625-635.

CL2-CD3. Zhu, J., Chen, C., Zhang, B., & Huang, Q. (2020). The inhibitory effects of flavonoids on alpha-amylase and alpha-glucosidase. *Critical Reviews in Food Science and Nutrition*, 60(4), 695–708.