

Contents lists available at ScienceDirect

Data in Brief





Data Article

Contemporary data on treatment practices for low-density lipoprotein cholesterol in 3867 patients who had suffered an acute coronary syndrome across the world



Anselm K. Gitt a,b,*, Dominik Lautsch c, Jean Ferrières d, Gaetano M. De Ferrari e, Ami Vyas f, Carl A. Baxter g, Lori D. Bash c, Veronica Ashton h, Martin Horack b, Wael Almahmeed i,j, Fu-Tien Chiang k, Kian Keong Poh l,m, Philippe Brudi c, Baishali Ambegaonkar c

ARTICLE INFO

Article history:
Received 23 August 2017
Received in revised form
7 November 2017
Accepted 8 November 2017
Available online 14 November 2017

ABSTRACT

DYSIS II ACS was a longitudinal, observational study in 3867 patients from 18 countries. They were being hospitalized after suffering an acute coronary syndrome. Evaluations were performed at the time of admission and again 120 ± 15 days following the date of admission (the follow-up time point). 2521 patients

^a Herzzentrum Ludwigshafen, Germany

^b Institut für Herzinfarktforschung Ludwigshafen, Germany

^c Merck & Co., Inc., Kenilworth, NJ, USA ^d Rangueil Hospital, Toulouse University School of Medicine, Toulouse, France

Rungaeti Hospital, Tollands Officeristy School of Neutenie, Tollands, Transc ^e Department of Molecular Medicine University of Pavia, and Cardiac Intensive Care Unit and Laboratories for Experimental Cardiology, IRCCS Fondazione Policlinico San Matteo, Pavia, Italy

Rutgers University, School of Public Health, Piscataway, NJ, USA

g MSD Ltd. Hoddesdon, UK

^h Agile-1 for Merck & Co., Inc., Kenilworth, NJ, USA

i Sheikh Khalifa Medical City, Abu Dhabi, UAE

^j Heart and Vascular Institute, Cleveland Clinic Abu Dhabi, UAE

^k National Taiwan University Hospital, Taipei, Taiwan and Fu-Jen Catholic University Hospital, Taipei, Taiwan

¹ Yong Loo Lin School of Medicine, National University of Singapore, Singapore

^m Department of Cardiology, National University Heart Center Singapore, National University Health System, Singapore

DOI of original article: https://doi.org/10.1016/j.atherosclerosis.2017.08.013

^{*}Correspondence to: Herzzentrum Ludwigshafen, Med. Klinik B, Cardiology Department and Stiftung "Institut für Herzinfarktforschung", Bremser Strasse 79, 67063 Ludwigshafen, Germany. Fax: 49 621 5034165.

E-mail address: gitta@klilu.de (A.K. Gitt).

Keywords:

Low-density lipoprotein cholesterol

Treatment target

Global Region Statins were on active lipid lowering treatment (LLT) at admission. Mean atorvastatin dose was 22 mg per day and 2.7% received ezetimibe in combination with a statin. At discharge from hospital, 3767 patients received LLT expressed as a mean atorvastatin dose of 36 mg per day with 4.8% receiving ezetimibe on top of a statin. After 120 days, intensity in lipid lowering treatment was reduced to 32 mg per day with 4.9% of the patients receiving ezetimibe and a statin. Of note, during this 4-month follow up period, only 32% of all patients received laboratory lipid testing. 37% attained the low density lipoprotein cholesterol (LDL-C) target value of < 70 mg/dl after 120 days. There are differences in the therapy administered as well as in the switch strategies when comparing the data from the respective countries studied.

Conclusions: Only one in three patients achieved the LDL-C target value following only marginal improvements in atorvastatin dose or combination therapy after an ACS event.

© 2017 The Authors. Published by Elsevier Inc. This is an open access article under the CC BY license

(http://creativecommons.org/licenses/by/4.0/).

Specifications Table

Subject area

Biology

More specific

Dyslipidemia and cardiovascular risk

subject area

Type of data
How data was

Tables and Figures Worldwide survey

acquired

Data format Analyzed

Experimental Ob

factors

Observational, longitudinal registry

Experimental features
Data source

Comparison of lipid lowering therapies administered in patients post acute

coronary syndrome, as well as LDL-C target achievement. Institut für Herzinfarktforschung, Ludwigshafen, Germany

location

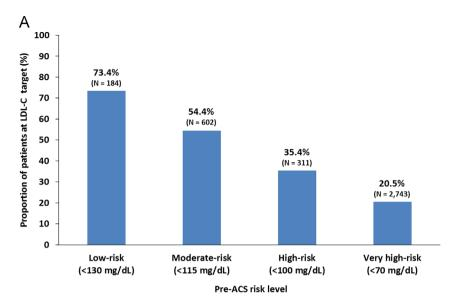
Data accessibility Data are included in this article

Value of the data

- These data have been collected under real life conditions across the world.
- Stratification per country can help to facilitate a scientific dialogue for the benefit of coronary
 patients in these countries, but also help to compare treatment standards between geographies of
 the world.
- The data presented can help to guide treatment decisions for novel lipid lowering agents.

1. Data

See Figs 1 and 2 and Tables 1–3.



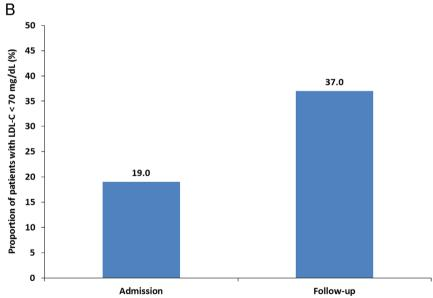


Fig. 1. LDL-C target attainment for ACS cohort. (A) LDL-C target attainment by pre-ACS risk level (ESC/EAS guidelines); (B) Proportion of ACS patients with an LDL-C level of < 70 mg/dL at hospital admission and at 120-day follow-up (for patients with values available at both time points, N = 1071).

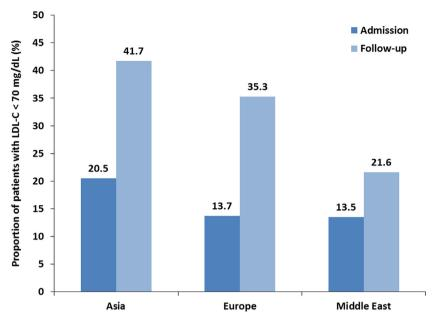


Fig. 2. LDL-C target value attainment by region. Target value attainment rates were calculated for the 1,071 patients with LDL-C data at both time points.

2. Experimental design, materials and methods

DYSIS II ACS was a multicenter, longitudinal, observational study that included 3867 patients from 18 countries in Europe, the Middle East, South-, Southeast- and East-Asia.

The study was approved by the relevant ethics committees and carried out in agreement with local laws.

Inclusion criteria were as follows: 1) provision of written informed consent, 2) aged \geq 18, 3) hospitalized for an ACS in 2013–2014, 4) availability of a full fasting or non fasting lipid profile based on blood drawn within 24 hours of admission, and 5) not participating in a clinical trial. Data were assessed at presentation for an acute coronary syndrome (ACS), at hospital stay and discharge, as well as after a predefined period of 120 days.

The ESC/EAS dyslipidemia guidelines (2011) were used as a reference in order to determine target value attainment after 120 days [1]. Low density lipoprotein (LDL-C) treatment target thus was < 70 mg/dl. Since the guidelines also highlight the use of statins in highest tolerated dose, followed by the use of lipid lowering combination therapy, we determined statin dose administered, calculated as atorvastatin equivalent doses [2].

Data were collected in an electronic case report form and processed in a central web-based database at the Institut für Herzinfarktforschung, Ludwigshafen, Germany. It was used for both collection and storage of the data.

Table 1
Indicates the change in lipid-lowering therapy at admission to a hospital for the treatment of an ACS, as well as the changes applied during hospital stay, at discharge and after a 120 day follow up period.

		At admission			During hospital stay		At discharge			120 days post ACS						
	N	LLT (%)	AED	E/S	LLT (%)	AED	E/S	% LLT	AED	E/S	N	% LLT	AED	E/S	Lipid lab during follow up (%)	LDL-C < 70 mg/dl at follow up (%)
Egypt	199	147 (26.1)	29.72	0 (0.0)	199 (100.0)	54.02	0 (0.0)	199 (100)	53.12	0 (0.0)	151	148 (98.0)	45.74	0 (0.0)	23.8%	5.6%
France	468	277 (40.8)	21.72	20 (4.3)	450 (96.2)	48.02	14 (3.0)	453 (96.8)	48.86	14 (3.0)	326	312 (95.7)	40.81	15 (4.6)	48.5%	50.6%
Germany	461	270 (41.4)	18.42	14 (3.0)	447 (97.0)	20.59	19 (4.1)	447 (97.0)	20.91	23 (5.0)	390	357 (91.5)	21.83	21 (5.4)	27.9%	19.3%
Greece	200	159 (20.5)	20.31	12 (6.0)	196 (98.0)	31.28	9 (4.5)	196 (98.0)	31.18	12 (6.0)	194	188 (96.9)	29.87	15 (7.7)	44.3%	22.1%
Hong Kong	140	67 (52.1)	13.86	1 (0.7)	135 (96.4)	16.46	1 (0.7)	131 (93.6)	17.36	1 (0.7)	136	132 (97.1)	17.18	0 (0.0)	56.6%	48.1%
India	521	404 (22.5)	28.51	2 (0.4)	519 (99.6)	45.54	1 (0.2)	510 (97.9)	43.4	0 (0.0)	513	482 (94.0)	37.01	0 (0.0)	15.6%	57.5%
Ireland	57	32 (43.9)	32.67	1 (1.8)	55 (96.5)	66.98	0 (0.0)	57 (100)	62.46	1 (1.8)	56	56 (100.0)	60	1 (1.8)	57.1%	46.9%
Italy	212	142 (33)	26.71	9 (4.2)	207 (97.6)	57.84	3 (1.4)	206 (97.2)	56.04	9 (4.2)	171	168 (98.2)	50.55	11 (6.4)	31.6%	37.0%
Jordan	40	24 (40)	24.35	1 (2.5)	39 (97.5)	35.26	5 (12.5)	40 (100)	35.13	7 (17.5)	30	30 (100)	37.33	0 (0.0)	3.3%	100.0%
Lebanon	82	61 (25.6)	24.49	1 (1.2)	82 (100)	55.98	1 (1.2)	82 (100)	45.18	2 (2.4)	78	76 (97.4)	38.42	1 (1.3)	28.2%	27.3%
Philippines	48	26 (45.8)	48.27	0 (0.0)	46 (95.8)	60.22	0 (0.0)	47 (97.9)	56.74	0 (0.0)	21	21 (100)	44.5	0 (0.0)	19.0%	50.0%
Saudi Arabia	150	140 (6.7)	23.79	18 (12.0)	150 (100)	59.8	26 (17.3)	150 (100)	38.13	64 (42.7)	150	150 (100)	40.27	55 (36.7)	15.3%	8.7%
Singapore	126	84 (33.3)	19.37	2 (1.6)	121 (96)	35.37	4 (3.2)	122 (96.8)	35.29	4 (3.2)	108	106 (98.1)	33.89	3 (2.8)	61.1%	34.8%
South Korea	308	162 (47.4)	16.91	11 (3.6)	300 (97.4)	22.57	34 (11.0)	306 (99.4)	22.47	36 (11.7)	301	296 (98.3)	20.72	27 (9.0)	26.2%	62.0%
Taiwan	130	58 (55.4)	14.42	4 (3.1)	114 (87.7)	18.58	2 (1.5)	113 (86.9)	17.69	3 (2.3)	123	97 (78.9)	18.47	3 (2.4)	33.3%	36.6%
Thailand	320	188 (41.3)	16.9	6 (1.9)	317 (99.1)	27.92	6 (1.9)	311 (97.2)	28.07	7 (2.2)	285	275 (96.5)	28.2	11 (3.9)	51.9%	25.7%
UAE	200	129 (35.5)	23.51	1 (0.5)	199 (99.5)	40.43	5 (2.5)	197 (98.5)	40.1	4 (2.0)	166	161 (97.0)	39.28	1 (0.6)	17.5%	44.8%
Vietnam	205	151 (26.3)	17.4	1 (0.5)	204 (99.5)	21.84	0 (0.0)	200 (97.6)	19.93	0 (0.0)	191	186 (97.4)	18.49	1 (0.5)	13.6%	26.9%
All	3867	2521 (34.8)	22.36	104 (2.7)	3780 (97.8)	37.43	130 (3.4)	3767 (97.4)	35.88	187 (4.8)	3390	3241 (95.6)	32.41	165 (4.9)	31.6%	37.0%

LLT, Lipid lowering treatment; AED, Atorvastatin equivalent dose; E/S, ezetimibe in combination with any statin: ACS, acute coronary syndrome; LDL-C, low density lipoprotein cholesterol; UAE, United Arab Emirates. % target value attainment after 120 days follow up given for those patients with recent lab values available.

Table 2Predictors of LDL-C target value attainment among treated ACS patients.

	Full m	nodel		Stepwise model			
	OR	95% CI	P value	OR	95% CI	P value	
Age ≥ 70	1.20	0.96-1.50	0.109	-	_	_	
Female	0.60	0.47 - 0.77	< 0.001	0.61	0.48 - 0.78	< 0.001	
BMI $> 30 \text{ kg/m}^2$	0.63	0.49-0.81	< 0.001	0.61	0.48 - 0.78	< 0.001	
Current smoking	0.59	0.44-0.77	< 0.001	0.57	0.43 - 0.74	< 0.001	
Sedentary lifestyle	0.90	0.73-1.10	0.293	-		-	
Stable angina	0.88	0.65-1.20	0.418	-		-	
Chronic kidney disease	1.52	1.09-2.13	0.014	1.58	1.14-2.20	0.006	
Type 2 diabetes mellitus	1.33	1.08-1.64	0.007	1.31	1.07-1.61	0.009	
History of chronic heart failure	1.38	0.99-1.94	0.060	1.40	1.00-1.96	0.050	
Hypertension	0.98	0.77-1.25	0.881	-		-	
Statin dose (atorvastatin dose equivalent, mg/day)	1.01	1.004-1.016	< 0.001	1.009	1.004-1.015	0.001	

BMI, body mass index; CI, confidence interval; OR, odds ratio.

Table 3Regional differences in lipid-lowering therapy.

	Admissi	on (N =	3867)		Follow-up ($N = 3558$)				
	Asia	Europe	Middle East	P value	Asia	Europe	Middle East	P value	
Statin monotherapy	58.8%	53.8%	69.5%	< 0.001	89.8%	83.1%	85.4%	< 0.001	
Non-statin monotherapy	1.0%	2.4%	0.6%	< 0.001	0.4%	0.7%	0.2%	N.S.	
Statin+ezetimibe	1.5%	4.0%	3.1%	< 0.001	2.7%	5.5%	9.9%	< 0.001	
Statin+other non-statin	2.1%	2.8%	1.5%	N.S.	2.2%	5.8%	2.8%	< 0.001	
Not treated	36.6%	37.1%	25.3%	< 0.001	4.4%	4.9%	1.7%	< 0.001	
Atorvastatin dose equivalent, mean \pm SD mg/day^a	22 ± 18	22 ± 17	25 ± 14	< 0.001	27 ± 18	35 ± 25	41 ± 18	< 0.001	

SD, standard deviation; N.S., not significant.

SAS version 9.3 (Cary, NC, USA) was used for performing the calculations. Data are presented as absolute numbers and percentages (n/N), pertaining to either the baseline sample or the 3,390 patients who presented for the follow up visit.

Acknowledgements

The work was funded by Merck & Co., Inc., Kenilworth, NJ, USA. The authors of the present study would like to thank all DYSIS II ACS investigators for their contribution to the successful completion of this study.

Transparency document. Supporting information

Transparency data associated with this article can be found in the online version at https://doi.org/10.1016/j.dib.2017.11.034.

^a In statin treated patients (N = 2466 at admission; N = 3226 at follow up 120 days after the ACS).

References

- [1] European Association for Cardiovascular Prevention & Rehabilitation, Z. Reiner, A.L. Catapano, G. De Backer, I. Graham, M. R. Taskinen, O. Wiklund, S. Agewall, E. Alegria, M.J. Chapman, P. Durrington, S. Erdine, J. Halcox, R. Hobbs, J. Kjekshus, P. P. Filardi, G. Riccardi, R.F. Storey, D. Wood, Guidelines ESCCFP, Committees ESC/EAS guidelines for the management of dyslipidaemias: the task force for the management of dyslipidaemias of the European Society of Cardiology (ESC) and the European Atherosclerosis Society (EAS), Eur. Heart J. 32 (2011) 1769–1818.
- European Atherosclerosis Society (EAS), Eur. Heart J. 32 (2011) 1769–1818.
 [2] T.C. Weng, Y.H. Yang, S.J. Lin, S.H. Tai, A systematic review and meta-analysis on the therapeutic equivalence of statins, J Clin. Pharm. Ther. 35 (2010) 139–151.