

# 

**Citation:** Liu Y, Gao Y, Liang G, Lu Y (2017) Chlorantraniliprole as a candidate pesticide used in combination with the attracticides for lepidopteran moths. PLoS ONE 12(6): e0180255. https://doi. org/10.1371/journal.pone.0180255

**Editor:** Erjun Ling, Institute of Plant Physiology and Ecology Shanghai Institutes for Biological Sciences, CHINA

Received: March 18, 2017

Accepted: June 13, 2017

Published: June 28, 2017

**Copyright:** © 2017 Liu et al. This is an open access article distributed under the terms of the <u>Creative</u> Commons Attribution License, which permits unrestricted use, distribution, and reproduction in any medium, provided the original author and source are credited.

**Data Availability Statement:** All relevant data are within the paper.

**Funding:** This study was financially supported by the National Natural Science Foundation of China (grant number 31621064). The funder had no role in study design, data collection and analysis, decision to publish, or preparation of the manuscript.

**Competing interests:** The authors have declared that no competing interests exist.

**RESEARCH ARTICLE** 

# Chlorantraniliprole as a candidate pesticide used in combination with the attracticides for lepidopteran moths

#### Yongqiang Liu, Yu Gao, Gemei Liang, Yanhui Lu\*

State Key Laboratory for Biology of Plant Diseases and Insect Pests, Institute of Plant Protection, Chinese Academy of Agricultural Sciences, Beijing, P. R. China

\* yhlu@ippcaas.cn

# Abstract

Methomyl is currently used as a toxicant for the attracticide BioAttract in cotton and vegetables in China. However, methomyl is highly toxic to non-target organisms and a more environmental friendly acceptable alternative is required. Larvae of three lepidopteran insects Helicoverpa armigera, Agrotis ipsilon and Spodoptera litura are important pests of these crops in China. In the present study, the toxicity of 23 commonly used insecticides were tested on H. armigera, then tested the susceptibility of A. ipsilon and S. litura moths to the insecticides which were the most toxic to H. armigera, and the acute toxicity of the most efficacious insecticides were further investigated under laboratory conditions. Chlorantraniliprole, emamectin benzoate, spinetoram, spinosad and methomyl exhibited high levels of toxicity to H. armigera moths with a mortality of 86.67%, 91.11%, 73.33%, 57.78% and 80.00%, respectively, during 24 h period at the concentration of 1 mg a.i. L<sup>-1</sup>. Among these five insecticides, A. ipsilon and S. litura moths were more sensitive to chlorantraniliprole, emamectin benzoate and methomyl. The lethal time (LT<sub>50</sub>) values of chlorantraniliprole and methomyl were shorter than emamectin benzoate for all three lepidopteran moth species at 1000 mg a.i. L<sup>-1</sup> compared to concentrations of 500, 100 and 1 mg a.i L<sup>-1</sup>. Chlorantraniliprole was found to have similar levels of toxicity and lethal time on the three lepidopteran moths tested to the standard methomyl, and therefore, can be used as an alternative insecticide to methomyl in the attracticide for controlling these pest species.

# Introduction

Noctuidae is the largest family in the order Lepidoptera. It contains some of the most destructive pests of agricultural crops such as *Helicoverpa armigera*, *Agrotis ipsilon*, and *Spodoptera litura*. In China, larvae of these three species are major pests in many economically-important crops including cotton (*Gossypium* spp.), maize (*Zea mays* Linn.), peanut (*Arachis hypogaea* Linn.), beans (*Glycine max* Linn. Merr.) and vegetables [1]. Larvae of *H. armigera* and *S. litura* attack leaves, flowers and fruits, and causes extensive damage, while the larvae of *A. ipsilon* typically feed on the roots and stems of gramineae and tubers of potato and beet resulting in lodging, wilting and ultimately death of host plants [1]. *H. armigera*, *A. ipsilon* and *S. litura* are all migratory insects [2–4], long-distance migration across different agricultural regions plays a key role in their life history and can result in regional outbreaks [5].

At present, broad-spectrum chemical control targeting the larvae of these three lepidopteran pest species is the most widely practiced management tool. However, the intensive use of insecticides has led to the development of widespread and multiple forms of resistance and severe genitive impacts on non-target species, notably natural enemies and parasitoids. Yang et al. found that 14 populations of *H. armigera* from northern China showed high resistance to fenvalerate and phoxim [6]. For *S. litura*, high resistance levels against a wide variety of insecticides including profenofos, chlorpyrifos, quinalphos, phoxim, triazophos, methomyl and thiodicarb have been reported from South Asia [7–8]. Therefore, environmentally-friendly control options need to be developed and applied for the management of these lepidopteran pests.

One approach is to specifically target the adults of pest species using odor cues such as pheromones and host kairomones [9]. Such an approach can result in a significant decrease in egg and subsequent larval populations [10]. Host plants emit volatile compounds which attract moths. Recently, the attractants being made of plant volatiles have been developed for trapping both sexes of *H. armigera* and other moths [11–13]. Del Socorro et al. (2010) found that methomyl and thiodicarb had high toxicity and were quick acting on *H. armigera* moths; methomyl is now the major insecticide used in attracticides for control of *H. armigera* moths [13]. In China, a moth attracticide, BioAttract, with methomyl is widely used in the management of lepidopteran pests in cotton, maize, tobacco (*Nicotiana babacum* L.), peanut (*Arachis hypogaea* Linn.) and soybean (*Gycin emax* (L.) Merr.) fields [14–16]. However, methomyl is highly toxic to mammals, fish and aquatic invertebrates, and it has been banned to use on Cruciferous vegetables in China [17]. Therefore, an alternative to methomyl is needed to use in attracticides.

In this study, we evaluated the susceptibility of *H. armigera* moths to 23 common insecticides and then tested the susceptibility of *A. ipsilon* and *S. litura* moths to the insecticides which were the high toxic to *H. armigera*. Further, we investigated the acute toxicity of the most efficient insecticides on all three moth pest species.

## Methods

#### Ethics statement

No specific permits were required for the collection of *H. armigera*, *A. ipsilon* and *S. litura*, and our study did not involve endangered or protected species.

#### Insects

The moths of *H. armigera*, *A. ipsilon* and *S. litura* were captured by a vertical-pointing searchlight trap at the Langfang Experimental Station (39.53° N, 116.70° E), Chinese Academy of Agricultural Sciences (CAAS), in Hebei Province, China. Then, they were stored separately in cages with meshed sides for egg collection. The larvae of *H. armigera*, *S. litura* and *A. ipsilon* were reared using an artificial diet [18–19], at  $25\pm1°C$ ,  $60\pm5\%$  RH with a 14:10 light:dark photoperiod. All moths were provided with a solution of 10% sugar and 2% vitamin complex for nutrition supplement. Moths of third and fourth generations were used for bioassays.

#### Insecticides

Technical grade formulations (%, as indicated) of 22 insecticides were tested as follows: methomyl (98%), thiodicarb (95%), chlorantraniliprole (95.3%), flubendiamide (98%), emamectin benzoate (92%), abamectin (97%), spinosad (90%), indoxacarb (94%), fipronil (95%), amitraz (98%), chlorfenapyr (94.5%), phoxim (89%), profenofos (90.7%), beta-cypermethrin (96.5%), deltamethrin (98%), cyhalothrin (95%), fenpropathrin (92%), bifenthrin (97%), fenvalerate (96%), endosulfan (94%), monomehypo (95%) and imidacloprid (95.3%). All these insecticides were provided by the Institute for the Control of Agrochemicals (ICA), the Ministry of Agri-culture (MOA), China. Spinetoram suspension concentrate (SC) (50,000 mg a.i. L<sup>-1</sup>) was obtained from Dow AgroSciences, UK.

#### Bioassay of H. armigera, A. ipsilon and S. litura moths in the laboratory

A 100 ml stock solution (10,000 mg a.i.  $L^{-1}$ ) of spinetoram was prepared in distilled water, while all other stock solutions (50,000 mg a.i.  $L^{-1}$ ) of insecticides were diluted using dimethyl sulfoxide (DMSO). Each stock solution was further diluted to experimental concentrations with 10% honey solution containing 0.1% Tween-80 (Beijing Chemical Reagent Co. Ltd., Beijing, China). A honey solution containing 1% DMSO and 0.1% Tween-80 was used as a blank control. Cotton balls were soaked with insecticide-honey mixture or honey-only solution, then each cotton ball was placed in flat-bottomed glass tube (22 mm dia., volume 12.1 mL). A single 3-d-old *H. armigera* moth was then placed in each tube containing a treated cotton ball. All glass tubes were plugged with a cotton wool and maintained at  $25\pm1^{\circ}$ C,  $60\pm5\%$  RH, and a photoperiod of 14:10 h (L:D). The mortality rate of moths in glass tubes was observed after 24h. All bioassay treatments had three replications, and each replicate involved 15 moths of mixed gender.

Bioassays with *A. ipsilon* and *S. litura* moths were performed in a similar manner to *H. armigera* moths, but only with insecticides which demonstrated high toxicity (the mortalities of *H. armigera* moths over 50% at the concentration of 1 mg a.i.  $L^{-1}$ ).

#### Assessment of median lethal time (LT<sub>50</sub>)

Three concentrations (1000, 100 and 1 mg a.i.  $L^{-1}$ ) of methomyl, chlorantraniliprole and emamectin benzoate containing 10% honey solution and 0.1% Tween-80 were prepared according to their toxicity to three lepidopteran moths, and the honey solution containing 0.1% Tween-80 was used as a control. The 3-d-old moths were used, and starved for 24h before trial. Each treatment was replicated three times, and each replicate included 24 moths. The tethered-flight technique [20], with slight modifications, was used to determine the median lethal time ( $LT_{50}$ ). Tested moths were anesthetized with ether, and scales at the dorsal junction of the thorax and abdomen were gently swept away. Short plastic tethers were glued to the cuticle with 502 adhesive glue (Beijing Chemical Company). A tethered moth was attached to the arm of a flight mill. The time of moth to death was recorded for calculating  $LT_{50}$  value of each insecticide at different concentrations. The moth, which has lost the ability to fly, was considered to be dead, because they would be incapable of laying eggs on target crops any more.

#### Statistical analysis

Differences in mortality of *H. armigera*, *A. ipsilon* and *S. litura* moths treated by different insecticides were compared by Tukey's HSD (honestly significant difference) test using SPSS 13.0 software (SPSS Inc., Chicago, IL). The median lethal time, 95% confidence limits (CLs), and slope  $\pm$  SE were calculated using probit analysis.

#### Results

#### Toxicity to H. armigera, A. ipsilon and S. litura moths

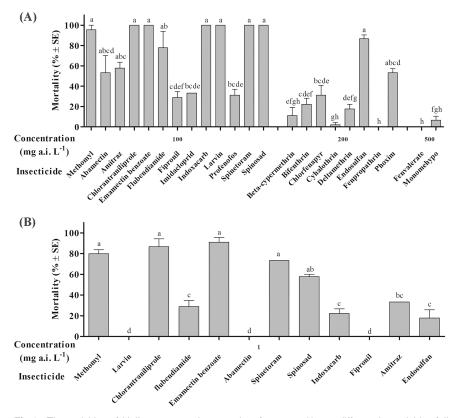
Treatments with 23 different insecticides exhibited significant differences in mortality of *H*. *armigera* moths at high concentration (> 100 mg a.i. L<sup>-1</sup>) (F = 31.65, df = 22,46, P<0.001)

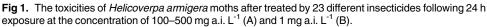
compared to mortality in the control groups (<5%). Chlorantraniliprole, emamectin benzoate, indoxacarb, larvin, spinetoram, spinosad, endosulfan, flubendiamide, amitraz, abamectin and phoxim were highly effective with mortalities of 100%, 100%, 100%, 100%, 100%, 100%, 86.67%, 77.78%, 57.78%, 53.33% and 53.33%, respectively, and no significant difference was observed between them and methomyl (Fig 1A).

There were significant differences in the levels of mortality in *H. armigera* moths treated with low concentrations (1 mg a.i. L<sup>-1</sup>) of 12 selected insecticides (F = 84.59, df = 11,24, P < 0.001). Chlorantraniliprole, emamectin benzoate, spinetoram and spinosad exhibited the highest levels of toxicity to *H. armigera* moths with the mortalities of 86.67%, 91.11%, 73.33% and 57.78% respectively, and no significant difference was observed between them and methomyl (80%). Amitraz, flubendiamide, indoxacarb and endosulfan had relatively low toxicity, with 33.3%, 28.9%, 22.2% and 17.8% morality, respectively. No moths died after being treated with larvin, abamectin and fipronil (Fig 1B).

Chlorantraniliprole, emamectin benzoate, spinosad, spinetoram and methomyl had high toxicity to *A. ipsilon* moths, and the mortality was 100% after being exposed to a concentration of 100 mg a.i. L<sup>-1</sup>. There were significant differences in mortality of moths treated a low concentration (1 mg a.i. L<sup>-1</sup>) of 5 selected insecticides (F = 220.86, df = 4,10, P = 0.015). Mortality of *A. ipsilon* caused by chlorantraniliprole, emamectin benzoate and spinosad was significantly higher than that of methomyl and spinetoram (Fig 2).

At a concentration of 100 mg a.i. L<sup>-1</sup>, chlorantraniliprole, emamectin benzoate and methomyl were highly toxic to *S. litura* moths with mortalities of 100%, 91.11% and 88.89% respectively, and no significant differences in mortality was observed between them. Moth mortality





https://doi.org/10.1371/journal.pone.0180255.g001

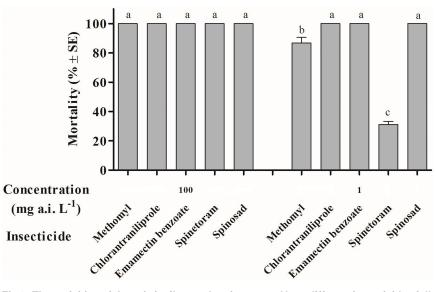


Fig 2. The toxicities of *Agrotis ipsilon* moths after treated by 5 different insecticides following 24 h exposure at the concentration of 100 and 1 mg a.i.  $L^{-1}$ .

https://doi.org/10.1371/journal.pone.0180255.g002

caused by spinosad and spinetoram was significantly lower than that of chlorantraniliprole, emamectin benzoate and methomyl at a concentration of 100 mg a.i.  $L^{-1}$  (F = 70.33, df = 4,10, P < 0.001). There were significant differences in mortality of moths after being treated by a low concentration (1 mg a.i.  $L^{-1}$ ) of 5 selected insecticides (F = 86.66, df = 4,10, P < 0.001). Chlorantraniliprole had the highest toxicity, and caused 100% mortality, followed by emamectin benzoate and methomyl with mortalities of 55.6% and 53.3%, respectively. Spinosad and spinetoram recorded the lowest toxicities, 20.0% and 11.1% respectively (Fig 3).

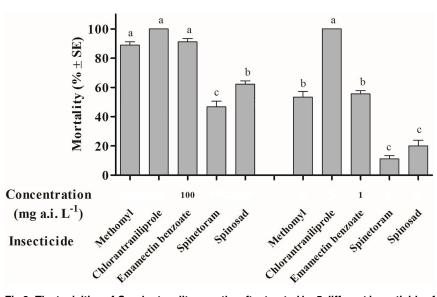


Fig 3. The toxicities of *Spodoptera litura* moths after treated by 5 different insecticides following 24 h exposure at the concentration of 100 and 1 mg a.i.  $L^{-1}$ .

https://doi.org/10.1371/journal.pone.0180255.g003

# Median lethal time (LT<sub>50</sub>) of three lepidopteran moths

At a concentration of 1000 mg a.i  $L^{-1}$ , the results of the  $LT_{50}$  analysis indicated that all three insecticides killed three lepidopteran moths relatively quickly. Methomyl (0.03h, 0.046h and 0.43h) and chlorantraniliprole (0.089h, 0.48h and 0.046h) were faster acting than emamectin benzoate (1.41h, 4.04h and 5.31h) on *H. armigera*, *A. ipsilon* and *S. litura*, respectively. At a concentration of 500 mg a.i  $L^{-1}$ , chlorantraniliprole (4.86h, 1.97 and 2.09h) exhibited lower  $LT_{50}$  than emamectin benzoate (5.82h, 5.95 and 6.93h) and higher  $LT_{50}$  than methomyl (0.096, 0.22h and 1.00h) to *H. armigera*, *A. ipsilon* and *S. litura* respectively. At the concentration of 100 mg a.i  $L^{-1}$ , chlorantraniliprole was the fastest acting insecticide against *S. litura* with an  $LT_{50}$  of 2.73h. Chlorantraniliprole (8.70h and 2.43h) exhibited a lower  $LT_{50}$  than methomyl (0.61h and 0.27h) to *H. armigera* and *A. ipsilon*. At a concentration of 1 mg a.i  $L^{-1}$ , all insecticides killed the three lepidopteran moths relatively slowly (>7.5h) (Table 1).

## Discussion

Attractiveness of plant volatiles has been widely reported for lepidopteran insects [11-13], and therefore an attracticide, based on combination of synthetic plant volatiles and insecticide, is being used for trapping and controlling lepidopteran moths in Australia, China and other countries [17, 21-22]. This study investigated the toxicity of 23 commonly used insecticides to *H. armigera*, then tested the susceptibility of *A. ipsilon* and *S. litura* moths to the insecticides which were the toxic to *H. armigera* moths, and evaluated the acute toxicity of three selected insecticides. The results showed that chlorantraniliprole exhibited high toxicity and fast action to all three pest moth species. Therefore, chlorantraniliprole is a good candidate for controlling lepidopteran moths, and can replace hazardous methomyl in the combination with the application of attracticide products.

Of all the insecticides tested, chlorantraniliprole, emamectin benzoate, spinosad and spinetoram have more toxicity than other insecticides against *H. armigera* moths. This result was in accordance with that chlorantraniliprole, emamectin benzoate and spinosad had higher toxicity than indoxacarb and chlorfenapyr on *H. armigera* larvae [23]. This study showed that chlorantraniliprole, emamectin benzoate, and spinosad were more toxic than other insecticides tested to *A. ipsilon* moths. In addition, chlorantraniliprole displayed high toxicity against *S. litura* moths. Xie et al. (2010) studied that it has more efficacy for the control of *S. litura* larvae. However, *H. armigera* and *S. litura* moths appear to be less susceptible to methomyl and spinetoram, respectively, compared with their larvae [23–24]; it may be related to inherent differences in susceptibility between different developmental stages [25].

For the application of an attracticide rapid incapacitation and killing of moths is very important, in order to reduce the opportunity for egg-laying before they died. Though emamectin benzoate showed high toxicity to all three lepidopteran moths, it was not considered to be suitable for use in a moth attracticide because of their relatively slow activity of kill. The  $LT_{50}$  value for chlorantraniliprole in three lepidopteran moths tested was found to be low, therefore, the high insecticidal toxicity to target pests make it a good candidate for controlling lepidopteran moths, including *H. armigera, S. litura* and *A. ipsilon*.

In order to reduce the lethal time, high concentrations of insecticides are often used in attracticides. For example, the optimum spinosad concentration to cause the fastest mortality rate of *H. zea* has been estimated to be approximately 730 mg a.i  $L^{-1}$  [26], and the concentration of methomyl used to control *H. zea* was estimated to be 105.26 mg a.i  $L^{-1}$  [27]. Current experiments used concentrations of 1, 100, 500, 1000 mg a.i.  $L^{-1}$  in order to access the effect of concentration on  $LT_{50}$ , assuming that the amount of fluids imbibed was not influenced by concentration of insecticide. At the concentration of 1,000 mg a.i.  $L^{-1}$ , chlorantraniliprole had a

|  | ONE |
|--|-----|
|--|-----|

| Insect      | Concentration (mg a.i. L <sup>-1</sup> ) | Insecticides        | Slope ± SE | LT <sub>50</sub> (h) | 95% Fiducial limits | R <sup>2</sup> ( <i>df</i> ) | P values |
|-------------|--|---------------------|------------|----------------------|---------------------|------------------------------|----------|
| H. armigera | 1000                                     | Chlorantraniliprole | 10.48±1.06 | 0.089                | 0.086~0.093         | 6.81(10)                     | 0.7435   |
|             |  | Emamectin benzoate  | 7.29±0.73  | 1.41                 | 1.35~1.48           | 7.32(13)                     | 0.8850   |
|             |  | Methomyl            | 4.87±0.47  | 0.03                 | 0.027~0.032         | 0.69(10)                     | 0.9999   |
|             | 500                                      | Chlorantraniliprole | 16.78±1.49 | 4.86                 | 4.76~4.97           | 8.34(13)                     | 0.8208   |
|             |  | Emamectin benzoate  | 14.51±1.53 | 5.82                 | 5.69~5.98           | 5.50(13)                     | 0.9625   |
|             |  | Methomyl            | 18.48±1.73 | 0.096                | 0.094~0.098         | 9.41(13)                     | 0.7417   |
|             | 100                                      | Chlorantraniliprole | 2.71±0.32  | 8.70                 | 7.53~9.99           | 4.79(10)                     | 0.9048   |
|             |  | Emamectin benzoate  | 1.92±0.29  | 7.69                 | 6.17~9.25           | 4.57(10)                     | 0.9179   |
|             |  | Methomyl            | 1.51±0.18  | 0.61                 | 0.47~0.76           | 4.93(13)                     | 0.9767   |
|             | 1  | Chlorantraniliprole | 4.00±0.41  | 7.56                 | 6.75~8.38           | 10.11(10)                    | 0.4309   |
|             |  | Emamectin benzoate  |            | >12                  |                     |                              |          |
|             |  | Methomyl            | 1.82±0.21  | 7.53                 | 6.28~9.04           | 4.11(13)                     | 0.9899   |
| A. ipsilon  | 1000                                     | Chlorantraniliprole | 6.49±0.62  | 0.48                 | 0.45~0.50           | 10.38(13)                    | 0.6624   |
|             |  | Emamectin benzoate  | 17.20±1.48 | 4.04                 | 3.95~4.14           | 7.36(13)                     | 0.8824   |
|             |  | Methomyl            | 4.62±0.58  | 0.046                | 0.041~0.049         | 3.61(10)                     | 0.9631   |
|             | 500                                      | Chlorantraniliprole | 7.47±0.68  | 1.97                 | 1.87~2.07           | 11.68(13)                    | 0.5540   |
|             |  | Emamectin benzoate  | 19.89±1.80 | 5.95                 | 5.85~6.06           | 12.52(13)                    | 0.4853   |
|             |  | Methomyl            | 11.15±1.01 | 0.22                 | 0.21~0.23           | 11.65(13)                    | 0.5566   |
|             | 100                                      | Chlorantraniliprole | 2.17±0.26  | 2.43                 | 2.02~2.88           | 6.27(10)                     | 0.7921   |
|             |  | Emamectin benzoate  | 2.49±0.23  | 6.79                 | 5.89~7.81           | 5.92(13)                     | 0.9492   |
|             |  | Methomyl            | 1.38±0.25  | 0.27                 | 0.16~0.37           | 6.35(10)                     | 0.7851   |
|             | 1  | Chlorantraniliprole | 1.81±0.17  | 7.70                 | 6.49~9.27           | 8.94(16)                     | 0.9158   |
|             |  | Emamectin benzoate  | 2.10±0.31  | 17.23                | 14.25~22.55         | 5.40(10)                     | 0.8630   |
|             |  | Methomyl            | 3.21±0.35  | 13.72                | 12.13~15.82         | 11.28(10)                    | 0.3360   |
| S. litura   | 1000                                     | Chlorantraniliprole | 5.28±0.61  | 0.046                | 0.042~0.049         | 3.45(10)                     | 0.9688   |
|             |  | Emamectin benzoate  | 7.81±0.75  | 5.31                 | 5.08~5.57           | 21.63(13)                    | 0.0613   |
|             |  | Methomyl            | 5.46±0.62  | 0.43                 | 0.39~0.47           | 1.56(10)                     | 0.9987   |
|             | 500                                      | Chlorantraniliprole | 7.90±0.84  | 2.09                 | 1.99~2.20           | 5.07(10)                     | 0.8863   |
|             |  | Emamectin benzoate  | 17.64±1.80 | 6.93                 | 6.80~7.06           | 9.43(13)                     | 0.7402   |
|             |  | Methomyl            | 5.39±0.54  | 1.00                 | 0.94~1.07           | 9.16(13)                     | 0.7605   |
|             | 100                                      | Chlorantraniliprole | 1.42±0.12  | 2.73                 | 2.21~3.33           | 8.58(19)                     | 0.9799   |
|             |  | Emamectin benzoate  | 2.24±0.30  | 9.36                 | 7.90~11.01          | 6.53(10)                     | 0.7688   |
|             |  | Methomyl            | 1.63±0.20  | 4.81                 | 3.79~5.87           | 6.46(13)                     | 0.9278   |
|             | 1  | Chlorantraniliprole | 2.87±0.32  | 10.13                | 8.87~11.58          | 6.32(10)                     | 0.7876   |
|             |  | Emamectin benzoate  |            | >12                  |                     | . ,                          |          |
|             |  | Methomyl            |            | >12                  |                     |                              |          |

#### Table 1. Lethal time (LT<sub>50</sub>) of three insecticides to the moths of three lepidopteran pests.

https://doi.org/10.1371/journal.pone.0180255.t001

similar acute toxicity to methomyl. Previous studies have showed that sublethal concentrations of spinosad and emamectin benzoate significantly reduced oviposition of *H. zea*. Also, the sublethal concentrations of emamectin benzoate significantly impacted the survival of *H. zea* larvae [26, 28]. Hence, the sublethal effects of chlorantraniliprole against lepidopteran moths needs to be more further studied, for reduce the dosage in attracticide, although the use of such concentrations are risk able for following increasing rate of insecticides its can developed resistance power in target species.

Chlorantraniliprole, is an anthranilic diamide insecticide, which specifically targets insect ryanodine receptors (RyRs) that are critical for muscle contraction in insects [29–30] and this specificity means that the insecticide has very low mammalian toxicity. Activation of the

ryanodine receptors in insects affects uncontrolled release of calcium from internal stores in the sarcoplasmic reticulum, causing unregulated release of internal calcium in the cell and leading to feeding cessation, lethargy, muscle paralysis, and ultimately death of the insect [29]. Brugger et al. (2010) reported that chlorantraniliprole had selectivity to the beneficial parasitoid wasps *Aphidius rhopalosiphi*, *Trichogramma dendrolimi*, *Trichogramma chilonis*, *Trichogramma pretiosum*, *Aphelinus mali*, *Dolichogenidea tasmanica* and *Diadegma semiclausum* [31]. This insecticide was also minimally toxic to larvae and adults of the predators *Harmonia axyridis* and *Chrysoperla sinica* [32]. Therefore, considering the safety of parasitoids and natural enemies, chlorantraniliprole is an ideal toxicant for use with attracticides such as BioAttract.

## Acknowledgments

We extend our thanks to Prof. Alan Cork (University of Greenwich, UK) for his comments on early version of this manuscript.

#### **Author Contributions**

Conceptualization: YHL YQL. Data curation: YQL YHL. Formal analysis: YQL YHL. Funding acquisition: YHL. Investigation: YQL YG GML YHL. Methodology: YQL GML YHL. Methodology: YQL GML YHL. Project administration: YHL. Resources: GML YHL. Software: YQL. Supervision: GML YHL. Validation: YQL. Visualization: YQL YHL. Writing – original draft: YQL. Writing – review & editing: YHL GML.

#### References

- 1. IPPCAAS (Institute of Plant Protection, Chinese Academy of Agricultural Sciences), CSPP (China Society of Plant Protection) (2015) Crop diseases and insect pests in China (Third edition, Vol. 1–3). China Agricultural Press, Beijing.
- Murata M, Etoh T, Itoyama K, Tojo S (1998) Sudden occurrence of the common cutworm, Spodoptera litura (Lepidoptera: Noctuidae) in southern Japan during the typhoon season. Appl Entomol Zool. 33: 419–427.
- Feng HQ, Wu KM, Cheng DF, Guo YY (2004) Northward migration of *Helicoverpa armigera* (Lepidoptera: Noctuidae) and other moths in early summer observed with radar in northern China. J Econ Entomol. 97: 1874–1883. PMID: 15666739
- 4. Liu YQ, Fu XW, Feng HQ, Liu ZF, Wu KM (2015) Trans-regional migration of *Agrotis ipsilon* (Lepidoptera: Noctuidae) in north-east Asia. Ann Entomol Soc Am. 108: 519–527.

- 5. Dingle H, Drake VA (2007) What is migration? BioScience. 57: 113–121.
- Yang YH, Li YP, Wang YD (2013) Current status of insecticide resistance in *Helicoverpa armigera* after 15 years of Bt cotton planting in china. J Econ Entomol. 106: 375–381. PMID: 23448054
- Saleem MA, Ahamad M, Aslam M, Sayyed AH (2008) Resistance to selected organochlorine, organophosphate, carbamate and pyrethroid, in *Spodoptera litura* (Lepidoptera: Noctuidae) from Pakistan. J Econ Entomol. 101: 1667–1675. PMID: <u>18950050</u>
- Shad SA, Sayyed AH, Fazal S, Saleem MA (2012) Field evolved resistance to carbamates, organophosphates, pyrethroids, and new chemistry insecticides in *Spodoptera litura* Fab. (Lepidoptera: Noctuidae). J Pest Sci. 85: 153–162.
- 9. Witzgall P, Kirsch P, Cork A (2010) Sex pheromones and their impact on pest management. J Chem Ecol. 36: 80–100. https://doi.org/10.1007/s10886-009-9737-y PMID: 20108027
- Su JW, Fan WM, Wang HT, Xuan WJ, Sheng CF (2001) Technology system for adult controlling of pest insect. Entoml Knowl. 38: 405–409.
- Del Socorro AP, Gregg PC, Alter D, Moore CJ (2010) Development of a synthetic pl volatile-based attracticide for female noctuid moths. I. Potential sources of volatiles attractive to *Helicoverpa armigera* (Hübner) (Lepidoptera: Noctuidae). Aust J Entomol. 49: 10–20.
- Gregg PC, Del Socorro AP, Henderson GS (2010) Development of a synthetic plant volatile-based attracticide for female noctuid moth. II. Bioassays of synthetic plant volatiles as attractants for the adults of the cotton bollworm, *Helicoverpa armigera* (Hübner) (Lepidoptera: Noctuidae). Aust J Entomol. 49: 31–39.
- Del Socorro AP, Gregg PC, Hawes AJ (2010) Development of a synthetic plant volatile-based attracticide for female noctuid moths. III. Insecticides for adult *Helicoverpa armigera* (Hübner) (Lepidoptera: Noctuidae). Aust J Entomol. 49: 31–39.
- 14. Ma XF, Yao GX, Li JJ (2013) Control effect of tobacco-leaf moth attractant against Lepidopterous pests in tobacco field. J Anhui Agri Sci. 41: 6697–6698, 6709.
- Wang YH, Liu MJ, Zhang L, Zhang ZR (2016) New technology of monitoring and control of Lepidoptera pests in soybean fields. J Anhui Agri Sci. 44: 149–151.
- Kong DS, Sun MH, Zhao YL, Xu L, Hui XH, Qu MJ, et al. (2016) Control effect and benefit analysis of sex attractant and biological food attractant on cotton bollworm in peanut field. Shandong Agric Sci. 48: 102–105.
- Farre M, Fernandez J, Paez M, Granada L, Barba L, Gutierrez HM, et al. (2002) Analysis and toxicity of methomyl and ametryn after biodegradation. Anal Bioanal Chem. 373: 704–709. <u>https://doi.org/10.1007/s00216-002-1413-9 PMID: 12194027</u>
- Liang GM, Wu KM, Yu HK, Li KK, Feng X, Guo YY (2008) Changes of inheritance mode and fitness in Helicoverpa armigera (Hubner) (Lepidoptera: Noctuidae) along with its resistance evolution to Cry1Ac toxin. J Invertebr Pathol. 97: 142–149. https://doi.org/10.1016/j.jip.2007.09.007 PMID: 17950749
- Gu SH, Wu KM, Guo YY, Pickett JA, Field LM, Zhou JJ, et al. (2013) Identification of genes expressed in the sex pheromone gland of the black cutworm *Agrotis ipsilon* with putative roles in sex pheromone biosynthesis and transport. BMC Genomics. 14: 636. <u>https://doi.org/10.1186/1471-2164-14-636</u> PMID: 24053512
- Sun BB, Jing XF, Zhang L, Stanley DW, Luo LZ, Long W (2013) Methoprene influences reproduction and flight capacity in adults of the rice leaf roller, *Cnaphalocrocis Medinalis* (Guen Ee) (Lepidoptera: Pyralidae). Arch Insect Biochem Physiol. 82: 1–13. https://doi.org/10.1002/arch.21067 PMID: 23047724
- Mensah RK, Gregg PC, Del Socorro AP, Moore CJ, Hawes AJ, Watts N (2013) Integrated pest management in cotton: exploiting behaviour-modifying (semiochemical) compounds for managing cotton pests. Crop Pasture Sci. 64:763–773.
- 22. Gregg PC, Del Socorro AP, Hawes AJ, Binns MR (2016) Developing bisexual attract-and-kill for polyphagous insects: ecological rationale versus pragmatics. J Chem Ecol. 42: 666–675. <u>https://doi.org/10.1007/s10886-016-0725-8 PMID: 27380035</u>
- Gao M, Deng ZR, Meng QW, Mu W (2011) Toxicities of 11 insecticides to *Helicoverpa armigera* (Hübner) in laboratory. Agrochemic Res Appl. 15: 17–20.
- Xie SH, Liang YP, Lin ZF, Li H, Ji XC (2010) The toxicity and control efficiency of 9 insecticides to Spodoptera litura. Plant Prot. 36: 175–177.
- Leonova IN, Slynko NM (1996) Comparative study of insecticide susceptibility and activities of detoxifying enzymes in larvae and adults of cotton bollworm. Insect Biochem Physiol. 32: 157–172.
- López JD Jr, Latheef MA, Hoffmann WC (2011) Mortality and reproductive effects of ingested spinosad on adult bollworms. Pest Manag Sci. 67: 220–225. https://doi.org/10.1002/ps.2055 PMID: 21061278

- Younger CD (2000) Mortality of adult Helicoverpa zea (Lepidoptera: Noctuidae) in corn and cotton treated with a feeding-based attracticide. MS Thesis, Texas A&M University, College Station, TX.
- López JD Jr, Latheef MA, Hoffmann WC (2010) Effect of emamectin benzoate on mortality, proboscis extension, gustation and reproduction of corn bollworm, *Helicoverpa zea*. J Insect Sci. 10: 1–16.
- **29.** Cordova D, Benner EA, Sacher MD, Rauh JJ, Sopa JS, Lahm GP, et al. (2006) Anthranilic diamides: a new class of insecticides with a novel mode of action, ryanodine receptor activation. Pestic Biochem Phys. 84: 196–214.
- Lahm GP, Cordova D, Barry JD (2009) New and selective ryanodine receptor activators for insect control. Bioorg Med Chem. 17: 4127–4133. https://doi.org/10.1016/j.bmc.2009.01.018 PMID: 19186058
- Brugger KE, Cole PG, Newman IC, Parker N, Scholz B, Suvagia P, et al. (2010) Selectivity of chlorantraniliprole to parasitoid wasps. Pest Manag Sci. 66: 1075–1081. <u>https://doi.org/10.1002/ps.1977</u> PMID: 20540073
- Liu YQ, Li XY, Zhou C, Liu F, Mu W (2016) Toxicity of nine insecticides on four natural enemies of Spodoptera exigua. Sci Rep. 6: 39060. https://doi.org/10.1038/srep39060 PMID: 27958333