# Effect of dietary supplementation of prebiotic, probiotic, and synbiotic on growth performance and carcass characteristics of broiler chickens

Nihar Ranjan Sarangi<sup>1</sup>, L. K. Babu<sup>2</sup>, A. Kumar<sup>3</sup>, C. R. Pradhan<sup>2</sup>, P. K. Pati<sup>4</sup> and J. P. Mishra<sup>5</sup>

 Livestock Production and Management Section, ICAR-National Dairy Research Institute, Karnal, Haryana, India;
Department of Livestock Production and Management, College of Veterinary Science and Animal Husbandry, Orissa University of Agriculture and Technology, Bhubaneswar, Odisha, India; 3. Directorate of Research on Women in Agriculture (ICAR-DRWA), Bhubaneswar, Odisha, India; 4. Department of Livestock Products Technology, College of Veterinary Science and Animal Husbandry, Orissa University of Agriculture and Technology, Bhubaneswar, Odisha, India; 5. Department of Livestock Products Technology, West Bengal University of Animal and Fishery Sciences, Kolkata, West Bengal, India.

Corresponding author: Nihar Ranjan Sarangi, e-mail: drnihar.vet@gmail.com,

LKB: babulk1965@gmail.com, AK: anil.drwa@gmail.com, CRP: pradhancr@gmail.com, PKP: drpkpatiovc@gmail.com, JPM: mishrajyotiprabha@gmail.com

Received: 22-09-2015, Revised: 29-01-2016, Accepted: 09-02-2016, Published online: 25-03-2016

**doi:** 10.14202/vetworld.2016.313-319 **How to cite this article:** Sarangi NR, Babu LK, Kumar A, Pradhan CR, Pati PK, Mishra JP (2016) Effect of dietary supplementation of prebiotic, probiotic, and synbiotic on growth performance and carcass characteristics of broiler chickens, *Veterinary World*, *9*(3): 313-319.

### Abstract

Aim: The aim was to investigate the effects of dietary supplementations of prebiotic, probiotic, and synbiotic on growth performance and carcass characteristics of broiler chickens.

**Materials and Methods:** A total of 360 1-day-old Vencobb broiler chickens of either sex were randomly assigned to four dietary treatments each consisting of three replicates and each replicate having 30 birds for 6 weeks. The dietary treatments were (1) control group with basal diet, (2) basal diet supplemented with prebiotic (at 400 g/tonne of starter as well as finisher ration), (3) basal diet supplemented with probiotic (at 100 g/tonne of starter ration and 50 g/tonne of finisher ration), and (4) basal diet supplemented with synbiotic(at 500 g/tonne of starter as well as finisher ration). The birds were provided with *ad-libitum* feed and drinking water during the entire experimental period.

**Results:** The highest body weight observed in asynbiotic group, which was non-significantly (p>0.05) higher than the control group. Prebiotic and probiotic groups showed lower body weight than synbiotic and control groups. A total feed intake did not show any significant (p>0.05) difference between experimental groups. There were no significant (p>0.05) differences in feed conversion ratio of broiler chickens in prebiotic, probiotic, and synbiotic groups as compared with control group. There was no significant (p>0.05) difference in the carcass traits with respect to dressing percentage, carcass percentage, heart weight, liver weight and gizzard weight, wing percentage, breast percentage, back percentage, thigh percentage, and drumstick percentage in Cobb broilers under study.

**Conclusion:** The growth performance and percentage of carcass yield did not show any significant increase by the dietary inclusion of prebiotic, probiotic, and synbiotic compared with unsupplemented control in a commercial broiler chicken.

Keywords: caracass characteristics, growth performance, prebiotic, probiotic, synbiotic, Vencobb broilers.

#### Introduction

Poultry serves as one of the means of satisfying the increased demand for animal protein. Presently, chicken meat is on demand as a cheap source of protein with low cholesterol value. Therefore, adaptation of broiler farming is increasing day by day by farmers. As 70% of total cost of production is contributed by feed only, improvement of feed conversion ratio (FCR) will significantly enhance the margin of profit. Antibiotics have long been used as growth promoters. In recent years, due to theresidual effect

Copyright: Sarangi, *et al.* Open Access. This article is distributed under the terms of the Creative Commons Attribution 4.0 International License (http://creativecommons.org/licenses/ by/4.0/), which permits unrestricted use, distribution, and reproduction in any medium, provided you give appropriate credit to the original author(s) and the source, provide a link to the Creative Commons license, and indicate if changes were made. The Creative Commons.org/publicDomain Dedication waiver (http:// creativecommons.org/publicdomain/zero/1.0/) applies to the data made available in this article, unless otherwise stated. of antibiotics on human health, the use of many antibiotics in food production is banned or going to be banned. The occurrence of cross resistance of antibiotic growth promoters with the human medicines has become an important issue at present. Moreover, the growing concern arising among the people about food safety, environmental contamination, and general health issues due to the presence of residual antibiotics in poultry meat has driven a way to find out a solution to the use of antibiotic growth promoter. Considering these facts in mind the feeding of other non-antibiotic growth promoters such as prebiotics, probiotics, and synbiotics finds a potential substitute for antibiotics.

To promote growth, protect well-being and maximize the genetic prospective of modern broiler [1] and layer hybrids [2] growth promoter feed additives have been included in poultry diets. A prebiotic is defined as non-digestible food ingredients that beneficially affect the host, selectively stimulating the growth or activity, or both, of one or a limited number of bacteria in the colon [3]. It has been shown that prebiotics encourages the growth of endogenous microbial population groups such as *Bifidobacteria* and *Lactobacilli* which are particularly stimulated, and these bacteria species are considered as beneficial to animal health [4]. Furthermore, dietary supplementation of a fructooligosaccharide (0.3% dose) or oligochitosan (0.1% dose) as prebiotic, showed growth-promoting effects similar to antibiotic treatments based on flavomycin [5] or aureomycin [6].

Probioticsare "live microorganisms which when administered in adequate amount confer a health benefit on the host" [7,8]. Several studies reported that probiotics have beneficial effects on growth performance [9]. In broiler nutrition, probiotic species belonging to Lactobacillus, Streptococcus, Bacillus, Bifidobacterium, Enterococcus, Aspergillus, Candida, and Saccharomyces have a beneficial effect on broiler performance [10], modulation of intestinal microflora and pathogen inhibition [11], and promoting microbiological meat quality of broilers [12]. The mode of action of probiotics in poultry includes maintaining normal intestinal microflora by competitive exclusion antagonism, lowering the pH through acid fermentation, competing for mucosal attachment and nutrients, producing bacteriocins, stimulating the immune system associated with the gut, increasing production of short-chain fatty acids [13].

Synbiotic is a combination of probiotics and prebiotics [14]. This product could improve the survival of the probiotic organism because its specific substrate is available for fermentation. This could result in advantages to the host through the availability of the live microorganism. The combination of a pre- and probiotic in one product has been shown to confer benefits beyond those of either on its own. A way of potentiating the efficacy of probiotic preparations may be the combination of both prebiotics and probiotics as synbiotics that beneficially affects the host by improving the survival and implantation of live microbial dietary supplements in the gastrointestinal tract.

To assess the dietary effect of prebiotic, probiotic, and synbiotic for different purposes and different age groups of poultry birds, the present study was undertaken to study the effect of dietary supplementation of prebiotic, probiotic, and synbiotic on growth, feed consumption, FCR, mortality and carcass characteristics of broiler chickens.

## **Materials and Methods**

## Ethical approval

The experiment was carried out according to the National Regulations on Animal Welfare and Institutional Animal Ethics Committee.

## Place of work

The experiment was carried out in the Department of Livestock Production and Management, College of Veterinary Science and Animal Husbandry, Bhubaneswar and the Directorate of Research on Women in Agriculture (DRWA), Bhubaneswar.

## Feeding and management

A total of 360 1-day-old Vencobb broiler chicks of either sex were procured from the Eastern Hatcheries Pvt. Ltd., Bhubaneswar. The average maximum and minimum ambient temperature during the 6-week of experimental period ranged from 37.2°C to 41.3°C (average 39.25°C) and 21.7-24.8°C (average 23.8°C), respectively. There were 12 pens, each having a floor area of 40 sq. feet, i.e., 8 feet  $\times$  5 feet. The chicks were wing banded, weighed and randomly distributed into four dietary treatment groups. Each group was again divided into three replicates having 30 chicks in each replicate pen (Table-1). Fresh rice husk was used as litter material. The chicks were brooded using incandescent electric bulbs. During brooding, theadequate light of 24 h and ventilation were facilitated. Cleaned and disinfected feeders and waterers were provided in the pen as per the requirements of the birds. Fresh clean water was provided twice daily in clean waterers inside the pen. Feed and water were provided ad libitum. All the chicks were vaccinated against Ranikhet disease (B1 Strain, Ventri®) on 7th and 21st day of age and Infectious Bursal Disease (Live Vaccine Intermediate Standard Strain Ventri<sup>®</sup>) on 14<sup>th</sup> and 35<sup>th</sup> day of age. Routine managemental practices were adopted for all treatment groups as per standard practices.

The starter and finisher rations prepared in DRWA, Bhubaneswar were fed to chicks during the experimental period. The dietary treatments were (1) control, (2) basal diet supplemented with prebiotic (400 g per tonne of starter as well as finisher diets), (3) basal diet supplemented with probiotic (100 and 50 g per tonne of starter and finisher diets, respectively), and (4) basal diet supplemented with synbiotic (500 g per tonne of starter as well as finisher diet). The composition and dose rate of prebiotic, probiotic, and synbiotic used in the diet have been presented in Table-2.

The chicks were fed with starter ration up to 21 days and finisher ration from 22 to 42 days of age as per BIS (1992) recommendations. The chicks under treatment were provided with dietary supplemented ration from day old to the 42<sup>nd</sup> day of age. During the period of study (0-6 weeks), all the birds were provided with starter diet (with 3005 kcal of metabolizable energy [ME]/kg of ration and 22.37% crude protein [CP]) from 0 to 3 weeks of age and finisher diet (with 3120 kcal of ME/kg of ration and 20.21%

Table-1: Details of experimental diets.

Treatment no.	Treatments	Number of chicks
T <sub>1</sub>	Basal diet (control)	90
T,	Basal diet+prebiotic	90
T <sub>3</sub>	Basal diet+probiotic	90
T <sub>4</sub>	Basal diet+synbiotic	90

Items	Prebiotic	Probiotic	Synbiotic
Composition	MOS	Each gram contains 10° CFU of L. bulgaricus, L. plantarum, S. faecium, B. bifidus, and S. cerevisiae	Prebiotic: MOS (naturally derived from extracts of yeast cell walls) 14-16%. Probiotic cultures: 100 billion CFU/kg L. bulgaricus, L. plantarum, S. faecium, B. bifidus, and S. cerevisiae
Dose rate	400 g/tonne of starter as well as finisher ration	100 g/tonne of starterration and 50 g/tonne of finisher ration	500 g/tonne of starter as well as finisher ration

MOS=Mannan oligosaccharide, L. bulgaricus=Lactobacillus bulgaricus, L. plantarum=Lactobacillus plantarum, S. faecium=Streptococcus faecium, B. bifidus=Bifidobacterium bifidus, S. cerevisiae=Saccharomyces cerevisiae

CP) from 4 to 6 weeks of age with *ad libitum* provision of water. The ingredients and nutrient composition of the feed for broilers have been presented in Table-3.

#### Weight gain, feed consumption, FCR

The body weights of individual birds were recorded at weekly interval, and average body weight gain was calculated. Feed consumption of birds of each replicate was recorded at weekly intervals and feed consumption per bird per week was calculated. Daily mortality was recorded and due importance was given to mortality while calculating feed consumption and FCR.

#### **Carcass characteristics**

At the end of 6<sup>th</sup> week of age, three birds from each replicate were taken randomly for therecording of carcass characteristics. Birds were dressed, eviscerated and the dressed, eviscerated ready-to-cook and cut up yields were estimated as per Falaki *et al.* [4].

#### Statistical analysis

The data obtained in this study were analyzed statistically in SPSS software (version 16.0) as per the methods outlined by Snedecor and Cochran [15]. The significance between the treatment groupswas analyzed by one-way ANOVA test. p value statistical significance was declared at 1% and 5%.

### **Results and Discussion**

#### Body weight and body weight gain

The mean day old body weight, weekly mean body weight and cumulative body weight gain of broiler chicken are presented in Table-4 and Figures-1 and 2.

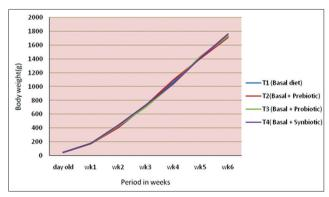
The day old body weight of broiler chicks under different treatment ranged from  $44.33\pm0.23$  to  $45.23\pm0.68$  g. As the age increased, the live weight of the chicks under different treatment increased steadily up to 6 weeks of age reaching the lowest body weight in T<sub>2</sub>, i.e. prebiotic diet group and highest body weight in T<sub>4</sub>, i.e.,synbiotic diet group.

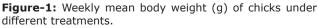
The cumulative body weight gain showed an increasing trend reaching the highest value in  $T_4$ , i.e., thesynbiotic group as against in  $T_2$ , i.e., prebiotic group up to 6 weeks of age. There was no significant difference in the cumulative body weight gain of broilers between different treatments from 1<sup>st</sup> to 6<sup>th</sup> weeks of age excepting the 2<sup>nd</sup> week where there was a significant

Table-3: Formula	composition	of broiler	basal ration.
------------------	-------------	------------	---------------

Ingredients (%)	Starter (0-3 weeks)	Finisher (4-6 weeks)
Maize	54.990	58.250
Deoiled rice bran	0.500	2.000
Vegetable oil (rice bran oil)	2.250	3.750
Deoiled soya meal	38.000	32.000
Choline chloride (50%)	0.120	0.150
Salt	0.250	0.250
Sodium bicarbonate	0.200	0.200
Calcite powder (Ca=34%)	1.400	1.250
Dicalcium phosphate	1.600	1.560
ABDK vitamin	0.025	0.025
Coccistat (CMP1)	0.100	-
L-Lysine	0.090	0.070
DL-Methionine	0.230	0.200
Coccidiostat (Maduramycin)	-	0.050
B-complex	0.025	0.025
Biobantox	0.100	0.100
Mineral mixture*	0.120	0.120
Total	100.00	100.00
Calculated value		
ME (kcal/kg)	3005	3120
CP %	22.37	20.21
CF %	4.00	3.94
Lysine (%)	1.328	1.153
Methionine (%)	0.570	0.554
Calcium (%)	1.00	0.92
Phosphorus (%)	0.45	0.41

\*TraceMin CB (Venky's India Private Limited, Pune). Each 1 kg TraceMin-CB contains: Manganese=90 g, Zinc=80 g, Iron=90.0 g, Copper=15.0 g, Iodine=2.0 g, Selenium=300 mg

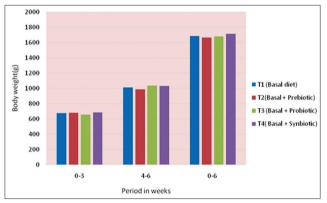




difference in the body weight gain in  $T_4$ , i.e., thesynbiotic group as compared to  $T_1$ , i.e. control group and  $T_2$ , i.e., prebiotic group. However, differences in the cumulative body weight gain of broilers between  $T_3$ 

Item	Control (T <sub>1</sub> ) n=90	Prebiotic (T <sub>2</sub> ) n=90	Probiotic (T <sub>3</sub> ) n=90	Synbiotic (T <sub>3</sub> ) n=90	p value
Body weight (g)					
0 day	44.98±0.44	44.33±0.23	45.23±0.68	44.91±0.63	0.790
14 day	403.98°±1.70	404.79°±5.30	422.43 <sup>ab</sup> ±4.46	437.45 <sup>b</sup> ±3.83	0.003**
21 day	718.89±7.22	724.63±5.42	698.86±8.98	730.13±11.42	0.244
42 day	1730.04±10.27	1711.76±24.81	1726.30±25.46	1761.88±20.84	0.599
Weight gain (g)					
0-3 weeks	673.91±8.92	680.30±6.92	653.62±10.52	685.22±14.69	0.243
4-6 weeks	1011.15±5.63	987.13±27.46	1034.44±15.31	1031.75±11.83	0.251
0-6 weeks	1685.07±12.86	1667.43±30.53	1681.06±30.53	1716.97±26.27	0.606
Feed intake (g/bird)					
0-3 weeks	1083.46±15.23	1107.49±31.67	1051.54±25.57	1111.99±71.63	0.732
4-6 weeks	1847.75±32.13	1852.44±61.43	1847.51±60.90	1957.77±16.01	0.326
0-6 weeks	2931.21±17.74	2959.93±64.58	2899.05±76.91	3069.77±55.66	0.258
FCR					
0-3 weeks	$1.61 \pm 0.04$	$1.63 \pm 0.03$	$1.63 \pm 0.03$	$1.63 \pm 0.14$	0.997
4-6 weeks	1.83 <sup>ab</sup> ±0.03	$1.88^{ab} \pm 0.01$	1.78°±0.04	$1.90^{b} \pm 0.01$	0.044*
0-6 weeks	$1.74 \pm 0.01$	$1.77 \pm 0.01$	$1.72 \pm 0.02$	$1.79 \pm 0.06$	0.460
Mortality %	2.22	3.33	2.22	3.33	-

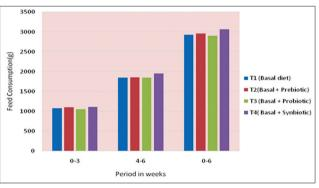
Number of samples-90, means bearing different superscripts in the same row differ significantly (\*\*p<0.01, \*p<0.05). FCR=Feed conversion ratio



**Figure-2:** Cummulative body weight gain (g) of chicks under different treatments.

and  $T_4$  and between  $T_1$ ,  $T_2$ , and  $T_3$  groups were found to be non-significant. The cumulative live weight gain increased during second 3 weeks of age (4-6 weeks of age) as during first 3 weeks (0-3 weeks) of age. This could be due to the proper direct fed microbial (DFM) supplementation promoting favorable condition in the intestine for the colonization of beneficial microflora, which in turn facilitated better growth performance of broiler chicks [16]. However, the results of the present study were found contrary to Lee *et al.* [17] who hadshown that body weight gain was not influenced by the addition of dietary DFM in the broilerdiets.

The cumulative gain a bird was higher in  $T_4$  than  $T_1$ , although the differences were statistically non-significant during 0-6 weeks of age and it was not in accordance with the findings of Torres-Rodriguez *et al.* [18]. The present findings were in agreement with Awad *et al.* [19] who reported that addition of probiotic to broilers did not show any significant effect on body weight compared with control group. Similarly, Appelt *et al.* [20] found that addition of broiler chickens.



**Figure-3:** Cummulative feed consumption (g) per chick under different treatment.

In contrast, Nikpiran *et al.* [21] observed that diets containing prebiotics and probiotics increased body weight of broilers significantly in comparison to control group and Awad *et al.* [19] found that inclusion of synbiotic increased daily weight gain of broilers significantly whereas addition of probiotic had no significant effect. This irregularity in the effectiveness of prebiotics might be due to the different factors such as environmental effects, irregularity in management, diet, type of additive used, and amount of additive Nikpiran *et al.* [21].

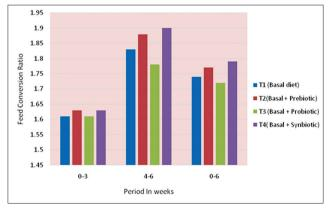
### Feed consumption and FCR

The cumulative feed consumption per chick under different treatments is presented in Table-4 and Figure-3. The cumulative feed consumption per chick was higher for  $T_4$  (synbiotic group) as compared to  $T_1$  (control) during the period from 0 to 3 weeks and  $T_4$  group as compared to  $T_3$  (probiotic group) during 4-6 weeks of age. The impact of dietary supplementation of prebiotic, probiotic, and synbiotic on cumulative feed consumption during anentire period of experiment, i.e., 0-6 weeks of age was found to be non-significant (p>0.05). The present finding was in agreement with Salma *et al.* [22] who found that feed intake of broilers did not differ significantly by dietary inclusion of probiotics. Similar results were also obtained by Jung *et al.* [23] who found that addition of prebiotic and probiotic did not have any significant effect on feed intake of broiler chickens. However, the present observation was found not in concurrence with the result of Salianeh *et al.* [24] who reported that dietary inclusion of prebiotic significantly decreased feed intake in broiler chickens as compared to control group, whereas addition of probiotic did not have the same effect as prebiotic.

The cumulative FCR of broiler chicken is presented in Table-4 and Figure-4. The cumulative FCR of the chicks under different treatments revealed that there was a gradual increasing trend observed with age. A non-significant difference in the FCR during 0-6 weeks of age might be ascribed to similar efficiency in different treatments. During 0-3 weeksperiod, the FCR of broiler chicken ranged from 1.61 to 1.63 and did not differ significantly between treatments.

The cumulative feed conversion of the broilers during 4-6 weeks was significantly (p < 0.05) higher in  $T_{3}$ , the probiotic group as compared to  $T_{4}$ , synbiotic group but the differences between prebiotic, probiotic and control was non-significant. Similarly, the FCR during 22-42 days did not differ significantly between prebiotic and synbiotic group compared to control. The present finding was in agreement with Talebi et al. [25] who reported that addition of probiotic to broiler chicken diets decreased FCR significantly. On the contrary Awad et al. [19] reported that dietary supplementation of synbiotic significantly decreased FCR while addition of probiotic had no significant effect. Dizaji et al. [26] also reported that between days 29 and 42, FCR in synbiotic and acidifier groups were significantly higher than control group. The discrepancy observed in the present study might be due to the difference in breed and climatic condition that were provided to the chicken.

The FCR did not differ significantly between treatments during 0-6 weeks of age. The FCR during



**Figure-4:** Cummulative FCR of Chicks under different treatments.

0-42 days ranged from 1.78 (probiotic group) to 1.79 (synbiotic group) and the difference was nominal. The present FCR observedwas better than the value of 1.853-1.988 as reported by Dizaji et al. [26] in Ross 308 broilers. The present findings were in agreement with Mokhrati et al.[27] who studied the efficiency of different growth promoters and reported no significant difference between treatments in body weight gain but all of them had abeneficial effect as compared to control. Lowest FCR was observed in theprobiotic group as compared to control group and caused more efficient utilization of feed. The present findings were not in agreement with Mutus et al. [28] and Vargas-Rodriguez et al. [29] who reported that probiotic supplementationin broiler diets did not increase feed intake, weight gain, and FCR throughout the study.

## Mortality

The mortality of chicks under different treatments is presented in Table-4. The overall mortality (0-6 weeks) during the experimental period was low in the control group and probiotic group as compared to prebiotic group and synbiotic group. The variation in mortality among different treatments might be due to these as on al influence of summer season and cannot be ascribed as treatment effect. The mortality observed in the present study agreed with the report of Awad *et al.* [19] who reported lower mortality rate for probiotic supplemented group (3%) than the synbiotic supplemented group and control group (3.5%) in Ross 308 commercial broilers.

#### **Carcass characteristics**

The carcass characteristic of broiler chicken under different treatments is presented in Table-5. The dressing percent of the carcasswere ranged from 77.81% to 80.18%. The present findings were higher than the report of Narasimha et al. [30] who reported dressing yield (%) ranging from 63.67% to 66.67% in Cobb commercial broiler at 42 days of age. The carcass yield (%) in the present study ranged from 73.77% to 76.04% after 42 days of age which was more than the value observed by Abdel-Raheemand Abd-Allah [31] who reported 64.45 to 70.68% in Avian -48 broilers of 42 days of age. There was no significant difference observed in the carcass traits with respect to dressing percentage, carcass percentage, heart weight, liver weight and gizzard weight in Cobb broilers under study. The present findings were in agreement with the report of Sahin *et al.* [32] and Chumpawadee et al. [33] who reported that the prebiotic, probiotic, and synbiotic had no significantly (p>0.05) positive effect on carcass yields of quails and broilers. The present findings were not in agreement with Abdel-Raheemand Abd-Allah [31] who reported a significant increase (p<0.05) in the carcass weight and dressing percentage in synbiotic supplemented broilers compared with either prebiotic or probiotic alone supplemented group in Avian 48 broilers. Furthermore, Awad et al. [18] reported

Table-5: Effect of dietary prebiotic, probiotic, and synbiotic on carcass characteristics of broiler chickens.

Particulars	T <sub>1</sub> (basal diet)	T <sub>2</sub> (basal+prebiotic)	T <sub>3</sub> (basal+probiotic)	T₄ (basal+synbiotic)	Remark
Live weight (g)	2288.6±48.13	2213.5±101.66	2302.0±109.54	2322.0±69.53	NS
Dressed weight (g)	1822.0±44.56	1767.0±70.30	11793.80±102.02	1861.60±54.35	NS
Eviscerated weight (g)	1721.5±41.36	1677.75±65.81	1701.20±99.75	$1765.40 \pm 51.02$	NS
Dressing %	79.56±0.51	79.93±0.48	77.81±1.26	80.18±0.57	NS
Carcass %	75.17±0.38	75.90±0.47	73.77±1.26	76.04±0.55	NS
Heart weight (g)	10.75±0.19	8.75±0.49	$12.60 \pm 1.47$	$11.60 \pm 0.87$	NS
Liver weight (g)	47.00±2.95	40.50±3.54	43.40±2.29	40.80±1.02	NS
Gizzard weight (g)	43.00±1.38	37.75±3.29	37.20±3.93	43.60±3.40	NS
Neck weight (g)	122.00ªb±1.14	122.25 <sup>ab</sup> ±5.39	116.80°±5.95	139.20 <sup>b</sup> ±4.02	*
Wing weight (g)	184.00±1.58	183.50±7.81	190.40±9.92	187.80±6.13	NS
Breast weight (g)	565.25±22.28	578.50±27.46	586.80±34.52	592.60±17.28	NS
Back weight (g)	319.00±9.49	295.00±12.59	295.80±22.09	330.40±26.30	NS
Thigh weight (g)	294.75±5.49	274.50±8.59	278.20±27.09	285.80±11.20	NS
Drumstick weight (g)	227.00±5.90	218.00±7.38	221.60±10.35	225.40±2.25	NS

Means bearing different superscripts in the same row differ significantly. \*Significant (P<0.05), \*\*Highly significant (p<0.01). NS=Non-significant (p>0.05)

that the synbiotic supplemented group had a greater (p<0.05) carcass percentage as compared to the control group and probiotic supplementedgroup but the differences between control group and probiotic supplemented group were non-significant. The neck percentage was significantly higher in thesynbiotic group compared to prebiotic, but the differences between prebiotic, probiotic and control groups were found to be non-significant. The mean cut-off parts such as neck, wing, breast, back, thigh and drumstick expressed as percentage of eviscerated weight were 7.30%, 10.87%, 33.83%, 18.02%, 16.49% and 13.02%, respectively.

## Conclusion

A biological experiment conducted did not show any significant increase in the body weight, body weight gain, feed consumption, FCR, mortality and percentage of carcass yield by the dietary inclusion of prebiotic, probiotic, and synbiotic compared with unsupplemented control in commercial broiler chicken. The probiotic and synbiotic treatment decreased the feed: Gain ratios and probiotic treatment had decreased mortality percentage as compared to synbiotics. Therefore, these products might be promising alternatives for antibiotic growth promoters, as pressure to eliminate antibiotic growth promoters in animal feed increases.

## Authors' Contributions

The present work was carried out during NRS's M.V.Sc thesis program and it was an original research work. LKB, AK, CRP and PKP conceptualized the aim of the study, designed, planned and supervised the experiment and corrected the manuscript. Collection of samples, execution of the experimental study, collation and analysis of data, interpretation of the results and drafting the manuscript was done by NRS. JPM helped in analysis, drafting and revision of the manuscript. All authors read and approved the final manuscript.

## Acknowledgments

The authors acknowledge the Dean, College of Veterinary Science and Animal Husbandry, College of Veterinary Science and A.H, Bhubaneswar and Director, ICAR-DRWA, Bhubaneswar for providing the facilities and financial support to this study.

## **Competing Interests**

The authors declare that they have no competing interests.

## References

- Dhama, K., Verma, V., Sawant, P.M., Tiwari, R., Vaid. R.K. and Chauhan, R.S. (2011) Applications of probiotics in poultry: Enhancing immunity and beneficial effects on production performances and health - A review. *J. Immunol. Immunopathol.*, 13(1): 1-19.
- Youssef, A.W., Hassan, H.M.A., Ali, H.M. and Mohamed, M.A. (2013) Effect of probiotics, prebiotics and organic acids on layer performance and egg quality. *Asian J. Poult. Sci.*,7(2): 1-10.
- 3. Gibson, G.R. and Roberfroid, M.B. (1995) Dietary manipulation of the human colonic microbiota, introducing the concept of prebiotics. *J. Nutr.*, 125: 1401-1412.
- Falaki, M., Shargh, S.M., Dastar, B. and Zarahdaran, S. (2011) Effects of different level of probiotic and prebiotic on performance and carcass characteristics of Broiler chickens. J. Anim. Vet. Adv., 10(3): 378-384.
- Huang, R.L., Yin, Y.L., Wu, G.Y., Zhang, Y.G., Li, T.J., Li, L.L., Li, M.X., Tang, Z.R., Zhang, J., Wang, B., He, J.H. and Nie, X.Z. (2005) Effect of dietary oligochitosan supplementation on ileal digestibility of nutrients and performance in broilers. *Poult. Sci.*, 84: 1383-1388.
- 6. Li, X., Liu, L.Q. and Xu, C.L. (2008) Effects of supplementation of fructo-oligosaccharide and/or *Bacillus subtilis*to diets on performance and intestinal microflora in broilers. *Arch.Tierzucht.Dummerstorf.*, 51: 64-70.
- Hassanein, S.M. and Soliman, N.K. (2010) Effect of probiotic (*Saccharomyces cerevisiae*) adding to diets on intestinal microflora and performance of Hy-line layers hens. *J. Am. Sci.*, 6(11): 159-169.
- 8. Hill, C., Guarner, F., Reid, G., Gibson, G.R. and Merenstein, D.J. (2014) Expert consensus document: The international scientific association for probiotics and prebiotics consensus statement on the scope and appropriate use of the term probiotic. *Nat. Rev.Gastroenterol.Hepatol.*, 11: 506-514.

- Sen, S., Ingale, S.L., Kim, W.Y., Kim, J.S., Kim, K.H., Lohakare, J.D. and Chae, B.J. (2012) Effect of supplementation of *Bacillus subtilis* LS 1-2 to broiler diets on growth performance, nutrient retention, caecal microbiology and small intestinal morphology. *Res. Vet. Sci.*, 93(1): 264-268.
- Ashayerizadeh, A., Dabiri, N., Ashayerizadeh, O., Mirzadeh, K.H., Roshanfekr, H. and Mamooee, M. (2009) Effect of dietary antibiotic, probiotic and prebiotic as growth promoters, on growth performance, carcass characteristics and hematological indices of broiler chickens. *Pak. J. Biol.Sci.*, 12: 52-57.
- Mountzouris, K.C., Tsirtsikos, P., Kalamara, E., Nitsch, S., Schatzmayr, G. and Fegeros, K. (2007) Evaluation of the efficacy of probiotic containing *Lactobacillus*, *Bifidobacterium*, *Enterococcus*, and *Pediococcusstrains* in promoting broiler performance and modulating cecalmicroflora composition and metabolic activities. *Poult. Sci.*, 86: 309-317.
- 12. Kabir, S.M.L., Rahman, M.M. and Rahman, M.B. (2005) Potentiation of probiotics in promoting microbiological meat quality of broilers. *J. Bangladesh Soc. Agric. Sci. Technol.*, 2: 93-96.
- Ferket, P.R. (2011). Nutrition-disease interactions regarding gut health in chickens. Proceeding 18<sup>th</sup> European Symposium on Poultry Nutrition. Cesme, Izmir, Turkey.
- Ashraf, S., Zaneb, H., Yousaf, M.S., Ijaz, A., Sohail, M.U., Muti, S., Usman, M.M., Ijaz, S. and Rehman, H. (2013) Effect of dietary supplementation of prebiotics and probiotics on intestinal micro-architecture in broilers reared under cyclic heat stress. J. Anim. Physiol. Anim. Nutr., 97: 68-73.
- Snedecor, G.W. and Cochran, W.G. (1989) Statistical Methods. 8<sup>th</sup> ed. IowaState University Press, Ames, Iowa.
- 16. Mohnl, M. (2011) Poultry production: How probiotics can play a role. Poultry Health Featured Articles, The Poultry Site.Available from: http://www.thepoultrysite.com/articles/2256/.Accessed on 03-10-2011.
- Lee, K.W., Lee, S.H., Lillehoj, H.S., Li, G.X., Jang, S.I., Babu, U.S., Park, M.S., Kim, D.K., Lillehoj, E.P., Neumann, A.P., Rehberger, T.G. and Siragusa, G.R. (2010a) Effects of direct-fed microbials on growth performance, gut morphometry, and immune characteristics in broiler chickens. *Poult. Sci.*, 89:203-216.
- Torres-Rodriguez, A., Sartor, C., Higgins, S.E., Wolfenden, A.D., Bielke, L.R., Pixley, C.M., Sutton, L., Tellez, G. and Hargis, B.M. (2005) Effect of *Aspergillus* meal prebiotic (Fermacto) on performance of broiler chickens in the starter phase and fed low protein diets. *J. Appl. Poult. Res.*, 14: 665-669.
- Awad, W.A., Ghareeb, K., Abdel-Raheem, S. and Bohm, J. (2009) Effects of dietary inclusion of probiotic and synbiotic on growth performance, organ weights, and intestinal histomorphology of broiler chickens. *Poult. Sci.*, 88: 49-55.
- Appelt, M.D.A., Nunes, R.V., Pozza, P.C., Silva, W.T.M., Venturi, I. and Nunes, C.G.V. (2010) Probiotic levels in animal and plant feed for broilers. *R. Bras. Zootec.*, 39(4): 765-771.
- Nikpiran, H., Taghavi, M., Khodadadi, A. and Athari, S.S. (2013) Influence of probiotic and prebiotic on broiler

chickens performance and immune status. J. Nov. Appl. Sci., 2(8): 256-259.

- 22. Salma, U., Miha, A.G., Make, T., Nishimura, M. and Tsujii, H. (2007) Effect of dietary *Rhodobactercapsulatus* on cholesterol concentration and fatty acid composition in broiler meat. *Poult. Sci.*, 86: 1920-1926.
- 23. Jung, S.J., Houde, R., Baurhoo, B., Zhao, X. and Lee, B.H. (2008) Effects of galacto-oligosaccharides and a *Bifidobacteria*lactis-based probiotic strain on the growth performance and fecal microflora of broiler chickens. *Poult. Sci.*, 87: 1694-1699.
- 24. Salianeh, N., Shirzad, M.R. and Seifi, S. (2011) Performance and antibody response of broiler chickens fed diets containing probiotic and prebiotic. *J. Appl. Anim. Res.*, 39: 65-67.
- 25. Talebi, A., Amirzadeh, B., Mokhtari, B. and Gahri, H. (2008) Effects of a multistrain probiotic (PrimaLac) on performance and antibody responses to Newcastle disease virus and Infectious bursal disease virus vaccination in broiler chickens. *Avian.Pathol.*, 37(5): 509-512.
- Dizaji, B.R., Hejazi, S. and Zakeri, A. (2012) Effects of dietary supplementations of prebiotics, probiotics, synbiotics and acidifiers on growth performance and organs weights of broiler chicken. *Eur. J. Exp. Biol.*, 2(6): 2125-2129.
- Mokhrati, R., Yazdani, A.R., Rezaei, M. and Ghorbani, B. (2010) The effects of different growth promoters on performance and carcass characteristics of broiler chickens. *J. Anim. Vet. Adv.*, 9(20): 2633-2639.
- 28. Mutus, R., Kocabagli, N., Alp, M., Acar, N., Eren, M. and Gezen, S.S. (2006) The effect of dietary probiotic supplementation on tibial bone characteristics and strength in broilers. *Poult. Sci.*, 85:1621-1625.
- 29. Vargas-Rodriguez, L.M., Duran-Melendez, L.A., Garcia-Masias, J.A., Arcos-Garcia, J.L., Joaquin-Torres, B.M. and Ruelas-Inzunza, M.G. (2013) Effect of probiotic and population density on the growth performance and carcass characteristics in broiler chickens. *Int. J. Poult. Sci.*, 12:390-395.
- Narasimha, J., Nagalakshmi, D., Reddy, M.Y.R. and Rao, S.T.V. (2013) Synergistic effect of non starch polysaccharide enzymes, synbiotics and phytase on performance, nutrient utilization and gut health in broilers fed with sub-optimal energy diets. *Vet. World*, 6(10): 754-760.
- 31. Abdel-Raheem, S.M. and Abd-Allah, S.M.S. (2011) Theeffect of single or combined dietary supplementation of mannanoligosacharide and probiotics on performance and slaughter characteristics of broilers.*Int. J. Poult. Sci.*, 10(11): 854-862.
- 32. Sahin, T., Kaya, I., Unal, Y. and Elmali, D.A. (2008) Dietary supplementation of probiotic and prebiotic combination (combiotics) on performance, carcass quality and blood parameters in growing quails.*J. Anim. Vet. Adv.*, 7(11): 1370-1373.
- 33. Chumpawadee, S., Chinrasri, O., Somchan, T., Ngamluan, S. and Soychuta, S. (2008) Effect of dietary inclusion of cassava yeast as probiotic source on growth performance, small intestine (ileum) morphology and carcass characteristic in broilers. *Int. J. Poult. Sci.*, 7(3): 246-250.

#### \*\*\*\*\*\*