# Pneumonia and influenza hospitalization in HIV-positive seniors

# S. M. MOR<sup>1\*</sup><sup>†</sup>, J. A. AMINAWUNG<sup>1</sup><sup>†</sup>, A. DEMARIA Jr.<sup>2</sup> and E. N. NAUMOVA<sup>1</sup>

<sup>1</sup> Department of Public Health and Community Medicine, Tufts University School of Medicine, Boston, MA, USA

<sup>2</sup> Bureau of Infectious Disease Prevention, Response and Services, Massachusetts Department of Public Health, Boston, MA, USA

(Accepted 27 October 2010; first published online 26 November 2010)

## SUMMARY

HIV-positive persons and the elderly have increased risk for influenza-related complications, including pneumonia. Using claims data for pneumonia and influenza (P&I) hospitalization in the USA, we described the temporo-demographic trends and in-patient case-fatality in persons aged  $\geq 65$  years by HIV status. Our results showed a near doubling in the fraction of P&I admissions representing HIV-positive persons between 1991 and 2004 [relative risk (RR) 1.95, 95% confidence interval (CI) 1.80–2.13]. HIV-positive adults were younger (70.3 *vs.* 79.9 years, P < 0.001), and had higher case-fatality (18.0% *vs.* 12.6%, P < 0.001). Adjusting for other variables, case-fatality decreased by 5.8% in HIV-positive persons with the availability of highly active antiretroviral therapy (P = 0.032). However, HIV-positive seniors were still 51% more likely to die during hospitalization than HIV-negative persons in 2004 (OR 1.51, 95% CI 1.23–1.85). HIV-infected persons represent a growing fraction of the elderly population hospitalized with P&I. Additional measures are needed to reduce case-fatality associated with P&I in this population.

Key words: Elderly, HIV/AIDS, influenza, pneumonia.

# INTRODUCTION

The increase in life expectancy of adults infected with human immunodeficiency virus (HIV) has contributed to an emerging patient category in the USA, namely HIV-positive elderly persons [1]. Although similarities in the immunological decline associated with HIV infection and ageing have been noted [2, 3], the extent to which HIV influences the normal ageing

<sup>†</sup> These authors contributed equally to this work.

process and vice versa remains to be determined [4]. HIV-infected individuals are nevertheless recognized as being at increased risk for several age-related conditions, such as cancer, coronary artery disease, diabetes, and dementia [5, 6]. While numerous studies have examined the metabolic or neurological complications of ageing with HIV [7–9], fewer studies have assessed the impact of HIV on other major causes of morbidity and mortality in older persons, such as respiratory infections.

Pneumonia and influenza (P&I) is the sixth-ranked cause of hospitalization among Medicare beneficiaries in the USA [10]. HIV-infected persons of all ages are at heightened risk for P&I [11, 12], although older

The online version of this article is published within an Open Access environment subject to the conditions of the Creative Commons Attribution-NonCommercial-ShareAlike licence <a href="http://creativecommons.org/licenses/by-nc-sa/2.5/">http://creativecommons.org/licenses/by-nc-sa/2.5/</a>. The written permission of Cambridge University Press must be obtained for commercial re-use.

<sup>\*</sup> Author for correspondence: Dr S. M. Mor, Department of Public Health and Community Medicine, Tufts University School of Medicine, 136 Harrison Avenue, Boston MA 02111, USA. (Email: siobhan.mor@tufts.edu)

persons may be particularly vulnerable to hospitalization and death resulting from P&I [13]. Consistent with the general disease trends in HIV-infected individuals [14, 15], several studies have documented reduced incidence and case-fatality associated with P&I following the introduction of highly active antiretroviral therapy (HAART) [16, 17]. However, the extent to which HAART has been effective in reducing P&I hospitalization and case-fatality in older persons is unclear. We hypothesize that such individuals are at dual risk for poor outcomes related to P&I due to the compounding effects of HIV-related immunosuppression and age-related immunosenescence. Using Medicare records for the entire US population aged  $\geq 65$  years, we compared the temporo-demographic trends and clinical outcomes of P&I hospitalization in HIV-positive and -negative seniors, over a 14-year period spanning the introduction of HAART.

## **METHODS**

#### Data

We abstracted all claims containing codes for P&I from the Centers for Medicare and Medicaid Services (CMS) Medicare Provider Analysis and Review database for the period January 1991 to December 2004. Each record provided information on age, gender, race, date of admission, discharge destination, up to ten diagnostic codes [based on International Classification of Diseases, Ninth Revision, Clinical Modification (ICD-9-CM) codes] and diagnosisrelated group (DRG). A hospitalization was defined as being related to P&I if the claim included codes for P&I (ICD 480-487) in any of the ten diagnostic fields. Of the records containing a P&I diagnosis, records containing a concurrent diagnosis of HIV infection were identified. Due to changes in HIV coding during the study period, the presence of ICD codes for AIDS, AIDS-related complex and other HIV diseases (042-044), asymptomatic HIV infection (V08), HIV-2 infection (079.53), or inconclusive HIV test results (795.8 or 795.71) or DRG codes relating to HIV infection (488-490) in any of the ten diagnostic fields were used to define the presence of HIV infection.

Records were aggregated by age group (65–74, 75–84,  $\geq$ 85 years), gender, race (specifically, white and black), calendar year, calendar month, HIV status and HIV-care period, as appropriate to the analysis (see below). We defined two HIV-care periods as follows: (1) pre-HAART, spanning the period

before the Food and Drug Administration's approval of the first protease inhibitor in December 1995 [18]; and (2) HAART era, during which HAART was widely available in the USA. Due to pronounced seasonality of P&I, HIV-care periods were synchronized with influenza year to improve statistical efficiency. Influenza year was defined as the period from 1 July to 30 June of the following year, as described previously [19, 20]. Thus, pre-HAART was defined as the period between 1 July 1991 and 30 June 1995; HAART era was defined as the period between 1 July 1997 and 30 June 2004. To be conservative, the period 1 July 1995 to 30 June 1997 was deemed to be a transitional period, marking the time during which HAART became increasingly available.

## Analysis

#### Demographic characteristics

P&I counts were converted into annual rates, using the Medicare beneficiary population as the denominator [21]. Because data on HIV prevalence among Medicare beneficiaries were not available, the fraction of admissions representing HIV-positive persons was calculated with respect to the total number of P&I hospitalizations. Differences in age, gender and race composition by HIV status were assessed using nonparametric Mann–Whitney U tests and Pearson's  $\chi^2$ test.

## Temporo-demographic trends

To observe the temporal trends in P&I hospitalization in HIV-positive and -negative persons, monthly timeseries were generated. P&I hospitalization rates were calculated as outlined above. Linear interpolation was used to adjust the denominator for population growth among Medicare beneficiaries. Trend was assessed using generalized log-linear models adapted for seasonality by incorporating harmonic functions [22, 23]. Results were expressed as a relative risk (RR), indicating the relative change in P&I hospitalization across the 14-year period.

To examine if the temporal trend differed by age, we developed a model that described temporal and demographic changes simultaneously. The number of HIV-positive patients/100 000 P&I hospitalizations for each single year of age and for each calendar year was predicted using a nonlinear additive model. The model provided a smoothed fit based on a non-parametric loess procedure with a small window (1/10; equivalent to the average of two consecutive years), as follows:

$$Z_{ij} = f(\text{age, year}) = \text{loess}(\text{age}_i, \text{ year}_i, 1/10) + \varepsilon_{ij},$$

where  $Z_{ij}$  is the number of HIV-positive patients, corrected for changes in P&I hospitalization and ageing in the Medicare beneficiary pool, as follows:

$$Z_{ij} = (N_{ij}/T_{ij} * 1\,000\,000/P_{ij}) * 1\,000\,000$$

where  $N_{ij}$  is the number of P&I hospitalizations of HIV-positive persons of age *i* in year *j*;  $T_{ij}$  is the number of P&I hospitalizations representing all patients of age *i* in year *j*;  $P_{ij}$  is the number of Medicare beneficiaries of age *i* in year *j*; *i*=65–85 years (age range was reduced to avoid the spurious high rates due low denominator of older age groups); and *j*=1991–2004. Predicted values of  $Z_{ij}$  were plotted against age and chronological time in years to assess temporo-demographic trends.

#### In-patient case-fatality

In-patient case-fatality was estimated by calculating the proportion of records containing a discharge code for 'deceased' (signifying in-hospital death). Direct comparisons of case-fatality by HIV status, demographic characteristics, HIV-care period and year were made using Pearson's  $\chi^2$  test and were expressed as odds ratios (OR). Trends in case-fatality by HIV status were assessed using seasonally adjusted, generalized log-linear models as outlined above.

To further assess the impact of HAART on P&I case-fatality in HIV-positive seniors, we constructed a generalized linear model adapted for time-series data. The independent variable of interest was a variable indicating the HIV-care period. A time-sensitive component reflecting trends in case-fatality in HIVpositive persons in the pre-HAART and HAART eras was included. To adjust for improvements in P&I management and virulence of influenza strain, we included a term for P&I case-fatality for HIV-negative persons. Finally, a variable indicating the proportion of HIV-positive persons among all patients hospitalized with P&I was included to account for instability in the dependent variable at the start of the time-series (due to small numbers of HIV-positive persons). Thus, the final model was as follows:

$$Y_{i} = \beta_{0} + \beta_{1} * TU_{i} + \beta_{2} * MB_{i} + \beta_{3} * MA_{i} + \beta_{4} * D_{i} + \beta_{5} * H_{i}$$

where  $Y_i$  is the proportion of HIV-positive people who died during hospitalization in month *i*;  $TU_i$  is an indicator variable for the HIV-care period in month *i*  (0 for pre-HAART and 1 for HAART era);  $MB_i$  and  $MA_i$  are the time before and after the transitional period, expressed in months (the transitional period was excluded from the model);  $D_i$  is the case-fatality in HIV-negative persons hospitalized with P&I in month *i*; and  $H_i$  is the proportion of HIV-positive persons in the total elderly population hospitalized with P&I. Data analysis was performed using SAS, v. 9.2 (SAS Institute, USA), SPSS, v. 17 (SPSS Inc., USA), S-Plus, v. 8.0 (TIBCO, USA) and R, v. 2.9.0 (R Development Core Team, Austria). Use of the CMS dataset was supported by a data use agreement with Tufts University and approved by the Tufts-TMC Institutional Review Board.

# RESULTS

Between 1991 and 2004, there were 16381579 P&I hospitalizations among persons aged  $\geq 65$  years. P&I was the primary admission diagnosis (first or second diagnostic field) in 75% of records. A concurrent HIV diagnosis was identified in 6518 records, equivalent to 39.8 P&I hospitalizations among HIV-positive older adults/100000 P&I hospitalizations.

#### **Demographic characteristics**

Table 1 summarizes the demographic characteristics of persons hospitalized with P&I. While black persons comprised only  $8\cdot1\%$  of P&I hospitalizations among HIV-negative persons, they comprised  $48\cdot0\%$  of P&I hospitalizations among HIV-positive persons (P < 0.001). HIV-positive seniors were on average younger than HIV-negative seniors hospitalized with P&I ( $70\cdot3 \pm 5\cdot1 vs. 79\cdot9 \pm 8\cdot2$  years, P < 0.001). The rate of P&I hospitalization increased exponentially with age in HIV-negative persons, a trend that was observed for both blacks and whites (P < 0.014, for each group). In contrast, the fraction of admissions representing HIV-positive persons declined exponentially with age in both races (P < 0.047, for each group).

The age distribution of HIV-positive seniors is shown in Figure 1. Males comprised the majority (76·4%) of HIV-positive persons hospitalized with P&I (vs. 46·0% of HIV-negative persons, P < 0.001). In white males, black males and black females, the ratio between the three age groups (65–74, 75–84,  $\geq$ 85 years) was approximately 84:14:2. In contrast, in white females this ratio was 73:19:8, indicating that a substantially greater proportion (26·9%) of HIV-positive, white females were aged  $\geq$ 75 years.

Patient category	Race and age group (years)								
	White			Black			Total*		
	65–74	75–84	≥85	65–74	75–84	≥85	65–74	75–84	≥85
HIV-negative persons									
Number	3 938 056	5918550	4478643	484 168	492734	351 212	4 667 843	6683912	5 0 2 3 3 0 6
%†	24.0	36.1	27.4	3.0	3.0	2.1	28.5	40.8	30.7
Annual rate‡	131.9	306.2	678.8	169.9	312.2	600.9	135.1	306.0	670.3
HIV-positive persons									
Number	2220	437	76	2657	429	41	5385	995	138
%§	34.1	6.7	1.2	40.8	6.6	0.6	82.6	15.3	2.1
Annual rate¶	4.0	0.5	0.1	39.0	6.2	0.8	8.2	1.1	0.2

Table 1. Age- and race-specific counts and estimated rates of P&I hospitalization, by HIV status

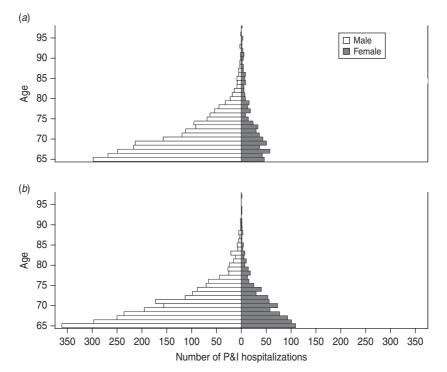
\* Total includes all persons, including white and black and five other racial groups reported by CMS as follows: Hispanic  $(n=194\,618$  HIV-negative/374 HIV-positive), Asian (83 086/19), Native American (33 605/10), Other (227 921/200), and Unknown (172 468/55), representing 658 HIV-positive cases.

† Calculated as a percentage of all HIV-negative persons hospitalized with P&I (n = 16375061).

‡ Per 100 000 Medicare beneficiaries.

§ Calculated as a percentage of all HIV-positive persons hospitalized with P&I (n = 6518).

¶ Per 100 000 P&I hospitalizations.

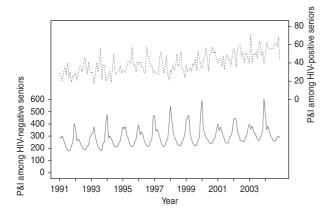


**Fig. 1.** Age distribution of HIV-positive older adults hospitalized with pneumonia and influenza (P&I), by race and gender. (*a*) Whites; (*b*) Blacks.

#### **Temporo-demographic trends**

Temporal trends in P&I hospitalization are shown in Figure 2. Adjusting for seasonality, we observed a 36% increase in P&I hospitalization in HIV-negative persons over the 14-year period [RR 1.36, 95% confidence interval (CI) 1.32-1.41, P < 0.001]. During this period, the fraction of admissions representing HIV-positive persons almost doubled (RR 1.95, 95% CI 1.80-2.13, P < 0.001).

Figure 3 shows the temporal trend with respect to age distribution of HIV-positive elderly admitted for



**Fig. 2.** Temporal trend in pneumonia and influenza (P&I) hospitalization in older adults, by HIV status. Solid line indicates the P&I hospitalization rate among HIV-negative persons (per 100 000 Medicare beneficiaries). Dotted line indicates the fraction of P&I admissions representing HIV-positive persons (per 100 000 P&I hospitalizations).

P&I. The smoothed surface demonstrates a pronounced, age-specific increase in the number of P&I hospitalizations in patients with HIV infection. For example, the number of patients aged 65–67 years doubled over the 14-year study period, while the number aged 73–74 years tripled during this period, indicating improved survival in HIV-positive persons.

#### In-patient case-fatality

We identified 2061 246 records containing a deceased discharge code, signifying an overall in-patient case-fatality of 12.6%. Death was more common in HIV-positive seniors (18.0% vs. 12.6% in HIV-negative seniors, P < 0.001). This difference in case-fatality persisted when stratified by age category (data not shown). For HIV-positive seniors, case-fatality was not significantly different between blacks and whites.

Figure 4 depicts the temporal changes in casefatality. During the 14-year time-series, case-fatality decreased by 36% in HIV-negative persons (RR 0.64, 95% CI 0.56–0.75, P < 0.001) and by 63% in HIV-positive seniors (RR 0.37, 95% CI 0.33–0.42, P < 0.001). In direct comparisons, HIV-positive seniors hospitalized in the HAART era were 55% less likely to die in hospital compared to those hospitalized in the pre-HAART era (OR 0.45, 95% CI 0.38–0.53, P < 0.001). Adjusting for other variables, we estimated that for every 100 HIV-positive persons hospitalized with P&I, about six deaths were averted as a result of HAART (P=0.032). Despite these improvements, direct comparisons indicated that HIV-positive seniors were still 51% more likely to die following hospitalization with P&I than HIVnegative seniors in 2004 (OR 1.51, 95% CI 1.23–1.85, P < 0.001).

# DISCUSSION

We found that the demographic profile of HIVinfected patients with P&I dramatically shifted during the period spanning the introduction of HAART. Between 1991 and 2004, the fraction of P&I admissions representing HIV-positive persons almost doubled. Within this patient pool, the number of older seniors steadily increased. Our results demonstrate that HAART has had a beneficial effect on inpatient case-fatality associated with P&I. Projected to the total number of P&I hospitalizations in HIVpositive seniors during the HAART era (up to 2004, n=4271), we estimate that 248 lives were saved due to the widespread use of HAART.

It is widely recognized that the US population is becoming older. Between 1975 and 2008, the number of Medicare enrollees aged  $\geq 65$  years increased from 22.4 to 37.6 million [10]. Concurrent with this increase has been a shift towards coverage of older adults; persons aged  $\geq 85$  years comprised only 8.4% of Medicare enrollees in 1975 compared to 13.9% in 2008 [10]. Expansion of this population is largely due to improvements in health. Nevertheless, this population bears the burden of disease and consumes the most patient resources [24]. Pneumonia was the sixth most common reason for hospitalization among Medicare enrollees in 2008, with an average cost per discharge of \$21378 [10]. We document that P&I hospitalization increased significantly between 1991 and 2004, a finding that is corroborated by other studies [19, 25]. Reasons for this increase may relate to demographic changes occurring within the Medicare population; older adults are particularly vulnerable to P&I, as evidenced by the higher hospitalization rates and case-fatality noted in this and other studies [25, 26].

We observed that the number of P&I hospitalizations among older adults infected with HIV has similarly increased. This pattern is consistent with the changing epidemiology of HIV in the USA. In 2007, CDC reported that 16982 persons aged  $\geq 65$  years were living with HIV/AIDS in the USA, compared to just 2985 in 1999 [27, 28]. These changes in demographics have led to projections that by 2015, more than one half of all HIV-infected persons in the USA will be aged >50 years [29]. This dramatic increase

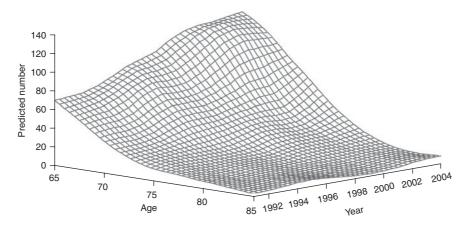
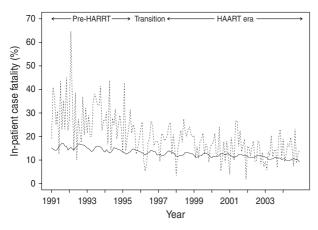


Fig. 3. Predicted temporal trend in age distribution of HIV-positive seniors hospitalized with pneumonia and influenza.



**Fig. 4.** Temporal trend in in-patient case-fatality in older adults hospitalized with pneumonia and influenza, by HIV status. Case-fatality among HIV-negative (—) and HIV-positive (……) persons.

has resulted both from advancements in HIV treatment (with associated gains in life expectancy), as well as from new HIV infections in this age group [30]. In Figure 3 we demonstrate that this has contributed to an age-related demographic shift in the HIVpositive population that is hospitalized with P&I. Surviving to an older age exposes such individuals to age-related causes of morbidity and mortality, as well as to seasonal re-exposure to respiratory pathogens. We note, however, that the fraction of all P&I hospitalizations representing HIV-positive seniors declined with age, reflecting depletion of HIV-positive persons in older age categories.

Our findings show that P&I case-fatality has declined significantly since 1991 in HIV-positive seniors. A study conducted during the early HAART era found that cardiopulmonary death rates among HIVinfected persons aged 15–50 years declined by 77% between 1995 and 1999 [17]. We observed a similar decline (74%) when we limited our data to this time period, and a slightly more modest decline of 63% over the entire time-series. According to our data,  $27\cdot4\%$  and  $14\cdot8\%$  of HIV-positive Medicare enrollees died during the course of hospitalization in the pre-HAART and HAART eras, respectively. These point estimates are higher than those reported for bacterial pneumonia in the general (non-elderly), HIV-infected population [13, 31, 32], and may reflect a particular vulnerability in older persons [13].

Decreasing mortality in HIV-infected persons in the HAART era has been widely documented [18, 33, 34], although few studies have examined the populationlevel effect of HAART on mortality due to non-HIV/ AIDS-related conditions. We have demonstrated that HAART contributed independently to the decline in P&I case-fatality. Nevertheless, our data attest that a gap in case-fatality still existed between HIV-positive and -negative persons in 2004. The reason(s) behind the significantly different case-fatality rates is unclear, and may relate to differences in the immune response to infection, the spectrum of comorbidities or healthcare service utilization in HIV-positive and -negative persons.

The discrepancy in case-fatality between HIVpositive and -negative persons in an era when HAART was widely available, suggests that HAART alone may not be sufficient to reduce the risk of death from P&I in HIV-infected elderly persons. This emphasizes the need for further evaluation of specific preventative measures – such as influenza and pneumococcus vaccination – in this population. Currently there is limited evidence for a benefit of vaccination in HIV-positive persons using existing influenza vaccines [35, 36]. New vaccines specifically formulated for HIV-infected persons are, however, showing some promise for other viral diseases [37]. Alternative strategies to reduce overall exposure to influenza in the elderly population, such as vaccination of children [20], may also prove particularly useful in preventing infection in this dually susceptible population.

Our study is one of the first to examine the Medicare-covered, HIV-infected population. CMS databases contain medical claims for about 98% of persons aged  $\geq 65$  years in the USA [38], and offer the most complete record of hospitalizations among elderly Americans. Nevertheless, there are several limitations that warrant mention. Because there is no data on HIV prevalence among the Medicare beneficiary population, it was not possible to estimate the true incidence of P&I hospitalization among older adults with HIV. Comparison with CDC surveillance data for 2004 (which includes reporting from only 33 states and five dependent territories) yields an estimate of 7.0 P&I hospitalizations/100 HIV-positive persons aged ≥65 years. Two prospective studies in the general (non-elderly), HIV-positive population report similar hospitalization rates for bacterial pneumonia in the HAART era [32, 39]. We note that these estimates are about tenfold higher than in the general, Medicare population.

We cannot reliably comment on the aetiology of pneumonia or the contribution and trends of vaccinepreventable respiratory infections (influenza and pneumococcus) in this population since the majority (70%) of records did not identify a specific causative organism. Although the diagnostic armamentarium to determine the underlying aetiology for both pneumonia and viral respiratory tract infections improved significantly during the study period, laboratory diagnosis of influenza infection was not universally confirmed in patients presenting with an influenzalike illness. We note that the P&I definition used in our study (ICD 480-487) did not include Pneumocystis pneumonia (ICD 136.3), although 3.7% of HIVpositive persons hospitalized with P&I had this concurrent diagnoses. Declines in Pneumocystis pneumonia have been widely documented in the HAART era [15, 40, 41], therefore we did not specifically examine this trend.

Our study is based on all Medicare-covered P&I hospitalizations occurring between 1991 and 2004. While this time period allowed assessment of the population-level impact of HAART on in-patient case-fatality, we are not able to comment directly on the influence of immune reconstitution since data on

CD4 counts were not available in the CMS database. Further, no information on vaccination or pneumonia prophylaxis status was available in our dataset, limiting our ability to assess the population-level impact of these interventions. In-hospital death does not include all deaths resulting from P&I, since not all persons may be hospitalized preceding death, and some persons may be discharged to home or other health facilities where they later die from the same episode of illness. Since deaths occurring due to this latter circumstance are not reflected in our dataset, our estimates may underestimate the true case-fatality associated with P&I hospitalization. Moreover, it was not possible to link Medicare records with death records for verification purposes, as the dataset was provided with limitations required under the Health Insurance Portability and Accountability Act (HIPAA) Privacy Rule. Finally, it is possible that a small number of persons experienced repeated hospitalizations, due to premature discharge, or vulnerability to influenza-associated pneumonia in subsequent seasons.

In summary, our results indicate that HIV-positive persons comprise an increasing fraction of the Medicare-covered population that is hospitalized with P&I. While HAART has contributed to substantial reductions in in-patient case-fatality, further measures are required to facilitate prevention of death related to P&I in HIV-infected seniors. Consistent monitoring for observed trends in hospitalization among HIV-infected individuals in the HAART era offers insights into effectiveness of preventative measures and treatment on a national scale.

## ACKNOWLEDGEMENTS

This study was supported by grant N01 AI-50032 from the National Institute of Allergy and Infectious Diseases. We thank the Centers for Medicare and Medicaid Services for providing the data.

## **DECLARATION OF INTEREST**

None.

#### REFERENCES

1. Grabar S, *et al.* HIV infection in older patients in the HAART era. *Journal of Antimicrobial Chemotherapy* 2006; **57**: 4–7.

- Kalayjian RC, et al. Age-related immune dysfunction in health and in human immunodeficiency virus (HIV) disease: Association of age and HIV infection with naive CD8+ cell depletion, reduced expression of CD28 on CD8+ cells, and reduced thymic volumes. Journal of Infectious Diseases 2003; 187: 1924–1933.
- Appay V, Rowland-Jones SL. Premature ageing of the immune system: the cause of AIDS? *Trends in Immunology* 2002; 23: 580–585.
- Effros RB, et al. Aging and infectious diseases: Workshop on HIV infection and aging: What is known and future research directions. *Clinical Infectious Diseases* 2008; 47: 542–553.
- 5. Simone MJ, Appelbaum J. HIV in older adults. *Geriatrics* 2008; 63: 6–12.
- Frame PT. HIV disease in primary care. *Primary Care* 2003; 30: 205–237.
- Valcour VG, et al. Diabetes, insulin resistance, and dementia among HIV-1-infected patients. Journal of Acquired Immune Deficiency Syndromes 2005; 38: 31– 36.
- Thompson PM, et al. Thinning of the cerebral cortex visualized in HIV/AIDS reflects CD4 + T lymphocyte decline. Proceedings of the National Academy of Sciences USA 2005; 102: 15647–15652.
- Lawrence DM, Major EO. HIV-1 and the brain: Connections between HIV-1-associated dementia, neuropathology and neuroimmunology. *Microbes and Infection* 2002; 4: 301–308.
- Centers for Medicare and Medicaid Services. CMS Data Compendium, 2009 edition (http://www2.cms.gov/ DataCompendium/15\_2009\_Data\_Compendium.asp# TopOfPage). Accessed 12 May 2010.
- Neuzil KM, et al. Influenza-associated morbidity and mortality in young and middle-aged women. *Journal of the American Medical Association* 1999; 281: 901–907.
- Lin JC, Nichol KL. Excess mortality due to pneumonia or influenza during influenza seasons among persons with acquired immunodeficiency syndrome. *Archives of Internal Medicine* 2001; 161: 441–446.
- Sureka A, et al. HIV-related pneumonia care in older patients hospitalized in the early HAART era. AIDS Patient Care and STDS 2004; 18: 99–107.
- Crum NF, et al. Comparisons of causes of death and mortality rates among HIV-infected persons: Analysis of the pre-, early, and late HAART (highly active antiretroviral therapy) eras. *Journal of Acquired Immune Deficiency Syndromes* 2006; 41: 194–200.
- Mocroft A, et al. Decline in the AIDS and death rates in the Eurosida study: An observational study. *Lancet* 2003; 362: 22–29.
- Sogaard OS, et al. Hospitalization for pneumonia among individuals with and without HIV infection, 1995–2007: A Danish population-based, nationwide cohort study. *Clinical Infectious Diseases* 2008; 47: 1345–1353.
- 17. Neuzil KM, et al. Cardiopulmonary hospitalizations during influenza season in adults and adolescents with

advanced HIV infection. *Journal of Acquired Immune Deficiency Syndromes* 2003; **34**: 304–307.

- Walensky RP, et al. The survival benefits of AIDS treatment in the United States. Journal of Infectious Diseases 2006; 194: 11–19.
- Thompson WW, et al. Influenza-associated hospitalizations in the United States. Journal of the American Medical Association 2004; 292: 1333–1340.
- Cohen SA, et al. Childhood Hib vaccination and pneumonia and influenza burden in US seniors. Vaccine 2010: 28: 4462–4469.
- 21. Research Data Assistance Center (ResDAC). Medicare data file descriptions (http://www.resdac.umn.edu/medicare/data\_file\_descriptions.asp). Accessed 9 May 2010.
- 22. Thompson WW, et al. Epidemiology of seasonal influenza: Use of surveillance data and statistical models to estimate the burden of disease. Journal of Infectious Diseases 2006; 194: S82–91.
- Wenger JB, Naumova EN. Seasonal synchronization of influenza in the United States older adult population. *PLoS One* 2010; 5: e10187.
- 24. Alemayehu B, Warner KE. The lifetime distribution of health care costs. *Health Services Research* 2004; **39**: 627–642.
- Hebert PL, et al. Explaining trends in hospitalizations for pneumonia and influenza in the elderly. *Medical Care Research and Review* 2005; 62: 560–582.
- Thompson WW, et al. Mortality associated with influenza and respiratory syncytial virus in the United States. Journal of the American Medical Association 2003; 289: 179–186.
- CDC. HIV/AIDS Surveillance Report, 2001 Atlanta, GA: Department of Health and Human Services, Centers for Disease Control and Prevention. 2001; 13: 7.
- CDC. HIV/AIDS Surveillance Report, 2007 Atlanta, GA: Department of Health and Human Services, Centers for Disease Control and Prevention, 2009; 19: 21.
- Medical management of older patients with HIV/AIDS (R01). (http://grants.nih.gov/grants/guide/pa-files/PA-09-017.html). Accessed 6 May 2010.
- Ledergerber B. Epidemiology of HIV, including response to ART, in older populations. Proceedings of the 15th Conference on Retroviruses and Opportunistic Infections, 2008, Boston (http://www.retroconference.org/2008/Abstracts/33417.htm). Accessed 12 May 2010.
- Hirschtick RE, et al. Bacterial pneumonia in persons infected with the human immunodeficiency virus. Pulmonary complications of HIV infection study group. New England Journal of Medicine 1995; 333: 845–851.
- 32. Kohli R, et al. Bacterial pneumonia, HIV therapy, and disease progression among HIV-infected women in the HIV Epidemiologic Research (HER) study. *Clinical Infectious Diseases* 2006; **43**: 90–98.
- 33. Karon JM, et al. HIV in the United States at the turn of the century: An epidemic in transition.

American Journal of Public Health 2001; **91**: 1060–1068.

- Hariri S, McKenna MT. Epidemiology of human immunodeficiency virus in the United States. *Clinical Microbiology Reviews* 2007; 20: 478–488.
- Kunisaki KM, Janoff EN. Influenza in immunosuppressed populations: A review of infection frequency, morbidity, mortality, and vaccine responses. *Lancet Infectious Diseases* 2009; 9: 493–504.
- Anema A, et al. Efficacy of influenza vaccination in HIV-positive patients: A systematic review and metaanalysis. HIV Medicine 2008; 9: 57–61.
- Geretti AM, Doyle T. Immunization for HIV-positive individuals. *Current Opinion in Infectious Diseases* 2010; 23: 32–38.

- Cohen SA, Naumova EN. Population dynamics in the elderly: The need for age-adjustment in national biosurveillance systems. *Lecture Notes in Computer Science* 2007; 47–58.
- Tumbarello M, et al. HIV-associated bacterial pneumonia in the era of highly active antiretroviral therapy. Journal of Acquired Immune Deficiency Syndromes and Human Retrovirology 1999; 20: 208–209.
- 40. **Krentz HB**, *et al.* Changing mortality rates and causes of death for HIV-infected individuals living in Southern Alberta, Canada from 1984 to 2003. *HIV Medicine* 2005; **6**: 99–106.
- Wolff AJ, O'Donnell AE. Pulmonary manifestations of HIV infection in the era of highly active antiretroviral therapy. *Chest* 2001; 120: 1888–1893.