RESEARCH ARTICLE



Open Access

A meta-analysis of the association between gestational diabetes mellitus and chronic hepatitis B infection during pregnancy

Dechuan Kong^{1,2}, Haiyan Liu³, Shan Wei^{1,2}, Yan Wang⁴, Anqun Hu³, Wenhui Han⁴, Naiqing Zhao⁵, Yihan Lu^{1,2*} and Yingjie Zheng^{1,2,6*}

Abstract

Background: Chronic hepatitis B (CHB) infection during pregnancy is associated with insulin resistance. A meta-analytic technique was used to quantify the evidence of an association between CHB infection and the risk of gestational diabetes (GDM) among pregnant women.

Methods: We searched PubMed for studies up to September 5th 2013. Additional studies were obtained from other sources. We selected studies using a cohort-study design and reported a quantitative association between CHB infection during pregnancy and risk of GDM. A total of 280 articles were identified, of which fourteen publications involving 439,514 subjects met the inclusion criteria. A sequential algorithm was used to reduce between-study heterogeneity, and further meta-analysis was conducted using a random-effects model.

Results: Ten out of the fourteen studies were highly homogeneous, indicating an association of 1.11 [the adjusted odds ratio, 95% confidence interval 0.96 - 1.28] between CHB infection during pregnancy and the risk of developing GDM. The heterogeneity of the additional four studies may be due to selection bias or possible aetiological differences for special subsets of pregnant women.

Conclusions: These results indicate that CHB infection during pregnancy is not associated with an increased risk of developing GDM among pregnant women except those from Iran.

Keywords: Chronic hepatitis B infection, Gestational diabetes mellitus, Pregnant women, Meta-analysis

Background

The hepatitis B virus (HBV) accounts for significant morbidity and mortality worldwide [1]. An estimated one-third of the worldwide population has been exposed to HBV, and 400 million people are chronic carriers [1]. HBV can be transmitted vertically, sexually, and through other routes, and pregnant women play important roles in each of those transmission routes. Chronic hepatitis B (CHB) infection during pregnancy often results in hepatic flare [2] and possibly other adverse outcomes [3-17], including gestational diabetes mellitus (GDM) [3-8,10-13,15-17], although conflicting evidence exists on this last point.

GDM is defined as glucose intolerance with an onset or first recognition during pregnancy. Asian women, including Chinese women, have been found to have the highest incidence of GDM [18]. Women with GDM are at an increased risk for adverse perinatal and maternal outcomes including macrosomia, caesarean section, birth trauma, and diabetes later in life, although treatment significantly decreases these risks [19]. Until now, liver disease of various aetiologies has been implicated as a cause of diabetes [20], and chronic hepatitis C virus (CHC) infection has been established to increase the risk of diabetes mellitus (DM) [21].

Similarly to CHC infection, CHB infection is considered to be associated with insulin resistance (IR) [22], which implies that it may increase the risk of developing



© 2014 Kong et al.; licensee BioMed Central Ltd. This is an Open Access article distributed under the terms of the Creative Commons Attribution License (http://creativecommons.org/licenses/by/2.0), which permits unrestricted use, distribution, and reproduction in any medium, provided the original work is properly credited. The Creative Commons Public Domain Dedication waiver (http://creativecommons.org/publicdomain/zero/1.0/) applies to the data made available in this article, unless otherwise stated.

^{*} Correspondence: luyihan@fudan.edu.cn; yjzheng@shmu.edu.cn ¹Department of Epidemiology, School of Public Health, Fudan University, Shanghai 200032, China

²The Key Laboratory on Public Health Safety, Ministry of Education, Fudan University, Shanghai 200032, China

Full list of author information is available at the end of the article

DM and/or GDM. However, the association between CHB infection and the risk of DM and/or GDM remains less convincing. An increased risk was reported for DM only by Li-Ng [23], but this result was not confirmed by a recently published ten-year cohort study [24]. Several studied have reported an increased risk for GDM [4,6,7,10,11], but this result was contradicted by many others [3,5,8,9,12-17]. Due to the limited resources and time available for HBV vaccination, the prevalence of CHB infection among pregnant women remains high, especially in HBV epidemic areas such as China [25].

To address these issues, we performed a meta-analysis of cohort studies to investigate whether CHB infection during pregnancy is associated with an increased risk of GDM.

Methods

Data sources and search strategy

This meta-analysis was conducted in compliance with the Meta-Analysis of Observational Studies in Epidemiology guidelines (http://edmgr.ovid.com/ong/accounts/ moose.pdf). Two independent investigators (Kong and Liu) searched PubMed from 1966 to September 5th, 2013 using the combinations of terms "hepatitis B" or "hepatitis B surface antigen (HBsAg)" and "pregnancy outcome" or "prenatal outcome" or "perinatal outcome" or "gestational diabetes". We sifted through potentially relevant articles, firstly by titles and abstracts, and then we retrieved the full texts of articles for detailed review. Further, we scanned the reference lists of the articles that met the inclusion criteria in our analysis, and searched for those articles or citations in the Web of Knowledge, Google Scholar and Google to obtain additional studies.

Inclusion and exclusion criteria

Articles were included if they used a cohort design and reported a quantitative association between CHB infection during pregnancy and the risk of GDM among pregnant women versus a non-CHB control group. For studies that enrolled overlapping pregnant women, only more recently published studies and/or those with larger sample sizes were included.

Studies included in this analysis defined CHB infection status during pregnancy by the presence or absence of hepatitis B surface antigen (HBsAg) in blood during the first prenatal care visit, on admission to the labour ward, or before delivery. GDM diagnosis was performed according to the recommended clinical practice.

Data extraction

A form designed a priori was used to extract the information from the included studies. Two independent investigators (Han and Wei) performed the data extraction. A third investigator (Wang) examined the results, and a consensus was considered as agreement between at least two out of the three investigators. GDM was the primary outcome measure. We extracted the following data (Table 1): authors' name, journal and year of publication, country of origin, enrolment period, incidence of GDM in pregnant women who had CHB infection and those who did not, general characteristics of pregnant women, unadjusted and/or adjusted effect size and the adjusted variables if available.

Assessment of methodological quality

Two independent investigators (Kong and Hu) evaluated the quality of each study using the Newcastle-Ottawa Quality Assessment Scale (NOS) [26]. The third investigator (Lu) examined the results, and a consensus was considered as agreement between at least two out of the three investigators (Table 1). We did not consider the 2nd item of the NOS scale (Was follow-up long enough for outcomes to occur) or the 3rd item (Adequacy of follow up of cohort) because the final outcomes of all pregnant women were followed up to their delivery dates. We defined studies with NOS \geq 7 as high quality and those with NOS < 7 as low quality.

Statistical analysis

Effect measurement: odds ratio and its adjustment

The cross-study effect of CHB infection vs. non-CHB control on the risk of GDM was measured using the odds ratios (OR) with 95% confidence intervals (CIs), which were reported as the effect measurements in all of the included studies except for one [4], which reported relative risk.

The adjusted OR (OR_a) was automatically included in our analysis; the unadjusted or crude OR (OR_c) was corrected using external estimates of confounding by the method of coefficient adjustment introduced by Greenland [27]. Briefly, the confounding effect $U = OR_c/$ OR_a was calculated by an external study. The variance of U was estimated using the formula $V_u = V_a$ - V_c , where V_a and V_c are the variances of the natural logarithm of the OR_c and OR_a from the same study, respectively. Then, we used U and its variance V_u for further correction. In our analysis, the OR_c from the Lobstein study [12] and the Chinese or Thailand studies [3,5,8,9,15-17] were adjusted using the estimates of U and V_u from Reddick 2011 [13] and Lao 2007 [7], respectively.

Heterogeneity analysis and its sensitivity analysis

We used a random-effects model to pool the OR_a across studies in Stata version 10.0 (Stata Corp). Heterogeneity was first explored by a χ^2 test with a *P* value <0.10 considered statistically significant and then judged visually by a forest plot, funnel plot and

	Author, publication year, design (matched variables), study site, country, PW (no, HBsAg +%) , enrolled period (and NOS)	Inclusion/exclusion	ldentification of HBsAg/GDM (data retrieval)	Baseline comparison between HBsAg + and HBsAg- PW		Effect estimation (95% CI)/adjustment				
				Similarity	Dissimilarity	variables				
1.	Wong SF, 1999	PW delivered after 24 GW or babies	ELISA/Australian	Mean age, parity,	NA	$OR_c = 1.05 (0.69, 1.61)$				
	RCS, with all HBsAg- as controls	with BW \geq 500 g/AHP, non-SP, acute pelvic inflammatory disease, STI,	criteria (computer	history of abortion		$OR_a = 1.00 (0.56, 1.76)^{*1}/NA$				
	Princess Margaret Hospital	smoker or illicit drug users, and DM	database)							
	Hongkong, China									
	SP (7105, 11.6%)									
	Jul.1,1996-Aug.31,1998 (6)									
2.	Lao TT, 2003		ELISA/WHO	Weight, height, BMI,	The HBsAg + PW were	RR _c = 2.97 (2.00, 4.42)				
	RCS, with a sample as controls	Chinese PW, recruited at 28-30 GW, haemoglobin concentration ≥10 g/dl and mean cell volume ≥ 80 fL at the initial visit at or before 14 GW/antenatal visit after 14 GW, anemia or hemoglobinopathy, GDM diagnosed before 28 GW, non-SP	criteria (medical record)	parity, socioeconomic status	significantly older, with more OGTTs	OR _c = 3.94 (2.27, 6.84)				
	Queen Mary Hospital or others		100010)	Status	performed, with	$RR_{a} = 3.51$				
	Hongkong, China				higher iron status, with higher prevalence of	(1.83, 6.73)/Age, BMI, socioeconomic status,				
	SP (767, NA)				past obstetric history,	parity and presence of				
	Over four months (5)				family or medical history and had an advanced age (≥35 years)	significant obstetrics, family and past history.				
3.	To WWK, 2003	PW delivered after 24 GW/AHP(2);	ELISA/Australian criteria (computer	Age, GW at delivery, BMI, parity, incidence of non-SP or STIs: no	A higher prop. of HBsAg + PW from mainland China	OR _c = 0.81 (0.59, 1.12)				
	RCS, with all HBsAg- as controls	incomplete or contradicting data(152)				OR _a = 0.77 (0.47, 1.26) ^{*1} /NA				
	United Christian Hospital		database)	clinical manifestations						
	Hongkong, China			of liver disorders or hepatitis.						
	AP (13946, 9.72%)									
	Jan. 1997-Dec. 2000 (6)									
4.	Tse KY, 2005	NA/incomplete data	ELISA/WHO	BMI, height, weight and	Among the HBsAg +	OR _c = 1.89 (1.14, 3.13)				
	RCS, matched for age and parity		record) history of stilloirth, IVF those with GD/M was pregnancy, haemoglobin significant less than level at booking, past those without GDM.	· ·	,	,			, , , ,	OR _a = 2.04 (1.21, 3.44)/Age,
	Queen Mary Hospital (section mainly for high-risk paturients)			weight and parity						
	Hongkong, China			medical history						
	SP (3348, 7.56%)				Among the HBsAg-					
	Jan. 2000-2002 (7)				PW, the weight gain in those with GDM was non-significant less than those without GDM.					
	Lao TT, 2007	SP, 99% of those PW delivered at or after	ELISA/ WHO	Age, height, parity and	The HBsAg + PW had	OR _c = 1.31(1.08, 1.57)				
	RCS, with all HBsAg- as controls Queen Mary Hospital	24 GW/incomplete data (147)	criteria ^{*4} (computer	history of DM	lower weight and BMI, with lower prop. of overweight and	OR _a = 1.24 (1.01, 1.51)/ parity, age, BMI, presence				

Table 1 General characteristics and quality scores of the 14 studies included in this meta-analysis

	Hongkong, China		database, ICD		smokers, and with	of iron deficiency anaemia,
	SP (14464, 8.3%)		coding)		higher prop. of Asian origin, married,	and smoking.
	1998-2001 (8)				unemployed and history of induced abortion.	
6.	Lert-amornpong S,2007	Healthy PW Age 20-39 years old/chronic ill-	ELISA/NDDG	Age, weight at booking,	NA	OR _c = 3.04 (0.60, 15.28)
	RCS, matched for age and date of delivery Phramongkutklao College of Medicine Bangkok,Thailand	ness, non-SP, HIV+, smoker, alcohol drinker	(medical record)	weight gain, hematocrit at booking, history of contraception, parity and past health.		OR _a = 2.89 (0.55, 15.17) ^{*1} /NA
	SP (8515, 1.93%)					
	Jan.1, 2003-Dec.31,2005 (5)					
7.	Thungsuk R, 2008	Healthy PW	ELISA/ADA	Age, hematocrit at	NA	OR _c = 1.39 (0.37, 5.28)
	RCS, matched for age, parity and year of delivery	Age 20-39 years old/chronic illness [,] non-SP, HIV+, smoker, alcohol drinker	(medical record)	booking, parity and past health		OR _a = 1.32 (0.33, 5.29) ^{*1} /N
	Sawanpracharak Hospital					
	Nakhonsawan, Thailand					
	AP (2548, 1.3%)					
	Jan. 2005-Dec, 2007 (5)					
8.	Saleh-Gargari S, 2009	SP/AHP		Age, parity, BMI,	NA	OR _c = 4.13 (1.96, 8.70)
	RCS, matched for age, parity, and BMI		(medical record)	hemoglobin level at admission, past health		OR _a = 3.62 (1.60, 7.90)/NA
	the labor ward in Mahdieh and Vali Asr Tertiary Care Hospital			history		
	Tehran, Iran					
	SP (NA, NA)					
	Mar. 2001-Dec. 2008 (6)					
9.	Aghamohammadi A, 2011	SP/	ELISA/ADA	5.000	NA	OR _c = 2.34 (1.32, 4.17)
	RCS, matched for age and parity, selected at random	AHP	(medical record)			OR _a = 1.53 (1.19, 1.97)/NA
	the labor ward in Imam Khomeyni					
	Sari, Iran					
	SP (2953, 5.07%)					
	Jan.,2005-Dec.,2008 (6)					
10.	Lobstein S, 2011	SP (8193)/non-SP (427); HBsAg not	ELISA/IADPSG (computer database)	BMI, age, history of stillbirths, ectopic pregnancies, IVF	The HBsAg + PW had lower weight and height, higher prop. of	OR _c = 2.82 (0.17, 46.68)
	RCS, with all HBsAg- as controls	available (887)				$OR_a = 2.20 (0.13, 37.03)^{*1}/N_a$
	Gynecological University Hospital		pregnancies		Asian origin, married, unemployed, history of	

		<u> </u>				
	Leipizig, Germany				induced abortion, and	
	AP (9507, 0.48%)				lower prop. of primipara	
	Jan 1, 2001-Dec. 31,2006 (6)					
11.	Reddick KL, 2011	NA/DM, HCV	ELISA/ADA	NA	The HBsAg + PW were younger, with more black and Asian, and higher prop. of public- assisted insurance, any substance use, any STI and medical complications	OR _c = 1.78 (1.27, 2.50)
	RCS, with all HBsAg- as controls					OR _a = 1.39 (0.88, 2.12)/age,
	1054 hospitals					race, insurance status, substance use, STI and
	37 states, USA					medical complications
	AP (297664, 0.27%)					
	1995–2005 (8)					
12.	Lu YP, 2012	SP/pre-existing diabetes, impaired glucose	(medical record)	Age, height, BMI before pregnancy, parity, times of pregnancy, GW	NA	OR _c = 0.90 (0.48, 1.67)
	RCS, with a random sample of all HBsAg- as controls	tolerance, hypertension, etc; syphilis, HIV; co-infected or super-infected with HCV, HDV, HAV, HEV and other infections, smokers drug				$OR_a = 0.85 (0.41, 1.77)^{*1}/NA$
	First Affiliated Hospital of Jinan University	users, alcohol drinkers and prescription users.				
	Guangzhou,,China					
	SP (NA, NA)					
	May 2009-Jul. 2011 (6)					
13.	Lao TT, 2013	PW delivered at or after 24 GW/NA	ELISA/Australian criterion (computer database, ICD coding)	Height and medical history	The HBsAg + PM were insignificantly younger, and with higher prop. of overweight, BMI and multiple parity	$OR_c = 0.96 (0.88, 1.04)$
	RCS, with all HBsAg- as controls					OR _a = 0.91 (0.62, 1.34) ^{*1} /NA
	Princess of Wales Hospital					
	Hongkong, China					
	SP (86537, 10.0%)					
	Jan. 1995-Dec. 2009 (5)					
14.	Mak SL, 2013	PW delivered after 24 GW	ELISA/Australian Maternal conc criterion past medical l (computer	Maternal condition and	Parity was higher in HBsAg + PW	OR _c = 0.97 (0.74, 1.28)
	RCS, with all HBsAg- as controls			past medical health		OR _a = 0.92 (0.58, 1.48) ^{*1} /NA
	Queen Elizabeth Hospital		database)			
	Hongkong, China					
	AP (9526, 7.85%)					
	Oct. 1 st , 2010- Dec. 31 st , 2011 (6)					

Table 1 General characteristics and quality scores of the 14 studies included in this meta-analysis (Continued)

Notes.

PW: pregnant women; NOS: Newcastle-Ottawa Quality Assessment Scale; no: number; HBsAg: hepatitis B virus surface antigen; GDM: gestational diabetes mellitus; CI: confidence interval; RCS: retrospective cohort study; SP: single pregnancy; GW: gestational weeks; BW: birth weight; AHP: acute hepatitis during pregnancy; STI: sexually transmitted infection; DM: diabetes mellitus; ELISA: Enzyme-linked immunosorbent assay; NA: not available; OR_c: crude odds ratio; OR_a: adjusted odds ratio; WHO: World Health Organization; BMI: body mass index; OGTT: oral glucose tolerance test; RR_c: crude risk ratio; RR_a: adjusted risk ratio; Hb: haemoglobin; IVF: In vitro fertilization; prop: proportion; HIV: human immunodeficiency virus; NDDG: National Diabetes Data Group; ADA: American Diabetes Association; IADPSG: International Association of Diabetes in Pregnancy Study Group; HCV: hepatitis C virus; HDV: hepatitis A virus; HEV: hepatitis E virus; ICD: International Classification of Diseases.

^{*1}OR_a was calculated using external estimates of confounding by the method of coefficient adjustment.

Galbraith plot. The extent of heterogeneity was measured by Higgins' I^2 . We also explored the influence of heterogeneity on the pooled OR_a across studies using a sensitivity analysis introduced by Patsopoulos [28]. Briefly, for a meta-analysis of n studies, we perform n new meta-analyses where one study is excluded from the calculation each time. The study that leads to the largest decrease in I^2 upon exclusion is dropped, and a new set of n-1 studies is created. This process is continued until the I^2 is decreased to the lowest possible value.

For the heterogeneous studies that were excluded from further analysis, we explored the possible reasons for the heterogeneity using a causal diagram.

The combined effect estimate

For the homogenous studies, the Dersimonian and Laird random-effects model was used to pool the OR_a across studies in Stata version 10.0 (Stata Corp). Sub-group analysis and meta-regression were carried out to examine the effect in relation to design, type of epidemic area, article quality and GDM diagnostic criteria. We used the interaction test to estimate the difference between two sub-groups [29]. Publication bias was assessed by a visual inspection of a funnel plot and by the Egger's and Begger's test [30], and a nonparametric trim and fill method was applied if possible [31]. The predictive intervals were calculated using a t-distribution with k-2 degrees of freedom, where k represents the number of studies [32].

Results

Literature search

The literature search retrieved 280 papers, 29 of which were identified as potentially relevant to the current analysis. Further backwards or citation searches produced six additional papers. Only fourteen papers [3-13,15-17] representing fourteen independent studies were included in our analysis. The reasons for exclusion of the other studies are listed in Additional file 1: Figure S1.

General characteristics about the studies included in meta analysis

The fourteen studies included in the present analysis were published between 1999 and 2013 (Table 1). Two studies each were conducted in Thailand [8,9] and Iran [10,11], one in Germany [12], the United States [13], and mainland China [15], and the other seven in Hong Kong, China [3-7,16,17]. All fourteen were hospital-based retrospective cohort studies.

The CHB infection status was determined by the presence or absence of HBsAg during pregnancy, and the diagnosis of GDM was determined through routine clinical practices. This information was retrieved directly from medical records or indirectly from medical records based on a computerised database through the International Classification of Diseases codes.

Heterogeneity analysis and its sensitivity analysis

The high heterogeneity of the OR_a across the fourteen studies was demonstrated by visual observation of the forest plot, funnel plot, and Galbraith plot and further verified by the Higgins' I² value of 58.9% ($\chi^2 = 31.6$, df = 13, p = 0.003).

 I^2 was reduced by removing one study at a time using a random-effects model based sequential algorithm [28]. As seen from Figure 1a-d, removing one study each time led to a gradual decrease in the Tau-squared value with decreasing I^2 , and the 95% CIs of the pooled OR_a across studies became narrower, with the means, lower and upper 95% CIs ranging from 1.00 - 1.40, 0.82 - 1.13, and 1.21 - 1.78, respectively. Actually, 38% of the 95% lower CIs were below 1.0 during this process.

After four studies were removed (Lao 2003 [4], Saleh-Gargari 2009 [10], Tse 2003 [6] and Aghamohammadi 2011 [11]), the remaining ten studies were highly homogeneous, with a Higgins' I² value of 0.0% (χ^2 = 8.06, df = 9, *p* = 0.53, Figure 2) and a Tau-squared value of 0.0.

The combined effect estimate

The ten highly homogeneous studies involved 99.4% (436,991/439,514) of the subjects among the fourteen studies, and together reported a GDM prevalence of 6.30% (884/14,028) among pregnant women with CHB infections and 3.63% (15,352/422,963) among uninfected pregnant women. The association between CHB infection during pregnancy and the risk of developing GDM was 1.11 [the adjusted odds ratio (OR_a), 95% CIs: 0.96 - 1.28, 95% predictive intervals 0.94 - 1.31] (Figure 2). These findings suggest that CHB infection during pregnancy does not increase the risk of GDM, in agreement with all of the individual studies except for one [7], which suggests that CHB infection during pregnancy is associated with a higher risk of GDM.

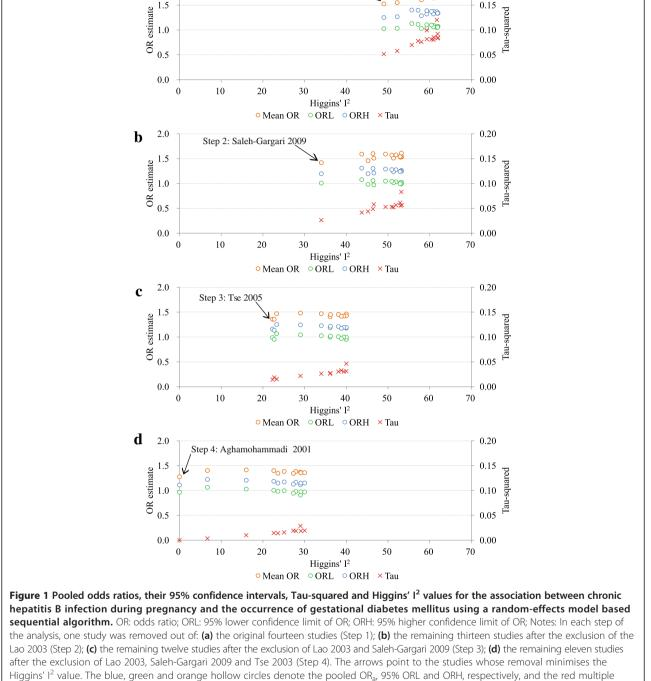
Subgroup and meta-regression analysis showed that the pooled OR_a across studies could not be modified by the following characteristics: quality of papers (high vs. low), designs (all non-CHB pregnant women as controls vs. an unmatched or matched sample of non-CHB pregnant women as controls), epidemic levels (high, middle vs. low), and GDM diagnostic criteria.

Visual inspection of the funnel plots of the OR_a from the ten studies demonstrated a possible publication bias. After trim and fill methods were performed, the pooled OR_a was 1.10 (95% CIs: 0.96 - 1.26; 95% predictive intervals: 0.94 - 1.30) (Figure 3).

signs denote the Tau-squared values.

Possible reasons for the heterogeneity of the remaining four studies

The four heterogeneous studies that were excluded from further analysis all reported a higher risk of GDM for pregnant women with CHB infection (Figure 2). The effect of their removal on the heterogeneity was depicted within a causal diagram (Figure 4). The first and third excluded studies, Lao 2003 [4] and Tse 2003 [6], respectively, had both recruited a special subset of pregnant women from the population in Hong Kong, China. For the former study, CHB infected pregnant women were subjected to more rigorous oral glucose tolerance testing



Step 1: Lao 2003

2.0 a

0.20

၀၀ ၉၇၉

Author	Publication year	Area Country		OB (0577 CI)	No of GDM / No of Total		Watala
		Area, Country Hongkong, China		OR (95% CI)	CHB	non-CHB	Weight%
Wong SF	1999	Hongkong, China		1.00 (0.57, 1.77)	25/824	181/6281	6.04
Lao TT	2003	Hongkong, China		3.32 (1.72, 6.41)	23/70	77/697	R1
To WWK	2003	Hongkong, China		0.77 (0.47, 1.26)	42/1340	478/12452	7.95
Tse KY	2005	Hongkong, China		2.04 (1.21, 3.44)	48/253	28/253	R3
Lao TT	2007	Bangkok, Thailand	#	1.24 (1.01, 1.52)	141/1138	1227/12547	48.34
Lert-Amornpong S	2007	Nakhonsawan, Thailand		- 2.89 (0.55, 15.17)	6/164	2/162	0.71
Thungsuk R	2008	Tehran, Iran		1.32 (0.33, 5.29)	5/154	4/170	1.02
Saleh-Gargari S	2009	Sari, Iran		3.62 (1.63, 8.04)	35/450	9/450	R2
Aghamohammadi A	2011	Leipizig, Germany		1.53 (1.19, 1.97)	35/150	23/200	R4
Lobstein S	2011	37 states, USA		2.20 (0.13, 37.02)	0/39	36/8154	0.25
Reddick KL	2011	Guangzhou, China	⋕	1.39 (0.90, 2.16)	35/797	7464/296218	10.11
Lu YP	2012	Hongkong, China		0.85 (0.41, 1.77)	18/188	28/265	3.67
Lao TT	2013	Hongkong, China		0.91 (0.62, 1.34)	553/8636	5222/77936	13.01
Mak SL	2013			0.92 (0.58, 1.48)	59/748	710/8778	8.92
Overall (I–squared with predic	= 0.0%, p = 0 tive intervals	.528)		1.11 (0.96, 1.28) (0.94, 1.31)	1025/14951	15489/424563	100.00
NOTE: Weights are	from random	effects analysis					
		.1	$\begin{array}{c ccccccccccccccccccccccccccccccccccc$	20			
		favoring Control	favoring CHB				

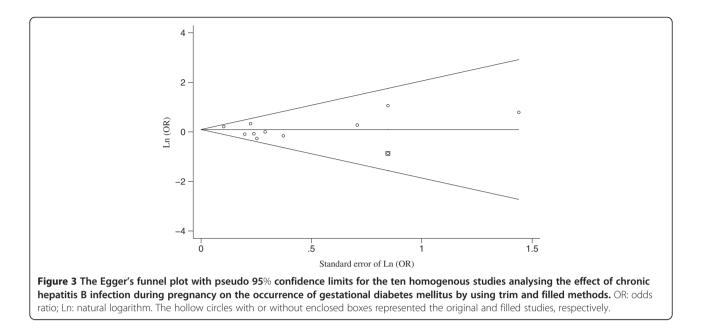
denote the ten studies used for this analysis; the hollow boxes with the same size denote the four studies that were excluded from the analysis. R1, R2, R3 and R4 denote the studies in the order of their removal during the process for the reduction of Higgins' I².

(OGTT), and exhibited a higher serum ferritin concentration which was considered to be both an outcome of the CHB infection and a risk factor of GDM [33]. The pregnant women in the latter study had multiple risk factors, with some suffering from significant medical diseases requiring active treatment, including pre-existing diabetes mellitus. Both CHB infection during pregnancy and GDM may lead to a high-risk status among pregnant women, which would affect their recruitment into the study. Thus, both studies may have enrolled more CHB infection-related GDM [34], a selection bias resulting in the overestimation of the association between CHB infection and GDM. The second and fourth excluded studies, Saleh-Gargari 2009 [10] and Aghamohammadi 2009 [11], respectively, were both conducted in Iran with similar designs. As we know, the prevalence of both CHB infection and GDM differs among ethnic groups [18], making it possible that the CHB infection-GDM association may exist in pregnant Iranian women but not the others. These issues should be addressed further in future studies.

Discussion

Our results suggest that CHB infection during pregnancy does not represent a significant general risk for the development of GDM as compared to non-CHB infected controls.

The high initial between-study heterogeneity in this meta-analysis prevented us from drawing strong conclusions. To overcome this problem, we firstly used a sequential algorithm based sensitivity analysis of betweenstudy heterogeneity [28], which differentiated those homogenous studies from the other heterogeneous ones. This strategy was helpful in identifying and sequentially excluding the heterogeneous studies, i.e., at least those with outliers, which made the analysis based on the random-effects model more reasonable [32]. Although the acceptable level of heterogeneity remains unknown [35], we were conservative and chose the lowest Higgins' I² as our standard for this differentiation. As a result, this strategy resulted in a parallel decrease in both Higgins' I² and Tau-squared, with values approaching 0.0% and 0.0, respectively.

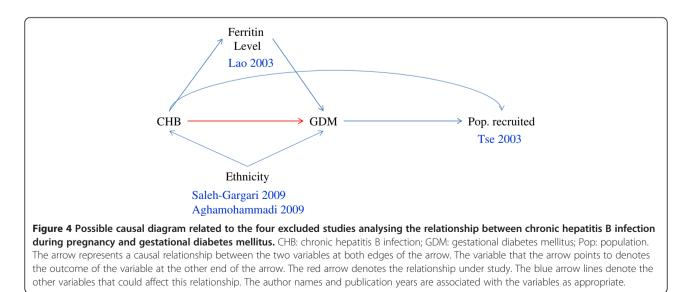


Finally, we differentiated ten homogenous studies from the remaining four heterogeneous ones.

Those ten homogeneous studies reported GDM prevalences of 6.30% and 3.63% among pregnant women with and without CHB infection, respectively. The risk of GDM for CHB-infected pregnant women was comparable to the risk for uninfected women ($OR_a = 1.11$, 95% CI: 0.96-1.28). These findings suggest that CHB infection during pregnancy is not associated with an additional risk of GDM.

Two of the heterogeneous studies, Lao 2003 [4] and Tse 2003 [6], provided further support. The study of Lao 2003 [4] enrolled pregnant women with higher levels of ferritin, which independently predicts the severity or advanced fibrosis of non-alcoholic fatty liver disease [36]. The study of Tse 2003 [6] enrolled high-risk pregnant women. Thus, both of these studies may have enrolled women with more progressive stages of CHB infection, which would have resulted in the overestimation of the association between CHB infection and GDM.

It remains unclear why only Iranian pregnant women with CHB infection appear to have an increased risk of GDM. Both Iranian studies, Saleh-Gargari 2009 [10] and Aghamohammadi 2011 [11], were conducted on Iranian pregnant women with similar designs [10,11] but reported a significantly higher association between CHB infection and GDM than the other studies analysed here. Since the occurrence of both CHB infection and GDM differs



among ethnic groups [18], there may be an ethnic difference in the association between CHB infection and GDM.

GDM is characterised by pancreatic β -cell dysfunction that results in insulin resistance (IR). IR has been shown to be associated with both CHC and CHB infection [22], but CHC related IR was mainly due to steatosis development [37] or fibrosis progression [38], which seems to be insignificant for CHB infection as most pregnant women with CHB infections are asymptomatic or experiencing mild hepatic injury [39].

Routine screening for GDM is recommended near the beginning of the third trimester, and the identification of GDM will depend on the diagnostic criteria and guidelines. For economic, psychological and other reasons, GDM screening is conducted using a risk factor-based selective screening approach in most countries rather than universal screening. These differences in strategies did not seem to affect the non-significant association between CHB infection and the risk of GDM [12-14,16,17], which was further supported by our sub-group and meta-regression analysis. Only one out of the ten homogenous studies reported a positive association between CHB infection and the risk of GDM [7]. This difference can be explained by the fact that the replacement of the Australian standard for GDM diagnosis with the WHO standard would have resulted in the inclusion of individuals with impaired glucose tolerance into the GDM group. Routinely, pregnant women will receive the same screening and are subjected to the same diagnostic criteria in the same study regardless of CHB infection status, so issues of this type seem to play insignificant roles in most of the studies [3,5,8,9,13,14,16,17]. Future studies should use a universal screening strategy together with the new diagnostic criteria established for GDM.

Conclusions

Our findings imply that GDM is not attributable to CHB infection during pregnancy. Thus, any extra GDM screening for this population is not necessary, which is a commonly accepted practice throughout the world except in Hong Kong, China. This extra screening will likely result in a greater economic burden and additional psychological concerns such as fear or guilt, especially in epidemic areas, like China. Probably, advanced clinical stages of liver diseases of varied aetiologies may be more important in the development of GDM, and the significantly high association between CHB infection and GDM in Iranian pregnant women is worth further study.

Additional file

Additional file 1: Figure S1. Flow chart describing the paper retrieval and analysis strategies for this meta-analysis. GDM: gestational diabetes mellitus; CHB: chronic hepatitis B infection.

Competing interests

The authors declare that they have no competing interests.

Authors' contributions

YZ and YL conceived and coordinated the study and drafted the manuscript. DK and HL participated in the study design, reference search and data analysis. WH and SW participated in the study design and data extraction. DK and AH participated in the quality rating and data analysis. YW and YL participated in the quality rating and the data extraction and analysis. NZ supervised the statistical analysis. All authors read and approved the final manuscript.

Acknowledgements

This work was supported by National Natural Science Foundation General Program (81373065), Innovation Program of Shanghai Municipal Education Commission (14ZZ015) and the Key Discipline Construction of Public Health of Shanghai (12GWZX0101).

Author details

¹Department of Epidemiology, School of Public Health, Fudan University, Shanghai 200032, China. ²The Key Laboratory on Public Health Safety, Ministry of Education, Fudan University, Shanghai 200032, China. ³Department of Clinical Laboratory, Anqing City Hospital, Anqing 246003, Anhui Province, China. ⁴Department of Gynaecology and Obstetrics, Anqing City Hospital, Anqing 246003, Anhui Province, China. ⁵Department of Biostatistics, School of Public Health, Fudan University, Shanghai 200032, China. ⁶Department of Sanitary Microbiology, School of Public Health, Fudan University, Shanghai 200032, China.

Received: 25 October 2013 Accepted: 4 March 2014 Published: 11 March 2014

References

- Lavanchy D: Hepatitis B virus epidemiology, disease burden, treatment, and current and emerging prevention and control measures. J Viral Hepat 2004, 11(2):97–107.
- Tan HH, Lui HF, Chow WC: Chronic hepatitis B virus (HBV) infection in pregnancy. *Hepato int* 2008, 2(3):370–375.
- 3. Wong S, Chan LY, Yu V, Ho L: Hepatitis B carrier and perinatal outcome in singleton pregnancy. *Am J Perinatol* 1999, **16**(9):485–488.
- Lao TT, Tse KY, Chan LY, Tam KF, Ho LF: HBsAg carrier status and the association between gestational diabetes with increased serum ferritin concentration in Chinese women. *Diabetes Care* 2003, 26(11):3011–3016.
- To WW, Cheung W, Mok KM: Hepatitis B surface antigen carrier status and its correlation to gestational hypertension. *Aust N Z J Obstet Gynaecol* 2003, 43(2):119–122.
- Tse KY, Ho LF, Lao TT: The impact of maternal HBsAg carrier status on pregnancy outcomes: a case-control study. J Hepatol 2005, 43(5):771–775.
- Lao TT, Chan BC, Leung WC, Ho LF, Tse KY: Maternal hepatitis B infection and gestational diabetes mellitus. J Hepatol 2007, 47(1):46–50.
- Lert-amornpong S, Caengow S, Chutaputti A: The association of pregnancy outcomes and HBsAg positive. Thai J Gastroenterol 2007, 8(3):115–118.
- Thungsuk R: Maternal hepatitis B infection and pregnancy outcomes. J Prapokklao Hosp Clin Med Educat 2008, 25(3):246–254.
- Saleh-Gargari S, Hantoushzadeh S, Zendehdel N, Jamal A, Aghdam H: The association of maternal HBsAg carrier status and perinatal outcome. *Hepat Mon* 2009, 9(3):180–184.
- 11. Aghamohammadi A, Nooritajer M: Maternal hbsag carrier and pregnancy outcome. Aust J Basic & Appl Sci 2011, 5(3):607–610.
- Lobstein S, Faber R, Tillmann HL: Prevalence of hepatitis B among pregnant women and its impact on pregnancy and newborn complications at a tertiary hospital in the eastern part of Germany. *Digestion* 2011, 83(1–2):76–82.
- Reddick KL, Jhaveri R, Gandhi M, James AH, Swamy GK: Pregnancy outcomes associated with viral hepatitis. J Viral Hepat 2011, 18(7):e394–398.
- 14. Lao TT, Sahota DS, Suen SS, Law LW, Leung TY: Maternal HBsAg status and infant size–a Faustian bargain? *J Viral Hepat* 2012, **19**(7):519–524.
- 15. Lu YP, Chen YP, Xiao XM, Liang XJ, Li J, Huang SM, Chen X, Hocher Berthold HB: [Impact of maternal hepatitis B surface antigen carrier status on preterm

delivery in southern China]. Nan Fang Yi Ke Da Xue Xue Bao 2012, 32(9):1369–1372.

- Lao TT, Sahota DS, Cheng YK, Law LW, Leung TY: Maternal hepatitis B surface antigen status and incidence of pre-eclampsia. J Viral Hepat 2013, 20(5):343–349.
- 17. Mak SL, Leung KY: Hepatitis B carriers in Hong Kong: prevalence and pregnancy outomes. *HKJGOM* 2013, **13**(1):67–73.
- Yue DK, Molyneaux LM, Ross GP, Constantino MI, Child AG, Turtle JR: Why does ethnicity affect prevalence of gestational diabetes? The underwater volcano theory. *Diabet Med* 1996, 13(8):748–752.
- Crowther CA, Hiller JE, Moss JR, McPhee AJ, Jeffries WS, Robinson JS: Effect of treatment of gestational diabetes mellitus on pregnancy outcomes. N Engl J Med 2005, 352(24):2477–2486.
- Picardi A, D'Avola D, Gentilucci UV, Galati G, Fiori E, Spataro S, Afeltra A: Diabetes in chronic liver disease: from old concepts to new evidence. Diabetes Metab Res Rev 2006, 22(4):274–283.
- 21. White DL, Ratziu V, El-Serag HB: Hepatitis C infection and risk of diabetes: a systematic review and meta-analysis. J Hepatol 2008, 49(5):831–844.
- Lee JG, Lee S, Kim YJ, Cho BM, Park JS, Kim HH, Cheong J, Jeong DW, Lee YH, Cho YH, Bae MJ, Choi EJ: Association of chronic viral hepatitis B with insulin resistance. World J Gastroenterol 2012, 18(42):6120–6126.
- Li-Ng M, Tropp S, Danoff A, Bini EJ: Association between chronic hepatitis B virus infection and diabetes among Asian Americans and Pacific Islanders. *Dig Liver Dis* 2007, 39(6):549–556.
- Huang ZS, Huang TS, Wu TH, Chen MF, Hsu CS, Kao JH: Asymptomatic chronic hepatitis B virus infection does not increase the risk of diabetes mellitus: a ten-year observation. J Gastroenterol Hepatol 2010, 25(8):1420–1425.
- Zheng Y, Lu Y, Ye Q, Xia Y, Zhou Y, Yao Q, Wei S: Should chronic hepatitis B mothers breastfeed? A meta analysis. *BMC public health* 2011, 11:502.
- Wells G, Shea BO, Connell D: The Newcastle-Ottawa Scale (Nos) For Assessing The Quality Of Nonrandomized Studies In Meta-Analysis. 2010. http://www.ohri.ca/programs/clinical_epidemiology/oxford_web.ppt.
- 27. Greenland S: Quantitative methods in the review of epidemiologic literature. *Epidemiol Rev* 1987, **9**:1–30.
- Patsopoulos NA, Evangelou E, Ioannidis JP: Sensitivity of between-study heterogeneity in meta-analysis: proposed metrics and empirical evaluation. Int J Epidemiol 2008, 37(5):1148–1157.
- 29. Altman DG, Bland JM: Interaction revisited: the difference between two estimates. *BMJ* 2003, **326**(7382):219.
- Begg CB, Mazumdar M: Operating characteristics of a rank correlation test for publication bias. *Biometrics* 1994, 50(4):1088–1101.
- Duval S, Tweedie R: A nonparametric "trim and fill" method of accounting for publication bias in meta-analysis. J Am Stat Assoc 2000, 95(449):89–98.
- 32. Higgins JP, Thompson SG, Spiegelhalter DJ: A re-evaluation of randomeffects meta-analysis. J R Stat Soc 2009, 172(1):137–159.
- Lao TT, Tam KF: Maternal serum ferritin and gestational impaired glucose tolerance. Diabetes Care 1997, 20(9):1368–1369.
- Hernan MA, Hernandez-Diaz S, Robins JM: A structural approach to selection bias. *Epidemiology* 2004, 15(5):615–625.
- Higgins JP: Commentary: heterogeneity in meta-analysis should be expected and appropriately quantified. Int J Epidemiol 2008, 37(5):1158–1160.
- Kowdley KV, Belt P, Wilson LA, Yeh MM, Neuschwander-Tetri BA, Chalasani N, Sanyal AJ, Nelson JE: Serum ferritin is an independent predictor of histologic severity and advanced fibrosis in patients with nonalcoholic fatty liver disease. *Hepatol (Baltimore, Md)* 2012, 55(1):77–85.
- Adinolfi LE, Gambardella M, Andreana A, Tripodi MF, Utili R, Ruggiero G: Steatosis accelerates the progression of liver damage of chronic hepatitis C patients and correlates with specific HCV genotype and visceral obesity. *Hepatol (Baltimore, Md)* 2001, 33(6):1358–1364.

- Page 11 of 11
- Hui JM, Sud A, Farrell GC, Bandara P, Byth K, Kench JG, McCaughan GW, George J: Insulin resistance is associated with chronic hepatitis C virus infection and fibrosis progression [corrected]. *Gastroenterology* 2003, 125(6):1695–1704.
- Papatheodoridis GV, Chrysanthos N, Savvas S, Sevastianos V, Kafiri G, Petraki K, Manesis EK: Diabetes mellitus in chronic hepatitis B and C: prevalence and potential association with the extent of liver fibrosis. *J Viral Hepat* 2006, 13(5):303–310.

doi:10.1186/1756-0500-7-139

Cite this article as: Kong *et al.*: A meta-analysis of the association between gestational diabetes mellitus and chronic hepatitis B infection during pregnancy. *BMC Research Notes* 2014 **7**:139.

Submit your next manuscript to BioMed Central and take full advantage of:

- Convenient online submission
- Thorough peer review
- No space constraints or color figure charges
- Immediate publication on acceptance
- Inclusion in PubMed, CAS, Scopus and Google Scholar
- Research which is freely available for redistribution

) BioMed Central

Submit your manuscript at www.biomedcentral.com/submit