Check for updates

OPEN ACCESS

EDITED BY Bhaskar R. Sathe, Dr. Babasaheb Ambedkar Marathwada University, India

REVIEWED BY Jiu-Ju Feng, Zhejiang Normal University, China Xinlong Tian, Hainan University, China

*CORRESPONDENCE Jirong Bai, baijr@cit.edu.cn

SPECIALTY SECTION This article was submitted to Electrochemistry, a section of the journal Frontiers in Chemistry

RECEIVED 15 June 2022 ACCEPTED 18 July 2022 PUBLISHED 25 August 2022

CITATION

Deng Y, Pang J, Ge W, Zhang M, Zhang W, Zhang W, Xiang M, Zhou Q and Bai J (2022), Constructing atomically-dispersed Mn on ZIF-derived nitrogen-doped carbon for boosting oxygen reduction. *Front. Chem.* 10:969905. doi: 10.3389/fchem.2022.969905

COPYRIGHT

© 2022 Deng, Pang, Ge, Zhang, Zhang, Zhang, Xiang, Zhou and Bai. This is an open-access article distributed under the terms of the Creative Commons Attribution License (CC BY). The use, distribution or reproduction in other forums is permitted, provided the original author(s) and the copyright owner(s) are credited and that the original publication in this journal is cited, in accordance with accepted academic practice. No use, distribution or reproduction is permitted which does not comply with these terms.

Constructing atomically-dispersed Mn on ZIF-derived nitrogen-doped carbon for boosting oxygen reduction

Yaoyao Deng, Jiazheng Pang, Wenzheng Ge, Minxi Zhang, Wentao Zhang, Wei Zhang, Mei Xiang, Quanfa Zhou and Jirong Bai*

Research Center of Secondary Resources and Environment, School of Chemical Engineering and Materials, Changzhou Institute of Technology, Changzhou, China

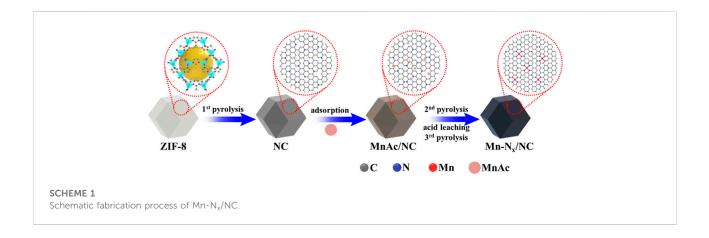
Exploring durable and highly-active non-noble-metal nanomaterials to supersede Pt-based nanomaterials is an effective way, which can reduce the cost and boost the catalytic efficiency of oxygen reduction reaction (ORR). Herein, we constructed atomically-dispersed Mn atoms on the ZIF-derived nitrogen-doped carbon frameworks (Mn-N_x/NC) by stepwise pyrolysis. The Mn-N_x/NC relative to pure nitrogen-doped carbon (NC) exhibited superior electrocatalytic activity with a higher half-wave potential ($E_{1/2} = 0.88$ V) and a modest Tafel slope (90 mV dec⁻¹) toward ORR. The enhanced ORR performance of Mn-N_x/NC may be attributed to the existence of Mn-N_x active sites, which can more easily adsorb intermediates, promoting the efficiency of ORR. This work provides a facile route to synthesize single-atom catalysts for ORR.

KEYWORDS

single atom, electrocatalyst, adsorption, active sites, oxygen reduction reaction

Introduction

The increasingly serious energy crisis has accelerated the growing trend of energy conversion devices. Particularly, proton exchange membrane fuel cells (PEMFCs) exhibit widespread application prospects on account of their high performance and no noxious gas emission, in which oxygen reduction reaction (ORR) is decisive in the overall efficiency of PEMFCs (Wan and Shui, 2022). Currently, platinum (Pt)-based materials are extensively considered as ideal ORR electrocatalysts, (Zhao et al., 2019; Ying, 2021), but their commercial applications are restricted by the shortage and high price of Pt. Therefore, exploration of cost-effective transition-metal electrocatalysts to substitute Pt-based catalysts becomes a critical research direction (Huang et al., 2019; Zhang et al., 2020a; Rao et al., 2022a; Hu et al., 2022; Li et al., 2022; Wang et al., 2022).



Recently, transition-metal single-atom catalysts (SACs) draw wide concern as ORR catalysts on account of their efficient atomic utilization and high tunability of electronic states through tailoring the coordination environment (Wang et al., 2019; Cheng et al., 2020; Shi et al., 2020; Xie et al., 2020; Zhang and Guan, 2020; Zhao et al., 2020; Zhu et al., 2020; Yang et al., 2021a; Zhang et al., 2021a; Yang et al., 2021b; Rao et al., 2022b). Among them, iron (Fe)-based SACs have been popularly studied on account of their excellent electrocatalytic performance in ORR (Li et al., 2019; Ye et al., 2019; Chen et al., 2020; Zhang et al., 2021b; Wang et al., 2021; Rao et al., 2022c; Liu et al., 2022). For example, Zhang et al. successfully constructed Fe-N-C SACs, which exhibited superior catalytic performance in ORR. This is related to the atomically dispersed FeN4 active sites and the peculiar 3D porous layered structure (Zhang et al., 2020b). However, the active sites of Fe-SACs have strong adsorption capacity for *OH, resulting in a high energy requirement for *OH desorption from the active sites, reducing the catalytic efficiency (Han et al., 2020). Therefore, the study of transition metal SACs with appropriate adsorbing effectiveness for *OH is an effective method to acquire efficient ORR catalysts. Manganese (Mn) adjacent to Fe on the periodic table has the outer layer electrons of 3d54s2. The adsorption energy of Mn-N-C for *OH is lower than that of Fe-N-C, which is consistent with the density functional theory (DFT) analyses (Xiong et al., 2019; Hu et al., 2021; Li et al., 2021; Peng et al., 2021; Zhou et al., 2022). Besides, Mn is among the richest metals on earth. Hence, Mnbased SACs with a Mn-N-C structure are worth studying as potential ORR electrocatalysts on account of abundant reserves and unique electronic structure (Shang et al., 2020a; Han et al., 2021).

Considering that the Mn element is abundant and cheap on earth, and Mn-N-C has comparatively low adsorption energy for *OH, we adopted a stepwise pyrolysis way to construct atomically-dispersed Mn atoms on the ZIF-derived nitrogendoped carbon (Mn- N_x/NC) as ORR catalysts. We utilized the aberration-corrected high-angle annular dark-field scanning transmission electron microscopy (AC-HAADF-STEM) to demonstrate that Mn is dispersed as a single atom on the nitrogen-doped carbon (NC). Owing to the sufficient atomically-dispersed Mn-N_x active sites, Mn-N_x/NC exhibits superior electrocatalytic activity and stability toward ORR in alkaline media. Noticeably, Mn-N_x/NC possesses a higher halfwave potential ($E_{1/2}$) over NC, and similar to commercial Pt/C. Moreover, Mn-N_x/NC exhibits excellent electrochemical durability with almost no loss of activity after 3000 cycles. This work supplies a general method to prepare non-noblemetal SACs for electrochemical applications.


Experimental section

Chemicals and materials

Zn(NO₃)₂·6H₂O (AR, 99%), Mn(CH₃COO)₂ (MnAc, AR), 2methylimidazole (2-MeIm, 99%), methanol (GR, 99.7%), isopropanol (AR, 99.7%), and hydrochloric acid (AR, 99.7%) were all produced from Sinopharm Chemical Reagent CO., Ltd.

Synthesis of nitrogen-doped carbon

NC with a rhombic dodecahedral structure was obtained by pyrolyzing zinc-imidazole frameworks (ZIF-8) at 900°C. Typically, 11.9 g Zn(NO₃)₂·6H₂O and 12.3 g 2-MeIm were dissolved in 150 ml methanol, respectively. Then the two solutions were blended to form ZIF-8 nanocrystals at ambient temperature (Pan et al., 2018). ZIF-8 nanocrystals were successfully prepared after 24 h stirring. The reaction solution was centrifuged, and the precipitate was washed with methanol for several times to remove the impurities. Then the obtained white precipitate was dried in a vacuum oven. The prepared ZIF-8 precursor was pyrolyzed at 900°C in N₂ condition to form the NC.



(A) SEM, (B,C) TEM, (D) HRTEM, (E) AC-HAADF-STEM images of Mn-N_x/NC. (F) EDX elemental mapping images of Mn-N_x/NC with Mn (blue), N (green), and C (red).

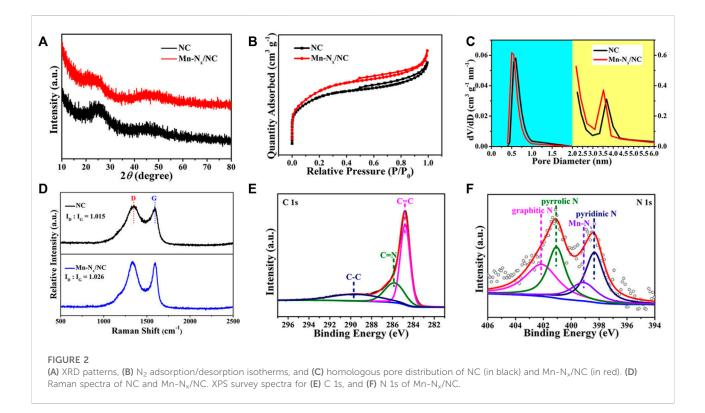
Synthesis of Mn-N_x/N

Firstly, 300 mg of NC was dispersed in 30 ml isopropanol, then 10 mg of MnAc was added to the above solution. After 2 h of ultrasonic treatment, the suspension was stirred at 40°C until the isopropyl alcohol evaporated entirely. The obtained black power (MnAc/NC) was collected and ground by an agate mortar. The MnAc/NC was annealed at 900°C for 2 h in N₂ condition. The obtained sample was pickled with 3 M HCl to remove the unstable metal materials, and then repeatedly washed with water until the supernatant became neutral. The black precipitate was dried into black power in a vacuum oven, and then annealed at 900°C for 1 h in N₂ condition to obtain the final product Mn-N_x/NC.

Results and discussion

Scheme 1 illustrates the route of preparing $Mn-N_x/NC$ by stepwise pyrolysis. Firstly, ZIF-8 precursors were synthesized (Supplementary Figure S1A), then pyrolyzed at 900°C in N_2 atmosphere to shape into stable N-doped carbon (NC) structure (Supplementary Figure S1B). NC has the united rhombic dodecahedron shape with the mean size of ~ 400 nm, which is in agreement with that of ZIF-8. Since the N atoms doped in NC could function as anchors to adsorb MnAc molecules, NC successfully adsorbed MnAc in isopropanol solution to form MnAc/NC (Huo et al., 2020; Qu et al., 2021; Zhai et al., 2022), which was then further pyrolyzed at 900°C. The obtained black power was washed by 3 M HCl solution to etch the unstable metal particles, then annealed again at 900°C for 1 h in N₂ condition to recover the crystallinity, forming Mn-N_x/NC which possesses highly-dispersed Mn-N_x active sites.

Scanning electron microscopy (SEM) image exhibits that Mn-Nx/NC possesses the similar rhombic dodecahedral structure with NC (Figure 1A). Figures 1B,C are transmission electron microscopy (TEM) images of Mn-Nx/NC with the diameter of ~ 400 nm, further clearly showing rhombic dodecahedral structure. The high-resolution TEM (HRTEM) image of Mn-N_x/NC in Figure 1D shows graphitized carbon structure in part. No obvious Mn metal particles in the above results, indicating the presence of highly dispersed Mn-N coordinated structures. Therefore, we utilize the AC-HAADF-STEM technique to explore the existence form of Mn in Mn-N_x/ NC. As shown in Figure 1E, the bright spots are Mn single atoms (partially circled in red), which are atomically dispersed in the NC. Elemental mapping was used to probe into the distributions of Mn, N and C in Mn-N_x/NC (Figure 1F). The HAADF-STEM image further uncovers that the Mn-N_x/NC has the similar rhombic dodecahedral structure with NC. The corresponding



EDX elemental mapping images exhibit that Mn, N, and C are equally dispersed in the entire structure, which facilitate the possible coordination of Mn and N components. Besides, we further quantified the C, N and Mn content of $Mn-N_x/NC$ that the Mn mass loading is about 0.81% (Supplementary Table S1).

Structure and phase state of the catalysts were investigated by XRD. The XRD patterns of NC (in black) and Mn-N $_{x}\!/NC$ (in red) showed only two wide shoulder peaks at $\sim 26^{\circ}$ and $\sim 44^{\circ}$ (Figure 2A), which are consistent with the (002) and (010) planes of graphitic carbon (Lin et al., 2019). Besides, the XRD pattern of Mn-N_x/NC showed no typical peaks of Mn or its compounds, indicating the inexistence of any Mn-based particles. To study the specific surface areas and porosity structures of samples, the N2 adsorption/desorption experiments were utilized to test NC and Mn-N_x/NC. As shown in Figure 2B, the BET specific surface areas of NC and Mn-N_x/NC are 1064.531 and 1014.221 m² g⁻¹, respectively. Compared with NC, the BET specific surface area of Mn-Nx/NC decreases owing to the adsorption of MnAc (Liu et al., 2021). The NC and Mn-N_x/NC are mainly micropores (about 0.5 nm), in which Mn-Nx/NC still keeps the abundant micropores after adsorption of MnAc (Figure 2C). Raman spectroscopy can effectively characterize the disorderly and orderly crystal structures of carbon materials. It can be seen from the Figure 2D that there are two bands at 1350 and 1590 cm⁻¹, which matched with disordered carbon (D band) and graphitic carbon (G band), respectively (He et al., 2020; Gharibi et al., 2022; Zhang et al., 2022). It can be concluded that

the relative intensity ratios of the D and G band (I_D/I_G) of NC and Mn-N_x/NC are 1.015 and 1.026, respectively, suggesting the formation of more defects in N-doped carbon after introduction of Mn, which helps enhance the electrocatalytic activity (Rao et al., 2022d; Zou et al., 2022).

Furthermore, we utilize X-ray photoelectron spectroscopy (XPS) to study the elemental composition and valence state of the Mn-N_x/NC. Figure 2E is the high-resolution C 1s spectrum of Mn-N_x/NC, which was fitted into three peaks at 284.7 eV (C=C), 285.8 eV (C=N) and 289.4 eV (C-C), respectively (Shang et al., 2020b; Gu et al., 2022). Figure 2F shows the N 1s spectrum of Mn-N_x/NC, which comprises four main peaks of graphitic N (402.1 eV), pyrrolic N (401.1 eV), pyridinic N (398.3 eV), and Mn-N_x (399.1 eV), respectively (Han et al., 2020). The above results manifest the existence of pyridinic N, which possessed lone pair electrons and exhibits stronger activity than graphitic N and pyrrolic N in NC (Qu et al., 2021; Meng et al., 2022). Besides, the Mn 2p spectrum of Mn-N_x/NC was shown in Supplementary Figure S2, which contains two peaks of Mn $2p_{3/2}$ and Mn $2p_{1/2}$. These results demonstrate that the Mn-Nx/NC has been successfully prepared and is a promising ORR electrocatalyst owing to the sufficient Mn-N_x active sites.

To prove that $Mn-N_x/NC$ has excellent electrocatalytic performance, the electrochemical properties of $Mn-N_x/NC$ were tested by a typical three-electrode system. The liner sweep voltammetry (LSV) curves of $Mn-N_x/NC$, NC and commercial Pt/C at a rotating speed of 1600 rpm are shown

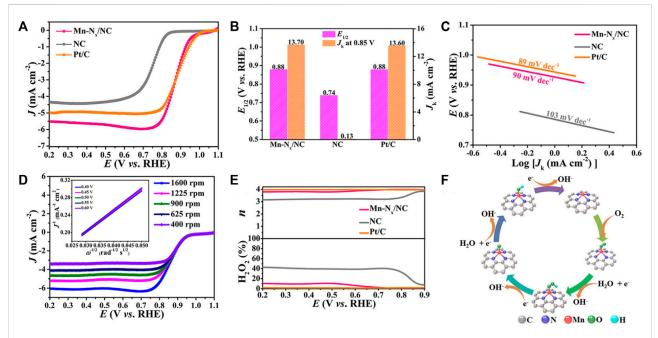
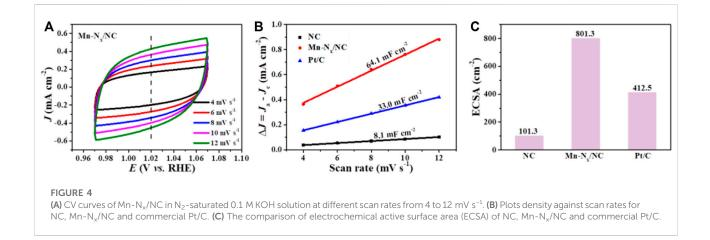


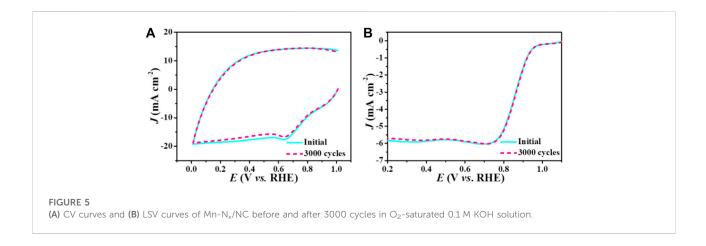
FIGURE 3

Electrocatalytic performance in ORR. (A) LSV curves, (B) $E_{1/2}$ and J_{k} , and (C) Tafel slopes of Mn-N_x/NC, NC and Pt/C. (D) The LSV curves of Mn-N_x/NC at varying rotating speeds, K-L plots in the inset. (E) *n* and H₂O₂ yield of Mn-N_x/NC and the references. (F) Proposed ORR processes on Mn-N_x/NC.



in Figure 3A, indicating that NC has poor catalytic activity before adsorption of Mn. After the adsorption of Mn, the $E_{1/2}$ of Mn-N_x/NC (0.88 V) is obviously better than that of NC (0.74 V), and was consistent with the extensively used commercial Pt/C (0.88 V) (Figure 3B). Moreover, the kinetic current density (J_k) of Mn-N_x/NC at 0.85 V is 105.4 times that of NC (13.7 vs. 0.13 mA cm⁻²), suggesting that Mn-N sites may take significant roles in the ORR than the N-C sites (Figure 3B). Mn-N_x/NC catalyst has lower cost and higher catalytic activity, implying that Mn-N_x/NC has a good application prospect in ORR electrocatalysis.

The ORR kinetics of the catalysts were explored by the Tafel plots. As shown in Figure 3C, the Tafel slope of $Mn-N_x/NC$ is 90 mV dec⁻¹, which is lower than that of NC (103 mV dec⁻¹) and verge on that of commercial Pt/C (89 mV dec⁻¹), indicating the faster electron transfer rate of $Mn-N_x/NC$ in ORR. To further probe into the ORR kinetics of $Mn-N_x/NC$, its LSV curves were tested at different rotating speeds. The limiting current density of $Mn-N_x/NC$ rises proportionally with the increment of rotating speed (Figure 3D). The Koutecky-Levich (K-L) plots of $Mn-N_x/NC$ reveal superior linearity at potentials of 0.40, 0.45, 0.50, 0.55 and 0.60 V (inset in Figure 3D). The computed electron-



transfer number (*n*) of Mn-N_x/NC between 0.4 and 0.6 V is about 3.86, which is verge on the *n* of commercial Pt/C. (Chen et al., 2022; Xili et al., 2022). Moreover, the electron-transfer mechanism of the catalysts was further researched by utilizing rotating ring disk electrode (RRDE) measurement. Notably, Mn-N_x/NC has an ignorable ring current (I_r) relative to its disk current (I_d), suggesting its H₂O₂ production was basically inhibited during the ORR (Supplementary Figure S3). According to the values of I_d and I_r , the *n* of Mn-N_x/NC was computed to be 3.80–3.98 at the potentials from 0.2 to 0.9 V, and the H₂O₂ yield was less than 10%, which are analogous to the data of commercial Pt/C (Figure 3E). The above results confirm that Mn-N_x/NC has a four-electron transfer pathway in ORR process. The proceeding four-electron ORR pathway is shown in Figure 3F, exhibiting that Mn-N_x site creats a favorable chemical environment for adsorption of reaction intermediates.

To explore why Mn-N_x/NC exhibits better activity for ORR, the electrochemical double layer capacitance ($C_{\rm dl}$) of the catalysts were investigated, which is a reasonable indicator of electrochemical active surface areas (ECSAs). The $C_{\rm dl}$ was computed by plotting cyclic voltammetry (CV) curves in a non-faradaic zone at scan rates from 4 to 12 mV s⁻¹ (Figure 4A; Supplementary Figure S4). The Mn-N_x/ NC has a larger $C_{\rm dl}$ (64.1 mF cm⁻²) than NC (8.1 mF cm⁻²) as exhibited in Figure 4B. Correspondingly, Mn-N_x/NC possesses a greater ECSA than NC (Figure 4C), indicating that Mn-N_x/NC exposes more catalytic sites at the solid-liquid interface, and benefiting the diffusing of oxygen and electrolyte onto Mn-N_x active species.

Except for the electrocatalytic activity, stability is another important criterion to assess ORR electrocatalysts. The stability of Mn-N_x/NC and commercial Pt/C were evaluated by CV cycling at a scan rate of 200 mV s⁻¹ for 3000 cycles (Figure 5A; Supplementary Figure S5A). Compared with commercial Pt/C (Supplementary Figure S5B), the $E_{1/2}$ and limiting current density of Mn-N_x/NC (Figure 5B) changed very little from the initial LSV curves after the 3000 cycles, demonstrating its superior stability during the ORR. Therefore, all of the above analyses confirm that Mn-N_x/NC exhibit superior electrocatalytic properties toward ORR.

Conclusion

Generally speaking, we successfully constructed atomicallydispersed Mn atoms on the ZIF-derived nitrogen-doped carbon by a stepwise pyrolysis strategy. The Mn-N_x/NC exhibited superior ORR performance, which might be related to the formation of Mn-Nx active sites and ZIFderived NC. Mn-Nx active sites more easily adsorb intermediates and promote ORR efficiency. ZIF-derived NC with porous structure can supply adequate accessible active sites. Besides, the NC from high temperature pyrolysis has strong corrosion resistance and stability. The obtained Mn-N_x/NC catalyst possess superior catalytic performance that exhibit higher half-wave potential ($E_{1/2} = 0.88$ V vs. RHE) and excellent stability for the ORR in alkaline media. This work presents new insights for rationally designing structurallyoptimized and highly-dispersed catalysts, thus improving the catalytic performance for sustainable energy conversion and generation.

Data availability statement

The original contributions presented in the study are included in the article/Supplementary Material, further inquiries can be directed to the corresponding author.

Author contributions

YD did the experiment, organized the database and wrote the first draft of the manuscript. JB contributed to conception and design of the study. JP, WG, MZ, and WTZ did the experiment and organized the database. WZ, MX, and QZ contributed to manuscript revision. All authors contributed to manuscript revision, read, and approved the submitted version.

Acknowledgments

Thanks for the financial support of the Project of High-level Talents of Changzhou Institute of Technology (E3-620720-036), the Natural Science Foundation of the Jiangsu Higher Education Institutions of China (20KJB150044, 20KJB430038, 20KJB530006).

Conflict of interest

The authors declare that the research was conducted in the absence of any commercial or financial relationships that could be construed as a potential conflict of interest.

References

Chen, G., Liu, P., Liao, Z., Sun, F., He, Y., Zhong, H., et al. (2020). Zinc-mediated template synthesis of Fe-N-C electrocatalysts with densely accessible Fe-n_x active sites for efficient oxygen reduction. *Adv. Mat.* 32, 1907399. doi:10.1002/adma. 201907399

Chen, Y. P., Lin, S. Y., Sun, R. M., Wang, A. J., Zhang, L., Ma, X., et al. (2022). FeCo/FeCoP encapsulated in N, Mn-codoped three-dimensional fluffy porous carbon nanostructures as highly efficient bifunctional electrocatalyst with multi-components synergistic catalysis for ultra-stable rechargeable Zn-air batteries. *J. Colloid Interface Sci.* 605, 451–462. doi:10.1016/j.jcis.2021.07.082

Cheng, W., Yuan, P., Lv, Z., Guo, Y., Qiao, Y., Xue, X., et al. (2020). Boosting defective carbon by anchoring well-defined atomically dispersed metal- N_4 sites for ORR, OER, and Zn-air batteries. *Appl. Catal. B Environ.* 260, 118198. doi:10.1016/j. apcatb.2019.118198

Gharibi, H., Dalir, N., Jafari, M., Parnian, M. J., and Zhiani, M. (2022). Engineering dual metal single-atom sites with the nitrogen-coordinated nonprecious catalyst for oxygen reduction reaction (ORR) in acidic electrolyte. *Appl. Surf. Sci.* 572, 151367. doi:10.1016/j.apsusc.2021.151367

Gu, S., Chandra Mallick, B., Hsieh, C.-T., Gandomi, Y. A., and Zhang, R.-S. (2022). Hexagonal boron nitride nanosheets as metal-free electrochemical catalysts for oxygen reduction reactions. *Ceram. Int.* 48, 9506–9517. doi:10.1016/j.ceramint.2021.12.148

Han, X., Zhang, T., Chen, W., Dong, B., Meng, G., Zheng, L., et al. (2020). Mn-N₄ oxygen reduction electrocatalyst: Operando investigation of active sites and high performance in zinc-air battery. *Adv. Energy Mat.* 11, 2002753. doi:10.1002/aenm. 202002753

Han, Z., Feng, J. J., Yao, Y. Q., Wang, Z. G., Zhang, L., Wang, A. J., et al. (2021). P-tridoped bamboo-like carbon nanotubes decorated with ultrafine Co₂P/FeCo nanoparticles as bifunctional oxygen electrocatalyst for longterm rechargeable Zn-air battery. *J. Colloid Interface Sci.* 590, 330–340. doi:10.1016/j.jcis.2021.01.053

He, G., Yan, G., Song, Y., and Wang, L. (2020). Biomass Juncus derived nitrogendoped porous carbon materials for supercapacitor and oxygen reduction reaction. *Front. Chem.* 8, 226. doi:10.3389/fchem.2020.00226

Hu, Z., Xiao, Q., Xiao, D., Wang, Z., Gui, F., Lei, Y., et al. (2021). Synthesis of antipoisoning spinel Mn-Co-C as cathode catalysts for low-temperature anion exchange membrane direct ammonia fuel cells. *ACS Appl. Mat. Interfaces* 13, 53945–53954. doi:10.1021/acsami.1c16251

Hu, D., Wang, R., Du, P., Li, G., Wang, Y., Fan, D., et al. (2022). Electrospinning Ru doped Co_3O_4 porous nanofibers as promising bifunctional catalysts for oxygen evolution and oxygen reduction reactions. *Ceram. Int.* 48, 6549–6555. doi:10.1016/j. ceramint.2021.11.202

Huang, X., Shen, T., Zhang, T., Qiu, H., Gu, X., Ali, Z., et al. (2019). Efficient oxygen reduction catalysts of porous carbon nanostructures decorated with transition metal species. *Adv. Energy Mat.* 10, 1900375. doi:10.1002/aenm.201900375

Huo, J., Lu, L., Shen, Z., Liu, Y., Guo, J., Liu, Q., et al. (2020). A rational synthesis of single-atom iron-nitrogen electrocatalysts for highly efficient oxygen reduction reaction. *J. Mat. Chem. A* 8, 16271–16282. doi:10.1039/d0ta04798h

Publisher's note

All claims expressed in this article are solely those of the authors and do not necessarily represent those of their affiliated organizations, or those of the publisher, the editors and the reviewers. Any product that may be evaluated in this article, or claim that may be made by its manufacturer, is not guaranteed or endorsed by the publisher.

Supplementary material

The Supplementary Material for this article can be found online at: https://www.frontiersin.org/articles/10.3389/fchem. 2022.969905/full#supplementary-material

Li, J., Zhang, H., Samarakoon, W., Shan, W., Cullen, D. A., Karakalos, S., et al. (2019). Thermally driven structure and performance evolution of atomically dispersed FeN₄ sites for oxygen reduction. *Angew. Chem. Int. Ed.* 58, 18971–18980. doi:10.1002/anie.201909312

Li, L., Li, Y., Huang, R., Cao, X., and Wen, Y. (2021). Single Mn atom anchored on nitrogen-doped graphene as a highly efficient electrocatalyst for oxygen reduction reaction. *Chem. Eur. J.* 27, 9686–9693. doi:10.1002/chem.202101020

Li, K., Zhang, Y., Wang, P., Long, X., Zheng, L., Liu, G., et al. (2022). Core-shell ZIF-67@zif-8-derived multi-dimensional cobalt-nitrogen doped hierarchical carbon nanomaterial for efficient oxygen reduction reaction. *J. Alloys Compd.* 903, 163701. doi:10.1016/j.jallcom.2022.163701

Lin, Z., Huang, H., Cheng, L., Yang, Y., Zhang, R., and Chen, Q. (2019). Atomically dispersed Mn within carbon frameworks as high-performance oxygen reduction electrocatalysts for zinc-air battery. *ACS Sustain. Chem. Eng.* 8, 427–434. doi:10.1021/acssuschemeng.9b05713

Liu, J., Fan, C., Liu, G., and Jiang, L. (2021). MOF-derived dual metal (Fe, Ni) -Nitrogen-Doped carbon for synergistically enhanced oxygen reduction reaction. *Appl. Surf. Sci.* 538, 148017. doi:10.1016/j.apsusc.2020.148017

Liu, D., Wang, B., Srinivas, K., Yu, B., Chen, X., Ma, F., et al. Rich and uncovered FeN_x atom clusters anchored on nitrogen-doped graphene nanosheets for highly efficient and stable oxygen reduction reaction. *J. Alloys Compd.* 2022, 901, 163763. doi:10.1016/j.jallcom.2022.163763

Meng, H. L., Lin, S. Y., Feng, J. J., Zhang, L., and Wang, A. J. (2022). Coordination regulated pyrolysis synthesis of ultrafine FeNi/(FeNi)₉S₈ nanoclusters/nitrogen, sulfur-codoped graphitic carbon nanosheets as efficient bifunctional oxygen electrocatalysts. *J. Colloid Interface Sci.* 610, 573–582. doi:10.1016/j.jcis.2021.11.101

Pan, Y., Sun, K., Liu, S., Cao, X., Wu, K., Cheong, W. C., et al. (2018). Core-shell ZIF-8@zif-67-derived CoP nanoparticle-embedded N-doped carbon nanotube hollow polyhedron for efficient overall water splitting. *J. Am. Chem. Soc.* 140, 2610–2618. doi:10.1021/jacs.7b12420

Peng, X., Hou, J., Mi, Y., Sun, J., Qi, G., Qin, Y., et al. (2021). Bifunctional singleatomic Mn sites for energy-efficient hydrogen production. *Nanoscale* 13, 4767–4773. doi:10.1039/d0nr09104a

Qu, X., Han, Y., Chen, Y., Lin, J., Li, G., Yang, J., et al. (2021). Stepwise pyrolysis treatment as an efficient strategy to enhance the stability performance of Fe-nx/C electrocatalyst towards oxygen reduction reaction and proton exchange membrane fuel cell. *Appl. Catal. B Environ.* 295, 120311. doi:10.1016/j.apcatb.2021.120311

Rao, P., Luo, J., Wu, D., Li, J., Chen, Q., Deng, P., et al. (2022a). Isolated Co atoms anchored on defective nitrogen-doped carbon graphene as efficient oxygen reduction reaction electrocatalysts. *Energy Environ. Mat.* 0, 1–6. doi:10.1002/ eem2.12371

Rao, P., Wu, D., Qin, Y.-Y., Luo, J., Li, J., Jia, C., et al. (2022b). Facile fabrication of single-atom catalysts by a plasma-etching strategy for oxygen reduction reaction. *J. Mat. Chem. A* 10, 6531–6537. doi:10.1039/d1ta09154a

Rao, P., Wang, T.-J., Li, J., Deng, P.-L., Shen, Y.-J., Chen, Y., et al. (2022c). Plasma induced Fe-N active sites to improve the oxygen reduction reaction performance. *Adv. Sens. Energy Mat.* 1, 100005. doi:10.1016/j.asems.2022.100005

Rao, P., Wu, D., Luo, J., Li, J., Deng, P., Shen, Y., et al. (2022d). A plasma bombing strategy to synthesize high-loading single-atom catalysts for oxygen reduction reaction. *Cell Rep. Phys. Sci.* 3, 100880. doi:10.1016/j.xcrp.2022.100880

Shang, H., Sun, W., Sui, R., Pei, J., Zheng, L., Dong, J., et al. (2020a). Engineering isolated Mn-N₂C₂ atomic interface sites for efficient bifunctional oxygen reduction and evolution reaction. *Nano Lett.* 20, 5443–5450. doi:10.1021/acs.nanolett.0c01925

Shang, H., Jiang, Z., Zhou, D., Pei, J., Wang, Y., Dong, J., et al. (2020b). Engineering A metal-organic framework derived $Mn-N_4-C_xS_y$ atomic interface for highly efficient oxygen reduction reaction. *Chem. Sci.* 11, 5994–5999. doi:10. 1039/d0sc02343d

Shi, Q., He, Y., Bai, X., Wang, M., Cullen, D. A., Lucero, M., et al. (2020). Methanol tolerance of atomically dispersed single metal site catalysts: Mechanistic understanding and high-performance direct methanol fuel cells. *Energy Environ. Sci.* 13, 3544–3555. doi:10.1039/d0ee01968b

Wan, X., and Shui, J. (2022). Exploring durable single-atom catalysts for proton exchange membrane fuel cells. *ACS Energy Lett.* 7, 1696–1705. doi:10.1021/acsenergylett.2c00473

Wang, Y., Mao, J., Meng, X., Yu, L., Deng, D., and Bao, X. (2019). Catalysis with two-dimensional materials confining single atoms: Concept, design, and applications. *Chem. Rev.* 119, 1806–1854. doi:10.1021/acs.chemrev.8b00501

Wang, Q., Yang, Y., Sun, F., Chen, G., Wang, J., Peng, L., et al. (2021). Molten NaCl-assisted synthesis of porous Fe-N-C electrocatalysts with a high density of catalytically accessible FeN₄ active sites and outstanding oxygen reduction reaction performance. *Adv. Energy Mat.* 11, 2100219. doi:10.1002/aenm. 202100219

Wang, D., Yang, P., Liu, L., Wang, W., and Chen, Z. Atomically dispersed metalnitrogen-carbon electrocatalysts for oxygen reduction reaction: From synthesis strategies to activity engineering. *Mat. Today Energy* 2022, 26, 101017. doi:10.1016/ j.mtener.2022.101017

Xie, X., He, C., Li, B., He, Y., Cullen, D. A., Wegener, E. C., et al. (2020). Performance enhancement and degradation mechanism identification of A singleatom Co-N-C catalyst for proton exchange membrane fuel cells. *Nat. Catal.* 3, 1044–1054. doi:10.1038/s41929-020-00546-1

Xili, D., Zhou, Q., and Zhang, L. (2022). Well-defined Co-N-C catalyst based on ZIF-67 in mixed solvents with low amount of ligands for efficient oxygen reduction reaction. J. Alloys Compd. 911, 165072. doi:10.1016/j.jallcom.2022.165072

Xiong, X., Li, Y., Jia, Y., Meng, Y., Sun, K., Zheng, L., et al. (2019). Ultrathin atomic Mn-decorated formamide-converted N-doped carbon for efficient oxygen reduction reaction. *Nanoscale* 11, 15900–15906. doi:10.1039/c9nr04617h

Yang, T., Fan, S., Li, Y., and Zhou, Q. (2021a). Fe-N/C single-atom catalysts with high density of Fe-n_x sites toward peroxymonosulfate activation for high-efficient oxidation of bisphenol A: Electron-transfer mechanism. *Chem. Eng. J.* 419, 129590. doi:10.1016/j.cej.2021.129590

Yang, G., Zhu, J., Yuan, P., Hu, Y., Qu, G., Lu, B. A., et al. (2021b). Regulating Fespin state by atomically dispersed Mn-N in Fe-N-C catalysts with high oxygen reduction activity. *Nat. Commun.* 12, 1734. doi:10.1038/s41467-021-21919-5 Ye, W., Chen, S., Lin, Y., Yang, L., Chen, S., Zheng, X., et al. (2019). Precisely tuning the number of Fe atoms in clusters on N-doped carbon toward acidic oxygen reduction reaction. *Chem* 5, 2865–2878. doi:10.1016/j.chempr.2019.07.020

Ying, J. (2021). Atomic-scale design of high-performance Pt-based electrocatalysts for oxygen reduction reaction. *Front. Chem.* 9, 753604. doi:10. 3389/fchem.2021.753604

Zhai, W., Huang, S., Lu, C., Tang, X., Li, L., Huang, B., et al. (2022). Simultaneously integrate iron single atom and nanocluster triggered tandem effect for boosting oxygen electroreduction. *Small* 18, 2107225. doi:10.1002/smll.202107225

Zhang, Q., and Guan, J. (2020). Single-atom catalysts for electrocatalytic applications. Adv. Funct. Mat. 30, 2000768. doi:10.1002/adfm.202000768

Zhang, Y. L., Goh, K., Zhao, L., Sui, X. L., Gong, X. F., Cai, J. J., et al. (2020a). Advanced non-noble materials in bifunctional catalysts for ORR and OER toward aqueous metal-air batteries. *Nanoscale* 12, 21534–21559. doi:10.1039/d0nr05511e

Zhang, X., Han, X., Jiang, Z., Xu, J., Chen, L., Xue, Y., et al. (2020b). Atomically dispersed hierarchically ordered porous Fe-N-C electrocatalyst for high performance electrocatalytic oxygen reduction in Zn-air battery. *Nano Energy* 71, 104547. doi:10.1016/j.nanoen.2020.104547

Zhang, S., Xue, H., Li, W. l., Sun, J., Guo, N., Song, T., et al. (2021a). Constructing precise coordination of nickel active sites on hierarchical porous carbon framework for superior oxygen reduction. *Small* 17, 2102125. doi:10.1002/smll.202102125

Zhang, X., Truong-Phuoc, L., Liao, X., Tuci, G., Fonda, E., Papaefthymiou, V., et al. (2021b). An open gate for high-density metal ions in N-doped carbon networks: Powering Fe-N-C catalyst efficiency in the oxygen reduction reaction. *ACS Catal.* 11, 8915–8928. doi:10.1021/acscatal.1c01638

Zhang, E., Tao, L., An, J., Zhang, J., Meng, L., Zheng, X., et al. (2022). Engineering the local atomic environments of indium single-atom catalysts for efficient electrochemical production of hydrogen peroxide. *Angew. Chem. Int. Ed. Engl.* 61, 202117347. doi:10.1002/anie.202117347

Zhao, Z., Chen, C., Liu, Z., Huang, J., Wu, M., Liu, H., et al. (2019). Pt-based nanocrystal for electrocatalytic oxygen reduction. *Adv. Mat.* 31, 1808115. doi:10. 1002/adma.201808115

Zhao, D., Zhuang, Z., Cao, X., Zhang, C., Peng, Q., Chen, C., et al. (2020). Atomic site electrocatalysts for water splitting, oxygen reduction and selective oxidation. *Chem. Soc. Rev.* 49, 2215–2264. doi:10.1039/c9cs00869a

Zhou, C., Chen, X., Liu, S., Han, Y., Meng, H., Jiang, Q., et al. (2022). Superdurable bifunctional oxygen electrocatalyst for high-performance zinc-air batteries. *J. Am. Chem. Soc.* 144, 2694–2704. doi:10.1021/jacs.1c11675

Zhu, Z., Yin, H., Wang, Y., Chuang, C. H., Xing, L., Dong, M., et al. (2020). Coexisting single-atomic Fe and Ni sites on hierarchically ordered porous carbon as a highly efficient ORR electrocatalyst. *Adv. Mat.* 32, 2004670. doi:10.1002/adma. 202004670

Zou, J., Chen, C., Chen, Y., Zhu, Y., Cheng, Q., Zou, L., et al. (2022). Facile steametching approach to increase the active site density of an ordered porous Fe–N–C catalyst to boost oxygen reduction reaction. *ACS Catal.* 12, 4517–4525. doi:10.1021/ acscatal.2c00408