Open Acces

ORIGINAL ARTICLE

Endostar (rh-endostatin) versus placebo in combination with vinorelbine plus cisplatin chemotherapy regimen in treatment of advanced non-small cell lung cancer: A meta-analysis

Jihong An 💿 & Weiling Lv

Department of Pharmacy, Huaihe Hospital of Henan University, Kaifeng, China

Keywords

Chemotherapy; Endostar; meta-analysis; non-small cell lung cancer.

Correspondence

Jihong An, Department of Pharmacy, Huaihe Hospital of Henan University, No. 115 Ximenda Road, Kaifeng City, Henan Province 475000, China. Tel: +86 371 2390 6849 Fax: +86 371 2390 6900 Email: zouzouan@126.com

Received: 24 January 2018; Accepted: 17 February 2018.

doi: 10.1111/1759-7714.12626

Thoracic Cancer 9 (2018) 606-612

Abstract

Background: This meta-analysis was conducted to investigate the efficacy and safety of Endostar (rh-endostatin) versus a placebo in combination with a vinorelbine plus cisplatin (NP) chemotherapy regimen for the treatment of advanced non-small cell lung cancer (NSCLC).

Methods: Two reviewers independently searched Medline, PubMed, the Cochrane Central Register of Controlled Trials (CENTRAL), Embase, ASCO, ESMO, the Web of Science, and CNKI databases to locate relevant controlled clinical trials. The treatment efficacy and drug-related toxicity of NP + Endostar (NPE) and NP groups were pooled through meta-analysis according to random or fixed effect models.

Results: Fifteen prospective clinical studies were included in this meta-analysis. The pooled risk ratio (RR) for objective response rate was 1.74 (95% confidence interval [CI] 1.43–2.11); the objective response rate in the NPE group was significantly higher than in the NP group (P < 0.05). Nine publications evaluated the incidence of leucopenia between Endostar versus a placebo in combination with an NP chemotherapy regimen. The pooled results showed no statistically significant difference between NPE and NP chemotherapy regimens for leucopenia, thrombocytopenia, and nausea/vomiting risk (P > 0.05). The one-year survival rate in the NPE group was higher than in the NP group, with a statistically significant difference (RR = 1.70, 95% CI 1.07–2.89; P < 0.05).

Conclusion: Endostar combined with an NP chemotherapy regimen can improve the prognosis of patients with advanced NSCLC without increasing the risk of toxicity.

Introduction

Because of high incidence and mortality rates, lung cancer is the leading cause of malignant carcinoma-related death worldwide and has become a serious global problem.¹ Non-small cell lung cancer (NSCLC), which accounts for 80% of all malignant lung carcinoma cases, is usually clinically diagnosed at advanced stages, and subsequently has a poor prognosis. It has been reported that approximately 70% of NSCLC patients are diagnosed at advanced stage, and thus are ineligible for surgery.² As such, chemotherapy, radiation, and best supportive care are generally administered to these patients; however, the prognosis is poor.

Tumor anti-angiogenesis is one of the hotspots of current research. In 1997, Folkman *et al.* first reported a new protein named endostatin, a 20 kD internal fragment of the carboxy terminus of collagen XVIII.³ Endostar, a novel recombinant human endostatin expressed and purified in Escherichia coli was approved by China's State Food and Drug Administration (SFDA) for the treatment of advanced NSCLC in 2005. Several studies have proven that the combination of Endostar with a platinum

606 Thoracic Cancer **9** (2018) 606–612 © 2018 The Authors. Thoracic Cancer published by China Lung Oncology Group and John Wiley & Sons Australia, Ltd This is an open access article under the terms of the Creative Commons Attribution-NonCommercial License, which permits use, distribution and reproduction in any medium, provided the original work is properly cited and is not used for commercial purposes.

chemotherapy regimen can improve the treatment response rate.⁴⁻⁶ In our present meta-analysis, we evaluate the efficacy and safety of Endostar (rh-endostatin) versus a placebo in combination with a vinorelbine plus cisplatin (NP) chemotherapy regimen for the treatment of advanced non-small cell lung cancer by pooling open published data in order to provide more reliable evidence.

Methods

Publication search strategy

Two reviewers independently searched Medline, PubMed, the Cochrane Central Register of Controlled Trials (CENTRAL), Embase, ASCO, ESMO, the Web of Science, and CNKI databases to locate relevant controlled clinical trials (Fig 1). The search items included: (i) non-small cell lung cancer; lung cancer; lung carcinoma; NSCLC, Endostar, rh-endostatin,YH-16, NP chemotherapy regimen; vinorelbine, cisplatin, and chemotherapy. The search was restricted to human studies published in English or Chinese.

Inclusion criteria and data extraction

The inclusion criteria were:(i) prospective clinical trials with or without blinding; (ii) published in English or Chinese; (iii) including advanced NSCLC patients with pathological or cytological confirmation; (iv) the treatment regimens administered were NP + Endostar (NPE) and control NP chemotherapy regimen only (NP); and (v) the objective response rate (ORR), drug-related side effects, and survival data were provided in the original studies.

General information, such as first and corresponding author names, year of publication, quality of life evaluation methods, and detailed chemotherapy regimens were extracted. The data relevant to objective response, treatment related toxicity, and survival rates were also extracted.

Statistical analysis

Stata version 12.0 (Stata Corporation, College Station, TX, USA) was applied for data evaluation. Dichotomous data, such as complete response, partial response, and drug-related toxicity rates were demonstrated by relative number and calculated by risk ratio (RR) with corresponding 95% confidence intervals (95% CIs). Statistical heterogeneity across the included publications was assessed by chi-square (χ^2) test,⁷ and inconsistencies were calculated by I².⁸ The data was pooled by fixed or random effect model according to an evaluation of statistical heterogeneity. Publication bias was assessed using Egger's line regression text.

Results

Publication inclusion and general characteristics

Initially, 121 publications were identified from the database search; however, 106 studies were excluded because of duplication, non-clinical studies, single arm trials, case reports or review articles, insufficient data to calculate the ORR, or published in languages other than English or Chinese. Finally, 15 prospective clinical studies were included for meta-analysis (Fig 1).^{4–6,9–20} The general characteristics of the included publications are outlined in Table 1.

Clinical efficacy

Fifteen studies reported the ORR. The fixed effect model was applied and revealed no significant heterogeneity across the 15 included publications ($I^2 = 0.0$; P = 0.95). The pooled risk ratio (RR) for ORR was 1.74 (95% CI 1.43–2.11), indicating that the ORR in the NPE group was significantly higher than in the NP group (P < 0.05) (Fig 2).

Leukopenia

Nine publications evaluated the leucopenia incidence rate between the groups for the treatment of advanced NSCLC. The pooled results showed that there was no statistical difference in leucopenia risk between NPE and NP groups (RR = 0.96, 95% CI 0.79–1.18; P > 0.05) (Fig 3).

Thrombocytopenia

Of the included 12 studies, 6 publications reported the thrombocytopenia risk of Endostar versus a placebo in combination with an NP chemotherapy regimen for the treatment of advanced NSCLC. Heterogeneity across the included studies was not significant. Therefore, the combined risk of thrombocytopenia between NPE and NP regimens was pooled using a fixed effect model. The results demonstrated that adding Endostar to the combined NP chemotherapy regimen did not increase the risk of developing thrombocytopenia (RR = 0.97, 95% CI 0.68–1.39; P > 0.05) (Fig 4).

Nausea and vomiting

Eight publications evaluated the nausea and vomiting incidence rate between the NPE and NP groups. For non-statistical heterogeneity, the data was pooled using a fixed effect model. The combined results indicated that Endostar combined with an NP chemotherapy regimen did not increase the risk of nausea and vomiting compared to the NP regimen (RR = 1.03, 95% CI 0.77–1.37; P < 0.05) (Fig 5).

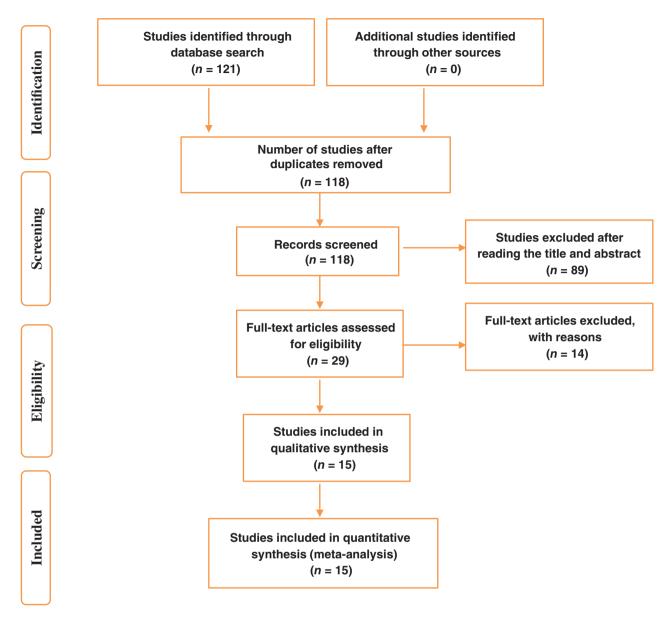


Figure 1 Publication search flow chart.

One-year survival

Three studies reported the one-year survival rate of NPE and NP chemotherapy regimens. The pooled studies showed that one-year survival was higher in the NPE group than in the NP group, and the difference was statistically significant (RR = 1.70, 95% CI 1.07–2.89; P < 0.05) (Fig 6).

Publication bias

Publication bias in regard to clinical efficacy, leucopenia, thrombocytopenia, nausea/vomiting, and one-year survival

rate were assessed using Egger's line regression test. The results demonstrated no significant publication bias for clinical efficacy (P > 0.05), leucopenia (P > 0.05), throm-bocytopenia (P > 0.05), or nausea/vomiting (P > 0.05). However, significant publication bias existed in regard to one-year survival rates (P < 0.05) (Table 2).

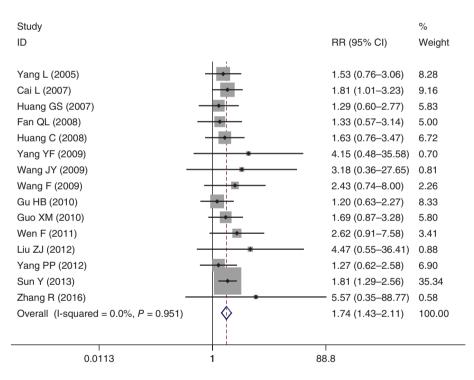
Discussion

Platinum-based chemotherapy is currently considered the first-line treatment regimen for advanced NSCLC patients.²¹⁻²³ Efficacy and long-term survival rates in

Study	No. of patients NPE/NP	Clinical stages	Dosage	Quality of life standard	Results	Time(year)
Yang et al. ⁹	54/33	III,IV	7.5 mg/m ² , day1–14	ECOG	ORR, adverse reaction	2002–2003
Sun <i>et al</i> . ²⁰	322/164	III,IV	15 mg/day, day1–14	ECOG	ORR, adverse reaction	2003–2004
Huang et al. ¹²	50/24	III,IV	7.5 mg/m², day1–14	NR	ORR	2005
Huang ¹⁰	20/20	III,IV	15 mg/day, day1–14	KPS	ORR, survival, adverse reaction	2006–2007
Fan <i>et al</i> . ¹³	20/20	III,IV	7.5 mg/m², day1–14	KPS	ORR, adverse reaction	2006–2007
Cai <i>et al</i> . ¹¹	39/32	III,IV	15 mg/day, day1–14	KPS	ORR, survival, adverse reaction	2006–2007
Wen <i>et al</i> . ⁹	43/41	Advanced	7.5 mg/m², day1–14	KPS	ORR, adverse reaction	2007–2010
Yang et al. ¹⁴	13/18	IIIb,IV	15 mg/day, day1–14	KPS	ORR, adverse reaction	2006–2008
Wang et al. ¹⁵	17/18	IIIb,IV	7.5 mg/m², day1–14	ECOG	ORR, survival, adverse reaction	NR
Yang ⁴	60/38	III,IV	15 mg/day, day1–14	NR	ORR, adverse reaction	2008–2012
Liu et al. ⁵	38/34	III,IV	7.5 mg/m², day1–14	ECOG	ORR, survival	2007–2009
Zhang <i>et al</i> . ⁶	20/8	III,IV	7.5 mg/m², day1–14	ECOG	ORR, survival	2009
Wang et al. ¹⁶	14/17	IIIb,IV	15 mg/day, day1–14	ECOG	ORR, survival, adverse reaction	2007–2008
Guet al. ¹⁷	26/26	IIIb,IV	7.5 mg/m ² , day1–14	ECOG	ORR, survival, adverse reaction	2005–2008
Guo & Hu ¹⁸	16/30	IIIb,IV	15 mg/day, day1–14	KPS	ORR, adverse reaction	2006–2009

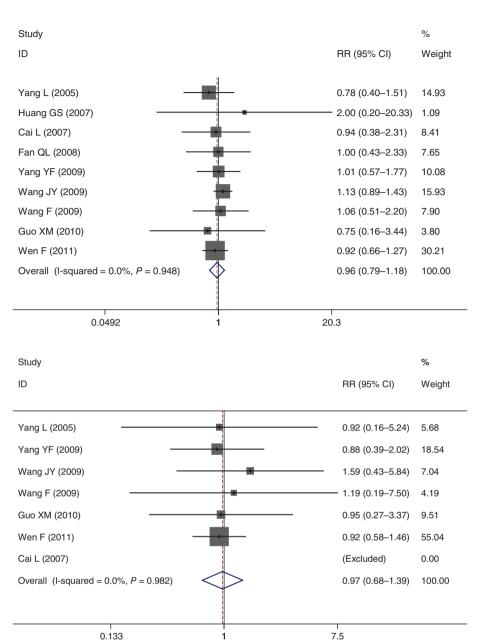
ECOG, Eastern Cooperative Oncology Group; KFS, Karnovsky Performance Status; ORR, objective response rate; NP, vinorelbine plus cisplatin; NPE Endostatin + NP; NR, not reported.

Figure 2 Forest plot of objective response rate for Endostar versus placebo in combination with vinorelbine plus cisplatin chemotherapy regimen in treatment of advanced non-small cell lung cancer. CI, confidence interval.



patients treated with a combined chemotherapy regimen are greater than in those administered a non-platinum chemotherapy regimen; however, the difference according to previously published prospective randomized clinical trials and high quality meta-analysis was not statistically significant.^{23,24}

The rapid development of tumor-targeted drugs has led to the use of some molecular targeting drugs in the clinical treatment of NSCLC. The combination of conventional chemotherapy regimens with tumor targeting drugs has become one of the hotspots of clinical research. Endostar is a novel artificially synthesized anti-angiogenesis drug, approved by the SFDA for clinical use for the treatment of advanced NSCLC. Recently, several open published prospective clinical trials have evaluated the short-term efficacy and long-term survival of platinum-based chemotherapy plus Endostar regimens for the treatment of advanced NSCLC. Sun *et al.* reported long-term results of



J. An & W. Lv

Figure 3 Forest plot of leukopenia for Endostar versus placebo in combination with vinorelbine plus cisplatin chemotherapy regimen in treatment of advanced non-small cell lung cancer. Cl, confidence interval.

Figure 4 Forest plot of thrombocytopenia for Endostar versus placebo in combination with vinorelbine plus cisplatin chemotherapy regimen in treatment of advanced non-small cell lung cancer. CI, confidence interval.

a randomized, double blind, placebo-controlled phase III trial of Endostar versus a placebo in combination with vinorelbine and cisplatin for advanced NSCLC.²⁰ In this clinical trial, the authors recruited 486 NSCLC patients and randomly divided them into NP plus Endostar and NP plus placebo groups. Patients were treated every third week for two to six cycles. The authors found that the addition of Endostar to an NP regimen significantly improved the survival of advanced NSCLC patients, compared to an NP chemotherapy regimen alone. However, Huang did not report any benefit in the ORR using Endostar combined with an NP chemotherapy regimen for the treatment of advanced NSCLC.¹⁰

We included 15 prospective clinical studies in our metaanalysis and found that Endostar combined with NP significantly improved ORRs and one-year survival, but did not increase the risk of leucopenia, thrombocytopenia, and nausea/vomiting. These results indicated that advanced NSCLC patients might benefit from a clinical treatment regimen of Endostar combined with NP chemotherapy. However, our results were based on published randomized controlled trials and not on individual patient data, thus meta-analysis of individual data was not performed. Secondly, most studies did not report long-term survival data; therefore, the long-term efficacy of Endostar combined with an NP chemotherapy regimen requires further Figure 5 Forest plot of nausea and
vomiting for Endostar versus pla-
cebo in combination with vinorel-
bine plus cisplatin chemotherapy
regimen in treatment of advanced
non-small cell lung cancer. CI, con-
fidence interval.Study
IDWen F (
Yang Yf

Figure 6 Forest plot of one-year sur-

vival rate for Endostar versus

placebo in combination with vinorel-

bine plus cisplatin chemotherapy regimen in treatment of advanced non-small cell lung cancer. CI, confi-

dence interval.

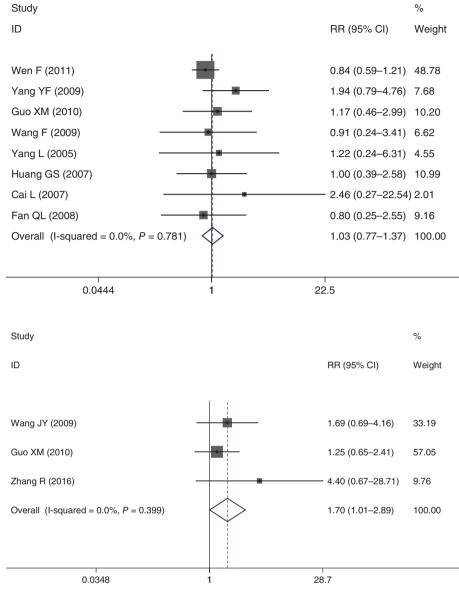


Table 2	Publication	bias	evaluation	using	Egger's	line	regression	test
---------	-------------	------	------------	-------	---------	------	------------	------

Items	Coefficient	SE	t	Р	95% CI of coefficient
Clinical efficacy	0.64	0.34	1.89	0.08	0.02–0.58
Leukopenia	-0.24	0.33	-0.72	0.50	-1.01-0.55
Thrombocytopenia	0.38	0.30	1.23	0.29	-0.47-1.21
Nausea and vomiting	0.78	0.44	1.77	0.13	-0.30-1.85
One-year survival	2.05	0.15	13.33	0.04	0.09-4.00

CI, confidence interval; SE, standard error.

evaluation using high quality randomized controlled trials. Thirdly, most of the studies included in this meta-analysis were performed in a Chinese Han population, which may lead to patient selection bias. Considering these limitations, our conclusions should be interpreted with caution and require further evidence from well-designed multicenter prospective randomized clinical trials.

Disclosure

No authors report any conflict of interest.

References

- 1 Siegel RL, Miller KD, Jemal A. Cancer Statistics, 2017. *CA Cancer J Clin* 2017; **67**: 7–30.
- 2 Chen W, Zheng R, Baade PD *et al.* Cancer statistics in China, 2015. *CA Cancer J Clin* 2016; **66**: 115–32.
- 3 O'Reilly MS, Boehm T, Shing Y *et al.* Endostatin: An endogenous inhibitor of angiogenesis and tumor growth. *Cell* 1997; **88**: 277–85.
- 4 Yang PP. [Combined with the third generation platinum (NP) for the treatment of advanced non-small cell lung cancer.] *China Pract Med* 2012; 7: 3–4 (In Chinese.)
- 5 Liu ZJ, Wang J, Wei XY *et al.* Predictive value of circulating endothelial cells for efficacy of chemotherapy with Rhendostatin in non-small cell lung cancer. *J Cancer Res Clin Oncol* 2012; **138**: 927–37.
- 6 Zhang R, Wang ZY, Li YH *et al.* Usefulness of dynamic contrast-enhanced magnetic resonance imaging for predicting treatment response to vinorelbine-cisplatin with or without recombinant human endostatin in bone metastasis of non-small cell lung cancer. *Am J Cancer Res* 2016; **6**: 2890–900.
- 7 DerSimonian R, Laird N. Meta-analysis in clinical trials. *Control Clin Trials* 1986; 7: 177–88.
- 8 Higgins JP, Thompson SG, Deeks JJ, Altman DG. Measuring inconsistency in meta-analyses. *BMJ* 2003; **327**: 557–60.
- 9 Yang L, Wang JW, Cui CX *et al.* [Rh-endostatin (YH-16) in combination with vinorelbine and cisplatin for advanced non-small cell lung cancer: A multicenter phase II trial.] *Chin J New Drugs* 2005; 14: 204–7 (In Chinese.)
- 10 Huang GS. [The efficacy of NP plus ENDOSTAR and chemotherapy in the treatment of non-small cell lung cancer.] *Henan J Surg* 2007; **13**: 1–2 (In Chinese.)
- Cai L, Sun LC, Yang CY, Meng QW, Pang H, Sui GJ.
 [Endostar combined with chemotherapy in the treatment of advanced non-small cell lung cancer.] *Chin J Pract Intern Med* 2007; 27: 1541–2 (In Chinese.)
- 12 Huang C, Wang LC, Xiao JY *et al.* [Analysis of cavitation of advanced NSCLC treated by rh-endostatin combined with NIP chemotherapy.] *Chin J Oncol* 2008; **30**: 712–5 (In Chinese.)
- 13 Fan QL, Kao J, Zhou WL. [The short-term efficacy of recombinant human endostatin injection combined with NP

regimen in the treatment of advanced non-small cell lung cancer.] *Mod J Integr Tradit Chin West Med* 2008; **17**: 1170–1 (In Chinese.)

- 14 Yang YF. [Short-term efficacy of Endostar combined with NP regimen in the treatment of advanced non-small cell lung cancer.] *Mod J Integr Tradit Chin West Med* 2009; 18: 421–2 (In Chinese.)
- 15 Wang JY, Cai Y. A randomized clinical trial of NVB plus DDP with Rh-endostatin in the treatment of advanced retreated non-small-cell lung cancer. *J Clin Med Pract* 2009; 13: 34–6.
- 16 Wang F, Wang YF, Yang L. [Therapeutic effect of recombinant human angioendostatin combined with NP regimen in the treatment of advanced non-small cell lung cancer.] J Pract Med 2009; 25: 3121–2 (In Chinese.)
- 17 Gu HB, Zhu YF, Tan QH, Lu JG. [The clinical observation of advanced NSCLC treated by recombinant human endostatin in combination with NP regimen.] *J Basic Clin Oncol* 2010; **2010**: 54–5 (In Chinese.)
- 18 Guo XM, Hu T. [Therapeutic effect of recombinant human endostatin combined with NP chemotherapy in the treatment of advanced non-small cell lung cancer in the elderly patients.] *Chin J Clin Rational Drug Use* 2010; 3: 69–70 (In Chinese.)
- 19 Wen F, Wang W, Shang LQ *et al.* [Short-term effects of Endostar combined with NP regimen for non-small cell lung cancer.] *J Clin Med Pract* 2011; **15**: 79–80 (In Chinese.)
- 20 Sun Y, Wang JW, Liu YY *et al.* Long-term results of a randomized, double-blind, and placebo-controlled phase III trial: Endostar (rh-endostatin) versus placebo in combination with vinorelbine and cisplatin in advanced non-small cell lung cancer. *Thorac Cancer* 2013; 4: 440–8.
- 21 Inno A, Di Noia V, D'Argento E, Modena A, Gori S. State of the art of chemotherapy for the treatment of central nervous system metastases from non-small cell lung cancer. *Transl Lung Cancer Res* 2016; **5**: 599–609.
- 22 Santos FN, Castria TB, Cruz MR, Riera R. Chemotherapy for advanced non-small cell lung cancer in the elderly population. *Sao Paulo Med J* 2016; **134**: 465–6.
- 23 Dietrich MF, Gerber DE. Chemotherapy for advanced non-small cell lung cancer. *Cancer Treat Res* 2016; **170**: 119–49.
- 24 NSCLC Meta-analysis Collaborative Group. Preoperative chemotherapy for non-small-cell lung cancer: A systematic review and meta-analysis of individual participant data. *Lancet* 2014; **383**: 1561–71.