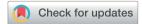
RSC Advances



REVIEW



Cite this: RSC Adv., 2023, 13, 4823

Copper-catalyzed Sonogashira reactions: advances and perspectives since 2014

Koduvarathodi Vadakkethil Arundhathi, Palemkunnummal Vaishnavi, Thaipparambil Aneeja and Gopinathan Anilkumar **D**

Transition metal catalyzed Sonogashira coupling reaction has evolved as an efficient pathway for the construction of C-C bonds. Initially, palladium cooperating with copper was considered as the efficient catalytic system for this reaction. However, nowadays there have been astonishing progress in copper catalyzed Sonogashira coupling reactions. Copper catalyzed reactions have attained significant attention owing to the cost effective and environmentally benign characteristics of this metal compared to palladium. This review summarizes the recent developments in copper catalyzed Sonogashira coupling covering literature from 2014 to 2021.

Received 2nd December 2022 Accepted 28th January 2023

DOI: 10.1039/d2ra07685c

rsc.li/rsc-advances

Introduction

Transition metal-catalyzed coupling reactions are becoming an indispensable tool in organic synthesis.1 Transition metals are widely used in catalysis due to their incomplete "d orbitals" which promote them to easily accept and donate electrons to other atoms or molecules. Due to this profitable property of transition metals, several transition metals are used as catalysts in different organic reactions.2-5 These types of reactions are widely used in industrial applications to synthesize medicine, fertilizers, and pesticides.6

Using different transition metals as catalysts, coupling reactions between aryl halides (Cl, -Br, -I, -OTf) and terminal acetylene were introduced.⁷⁻⁹ This created a new era in synthetic

School of Chemical Sciences, Mahatma Gandhi University, Priyadarsini Hills P.O, Kottayam, Kerala 686560, India. E-mail: anilgi1@yahoo.com; anil@mgu.ac.in; Fax: +91-481-2731036

organic chemistry. In 1972 Heck introduced the formation of the substituted olefinic compound through the addition of organopalladium with olefin.10 This discovery inspired the scientific community and motivated them to exploit palladium.11 Afterward, different scientists such as Stille, Hiyama, Negishi, and Suzuki proposed novel cross-coupling reactions using palladium as a catalyst and aryl halides as the initial precursor. 12-15 Later in 1975, as a continuation of his work, Heck proposed that monosubstituted acetylenes are transformed into disubstituted acetylenes by reaction with aryl, heterocyclic, or vinylic bromides or iodides at 100 °C in the presence of a basic amine and a diacetatobis(triphenylphosphine)palladium(II) catalyst.16 In the same year, Sonogashira forwarded a new mechanism for a similar coupling using copper as a co-catalyst and palladium as a catalyst which created a straightforward formation of C-C bonds under mild conditions.17

Palladium as a metal is expensive and there is a high probability to lose the catalyst at the end of the catalytic cycle.



K. V. Arundhathi was born in Kerala, India in 1998. She completed her B.Sc. degree in Chemistry from the University of Calicut (St Joseph's College, Devagiri, Calicut) in 2019, and her M.Sc. degree from the School of Chemical Sciences, Mahatma Gandhi University in 2021. Her revolve research interests around transition metal catalysis and its applications.



P. Vaishnavi was born in Kerala, India in 1998. She completed her B.Sc. degree in Chemistry from the University of Calicut (KAHM Unity Women's College) in 2019, and her M.Sc. degree from the School Chemical Sciences, Mahatma Gandhi University in 2021. Her research interests are in the areas of organic synthesis and transition metal catalysis.

Furthermore, the product's probable Pd contamination limits its application in bioactive compounds and raises environmental and economic concerns in large-scale synthesis and industry. These issues create economic barriers to coupling reactions using palladium. On behalf of that Sonogashira coupling devoid of palladium metal gives out a profitable way in organic synthesis. The green chemistry aspect in modern synthetic chemistry leads to promoting the use of less toxic first-row transition metals as catalysts in organic reactions. ^{18,19} Due to its low toxicity, easy commercial availability at a reasonable cost, and complimentary reactivity compared with heavier late d-block metals, copper catalyzed reactions have significant economic and operational benefits. ²⁰⁻²²

All over the world, several pieces of literature are reported under palladium-free copper-catalyzed Sonogashira coupling. In 2014, Thomas *et al.* published a review that covers the progress in copper-catalyzed Sonogashira coupling reactions up to 2014.²³ Herein, we summarize the recent works in copper-catalyzed Sonogashira coupling reactions covering the literature from 2014 to 2021.

For better understanding, this review is categorized into two sections as copper catalyzed Sonogashira reaction using homogeneous and heterogeneous catalyst.

2 Homogeneous copper catalysts

2.1 Cu-nitrogen complexes

Hosseini and co-workers proposed a copper-catalyzed Sonogashira cross-coupling reaction in presence of dichloroimidazolidinedione (DCID).²⁴ This method involves the reaction between substituted phenols and phenyl acetylenes. Phenols with electron-donating groups in *para*, *ortho*, and *meta* position and disubstituted phenols efficiently gave the desired product in good yields. Phenols with electron-withdrawing group are less efficient and achieved the desired product in lower yield. This paper provides the first application of airstable, less expensive DCID in Sonogashira cross-coupling (Scheme 1).

Mo *et al.* proposed enantioselective Sonogashira type coupling of alkynes with α -bromoamides catalyzed by copper. This reaction enabled the enantioselective coupling between α -halo amides with unfunctionalized terminal alkynes and as a result β,γ -alkynyl amides were generated. This is a simple method for synthesising synthetically valuable alkynyl amides from two widely available starting materials in a highly enantioselective way. They identified that bisoxazoline diphenylaniline (BOPA) was the efficient ligand for this method. The optimal reaction condition includes 1.0 equiv. of *N*-benzyl-2-bromo-*N*-mesitylpropanamide and 2.0 equiv. of ethynylbenzene



T Aneeja was born in Chittariparamba, Kannur, Kerala. India. She obtained her B.Sc. degree from Kannur University (Nirmalagiri College, Kuthuparamba) in 2016 and her M.Sc. degree from the Department of Applied Chemistry, CUSAT in 2018. She passed the CSIR-UGC National Eligibility Test 2019 for a research fellowship. Currently she is pursuing her doctoral research under the

guidance of Dr G. Anilkumar in the School of Chemical Sciences, Mahatma Gandhi University, Kottayam.



Gopinathan Anilkumar born in Kerala, India and took his Ph. D in 1996 from Regional Research Laboratory (renamed as National Institute for Interdisciplinary Science and Technology NIIST-CSIR), Trivandrum with Dr Vijay Nair. He did postdoctoral studies at University of Nijmegen, The (with Professor Netherlands Binne Zwanenburg), Osaka University, Japan (with

Professor Yasuyuki Kita), Temple University, USA (with Professor Franklin A. Davis), Leibniz-Institüt für Organische Katalyse (IfOK), Rostock, Germany (with Professor Matthias Beller) and Leibniz-Institüt für Katalyse (LIKAT), Rostock, Germany (with Professor Matthias Beller). He was a senior scientist at AstraZeneca (India). Currently he is Professor in Organic Chemistry at the School of Chemical Sciences, Mahatma Gandhi University in Kerala, India. His research interests are in the areas of organic synthesis, medicinal chemistry, heterocycles and catalysis. He has published more than 180 papers in peer-reviewed journals, 7 patents, 7 book chapters and edited two books entitled "Copper Catalysis in Organic Synthesis" (Wiley-VCH, 2020) and "Green Organic Reactions" (Springer, 2021). He has received Dr S Vasudev Award from Govt. of Kerala, India for best research (2016) and Evonik research proposal competition award (second prize 2016). He is a fellow of the Royal Society of Chemistry.

Scheme 1 Copper catalyzed Sonogashira coupling of substituted phenols and phenyl acetylenes.

Scheme 2 Enantioselective Sonogashira type coupling of alkynes with α -bromoamides catalyzed by copper.

at -10 °C in CH₃CN, catalyzed by 10 mol% CuI and 10 mol% iPr-BOPA. The steric requirement of R^2 is a critical parameter in boosting the efficiency of the cross-coupling process (Scheme 2). The mechanistic pathway of the abovementioned reaction is depicted (Scheme 3). In the presence of base, the Cu(1)I undergoes ligand exchange with L, resulting in the tridentate complex Cu(1)L. Following an interaction with RC≡CH in the presence of K_3PO_4 , $[LCu(I)(C \equiv CR)]^ K^+$ is formed (A). The species (A) which could reduce the α -bromoamide to provide a copper(II) species LCu(II)(C≡CR) with a simultaneous formation of an alkyl radical (B). Afterward, there are two possible pathways for the formation of the desired product. In path a, the alkyl radical reacts with copper(II), delivering a copper(III) complex (C), which undergoes reductive elimination to form the product and the catalyst gets regenerated. In path b, the alkyl radical could undergo direct out-of-cage bond formation with the copper(II) species to generate the same product.

CuI-catalyzed Sonogashira reaction for the synthesis of 1*H*-imidazo[2,1-*a*]isoquinoline derivatives was proposed by Gang and co-workers.²⁶ They developed a CuI/*o*-phen catalyzed tandem Sonogashira coupling/hydroamination method in which 2-(2-bromophenyl)imidazoles react with terminal alkynes

Scheme 3 Proposed mechanism of copper catalyzed Sonogashira coupling of alkynes with α -bromoamides (this figure has been reproduced from ref. 25 with permission from John Wiley and Sons copyright 2020).

to give imidazo[2,1-a]isoquinoline-based fused polycyclic compounds in good yields. The electron-donating groups (e.g., – Me, –Et, –OMe), as well as the electron-withdrawing groups (e.g., –F and –Cl) in the benzene moieties, were tolerated well to achieve the desired imidazo[2,1-a]isoquinoline derivatives in good yields. Under the same reaction conditions, cyclopropyl acetylene was also tolerant, yielding 3-cyclopropylimidazo[2,1-a] isoquinolines in 90% yield (Scheme 4).

Copper associated with nitrogen-based ligands as a catalyst for Sonogashira coupling was widely exploited. Hajipour *et al.* established an efficient Sonogashira cross-coupling reaction of phenylacetylene with different aryl halides using

Scheme 4 Copper catalyzed Sonogashira reaction for the synthesis of 1*H*-imidazo[2,1-a]isoquinoline derivatives.

Scheme 5 Sonogashira coupling reaction of aryl halides with phenylacetylene.

monobenzylnicotinium chloride and copper(1) chloride as the catalytic system.²⁷ Monobenzyl nicotinium chloride, a quaternary ammonium salt with a coordinating centre, is a key component of this catalytic system because it improves the efficiency of Cu(1) species during the reaction. This method was found suitable to different varieties of internal alkynes and obtained the desired product in moderate to good yields. The effectiveness of this catalytic system was compared to that of a copper-based catalyst made from dibenzylnicotinium chloride, which lacks the N donor active site, and which has lower activity due to the lack of a coordination site (Scheme 5).

Yamane *et al.* worked on copper-catalyzed functionalized tertiary-alkylative Sonogashira type couplings via copper acetylide at room temperature. There have been several reports on Sonogashira coupling, however many of them have used aryl or alkenyl halides as coupling partners. Sonogashira coupling is hence inappropriate for alkyl loadings, particularly tertiary alkyl groups. They discovered that at ambient temperature, copper catalyst is effective for forming a quaternary carbon with an alkynyl group from a terminal alkyne and an α -bromocarbonyl molecule. Copper acetylide was discovered to be a critical

Scheme 6 Reaction between a terminal alkyne and an α -bromocarbonyl compound to form a quaternary carbon having alkynyl group at room temperature.

Scheme 7 Synthesis of benzofurans by the coupling of 2-iodophenols and alkynes.

intermediate in control tests. This approach can be used to make a variety of congested alkynylated nitrogen compounds. Surprisingly, the multidentate ligands for copper salts were TPMA (tris(2-pyridylmethyl) amine), PMDETA (N,N,N',N',N')-pentamethyldiethylenetriamine) and Me₆TREN (tris[2-(dimethylamino)ethyl] amine), which are all incredibly efficient for providing an atom transfer radical addition type of reaction whereas bidentate ligands like 1,10-phenanthroline led to a Sonogashira coupled end product (Scheme 6).

An efficient one-pot strategy for the synthesis of 2-arylbenzofuran derivatives *via* Cu-catalyzed tandem Sonogashira coupling-cyclization was accomplished by Anilkumar *et al.*²⁹ In comparison to the traditional Pd-catalyzed techniques, this protocol is shown to be cost effective and has a broad substrate scope. This protocol was found efficient towards the direct synthesis of corsifuran C, a physiologically active natural molecule. This methodology also provides an easy access to the family of benzofuran-based heterocyclic compounds using less reactive bromophenols as starting material. This method was

Scheme 8 Proposed mechanism for the one-pot synthesis of benzofurans (this figure has been reproduced from ref. 29 with permission from John Wiley and Sons copyright 2019).

found suitable to 2-iodophenols with electron-withdrawing and electron-releasing groups (Scheme 7).

Based on observations, they proposed a plausible mechanism for tandem Sonogashira-cyclization reaction. The mechanism begins with the addition of phenylacetylene to the Culigand complex **A**. Further, a copper–acetylide complex **B** is formed by adding alkyne to this complex, followed by the oxidative addition of aryl halide to **B** resulting in the formation of complex **C**. The high-energy Cu(III) complex is subsequently reductively eliminated to release the Sonogashira product, which then undergoes the permitted 5-endo-dig cyclization process to yield benzofuran in the presence of base (Scheme 8).

Wang and co-workers utilized triazine triazole conjugates (TT) as ligand system for copper catalyzed Sonogashira and decarboxylative cross-coupling reaction. For the coppercatalyzed Sonogashira reaction, TT conjugates were identified as effective N,N' donor ligands. The electron-donating groups on heterocyclic rings were found to be adverse for enhancing the catalytic efficiency of TT ligands in ligand effect tests. In the Sonogashira reaction, an economical catalyst system was designed for diverse electron-poor and electron-rich aryl iodides and aryl/alkyl alkynes, yielding the desired products in moderate to good yields (Scheme 9).

For copper catalyzed Sonogashira reactions, BIMs (bisindoles) were utilized as novel N,N' donor ligands.³¹ The ligand screening revealed that neither electron-withdrawing groups nor electron-donating groups boosted cross-coupling product yields any further. The most active ligand for Cu-catalyzed Sonogashira reactions was discovered to have a chlorobenzyl unit, according to ligand screening tests. To obtain outstanding yields, copper (5 mol%) and ligand loading (10 mol%) were effectively applied to a variety of variably substituted aryliodides for coupling to both alkyl- and aryl-substituted terminal alkynes (Scheme 10).

Hajipour and co-workers discovered methionine as a green and efficient promoter for copper-catalyzed Sonogashira crosscoupling reactions. CuI-catalyzed Sonogashira cross-coupling

Scheme 9 CuSO $_4 \cdot 5H_2O$ -catalyzed Sonogashira reaction of aryliodides with terminal alkyne.

Scheme 10 CuCl-catalyzed Sonogashira reaction of aryl iodides with terminal alkyne.

of different aryl halides with phenylacetylene was carried out in the presence of amino acids as ecologically friendly ligands to obtain the appropriate internal alkynes.³² Surprisingly, this palladium-free coupling reaction worked well in the presence of L-methionine as ligand. The solvent system was also found to play a crucial role in this reaction, with a large impact on product formation and reaction rate. Among the various solvents, DMSO was identified as the best solvent in this reaction. Among the two amino acids methionine and proline, it is found that reaction with methionine gave excellent yield. Substrate scope studies revealed that electron-withdrawing aryl halides gave comparatively higher yield than electron-donating ones (Scheme 11).

2.2 Cu-NHC complexes

Domyati *et al.* worked on Sonogashira-type cross-coupling reactions catalyzed by copper complexes of pincer N-heterocyclic carbenes. N-Heterocyclic carbene (NHC) copper complexes have recently got a lot of interest in catalysis, although their applications have been limited to neutral

Scheme 11 Sonogashira coupling reactions of aryl halides with phenylacetylene.

Scheme 12 The coupling of aryl iodides and phenylacetylene derivatives catalyzed by Cu-pincer NHC complex.

Scheme 13 Copper catalyzed coupling between 4-iodoanisole and 4-methyl phenylacetylene.

complexes with monodentate ligands.33 They described the synthesis and complete characterization of a cationic Cu-pincer bis (NHC) complex with bulky tert-butyl wingtips that acts as a catalyst for the coupling of aryl iodides and phenylacetylene, as well as its analogues with tiny alkyl substituents. The mechanistic analyses show that coupling yields are higher in air than in argon, implying a mechanism other than the traditional Sonogashira process. When they used a radical trap in their controlled investigations, the air-assisted cross-coupling reaction came to a full stop, indicating the existence of a radical in the mechanism. Oxygen reactivity and radical trap experiments support this theory. This is the first report of Sonogashira-type cross-coupling reactions catalyzed by well-defined copper catalysts under oxidative conditions. Further mechanistic studies are presently underway to elucidate the structure and reactivity of Cu-oxygen adducts, as well as the subtleties of homocoupling suppression (Scheme 12).

Girase *et al.* established a palladium-free Cu/carbazole-based N-heterocyclic carbene catalyzed homo, hetero coupling of alkynes at ambient temperature. They optimised the reaction conditions using 4-iodoanisole and 4-methyl phenylacetylene as the model substrates and the optimized condition includes 10 mol% of CuI and 10 mol% of NHC ligand -L1 in the basic medium of 2 equiv. K_2CO_3 at 100 °C dissolved in a DMF medium. However, the same ligand system at a lower temperature condition at 60 °C provided a lower yield (Scheme 13).

2.3 Cu-phosphorous complexes

Xu *et al.* proposed an efficient catalytic system (Cu(OTf)₂/L1 (L1 = (R)-(-)-1,1'-binaphthyl-2,2'-diyl hydrogenphosphate)) towards

Scheme 14 Sonogashira reaction between aryl iodides and terminal alkynes in presence of Cu(OTf)₂ and phosphate ligand.

Sonogashira cross coupling reactions.³⁵ The system needed a low copper loading of about 4 mol% for the cross-coupling between aromatic or aliphatic terminal alkynes and aryl iodides. The optimised reaction condition for the Sonogashira coupling using this novel catalytic system include 4 mol% of Cu(OTf)₂ and 10 mol% of phosphate ligand at 130 °C for 16 h. Iodobenzenes with electron-donating groups are more efficient in this reaction than electron-withdrawing ones. When comparing the substrate scope of alkynes, aryl alkynes produced a better yield whereas aliphatic alkynes provided the required product in low yield (Scheme 14).

Chen *et al.* reported the synthesis of 2-ethynylaniline derivatives through Sonogashira cross-coupling of o-iodoanilines with terminal alkynes. The optimised condition for this reaction includes (PPh₃)₂CuBH₄ (5 mol%) as catalyst, DBU (2 equiv.) as base at 120 °C for 24 h under air. Substrate scope studies revealed that o-iodoanilines with methyl, trifluoromethyl, and fluorine substituents afforded the desired product in 99 or >99% yields. Phenylacetylenes with electron-donating and electron-withdrawing groups tolerated well in this reaction.

Scheme 15 Synthesis of 2-ethynylaniline derivatives *via* copper catalysed Sonogashira reaction.

Moreover, this method was found applicable to 3-ethynylth-iophene and obtained the desired product in 84% yield. Terminal aliphatic alkynes were failed to achieve the required product *via* this method (Scheme 15).

2.4 Cu-carbon complexes

Xu *et al.* proposed copper-catalyzed C(sp²)–C(sp) Sonogashiratype cross-coupling reactions accelerated by polycyclic aromatic hydrocarbons.³⁷ Sonogashira-type cross-coupling reactions have been established employing a very effective catalytic system based on Cu(OTf)₂ catalyst and polycyclic aromatic hydrocarbon ligand (pyrene) (Scheme 16). Because it costs around a tenth of what similar catalyst systems do, this catalytic system is suitable for both industrial and academic contexts. The methodology established has been used to make several fluorescent diynes. Aryl iodides containing electrondonating or electron-withdrawing groups react rapidly with arylalkynes, resulting in good to exceptional yields of desired products.

2.5 Cu-nitrogen and phosphorous based complexes

Cao and team proposed a copper-catalyzed Sonogashira coupling reaction of alkyl halides with terminal alkynes. This reaction efficiently provides a flexible tool for the production of substituted alkynes.³⁸ Under mild reaction conditions, a novel proline-based N,N,P-ligand is used to facilitate the transformation. The exact reaction was carried out between 1-bromo1-phenyl ethane and phenylacetylene in the presence of CuOAc (10 mol%), N,N,P-ligand (12 mol%) and Cs₂CO₃ (2 equiv.) in Et₂O at room temperature and obtained the desired product in 94% yield. The alkyl halides with electron-withdrawing groups at *meta* and *para* positions of the phenyl ring provided a better yield when compared to the *ortho*-substituted phenyl ring. Terminal alkynes with aromatic rings provided a better yield than aliphatic terminal alkynes (Scheme 17).

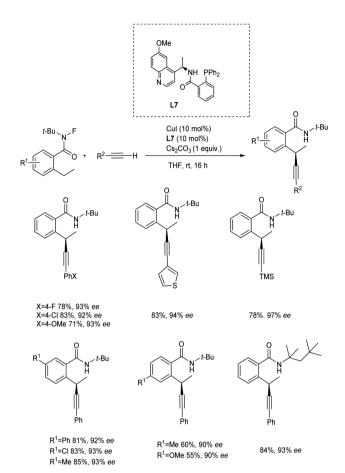
Zhang *et al.* reported a copper/chiral cinchona alkaloid-based N,N,P-ligand catalyst for highly regio-, chemo-, and enantioselective oxidative cross-coupling of unactivated C(sp³)–H bonds with terminal alkynes.³⁹ The team investigated the

Scheme 16 Copper-catalyzed C(sp²)-C(sp) Sonogashira-type cross-coupling reaction.

Scheme 17 Copper catalyzed Sonogashira coupling of alkyl halides with terminal alkynes using copper salt and proline-based N,N,P-ligand.

viability of a detachable guiding amide group for sequential Noxidation, as well as asymmetric copper-catalyzed Sonogashiratype coupling of unactivated C–H bonds with terminal alkynes. The use of *N*-fluoroamide as a mild oxidant was employed for efficiently generating site-selective alkyl radical species and for preventing Glaser homocoupling. The reaction was performed in a basic THF solvent medium between the *N*-fluoro amide and a terminal alkyne in the presence of 10 mol% CuI/chiral cinchona alkaloid-based N,N,P-ligand catalyst at room temperature. Aryl alkynes, as well as hetero aryl alkynes with electrondonating and electron-withdrawing groups were tolerated well in this reaction. The reaction was also found suitable to silyl alkyne and achieved the required product in of 78% yield with 97% enantioselectivity (Scheme 18).

Dong and co-workers demonstrated a widespread stereoconvergent Sonogashira C(sp3)-C(sp) cross-coupling of terminal alkynes and racemic alkyl halides enabled by radical-involved alkynylation with a chiral cinchona alkaloid-based P,Nligand.40 This study underlines the significance of radical species in the development of enantioconvergent transformations. Because of the more difficult oxidative addition (OA) and the possibility of β-H elimination, Sonogashira C(sp³)-C(sp) cross-coupling is more difficult than $C(sp^2)$ –C(sp) crosscoupling. The reaction was carried out between the racemic 1phenyl ethyl bromide and terminal alkyne in presence of 5 mol% of CuTC (copper thiophene 2-carboxylate), 7.5 mol% of chiral cinchona alkaloid-based P,N-ligand and 2 equiv. of Cs₂CO₃ in Et₂O at room temperature. A diverse range of substituted aryl alkynes, including those with monosubstituted phenyl rings containing electron-donating or electronwithdrawing groups at various locations (ortho, meta, or para), a disubstituted phenyl ring, a naphthalene ring, a ferrocene ring and heteroaryl alkynes performed well in this reaction. On analysing the substrate scope of racemic alkyl halides, secondary benzylic bromides have the ability to produce perfect



Scheme 18 A copper/chiral cinchona alkaloid-based N,N,P-ligand catalyzed oxidative cross-coupling of unactivated $C(sp^3)$ -H bonds with terminal alkynes.

chemo selective products than primary bromides and all chlorides (Scheme 19).

Yu et al. proposed a Cu-catalyzed Sonogashira coupling of aryl iodides with terminal alkynes in water.⁴¹ They carried out the initial reaction using phenylacetylene and 4-iodoanisole as the model substrates and the optimized condition includes CuI (5 mol%), 3-Pphen (5 mol%), and K₂CO₃ (2 equiv.) in water at 100 °C. Various electron-rich, electron-neutral, and electron-deficient aryl iodides were coupled with phenylacetylene to produce diaryl acetylenes in good yield. Alkynes other than phenylacetylene also reacted well with 4-iodoanisole and afforded the required product in good yield. However, aryl bromides are less efficient in these conditions and gave only 9% yield of the desired product (Scheme 20).

2.6 Ligand-free Sonogashira coupling

A copper-catalyzed tandem Sonogashira coupling/regioselective 6-endo cyclization was established for the synthesis of [1,2,3] triazolo [5,1-a]isoquinoline derivatives.⁴² This NH-triazole directed-annulation technique yielded the matching N-fused heterocycles with acceptable functional group tolerance. A large variety of [1,2,3] triazolo-[5,1-a]isoquinoline derivatives

Scheme 19 Copper catalyzed stereoconvergent Sonogashira $C(sp^3)$ –C(sp) cross-coupling of terminal alkynes and racemic alkyl halides.

were obtained in good to excellent yield using this NH-triazole directed-annulation technique (Scheme 21).

Dhiman and co-workers formulated a copper catalyzed one-pot, atom-economical multicomponent reaction of 2-bromoindole-3-carbaldehydes, alkynes and ammonia to give a series of 3-aryl- γ -carboline derivatives in good to excellent yield. This method involves the imine production followed by copper-catalyzed directed Sonogashira coupling and intramolecular hydroamination reactions. This multicomponent technique involves mild reaction conditions and exhibit good functional group compatibility. The suggested methodology's atom-economical and operationally simple characteristics are extremely desirable green attributes in the field of current

Scheme 20 Cu-catalyzed Sonogashira reaction of aryl iodides with terminal alkynes.

Scheme 21 Sonogashira coupling reactions of aryl halides with acetylene derivative.

$$R = Ar + NH_3 =$$

Scheme 22 Copper catalyzed multicomponent reaction of 2-bromoindole-3-carbaldehydes, alkynes and ammonia.

synthetic chemistry. Arylacetylenes with electron-donating substituents gave higher yield of the desired product compared to the electron-withdrawing ones (Scheme 22).

2.7 Miscellaneous

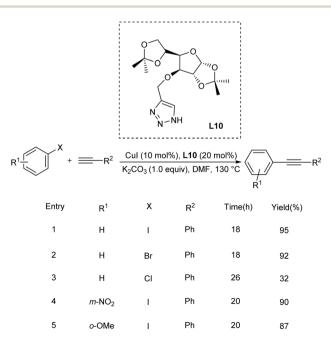
Wang *et al.* used functionalized α,β -ynones as efficient ligand for Cu catalyzed Sonogashira-type cross-coupling reaction.⁴⁴ Usually Csp²–Csp cross coupling requires considerable excess of copper catalyst and N, O donor ligands under the typical reaction condition. In this method, they utilized α,β -ynones as an efficient ligand system and found that substituted alkynes, at low-mol percent catalyst system demonstrated adequate activity and tolerance. From their studies, it was identified that the most efficient ligand is the one with bromo- and methoxygroups, which catalyzed Sonogashira-type reactions with 1.0 mol% copper. The coupling reactions are compatible with a wide range of functional groups and achieved good yields of products (Scheme 23).

Sideways homocoupling reactions have been identified as the major shortcomings in copper catalysed Sonogashira reaction. To overcome this limitation, Tiwari in 2021, introduced a novel methodology utilising glycosyl triazoles (L10) as the ligand. 45 Their studies revealed that at high temperature (130 $^{\circ}$ C), L10-copper catalysed Sonogashira reaction did not form any

R ¹	H -	Cul(10 mol%)	L9 (2.5 mol%) equiv.), DMF (2.4 h	Br R1	— — −R²
-	Entry	R ¹	R ²	yield(%)	
	1	4-OCH ₃	C ₆ H ₅	96	
	2	4-NO ₂	C_6H_5	85	
	3	4-OCH ₃	4-CH ₃ OC ₆ H ₄	80	
	4	4-COOC ₂ H ₅	C_6H_5	90	
	5	4-OCH ₃	3-NH ₂ C ₆ H ₄	74	
	6	4-CF ₃	C ₆ H ₅	70	
	7	4-OCH ₃	3-CH ₃ C ₆ H ₄	58	

Scheme 23 Cu-catalyzed Sonogashira cross-coupling reaction of aryliodides with terminal alkynes.

homocoupling product under air atmosphere. The major highlight of this method is that it avoids the use of inert gas which is essential for copper catalysed Sonogashira reaction to completely exclude oxygen. At 130 °C, excellent product yields were obtained for a variety of substrates including aliphatic and aromatic terminal alkynes and variously substituted aromatic halides such as 9-bromo noscapine. Surprisingly, the same catalytic system at room temperature was found efficient in Glaser coupling including homocoupling and heterocoupling of variety of aliphatic and aromatic alkynes (Scheme 24).



Scheme 24 Synthesis of 1,2-disubstituted alkynes *via* copper catalysed Sonogashira reaction.

3 Heterogeneous Sonogashira coupling

An efficient copper catalyzed Sonogashira coupling reaction and simulation studies were formulated by Ali and co-workers. 46 They utilized Cu powder as a catalyst in 1-substitution of alkyl-2-iodobenzoates with 1-octynes under solvent, co-catalyst, and base-free conditions. The reaction went successfully, yielding the required products in moderate to excellent amounts (84–97%). The formed compounds can be used in anti-cizmatics, anti-fobic disorder and inhibition of aspulvinone dimethylallyltransferase to control Alzheimer's disease. Major advantages of this method include eco-friendly and ligand-free, co-catalyst-free, and base-free characteristics (Scheme 25).

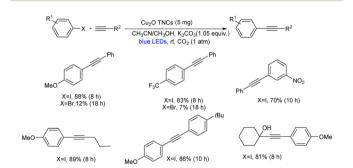
Fath and co-workers developed a simple and effective method for producing a GO-supported copper(ι) complex catalyst for enhancing the rate of Sonogashira coupling between aryl halides and phenylacetylene. The organosilane functionalized graphene oxide was utilized as a stabiliser in this method. The [Cu(PPh₃)₃Cl] complex was successfully fixed onto the graphene oxide surface through coordination interaction with

Scheme 25 Sonogashira coupling using copper metal powder.

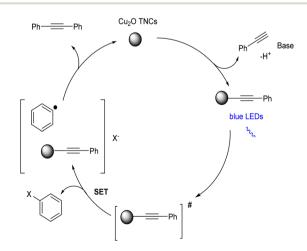
Scheme 26 Water based GO-supported copper(i) complex catalyzed Sonogashira coupling between aryl halides with phenylacetylene.

organosilane ligand spacers. The optimised condition for the reaction between aryl halides and phenylacetylene was employed at a temperature of 80 $^{\circ}$ C in the presence of K_2 CO $_3$ in water. The Sonogashira reaction of activated aryl iodide and aryl bromide with various substituents were reacted well to afford the required product in high yields. Their studies revealed that aryl iodides and bromides are better substrates than aryl chlorides for diarylacetylene production (Scheme 26).

Shanmugam *et al.* mentioned a visible light initiated single metal heterogeneous Sonogashira coupling.⁴⁸ They demonstrated a CO₂ enhanced photo redox Sonogashira coupling of terminal alkynes and aryl halides catalyzed by Cu₂O truncated nanocubes (Cu₂O TNCs) at room temperature (Scheme 27). The increased yield under CO₂ conditions is most likely due to two things. First, because an O₂ environment is known to stimulate the synthesis of Glaser homocoupling products, removing molecular O₂ can decrease the homocoupling products. Second, the addition of CO₂ to the surface of Cu₂O TNCs likely promotes the formation of surface-bound Cu¹-phenylacetylide and increases its excited-state lifetime, resulting in more efficient single electron transfer to aryl halides. Cu₂O nanocrystals with



Scheme 27 $\rm Cu_2O$ truncated nanocubes catalyzed visible light initiated single metal heterogeneous Sonogashira coupling of terminal alkynes and aryl halides.



Scheme 28 Proposed mechanistic pathway of photo redox/Cu catalyzed Sonogashira coupling of terminal alkynes and aryl halides (this figure has been reproduced from ref. 48 with permission from John Wiley and Sons copyright 2019).

different morphologies could catalyse the reaction and provide the desired product in good yields whereas Cu₂O nanoparticles are not able to catalyse the above-mentioned reaction. From the substrate cope studies, it is clear that differently substituted aryl iodides and phenylacetylenes were tolerated well in this reaction. However, aryl bromides gave comparatively lower yield of the desired product. The mechanistic pathway indicated that CO₂ promotes the synthesis of light-absorbing heterogeneous surface-bound Cu¹-phenylacetylide ($\lambda_{\text{max}} = 472 \text{ nm}$), which then undergoes single-electron transfer with aryl iodides/bromides to create Csp²-Csp bonds of the Sonogashira coupling (Scheme 28).

Conclusion

Sonogashira coupling reaction is one of the famous and extremely used synthetic procedures for the formation of aryl acetylenes, which are present in many pharmaceuticals and natural products. The journey in this field begins years back even though new innovations are still going on by modifying the reaction conditions. In this review we summarized the reported data in the field of palladium-free copper catalyzed Sonogashira coupling reactions around the last eight years. Copper catalysed Sonogashira coupling devoid of palladium metal creates a new impulse in synthetic organic chemistry through the replacement of an expensive transition metal catalyst with an another one which is comparatively cheap, safe and affordable.

Homogeneous Sonogashira coupling reactions are widely studied and reported. Heterogeneous copper catalyzed Sonogashira coupling reactions with a high recyclability of catalyst can introduce the catalyst into more commercialisation aspects and provide a more sustainable environment, and this area needs much focus in future. Despite nitrogen and phosphorous-based ligands, synthesis of other ligand systems that can modify the stability of catalysts to a high extent of time should be a matter of interest in this field of research. Some of the works reported under ligand-free, copper-catalyzed Sonogashira systems offer new avenues in pharmaceutical and industrial applications. Further, mechanistic studies are necessary for the modifications of the ongoing catalytic systems. The scientific community should focus on green and eco-friendly copper-based catalysts with better regio- and stereoselectivity.

Conflicts of interest

There are no conflicts to declare.

Acknowledgements

TA thanks the Council of Scientific and Industrial Research (CSIR New Delhi) for the award of senior research fellowship.

References

1 A. D. Meijere, S. Brase and M. Oestreich. Metal catalyzed cross-coupling reactions and more, John Wiley & Sons, 2013.

- 2 J. Takaya, Chem. Sci., 2021, 12, 1964-1981.
- 3 J. K. Kochi, *J. Organomet. Chem.*, 2002, **653**, 11–19.
- 4 B. Su, Z. C. Cao and Z. J. Shi, Acc. Chem. Res., 2015, 48, 886-896.
- 5 D. M. Miller, G. R. Buettener and S. D. Aust, Free Radical Biol. Med., 1990, 8, 95-108.
- 6 L. V. Budarin, P. S. Shuttleworth, J. H. Clark and R. Luque, Curr. Org. Synth., 2010, 7, 614-627.
- 7 M. B. Marulasiddeshwara and P. R. Kumar, Mater. Today: Proc., 2018, 5, 20811-20818.
- 8 X. Wang, Y. Song, J. Qu and Y. Luo, Organometallics, 2017, 36, 1042-1048.
- 9 M. Alami, F. Ferri and G. Linstrumelle, Tetrahedron Lett., 1993, 34, 6403-6406.
- 10 R. F. Heck and J. P. Nolley Jr, J. Org. Chem., 1972, 37, 2320-2322.
- 11 H. A. Dieck and F. R. Heck, J. Organomet. Chem., 1975, 3, 259-263.
- 12 J. K. Stille, Angew. Chem., Int. Ed., 1986, 25, 508-524.
- 13 Y. Hatanaka and T. Hiyama, J. Org. Chem., 1988, 53, 918-920.
- 14 A. O. King, N. Okukado and E. Negishi, J. Chem. Soc., Chem. Commun., 1977, 19, 683-684.
- 15 N. Miyaura, K. Yamada and A. Suzuki, Tetrahedron Lett., 1979, 20, 3437-3440.
- 16 A. H. Dieck and R. F. Heck, J. Organomet. Chem., 1975, 93, 259-263.
- 17 K. Sonogashira, Y. Tohda and N. Hagihara, Tetrahedron Lett., 1975, 16, 4467-4470.
- 18 R. A. Jagtap and B. Punji, Asian J. Org. Chem., 2019, 9, 326-342.
- 19 E. M. Beck and M. J. Gaunt, Top. Curr. Chem., 2010, 292, 85-
- 20 I. P. Beletskaya and A. P. Cheprakov, Coord. Chem. Rev., 2004, 248, 2337-2364.
- 21 L. J. Cheng and N. P. Mankad, Chem. Soc. Rev., 2020, 49, 8036-8064.
- 22 I. P. Beletskaya and A. P. Cheprakov, Organometallics, 2012, 31, 7753-7808.
- 23 A. M. Thomas, A. Sujatha and G. Anilkumar, RSC Adv., 2014, 4, 21688-21698.
- 24 N. Hosseini, J. Mokhtari and I. Yavari, ChemistrySelect, 2021, 6, 5198-5202.
- 25 X. Mo, B. Chen and G. Zhang, Angew. Chem., 2020, 132, 14102-14106.
- 26 M. Y. Gang, J. Q. Liu and X. S. Wang, Tetrahedron, 2017, 73, 4698-4705.
- 27 A. R. Hajipour, E. Boostani and F. Mohammadsaleh, RSC *Adv.*, 2015, **5**, 94369–94374.
- 28 Y. Yamane, N. Miwa and T. Nishikata, ACS Catal., 2017, 7, 6872-6876.
- 29 A. M. Thomas, S. Asha, R. Menon and G. Anilkumar, ChemistrySelect, 2019, 4, 5544-5547.
- 30 Z. Wang, X. Wang, H. Sun, Z. Zhu, G. Zhang, W. Zhang and Z. Gao, ChemistrySelect, 2016, 1, 391-395.
- 31 X. Wang, Z. Wang, Y. Wu, Y. Luo, G. Zhang, Y. Jian, H. Sun, W. Zhang and Z. Gao, Appl. Organomet. Chem., 2016, 30, 831-834.

32 A. R. Hajipour and F. Mohammadsaleh, *Appl. Organomet. Chem.*, 2015, **29**, 787–792.

- 33 D. Domyati, R. Latifi and L. Tahsini, *J. Organomet. Chem.*, 2018, **860**, 98–105.
- 34 T. R. Girase, S. Bhilare, S. S. M. Bandaru, N. Chrysochos, C. Schulzke, Y. S. Sanghvi and A. R. Kapdi, *Asian J. Org. Chem.*, 2020, **9**, 274–291.
- 35 W. Xu, B. Yu, H. Sun, G. Zhang, W. Zhang and Z. Gao, *Appl. Organomet. Chem.*, 2015, **29**, 301–304.
- 36 X. Chen and X. Y. Zhou, Synthesis, 2022, 54, A-H.
- 37 W. Xu, B. Yu, H. Sun, G. Zhang, W. Zhang and Z. Gao, *Appl. Organomet. Chem.*, 2015, 29, 353–356.
- 38 Y. X. Cao, X. Y. Dong, J. Yung, S. P. Jiang, S. Zhou, Z. L. Li, G. Q. Chen and X. Y. Liu, *Adv. Synth. Catal.*, 2020, **362**, 2280–2284.
- 39 Z. H. Zhang, X. Y. Dong, X. Y. Du, Q. S. Gu, Z. L. Li and X. Y. Liu, *Nat. Commun.*, 2019, **10**, 1–10.
- 40 X. Y. Dong, Y. F. Zhang, C. L. Ma, Q. S. Gu, F. L. Wang, Z. L. Li, S. P. Jiang and X. Y. Liu, *Nat. Chem.*, 2019, 11, 1158–1166.

- 41 A. Y. Mitrofanov and I. P. Beletskaya, *Mendeleev Commun.*, 2019, 29, 378–379.
- 42 M. Fan, Y. Liu, Q. Hu, L. Jia and Y. Chen, Eur. J. Org. Chem., 2016, 33, 5470–5473.
- 43 S. Dhiman, S. Rhodes, D. Kumar, A. Kumar and M. Jha, *ChemistrySelect*, 2017, 2, 8922–8926.
- 44 X. Wang, Z. Wang, Z. Xie, G. Zhang, W. Zhang and Z. Gao, *RSC Adv.*, 2016, **6**, 109296–109300.
- 45 N. Mishra, S. K. Singh, A. S. Singh, A. K. Agrahari and V. K. Tiwari, *J. Organomet. Chem.*, 2022, **86**, 17884–17895.
- 46 I. Ali, D. Nighot, M. N. Lone and A. Jain, *Synth. Commun.*, 2017, 47, 1175–1184.
- 47 R. H. Fath and S. F. Hoseini, *Appl. Organomet. Chem.*, 2018, **32**, e3964.
- 48 M. Shanmugam, A. Sagadevan, V. P. Charpe, V. K. K. Pampana and K. C. Hwang, *ChemSusChem*, 2020, 13, 287–292.