

G OPEN ACCESS

Citation: Njenga MK, Kemunto N, Kahariri S, Holmstrom L, Oyas H, Biggers K, et al. (2021) High real-time reporting of domestic and wild animal diseases following rollout of mobile phone reporting system in Kenya. PLoS ONE 16(9): e0244119. https://doi.org/10.1371/journal. pone.0244119

Editor: Eric Fèvre, University of Liverpool, KENYA

Received: November 28, 2020

Accepted: July 27, 2021

Published: September 3, 2021

Copyright: This is an open access article, free of all copyright, and may be freely reproduced, distributed, transmitted, modified, built upon, or otherwise used by anyone for any lawful purpose. The work is made available under the <u>Creative</u> Commons CC0 public domain dedication.

Data Availability Statement: The data underlying the disease syndromes presented are available from the Kenya Directorate of Veterinary Services. Contact Kenya Director of Veterinary Services, email: veeu.dvs@gmail.com. The authors were granted access to the data by the Kenya Directorate of Veterinary Services. Other would need to be granted access by the same agency. The authors had no special access privileges to the data others would not have. **RESEARCH ARTICLE**

High real-time reporting of domestic and wild animal diseases following rollout of mobile phone reporting system in Kenya

M. Kariuki Njenga^{1,2}*, Naomi Kemunto^{1,2}, Samuel Kahariri³, Lindsey Holmstrom⁴, Harry Oyas³, Keith Biggers⁵, Austin Riddle⁵, John Gachohi^{1,6}, Mathew Muturi^{3,7}, Athman Mwatondo⁷, Francis Gakuya⁸, Isaac Lekolool⁸, Rinah Sitawa⁹, Michael Apamaku⁹, Eric Osoro^{1,2}, Marc-Alain Widdowson^{10⁸}, Peninah Munyua¹⁰

 Paul Allen School for Global Health, Washington State University, Pullman, Washington, United States of America, 2 Washington State University Global Health Program, Nairobi, Kenya, 3 Kenya Ministry of Agriculture, Livestock and Fisheries, Nairobi, Kenya, 4 United States Department of Agriculture, Center for Epidemiology and Animal Health, Fort Collins, Colorado, United States of America, 5 Texas A & M Center for Applied Technology, Texas A & M University System, College Station, Texas, United States of America,
 Jomo Kenyatta University of Agriculture and Technology, Nairobi, Kenya, 7 Kenya Zoonotic Disease Unit, Nairobi, Kenya, 8 Kenya Wildlife Service, Nairobi, Kenya, 9 Emergency Center for Transboundary Animal Diseases, Food and Agriculture Organization of the United Nations, Nairobi, Kenya, 10 Division of Global Health Protection, Centers for Disease Control and Prevention-Kenya, Nairobi, Kenya

¤ Current address: Institute of Tropical Medicine, Antwerp, Belgium

* Mkariuki.njenga@wsu.edu

Abstract

Background

To improve early detection of emerging infectious diseases in sub-Saharan Africa (SSA), many of them zoonotic, numerous electronic animal disease-reporting systems have been piloted but not implemented because of cost, lack of user friendliness, and data insecurity. In Kenya, we developed and rolled out an open-source mobile phone-based domestic and wild animal disease reporting system and collected data over two years to investigate its robustness and ability to track disease trends.

Methods

The Kenya Animal Biosurveillance System (KABS) application was built on the Java® platform, freely downloadable for android compatible mobile phones, and supported by webbased account management, form editing and data monitoring. The application was integrated into the surveillance systems of Kenya's domestic and wild animal sectors by adopting their existing data collection tools, and targeting disease syndromes prioritized by national, regional and international animal and human health agencies. Smartphone-owning government and private domestic and wild animal health officers were recruited and trained on the application, and reports received and analyzed by Kenya Directorate of Veterinary Services. The KABS application performed automatic basic analyses (frequencies, spatial distribution), which were immediately relayed to reporting officers as feedback. **Funding:** The project was funded by US Center for Disease Control and Prevention (CDC; Grant # GH001717) under the Global Health Security Agenda, and Food and Agriculture Organization (FAO)-Kenya Office to MKN. The CDC and FAO scientists listed as co-authors were involved in the design and rolling out of KABS application, including data interpretation, and manuscript writing. However, the funder had no role in the data collection and analysis for this manuscript.

Competing interests: The authors have declared that no competing interest exists.

Results

Of 697 trained domestic animal officers, 662 (95%) downloaded the application, and >72% of them started reporting using the application within three months. Introduction of the application resulted in 2- to 14-fold increase in number of disease reports when compared to the previous year (relative risk = 14, Cl 13.8–14.2, p<0.001), and reports were more widely distributed. Among domestic animals, food animals (cattle, sheep, goats, camels, and chicken) accounted for >90% of the reports, with respiratory, gastrointestinal and skin diseases constituting >85% of the reports. Herbivore wildlife (zebra, buffalo, elephant, giraffe, antelopes) accounted for >60% of the wildlife disease reports, followed by carnivores (lions, cheetah, hyenas, jackals, and wild dogs). Deaths, traumatic injuries, and skin diseases were most reported in wildlife.

Conclusions

This open-source system was user friendly and secure, ideal for rolling out in other countries in SSA to improve disease reporting and enhance preparedness for epidemics of zoonotic diseases.

Introduction

An effective animal disease surveillance system is important for detecting and monitoring of endemic and emerging diseases, including zoonotic diseases that can rapidly spread to humans [1-5]. Among livestock farmers of sub-Saharan Africa (SSA), most of them inhabiting rural regions with high human and livestock interactions, early detection of livestock diseases can also reduce the socio-economic impact associated with loss of productivity or deaths of the animals [6]. Some of these rural areas are also inhabited by diverse species of wildlife, creating a conducive environment for emergence and transmission of pathogens across the wildlife-livestock-human interface [2,7,8].

According to the Food and Agriculture Organization, effective surveillance for animal diseases in SSA is limited by absence of surveillance systems in the wildlife sector, inadequate trained human capacity in the domestic animal sector, and lack of user-friendly electronic data capture tools [3]. Whereas numerous electronic animal disease-reporting tools have been piloted in SSA, none has been rolled out because of cost, lack of user friendliness and analytical capabilities, and data insecurity [3,9]. Most of the platforms were also proprietary, increasing concerns around data security and access by countries [3]. Mobile phones offer a unique opportunity to develop data collection tools that can be easily integrated into existing surveillance systems with minimal resources [10-13]. Approximately 75% of the world's population has access to mobile phones, including communities living in rural areas of developing countries [14,15]. In Kenya, 83.9% of the population has access to smartphone and the country leads the African continent in smartphone usage [16]. The flexibility, portability, connectivity and geo-location features of smart phones makes them an effective tool for electronic collection and submission of animal health data in real-time. Such capabilities may enhance the early detection of an emerging disease and strengthen preparedness, response, and mitigation activities [13].

During the 2015–2016 *El Niño* rains when Kenya faced the threat of a Rift Valley fever (RVF) outbreak, the Directorate of Veterinary Service created an enhanced phone-based

syndromic surveillance system targeting RVF hotspots in the country to provide early warning for the disease [17]. The system collected weekly data on RVF-like syndromes in cattle, sheep, goats, and camels from farmers located in high-risk counties during the four-month flooding season [17]. We built on this initiative by developing a national mobile phone-based data collection system for Kenya, referred to as Kenya Animal Biosurveillance System (KABS), utilizing smart phone mobile technologies for animal health data collection initially developed in the United States [18]. Here, we describe how the KABS reporting application was customized and rolled out to report disease syndromes among domestic and wild animal populations in Kenya. We also present data collected during the 2017–2019 period.

Methods

KABS platform design

The Kenya Animal Biosurveillance system (KABS) application encompasses a mobile application for data collection, a web-based application for account management and data collection form editing, and a web-based dashboard for data viewing, monitoring, and download. We built the KABS mobile application on the Java® platform for use on Android compatible mobile phones and made it available in the Google Play Store (Sun Microsystems, Santa Clara, CA). The application has four components; data collection that includes tools currently used by the Kenya livestock sector, account management, form editor, and reporting portals (Fig 1).

Customization of the application for Kenya

To integrate KABS within the disease surveillance system at the Kenya Directorate of Veterinary Services (KDVS), we added the disease surveillance forms currently used by KDVS (the

| <form></form> | | | | | 장애 수상 방법 것은 것은 것은 것이 같아요. |
|------------------------------------------------------------------------------------------------------------------------------------------------------------------------------------------------------------------------------------------------------------------------------------------------------------------------------------------------------------------------------------------------------------------------------------------------------------------------------------------------------------------------------------------------------------------------------------------------------------------------------------------------------------------------------------------------------------------------------------------------------------------------------------------------------------------------------------------------------------------------------------------------------------------------------------------------------------------------------------------------------------------------------------------------------------------------------------------------------------------------------------------------------------------------------------------------------------------------------------------------------------------------------------------------------------------------------------------------------------------------------------------------------------------------------------------------------------------------------------------------------------------------------------------------------------------------------------------------------------------------------------------------------------------------------------------------------------------------------------------------------------------------------------------------------------------------------------------------------------------------------------------------------------------------------------------------------------------------------------------------------------------------------------------------------------------------------------------------------------------------------------------------------------------------------------------------------------------------------------------------------------------------------------------------------------------------------------------------------------------------------------------------------------------------------------------------------------------------------------------------------------------------------------------------------------------------------------------------------------------------------------------------------------------------------------------------------------------------------------------------------------------------------------------------------------------------------------------------------------------------------------------------------------------------------------------------------------------------------------------------------------------------------------------------------------------------------------------------------------------------------------------------------------------------------------------------------------------------------------------------------------------------------------------------------------------------------------------------------------------------------------------------------------------------------------------------------------------------------------------------------------------------------------------------------------------------------------------------------------------------------------------------------------------------------------------------------------------------------------------------------------------------------------------------------------------------------------------------------------------------------------------------------------------------------------------------------------------------------------------------------------------------------------------------------------------------------------------------------------------------------------------------------------------------------------------------------------------------------------------------------------------------------------------------------------------------------------------------------------------------------------------------------------------------------------------------------------------------------------------------------------------------------------------------------------------------------------------------------------------------------------------------------------------------------------------------------------------------------------------------------------------------------------------------------------------------------------------------------------------------------------------------------------------------------------------------------------------------------------------------------------------------------------------------------------------------------------------------------------------------------------------------------------------------------------------------------------------------------------------------------------------------------------------------------------------------------------------------------------------------------------------------------------------------------------------------------------------------------------------------------------------------------------------------------------------------------------------------------------------------------------------------------------------------------------------------------------------------------------------------------------------------------------------------------------------------------------------------------------------------------------------------------------------------------------------------------------------------------------------------------------------------------------------------------------------------------------------------------------------------------------------------------------------------------------------------------------------------------------------------------------------------------------------------------------------------------------------------------------------------------------------------------------------------------------------------------------------------------------------------------------------------------------------------------------------------------------------------------------------------------------------------------------------------------------------------------------------------------|--------------------------------------------------------------------------------------------------------------------------------------------------------------------------------------------------------------------------------------------------------------------------------------------------------------------------------------------------------------------------------------------------------------------------------------------------------------------------------------------------------------------------------------------------------------------------------------------------------------------------------------------------------------------------------------------------------------------------------------------------------------------------------------------------------------------------------------------------------------------------------------------------------------------------------------------------------------------------------------------------------------------------------------------------------------------------------------------------------------------------------------------------------------------------------------------------------------------------------------------------------------------------------------------------------------------------------------------------------------------------------------------------------------------------------------------------------------------------------------------------------------------------------------------------------------------------------------------------------------------------------------------------------------------------------------------------------------------------------------------------------------------------------------------------------------------------------------------------------------------------------------------------------------------------------------------------------------------------------------------------------------------------------------------------------------------------------------------------------------------------------------------------------------------------------------------------------------------------------------------------------------------------------------------------------------------------------------------------------------------------------------------------------------------------------------------------------------------------------------------------------------------------------------------------------------------------------------------------------------------------------------------------------------------------------------------------------------|--------------------------------------------------------------------------------------------------------------------------------------------------------------------------------------------------------------------------------------------------------------------------------------------------------------------------------------------------------------------------------------------------------------------------------------------------------------------------------------------------------------------------------------------------------------------------------------------------------------------------------------------------------------------------------------------------------------------------------------------------------------------------------------------------------------------------------------------------------------------------------------------------------------------------------------------------------------------------------------------------------------------------------------------------------------------------------------------------------------------------------------------------------------------------------------------------------------------------------------------------------------------------------------------------------------------------------------------------------------------------------------------------------------------------------------------------------------------------------------------------------------------------------------------------------------------------------------------------------------------------------------------------------------------------------------------------------------------------------------------------------------------------------------------------------------------------------------------------------------------------------------------------------------------------------------------------------------------------------------------------------------------------------------------------------------------------------------------------------------------------------|------------------------------------------------------------------------------------------------------------------------------------------------------------------------------------------------------------------------------------------------------------------------------------------------------------------------------------------------------------------------------------------------------------------------------------------------------------------------------------------------------------------------------------------------------------------------------------------------------------------------------------------------------------------------------------------------------------------------------------------------------------------------------------------------------------------------------------------------------------------------------------------------------------------------------------------------------------------------------------------------------------------------------------------------------------------------------------------------------------------------------------------------------------------------------------------------------------------------------------------------------------------------------------------------------------------------------------------------------------------------------------------------------------------------------------------------------------------------------------------------------------------------------------------------------------------------------------------------------------------------------------------------------------------------------------------------------------------------------------------------------------------------------------------------------------------------------------------------------------------------------------|--------------------------------------------------------------------------------------------------------------------------------------------------------------------------------------------------------------------------------------------------------------------------------------------------------------------------------------------------------------------------------------------------------------------------------------------------------------------------------------------------------------------------------------------------------------------------------------------------------------------------------------------------------------------------------------------------------------------------------------------------------------------------------------------------------------------------------------------------------------------------------------------------------------------------------------------------------------------------------------------------------------------------------------------------------------------------------------------------------------------------------------------------------------------------------------------------------------------------------------------------------------------------------------------------------------------------------------------------------------------------------------------------------------------------------------------------------------------------------------------------------------------------------------------------------------------------------------------------------------------------------------------------------------------------------------------------------------------------------------------------------------------------------------------------------------------------------------------------------------------------------------------------------------------------------------------------------------------------------------------------------------------------------------------------------------------------------------------------------------------------------------|--------------------------------------------------------------------------------------------------------------------------------------------------------------------------------------------------------------------------------------------------------------------------------------------------------------------------------------------------------------------------------------------------------------------------------------------------------------------------------------------------------------------------------------------------------------------------------------------------------------------------------------------------------------------------------------------------------------------------------------------------------------------------------------------------------------------------------------------------------------------------------------------------------------------------------------------------------------------------------------------------------------------------------------------------------------------------------------------------------------------------------------------------------------------------------------------------------------------------------------------------------------------------------------------------------------------------------------------------------------------------------------------------------------------------------------------------------------------------------------------------------------------------------------------------------------------------------------------------------------------------------------------------------------------------------------------------------------------------------------------------------------------------------------------------------------------------------------------------------------------------------------------------------------------------------------------------------------------------------------------------------------------------------------------------------------------------------------------------------------------------------|
| <form></form> | | Constant a Martin | | | |
| <form></form> | | | | ans | |
| | | in your benefack, have you do | and | | |
| | ass | | | | |
| <image/> | | | | | |
| <image/> | | And | | Research 1 | |
| | | territory (| | - | |
| | | and the second se | | Kabs Report | |
| | | | | | |
| | | | | We have a second de la march anna de familie a second parter. | |
| | 1 | | and the second sec | Figure 1. Reporting Parties | and a |
| | | | | - | |
| | | | | | |
| | National Designation | | · · · · · · · · · · · · · · · · · · · | | |
| | | here a series of the series of | | | |
| <section-header></section-header> | | Artic Congroups 1 | | | |
| | | here a particular of a | | - | |
| | | Charles and the second s | | | |
| | | and a second sec | | | |
| | | | | | |
| | Mobile D | ata Collection Applicat | ion | Reporting P | Portal |
| | | | | the second se | |
| | | | | A DECEMBER OF STREET, STRE | |
| | | | | A DECEMBER OF STREET, STRE | |
| | | | | and Notifers | |
| Normality | | | | and Not form | - |
| Norm Norm <th< th=""><th></th><th></th><th></th><th>MOT Form</th><th></th></th<> | | | | MOT Form | |
| ••••••••••••••••••••••••••••• | | KARA Assessed Prove | | | Noncomentaria (Manageria) |
| a) hunging initial b) hunging <td< td=""><td></td><td></td><td></td><td>All form</td><td>Minimum Minimum Advisor</td></td<> | | | | All form | Minimum Advisor |
| Image: Section of the section of t | Non Non Non Non Non Non Non Non Non Non | | | AND Form | Winnerstansen Winnerst |
| minimum min < | Television de la constante de | | | Anno NOT Fune | Constanting Constanting Constanting Constanting Constanting Constanting Constanting Constanting Constanting Constanting Constanting Constanting |
| Normal Mar Normal Mar <td>en Transcore Transcore Stranscore Stranscore Stranscore Stranscore Stranscore Stranscore Stranscore Stranscore Stranscore Stranscore Stranscore Stranscore Stranscore Stranscore Stranscore Stranscore Stranscore Stranscore Stranscore Stranscore Stranscore Stranscore Stranscore Stranscore Stranscore Stranscore Stranscore Stranscore Stranscore Stranscore Stranscore Stranscore Stranscore Stranscore Stranscore Stranscore Stranscore Stranscore Stranscore Stranscore Stranscore Stranscore Stranscore Stranscore Stranscore Stranscore Stranscore Stranscore Stranscore Stranscore Stranscore Stranscore Stranscore Stranscore Stranscore Stranscore Stranscore Stranscore Stranscore Stranscore Stranscore Stranscore Stranscore Stranscore Stranscore Stranscore Stranscore Stranscore Stranscore Stranscore Stranscore Stranscore Stranscore Stranscore Stranscore Stranscore Stranscore Stranscore Stranscore Stranscore Stranscore Stranscore Stranscore Stranscore Stranscore Stranscore Stranscore Stranscore Stranscore Stranscore Stranscore Stranscore Stranscore Stranscore Stranscore Stranscore Stranscore Stranscore Stranscore Stranscore Stranscore Stranscore Stranscore Stranscore Stranscore Stranscore Stranscore Stranscore Stranscore Stranscore Stranscore Stranscore Stranscore Stranscore Stranscore Stranscore Stranscore Stranscore Stranscore Stranscore Stranscore Stranscore Stranscore Stranscore Stranscore Stranscore Stranscore Stranscore Stranscore Stranscore Stranscore Stranscore Stranscore Stranscore Stranscore Stranscore Stranscore Stranscore Stranscore Stranscore Stranscore Stranscore Stranscore Stranscore Stranscore Stranscore Stranscore Stranscore Stranscore Stranscore Stranscore Stranscore Stranscore Stranscore Stranscore Stranscore Stranscore Stranscore Stranscore Stranscore Stranscore Stranscore Stranscore Stranscore Stranscore Stranscore Stranscore Stranscore Stranscore Stranscore Stranscore Stranscore Stranscore Stranscore Stranscore Stranscore Stranscore Stranscore Stranscore Stranscore Stranscore Stranscore Stranscore Stranscore</td> <td></td> <td></td> <td>NGS Com NGS Form The All Sectors All All All All All All All All All All</td> <td>The second secon</td> | en Transcore Transcore Stranscore Stranscore Stranscore Stranscore Stranscore Stranscore Stranscore Stranscore Stranscore Stranscore Stranscore Stranscore Stranscore Stranscore Stranscore Stranscore Stranscore Stranscore Stranscore Stranscore Stranscore Stranscore Stranscore Stranscore Stranscore Stranscore Stranscore Stranscore Stranscore Stranscore Stranscore Stranscore Stranscore Stranscore Stranscore Stranscore Stranscore Stranscore Stranscore Stranscore Stranscore Stranscore Stranscore Stranscore Stranscore Stranscore Stranscore Stranscore Stranscore Stranscore Stranscore Stranscore Stranscore Stranscore Stranscore Stranscore Stranscore Stranscore Stranscore Stranscore Stranscore Stranscore Stranscore Stranscore Stranscore Stranscore Stranscore Stranscore Stranscore Stranscore Stranscore Stranscore Stranscore Stranscore Stranscore Stranscore Stranscore Stranscore Stranscore Stranscore Stranscore Stranscore Stranscore Stranscore Stranscore Stranscore Stranscore Stranscore Stranscore Stranscore Stranscore Stranscore Stranscore Stranscore Stranscore Stranscore Stranscore Stranscore Stranscore Stranscore Stranscore Stranscore Stranscore Stranscore Stranscore Stranscore Stranscore Stranscore Stranscore Stranscore Stranscore Stranscore Stranscore Stranscore Stranscore Stranscore Stranscore Stranscore Stranscore Stranscore Stranscore Stranscore Stranscore Stranscore Stranscore Stranscore Stranscore Stranscore Stranscore Stranscore Stranscore Stranscore Stranscore Stranscore Stranscore Stranscore Stranscore Stranscore Stranscore Stranscore Stranscore Stranscore Stranscore Stranscore Stranscore Stranscore Stranscore Stranscore Stranscore Stranscore Stranscore Stranscore Stranscore Stranscore Stranscore Stranscore Stranscore Stranscore Stranscore Stranscore Stranscore Stranscore Stranscore Stranscore Stranscore Stranscore Stranscore Stranscore Stranscore Stranscore Stranscore Stranscore Stranscore Stranscore Stranscore Stranscore Stranscore Stranscore Stranscore Stranscore Stranscore Stranscore Stranscore Stranscore | | | NGS Com NGS Form The All Sectors All All All All All All All All All All | The second secon |
| Normalization Normalization 0 | | | | NAME NOT Furm | Winterstations Winterstations Winterstation Winters |
| Image: Strategy of the strate | | | | NOT Form | Construction of the second secon |
| Normet in the second s | | | | Alanta Alf Funna Alf Funna Alf Alf Funna Alf Alf Alf Funna Alf Alf Alf Alf Alf Alf Alf Alf Alf Alf | Workersteinsmann Wirkersteinsmann Wirkersteinsmannn Wirkersteinsmann Wirkersteinsmann Wirkersteinsmann |
| A constrained on the second of | | | | Alanta Alf Funna Alf Funna Alf Alf Funna Alf Alf Alf Funna Alf Alf Alf Alf Alf Alf Alf Alf Alf Alf | Construction of the second secon |
| Image: Section of the section of t | | | | NAME NOT Form | Constructions Construction |
| statement max | | | | NOT Form | Al Consequence of the Conse |
| I a de forma de la construcción | | Control Contro | | NAME ADD Funk | Construction of the second secon |
| Notification Image: Control of the second seco | | | | NOT Funn | Alignment of the second s |
| | | | | NARD NGC Form | Alignment of the second s |
| A Contraction and | | | | NOT Fun NOT Fun The Construction States (Not Second Sec | Alignment of the second s |
| I THE MALE AND A THE AND A | | | | NATE OF Form | Alignment of the second s |
| Management Portal | | | | NOT Fun Not function States () () () () () () () () () (| Alignment of the second s |
| Management Portal | | | | NOT Com NOT Com The Company of the | Alignment of the second s |
| | | A A A A A A A A A A A A A A A A A A A | | | Alexandream A |

Fig 1. Illustration of the four components of the KABS mobile phone application platform used to report domestic and wild animal disease in Kenya.

https://doi.org/10.1371/journal.pone.0244119.g001

| Syndrome | Definition | Associated diseases |
|--------------------------|-----------------------------------------------------------------------------------------------------------------------------------|--------------------------------------------------------------------------------------|
| Abortion | Termination of pregnancy after organogenesis is complete but before the expelled fetus can survive | RVF, brucellosis, BVD, BT, campylobacteriosis, Q fever, leptospirosis, toxoplasmosis |
| Sudden death | Unexplained death in healthy animals within 12–24 hours without prior illness or symptoms | Anthrax, heart water, ECF, black quarter, RVF |
| Hemorrhagic | Non-traumatic bleeding that can occur internally and blood leaks through natural orifices | RVF, ASF, hemorrhagic septicemia, leptospirosis |
| Neurologic | Behavioral changes, seizures, tremors, ataxia, aggression, excessive salivation, vocalization, and paralysis of one or more limbs | Rabies, BSE, heartwater, anaplasmosis, babesiosis, tetanus, Scrapie, NCD |
| Respiratory | Difficult breathing, coughing, wheezing, sneezing and eye and nasal discharges. | CCPP, CBPP, ASF, trypanosomiasis, IB, PPR, ECF, CRD |
| Gastrointestinal | Diarrhoea, vomiting or abdominal pain | ECF, PPR, NCD, ASF, blackquarter, Johne's disease, rinderpest, IBD |
| Cutaneous | Scaly skin, hair loss, changes in pigmentation or visible growths | LSD, sheep pox, goat pox, and camel pox, bovine papillomatosis, fowl pox |
| Animal bites | Bite that results in bruising or deep wound | Rabies, snake bites |
| Oral and foot lesions | Vesicles, ulcerations and erosion of oral and nasal mucosa, tongue, coronary band or teats | FMD,VS, PPR, bluetongue, orf |

| Table 1. Syndromes in domestic animal | s automatically reporte | d through KABS mobil | e phone applicat | ion in Kenya, 2017–2019. |
|---------------------------------------|-------------------------|----------------------|------------------|--------------------------|
|---------------------------------------|-------------------------|----------------------|------------------|--------------------------|

ASF = African swine fever, BSE = bovine spongiform encephalopathy, BT = Bluetongue, BVD = bovine viral diarrhea, CBPP-contagious bovine pleuropneumonia, CCPP = contagious caprine pleuropneumonia, CRD = chronic respiratory disease, ECF = East coast fever, FMD = foot and mouth disease, IB = infectious bronchitis, IBD = infectious bursal disease, LSD = Lumpy skin diseases, PPR = Peste des petits ruminants, NCD = Newcastle disease, RVF = Rift valley fever, VS = vesicular stomatitis.

https://doi.org/10.1371/journal.pone.0244119.t001

ND-1 and zero report forms) in the application. Since the Kenya Wildlife Service (KWS) did not have a disease surveillance system, we jointly developed a wildlife disease-reporting tool. Working with veterinarians from the KDVS and KWS, two separate lists of domestic animals (Table 1) and wildlife (Table 2) disease syndromes for reporting were developed. Selection of reporting syndromes was guided by the World Organization for Animal Health's (OIE) list of notifiable diseases, important trans-boundary animal diseases in sub-Saharan Africa, and endemic and emerging zoonotic diseases in the region [19].

Table 2. Syndromes in wildlife automatically reported using KABS mobile phone application in Kenya, 2017–2019.

| Syndrome | ndrome Description | |
|-------------------------------|------------------------------------------------------------------------------------------------|----------------------------------|
| Death | Animals found dead with or without any prior sign of disease | Anthrax, AI, NCD |
| Cutaneous/skin lesions | Animal with multiple lumps, hair loss, pox lesions on the body | Mange, pox lesions |
| Growths | Any abnormal protrusions (swellings) on the skin surface | Warts, tumors, abscesses, pox |
| Respiratory | Animal having difficulty breathing, has a cough, sneezing, wheezing or eye and nasal discharge | Pneumonia |
| Severe emaciation | Abnormally thin and weak | |
| Diarrhoea | Passing of loose stool, more frequently than normal resulting in matting in perianal area | |
| Lameness, hyper salivation | Visible limping, excessive drooling of saliva | FMD, VS, rabies |
| Aggression | Unusual signs of aggression, attacking humans and biting objects | Rabies |
| Blindness | Vision loss exhibited by loss of orientation and direction | Rinderpest |

AI = avian influenza, FMD = foot and mouth disease, NCD = Newcastle disease, VS = vesicular stomatitis.

https://doi.org/10.1371/journal.pone.0244119.t002

The ND-1 report form was used to report the presence of nine domestic animal disease syndromes from domestic animals (Table 1), whereas the zero report form reported the absence of important transboundary diseases including RVF, Rinderpest, Peste des petit ruminants (PPR), contagious caprine pleuropneumonia (CCPP), contagious bovine pleuropneumonia (CBPP), and avian influenza. The wildlife disease reporting form reported nine wildlife disease syndromes (Table 2). Given the diversity of wildlife species in East Africa (>2000 different animal species), we categorized them into five broad groups for reporting purposes; herbivores, carnivores, avian, aquatic mammals, and non-human primates. Under each group, important animal species were identified and included in a drop-down menu.

Data security

The KDVS received, stored, and managed all data, with exclusive rights to grant access. Accessing the reporting portal required approval, thus limiting end-user access to data from one or more counties (i.e., for local/regional monitoring) while allowing national leaders access to national data. The Veterinary Epidemiology and Economic Unit at KDVS approved all requests for new accounts, which came with personal identifiers of the end-user for verification of reports. Only the senior surveillance officers of the KDVS and the Kenya Wildlife Services, and county directors of veterinary services could view all data, while sub-county officers and end-users viewed data from their localities.

Disease data collection, transmission, and feedback to end-user

Using the KABS data collection interface, a surveillance officer could select and complete the appropriate disease report tool during any farm (livestock) or wildlife conservation (wildlife) visit anywhere in the country. A definition of each disease syndrome was available in the surveillance tool to ensure homogeneity of data collected (Tables 1 & 2). Among data collected were geographical coordinates, animal species, number at risk and affected, and provisional diagnosis. A surveillance officer was able to enter data in KABS when in areas with no internet connectivity, allowing these data to be transmitted to the server once internet connectivity was regained.

Submitted data were received and stored at the KDVS central server at Kabete, Nairobi, and backed up on the Kenya Ministry of Agriculture, Livestock, and Fisheries central database in Nairobi. The KAB dashboard had an automated analytical tool designed to aggregate data and create spatial maps of the syndromic data, displayed as frequency histograms, tables, and maps, and automatically distributed to end-users for action, and to senior regional and national animal health officers (**Fig 1**). Due to initial bandwidth limitation, roll out of the feedback module started in January 2020. The reporting portal also provided capabilities for user-driven filtration of data to a certain date or region of the country, including downloading of the raw data for further analysis.

User training

To be recruited and trained, animal surveillances officers from both government and private sectors needed to have a personal android-based smart phone. The five-day training included hands-on sessions to download the application, create user accounts, and input data using simulated scenarios. The KABS application was initially piloted in three counties, and feedback used to make improvements before rollout to the rest of the country. Immediately after each training session, a WhatsApp group of the users was maintained for 3 months to promote timely troubleshooting and experience sharing by system users (WhatsApp Ince, Mountain View California, USA). Between April 2017 the end of December 2020, we had trained

domestic animal surveillance officers from 35 of the 47 counties in Kenya, and wildlife officers from all wildlife conservations in the country.

Data analysis

We analyzed the uptake of the KABS application among the trained surveillance officers to determine its acceptance. To determine improvement in reporting domestic animal diseases, we compared reporting one year before (data collected in fiscal year 2016/ 2017) and one year after (data collected in fiscal year 2018/ 2019) the introduction of KABS in six counties. These data were exported into the R statistical package and compared using interrupted time series ITS) approach [20]. For ITS, a time series of reporting of livestock and wildlife syndromes was used to establish an underlying trend, which was 'interrupted' by the roll-out of KABS against a counterfactual scenario in the absence of the intervention. In addition, descriptive analysis of domestic and wild animal disease data collected through the application was performed. No systematic wildlife disease data were collected prior to introduction of KABS to enable comparison of reporting rates.

Ethical approval

The development and rolling out of KABS application were led by the KDVS and approved by the Kenya Ministry of Agriculture, Livestock and Fisheries as non-research.

Results

Uptake of KABS application

By December 2020, 697 domestic animal health officers from 35 out of 47 counties had been trained on KABS, including 502 (72.0%) government and 195 (28.0%) private animal health professionals. Of those trained, 95% (N = 662) downloaded and installed the application into their smartphones. Among those who installed, 72.1% (477/662) submitted a report through the application within 3 months, including 75.8% (357/471) government and 62.8% (120/191) private animal health professionals. We trained 47 wildlife officers including veterinarians and research scientists; 42 (89.4%) of them from the government and five (10.6%) from private sector. All trained wildlife officers installed the application into their smartphones; and 57.4% (27/47) submitted a report through the application within 3 months.

Spatial and temporal trends on disease reporting

To assess the impact of KABS rollout on disease reporting in domestic animals, we compared number and spatial distribution of reports received from six counties where KABS reporting had occurred for at least 12 months, including Bomet, Kilifi, Kwale, Nandi, Makueni, and Siaya. As shown in **Fig 2** there was 2- to 14-fold increase in number of reports upon introduction of KABS across the six counties when compared to the previous year (relative risk = 14, confidence interval 13.8–14.2; p<0.001)). Similarly, reports were more spatially distributed indicating that areas under effective surveillance had been broadened (**Fig 3**).

Summary of reported domestic and wild animal disease syndromes

As of December 2019, 11,399 domestic and 205 wild animal disease reports were received through KABS. All reports were submitted and received within 24 hours of surveillance officer collection. Kenya has 146.6 million food animals, including 57.9 million poultry, 35.1 million goats, 27.4 million sheep, 20,9 million cattle, 4.7 million camels, and 0.6 million pigs. These food animals accounted for >90% of the reports, including cattle (51.4%), goats (25.6%), sheep



Fig 2. Frequency of disease reporting before (blue line) and after (red line) KABS mobile phone application introduction in Bomet, Kilifi, Kwale, Makueni, Narok, and Siaya counties of Kenya.

https://doi.org/10.1371/journal.pone.0244119.g002

(8.7%), and chicken (6.5%) (Table 3). Camel and pig reports were low and comparable to those observed from non-food animals (dogs, cats, and donkeys). In cattle, sheep, goats, and chicken, respiratory syndromes reports accounted for >50% of the reports, followed by gastro-intestinal and skin conditions, and death (Fig 4).

Among wildlife, herbivores including zebra, buffalos, elephants, giraffes, and antelopes accounted for >60% of the reports, followed by carnivores (lions, cheetahs, hyenas, jackals, and wild dogs) with approximately 20% of the reports (Table 3). Deaths, traumatic injuries, and skin conditions were the most reported syndromes in wildlife (Fig 5).

Discussion

KABS is among the first electronic disease surveillance reporting applications to be rolled-out nationwide in SSA, providing near-real-time (within 24 hours) animal disease data collection

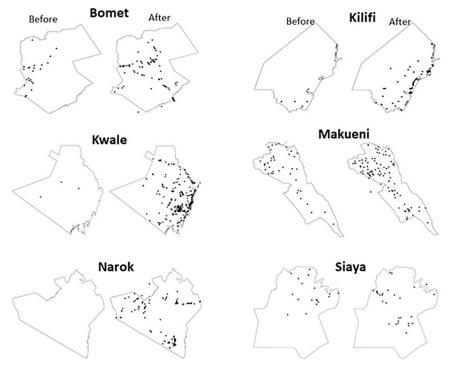


Fig 3. Spatial distribution of disease reporting before and after KABS mobile phone application introduction in Bomet, Kilifi, Kwale, Makueni, Narok, and Siaya Counties of Kenya.

https://doi.org/10.1371/journal.pone.0244119.g003

and transmission that enhanced early detection of disease events. Within three years of introduction (2017–2020), the application had been rolled out in >70% of the country, including the entire wildlife sector. The effectiveness of application was demonstrated in 2018 when KABS detected a RVF outbreak that affected livestock and humans across three counties [21]. Disease surveillance in the domestic animal sectors in Kenya and SSA has been primarily

| Domestic animals | | | | Wildlife | | |
|------------------|----------------|------|--------------------------------------|----------------|------|--|
| Species | No. of reports | % | Species/Group | No. of reports | % | |
| Cattle | 5861 | 51.4 | Zebras | 30 | 14.6 | |
| Goats | 3044 | 26.7 | Buffaloes | 27 | 13.2 | |
| Sheep | 995 | 8.7 | Elephants | 26 | 12.7 | |
| Chicken | 740 | 6.5 | Giraffes | 24 | 11.7 | |
| Dogs | 466 | 4.1 | Lions | 22 | 10.7 | |
| Camels | 114 | 1.0 | Antelopes (gazelles, eland, dik-dik) | 21 | 10.2 | |
| Donkeys | 83 | 0.7 | Monkeys | 19 | 9.3 | |
| Pigs | 68 | 0.5 | Birds | 12 | 5.9 | |
| Cats | 28 | 0.2 | Cheetahs | 9 | 4.4 | |
| Total | 11399 | | Hyenas, jackals, wild dogs | 9 | 4.4 | |
| | | | Crocodiles & fish | 3 | 1.5 | |
| | | | Warthogs | 2 | 1.0 | |
| | | | Rhinos | 1 | 0.5 | |
| | | | Total | 205 | | |

Table 3. Number of disease reports from domestic and wild animals using KABS mobile phone application in Kenya, 2017–2019.

https://doi.org/10.1371/journal.pone.0244119.t003

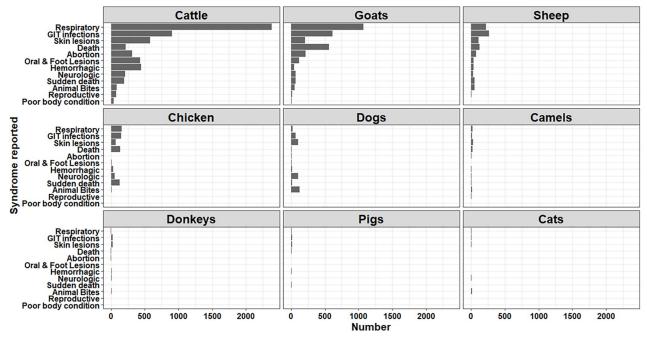
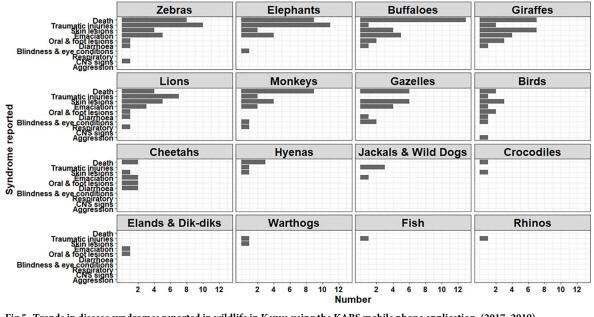


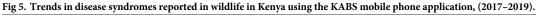
Fig 4. Trends in disease syndromes reported in domestic animals in Kenya using the KABS mobile phone application, (2017-2019).

https://doi.org/10.1371/journal.pone.0244119.g004

paper-based, whereas the wildlife sectors rarely conducted routine disease surveillance and reporting. Therefore, the roll out of KABS in the wildlife sector represented a major milestone and an opportunity for detecting and responding to diseases before spillover to livestock and humans.

The high installation rate of KABS by domestic animal health officers (>95%) reflected both the acceptance of the application and dominance of android smartphones in the market.





https://doi.org/10.1371/journal.pone.0244119.g005

Over 70% of the officers submitted a report within three months of training, rates comparable to those observed when a similar system was rolled out in the United States [18]. Similarly in the wildlife sector, there was 57% reporting by veterinarians and research officers. By using their own phone for surveillance, and data capture tools routinely used, the application became easier to accept by all cadres of animal health professionals interested in reporting disease. The rapid submission of data and automated analytic capability allowed generation of reports for immediate feedback to the end users for action. This feedback should be a motivation to keep reporting [18].

For the government of Kenya, KABS addressed several long-standing challenges. First, the application was open-source and free, removing the cost constraints presented by previous applications. The only cost was associated with customizing the application to the Kenya animal disease surveillance system and training. Second, the data were stored and managed by the government of Kenya, providing important assurance to the country on ownership and security. Third, the application was user friendly, in part because the data collection tools were familiar, and syndromes selected for reporting covered important and notifiable transboundary animal diseases that the government was required to report. Reports were submitted immediately, eliminating the lag time experienced with other systems that require an additional step of data compilation, and thus enhancing Kenya's ability to submit data to the OIE in a timely manner [3,22–24]. Further, the application worked well in remote areas with no internet connectivity, allowing login and data collection while offline and automatic transmission of results to the KDVS once connectivity was restored. The automated collection of geographic coordinates of reported disease events enhanced follow-up by the county and national animal health officers.

The rollout of KABS resulted in up to 10-fold increase in reporting and an exponential increase in spatial distribution of reports. In contrast with the previous animal disease reporting system that relied on government officers, we recruited both government and private animal health professionals as surveillance officers, resulting in an increased rate of reporting and a broader spatial distribution of reports. In fact, we think that the increase was limited by the number of surveillance officers trained in each county. Our team is developing a training-of-trainers program that provides training materials to the current surveillance officers in each county to encourage them to train others for broader usage. The cumulative monthly reporting across the country varied, increasing during the April to June and September to November rainy seasons, and decreasing during the December to March and July to August dry seasons (Fig 2). This trend is similar to those reported over the years by the government of Kenya; however, the overall magnitude of reports has increased [23]. The low reporting in certain areas (e.g. western Kilifi) was low because the region is not inhabited by humans and livestock but instead occupied by a national park.

As shown in Fig 4 the number of reports were higher for food animals, particularly cattle, goats, sheep, and chicken than for non-food animals (dogs, cats, donkeys). Similar trends have been reported in other studies, associated with farmers attaching greater social-economic value to these animals [24]. Among wildlife, the variable number of reports across species is likely due to several factors including the size of animal populations, higher number of surveil-lance officers in some conservation areas, and the ease of sighting and observing some species. Thus, it was easier to sight, observe and report disease conditions in larger terrestrial wild mammals (elephants, buffalos, zebras, giraffes, lions) than in birds and aquatic animals. Respiratory, gastrointestinal, and cutaneous syndromes were the most reported among all domestic animals, whereas death, cutaneous lesions, traumatic injuries and emaciations were the most common conditions among wildlife.

The project had some limitations. The required ownership of android smartphone for reporting officers eliminated those lacking this application from training and reporting. Adding a testing and diagnosis module to the application will improve its utility in both domestic and wild animal sectors. Broader use of the application in SSA can be enhanced by linking KABS reports to the human health system through the emergency operation centers, thus providing early warning of potential outbreaks of zoonotic infectious diseases from both domestic and wild animals. To realize this step, standardization of syndromic and disease classification across countries and between the human and animal sectors would need to be achieved [25]. The low human capital in the wildlife sector was a setback for increasing the number of disease reports from that sector.

Acknowledgments

We thank the Kenya government domestic and wild animal health officers for supporting the development and rolling out of application. The willingness of the senior leadership at the Kenya Directorate of Veterinary Services to adopt the KABS application as the primary disease-reporting tool was critical.

Disclaimer

The findings and conclusions in this report are those of the authors and do not necessarily represent the official position of the United States' Centers for Disease Control and Prevention, United States' Department of Agriculture or the Government of Kenya.

Author Contributions

- **Conceptualization:** M. Kariuki Njenga, Lindsey Holmstrom, Keith Biggers, Austin Riddle, Isaac Lekolool, Eric Osoro, Peninah Munyua.
- Data curation: Naomi Kemunto, Samuel Kahariri, Mathew Muturi, Athman Mwatondo.
- Formal analysis: M. Kariuki Njenga, Naomi Kemunto, Lindsey Holmstrom, John Gachohi, Eric Osoro.
- Funding acquisition: M. Kariuki Njenga, Rinah Sitawa, Michael Apamaku, Marc-Alain Widdowson, Peninah Munyua.

Investigation: John Gachohi, Mathew Muturi, Francis Gakuya, Eric Osoro.

Methodology: M. Kariuki Njenga, Harry Oyas, Keith Biggers, Austin Riddle, Mathew Muturi, Athman Mwatondo, Francis Gakuya, Isaac Lekolool, Eric Osoro, Marc-Alain Widdowson, Peninah Munyua.

Project administration: M. Kariuki Njenga, Isaac Lekolool, Peninah Munyua.

Resources: M. Kariuki Njenga, Rinah Sitawa, Michael Apamaku.

Software: Keith Biggers, Austin Riddle.

- Supervision: M. Kariuki Njenga, Harry Oyas, Athman Mwatondo, Francis Gakuya, Marc-Alain Widdowson.
- Validation: M. Kariuki Njenga, Keith Biggers, Austin Riddle, Francis Gakuya, Marc-Alain Widdowson.

Visualization: Harry Oyas.

Writing – original draft: M. Kariuki Njenga, Mathew Muturi, Athman Mwatondo, Eric Osoro, Peninah Munyua.

Writing – review & editing: M. Kariuki Njenga, John Gachohi, Mathew Muturi, Athman Mwatondo, Rinah Sitawa, Michael Apamaku, Marc-Alain Widdowson.

References

- Greger M. The human/animal interface: emergence and resurgence of zoonotic infectious diseases. Crit Rev Microbiol. 2007; 33: 243–299. https://doi.org/10.1080/10408410701647594 PMID: 18033595
- Jones KE, Patel NG, Levy MA, Storeygard A, Balk D, Gittleman JL, et al. Global trends in emerging infectious diseases. Nature. 2008; 451: 990–993. https://doi.org/10.1038/nature06536 PMID: 18288193
- **3.** Food and Agriculture Organization. Challenges of animal health information systems and surveillance for animal diseases and zoonoses. 2011. Available: http://www.fao.org/3/i2415e/i2415e00.pdf.
- Gates MC, Holmstrom LK, Biggers KE, Beckham TR. Integrating novel data streams to support biosurveillance in commercial livestock production systems in developed countries: challenges and opportunities. Front Public Hlth. 2015; 3: 74. https://doi.org/10.3389/fpubh.2015.00074 PMID: 25973416
- Christaki E. New technologies in predicting, preventing and controlling emerging infectious diseases. Virulence. 2015/06/11. 2015; 6: 558–565. https://doi.org/10.1080/21505594.2015.1040975 PMID: 26068569
- McElwain TF&, Thumbi SM. Animal pathogens and their impact on animal health, the economy, food security, food safety and public health. Rev Sci Tech Off Int Epiz. 2017; 36: 423–433. https://doi.org/10. 20506/rst.36.2.2663 PMID: 30152474
- Allen T, Murray KA, Zambrana-Torrelio C, Morse SS, Rondinini C, Di Marco M, et al. Global hotspots and correlates of emerging zoonotic diseases. Nat Commun. 2017; 8: 1124. <u>https://doi.org/10.1038/s41467-017-00923-8 PMID: 29066781</u>
- Morse SS. Factors in the emergence of infectious diseases. Emerg Infect Dis. 1995. <u>https://doi.org/10.3201/eid0101.950102</u> PMID: 8903148
- 9. Kenya Directorate of Veterinary Services. Annual Livestock Disease Reports. Kabete, Nairobi; 2019.
- Asiimwe C, Gelvin D, Lee E, Ben Amor Y, Quinto E, Katureebe C, et al. Use of an innovative, affordable, and open-source short message service-based tool to monitor malaria in remote areas of Uganda. Am J Trop Med Hyg. 2011; 85: 26–33. https://doi.org/10.4269/ajtmh.2011.10-0528 PMID: 21734120
- Robertson C, Sawford K, Daniel SLA, Nelson TA, Stephen C. Mobile phone-based infectious disease surveillance system, Sri Lanka. Emerg Infect Dis. 2010; 16: 1524–1531. <u>https://doi.org/10.3201/</u> eid1610.100249 PMID: 20875276
- Madder M, Walker JG, Van Rooyen J, Knobel D, Vandamme E, Berkvens D, et al. e-Surveillance in Animal Health: use and evaluation of mobile tools. Parasitology. 2012; 139: 1831–1842. https://doi.org/10. 1017/S0031182012000571 PMID: 22717001
- Mtema Z, Changalucha J, Cleaveland S, Elias M, Ferguson HM, Halliday JEB, et al. Mobile Phones As Surveillance Tools: Implementing and Evaluating a Large-Scale Intersectoral Surveillance System for Rabies in Tanzania. PLoS Med. 2016; 13: e1002002. https://doi.org/10.1371/journal.pmed.1002002 PMID: 27070315
- 14. World Bank. Information and Communications for Development 2012: Maximizing Mobile, Washington DC: World Bank. 2012.
- Tomlinson M, Rotheram-Borus MJ, Swartz L, Tsai AC. Scaling Up mHealth: Where Is the Evidence? PLoS Med. 2013; 10: e1001382. https://doi.org/10.1371/journal.pmed.1001382 PMID: 23424286
- 16. Kenya Leads Africa in Smartphone usage. 11 Mar 2019.
- Oyas H, Holmstrom L, Kemunto NP, Muturi M, Mwatondo A, Osoro E, et al. Enhanced surveillance for Rift Valley Fever in livestock during El Niño rains and threat of RVF outbreak, Kenya, 2015–2016. PLoS Negl Trop Dis. 2018; 12: e0006353. https://doi.org/10.1371/journal.pntd.0006353 PMID: 29698487
- Thompson CW, Holmstrom L, Biggers K, Wall J, Beckham T, Coats M, et al. Improving Animal Disease Detection Through an Enhanced Passive Surveillance Platform. Heal Secur. 2016; 14: 264–71. <u>https://doi.org/10.1089/hs.2016.0016 PMID: 27419928</u>
- World Organization for Animal Health (OIE). OIE Listed diseases, infections and infestations in force in 2020. [cited 28 Sep 2020]. Available: https://www.oie.int/animal-health-in-the-world/oie-listed-diseases-2020/.

- 20. Hudson J, Fielding S. Ramsay CR. Methodology and reporting characteristics of studies using interrupted time series design in healthcare. BMC Med Res Methodol 2019; 19, 137. https://doi.org/10. 1186/s12874-019-0777-x PMID: 31272382
- 21. Hassan A, Muturi M, Mwatondo A, Omolo J, Bett B, Gikundi S, et al. Epidemiological investigation of a Rift Valley fever outbreak in humans and livestock in Kenya, 2018. Am J Trop Med Hyg. 2020;In Press.
- 22. Kenya Directorate of Veterinary Services. Annual Livestock Disease Reports. Kabete, Nairobi; 2017.
- 23. Kenya Directorate of Veterinary Services. Annual Livestock Disease Report. Kabete, Nairobi; 2013.
- 24. Thumbi SM, Njenga MK, Otiang E, Otieno L, Munyua P, Eichler S, et al. Mobile phone-based surveillance for animal disease in rural communities: Implications for detection of zoonoses spillover. Philos Trans R Soc B Biol Sci. 2019; 374. https://doi.org/10.1098/rstb.2019.0020 PMID: 31401960
- 25. Dórea FC, Vial F. Animal health syndromic surveillance: a systematic literature review of the progress in the last 5 years (2011–2016). Vet Med (Auckland, NZ). 2016; 7: 157–170. <u>https://doi.org/10.2147/VMRR.S90182 PMID: 30050848</u>