BMJ Open Identifying patterns of noncommunicable diseases in developed eastern coastal China: a longitudinal study of electronic health records from 12 public hospitals

Dehua Yu,¹ Jianwei Shi,^{1,2} Hanzhi Zhang,¹ Zhaoxin Wang,^{1,2} Yuan Lu,¹ Bin Zhang,¹ Ying Pan,¹ Bo Wang,¹ Pengfei Sun²

ABSTRACT

f
 Objective Few studies have examined the spectrum and trends of non-communicable diseases (NCDs) in inpatients in eastern coastal China, which is transforming from an industrial economy to a service-oriented economy and is the most economically developed region in the country. This study aimed to dynamically elucidate the spectrum and characteristics of severe NCDs in eastern coastal China by analysing patients' longitudinal electronic health records (EHRs).

Setting To monitor the spectrum of NCDs dynamically, we extracted the EHR data from 12 general tertiary hospitals in eastern coastal China from 2003 to 2014. The rankings of and trends in the proportions of different NCDs presented by inpatients in different gender and age groups were calculated and analysed.

Participants We obtained a total sample of 1 907 484 inpatients with NCDs from 2003 to 2014, 50.05% of whom were men and 81.53% were aged 50 years or older. Results There was an increase in the number of total NCD inpatients in eastern coastal China from 2003 to 2014. However, the proportion of chronic respiratory diseases and cancer inpatients decreased over the 12-year period. Compared with men, women displayed a significant increase in the proportion of mental and behavioural disorders (p<0.001) over time. Additionally, digestive diseases and sensory organ diseases significantly decreased among men, but not women. The older group accounted for a larger and growing proportion of the NCD inpatients, and the most common conditions in this group were cerebral infarctions. coronary heart disease and hypertension. In addition, the proportion of 21-year-old to 50-year-old inpatients with diabetes, blood diseases or endocrine diseases skyrocketed from 2003 to 2014 (p<0.001).

Conclusions The burden of inpatients' NCDs increased rapidly, particularly among women and younger people. The NCD spectrum observed in eastern coastal China is a good source of evidence for developing prevention guides for regions experiencing transition.

INTRODUCTION

In recent years, an epidemiological shift in morbidity and mortality from infectious

Strengths and limitations of this study

- The concept of using longitudinal electronic health records to document the proportion of noncommunicable disease (NCD) admissions in eastern coastal China hospitals can provide a reasonably simple and precise method of examining NCD trends over time.
- This evidence provides a good foundation for the development of NCD prevention guides or policies for similar developing regions that are undergoing or will undergo an economic transformation.
- The generalisability and reliability of the findings of this study are a concern, and more hospitals from other parts of China should be included in future studies to make a persuasive comparison.

diseases and malnutrition to non-communicable diseases (NCDs) has occurred in many countries, including China.^{1–3} NCDs have become the major causes of death in China and globally. According to the 2012 WHO data repository, 87% of deaths in China were associated with NCDs.¹ The Global Burden of Disease Study (GBD) revealed that of the 8.3 million deaths in China in 2010, 7.0 million resulted from NCDs.³ Stroke, ischaemic heart disease, cancers and chronic obstructive pulmonary disease are now the leading causes of premature death in China, and the burden of these diseases is substantial.⁴

Previous research on the epidemiological patterns of NCDs in China has primarily focused on the entire nation or cross-sectional studies of specific regions.^{1–6} However, both the WHO and the GBD have acknowledged that a national analysis conducted in a country as large and diverse as China can mask substantial variations in key outcomes.^{3 5} In addition, few studies have examined the NCD

et al. Identifying patterns of non-communicable diseases in developed eastern coastal China: a longitudinal study of electronic health records from 12 public hospitals. *BMJ Open* 2017;7:e016007. doi:10.1136/ bmjopen-2017-016007

To cite: Yu D. Shi J. Zhang H.

Prepublication history for this paper is available online. To view these files, please visit the journal online (http://dx.doi. org/10.1136/bmjopen-2017-016007).

DY and JS are co-first authors.

Received 18 January 2017 Revised 5 June 2017 Accepted 12 June 2017



¹Department of General Medicine, Yangpu Hospital, Tongji University School of Medicine, Shanghai, China ²Tongji University School of Medicine, Shanghai, China

Correspondence to Dr Zhaoxin Wang; supercell002@sina.com spectrum in inpatients, which can reflect the severe state of NCDs. In this study, we conducted a longitudinal study of NCD patterns in five provinces in eastern coastal China: Shandong, Jiangsu, Zhejiang, Shanghai and Guangdong provinces. Geographically speaking, these provinces are located in the three most productive and dynamic regions of China: the Bohai Sea, the Yangtze River Delta and the Pearl River Delta. The gross regional domestic product in these five provinces accounts for approximately half that of the 32 provinces/autonomous regions/municipalities in China. These provinces' gross domestic product (GDP) per capita far exceeded the average value in China from 2005 to 2014⁷ and was similar to the GDP of other developed countries in Asia. Moreover, since the 2000s, this region has experienced dramatic changes in both the economic and health sectors.⁸ According to the Health Statistics Yearbook, in 2015, the average life expectancy in eastern coastal China was around 78 years old, which is greater than the national average of approximately 76 years old.⁷ Due to the rapid urbanisation, economic development and population ageing in eastern coastal China, NCDs and disabilities are becoming more prevalent,¹³ and the spectrum of inpatients' diseases in this area is speculated to largely differ from that in other regions of China. More specific guidelines for preventing and curing NCDs that are tailored to the disease patterns observed in eastern coastal China must be developed.

In exploring disease patterns, particularly in longitudinal studies based on a large sample, secondhand data may be regarded as a good source. In particular, data from hospitals' electronic health record (EHR) systems have unique advantages. For instance, Upshur et al applied time series methods to a population-based retrospective cohort for the 52 most common causes of hospital admissions in the province of Ontario from 1988 to 2001 and showed that hospital admissions displayed systematic patterns that are understandable, predictable and reasonably accurate.⁹ Using data from the admission and discharge/death register, Sani et al¹⁰ conducted a 3-year review of mortality patterns. Their result supported the emerging trend of a combined burden of communicable diseases and NCDs. In China, disease surveillance is conducted by the National Disease Surveillance Points System, which was founded in 1978; however, this system reports primarily on communicable diseases and reports on only a small subset of NCDs, such as cancer.^{11 12} Given these factors, the current study used the hospital-based EHR system as a data source. This relatively new database compiles clinical information from a large number of patients in a computationally accessible form. The EHR system provides us with a unique opportunity to elucidate the relatively severe NCD epidemiology and includes a diverse array of NCDs.¹³

The aim of this study was to dynamically elucidate the spectrum and characteristics of severe NCDs in eastern coastal China by analysing hospitals' longitudinal EHR data. The results can provide insight into the aetiology of NCDs and aid in the development of evidence-based clinical guidelines for preventing and curing NCDs. In addition, the distribution of NCDs in eastern coastal China can inform the development of clinical guidelines for NCDs in other regions or countries in transition.

METHODS

Study design and data collection

Longitudinal data (2003–2014) on NCDs were extracted from the EHR systems of 12 general tertiary hospitals in Shandong (two hospitals), Jiangsu (two hospitals), Zhejiang (two hospitals), Shanghai (three hospitals) and Guangdong provinces (three hospitals).

A multistage sample was obtained. To obtain a representative sample, when choosing the sites, we first selected three cities that represented high, middle and low socioeconomic statuses, as defined by GDP level, in each of the five provinces. Second, in each city, we selected the largest general tertiary hospital, resulting in 15 sampled hospitals. However, we did not obtain consent from three tertiary hospitals in some cities in Shandong, Jiangsu and Zhejiang provinces due to political reasons regarding EHR data collection. In China, EHR data are not openly available but can be obtained from consenting hospitals with the help of health authorities. However, for several reasons, the health authorities cannot support us in the future. Thus, 12 general tertiary hospitals were included in the study. In this study, one hospital in Shandong Province in the low-socioeconomic group, one hospital in Jiangsu Province in the middle socioeconomic group and one hospital in Zhejiang Province in the high group were missing from the dataset. However, due to the distribution of the missing hospitals, it was thought that lack of participation of these hospitals would not influence the final results. In most large cities in China, EHRs have used a uniform version composed of two parts since 2001. The first part contains the patients' personal information, including their gender, age, identification card number, profession, address and so on. This information is usually provided by the patients or their family. The second part contains the inpatients' hospitalisation information, including their diagnosis code, discharge status, pathologic diagnosis (if possible), operation code (if possible) and so on. This information is provided by the patient's physician, which ensures its reliability. In terms of the diagnosis code, each inpatient is coded with an ICD-9 disease code by their physician. In addition, the GBD has well defined categories for NCDs. Therefore, we extracted the inpatients' NCDs using their ICD-9 codes and classified them into different categories.

We selected tertiary hospitals for this study. In China, hospitals are classified into three categories according to their major functions. Although community institutions are intended to serve as gatekeepers, a patient's freedom to select medical facilities and doctors is not restricted by policies or health insurance coverage. Consequently, patients with acute or chronic diseases frequently visit the higher tier, more sophisticated or specialised and 6

more expensive hospitals rather than community health centres, and many of the community health centres do not have hospital beds. In addition, their EHR systems are defective and incomplete, limiting the use of the information they contain.¹⁴ Typically, the largest tertiary hospitals see most of the patients discharged in their cities.

Study subjects

In this study, information on inpatients with NCDs was extracted from the 2003-2014 hospital EHR data of each hospital, and only individuals who had been admitted to these hospitals during this period were included. We chose 2003 as the starting point because the first EHR system was formally launched in these hospitals in that year. In our study, the EHR systems of the tertiary hospitals include the admission information of patients who received their first diagnosis of an NCD between 2003 and 2014. We excluded any duplicated patients by searching and analysing their identification card number in the EHRs. In addition, because these hospitals may also attract patients from other districts or provinces, the inclusion criteria stipulated that participants must have a fixed address in the relevant region, regardless of whether they were registered or non-registered residents. After excluding non-residents, NCD information for a total of 1 907 484 inpatients was stripped of identifying information and extracted from the hospitals' EHR systems. These patients were admitted to a variety of hospital divisions, and according to the ICD-9 and GBD NCD classification, we extracted the NCD patients from all of the inpatients and classified them into various disease groups based on their first-list diagnosis. The final dataset included the residents' basic demographic information (gender and age) and the presence of chronic diseases (disease system/category, disorder and year of admission). Because there was no significant difference in disease spectrum between regions with high, middle and low socioeconomic status within eastern coastal China, we did not include region as a factor.

Statistical analysis

All data were analysed by using SAS Software V.9.20. Basic descriptive statistics were used to analyse the inpatients' personal characteristics (gender, age and year of admission). The NCD systems and the most common disorders within each disease system were ranked according to their relative proportions. The Cochran-Armitage χ^2 test was then used to examine significant increases or decreases in the proportions of NCDs in disease systems across different gender and age groups between 2003 and 2014.

Ethics statement

All research activities were conducted with integrity according to generally accepted ethical principles and were approved by the ethics committees of Tongji University (ref: LL-2016-ZRKX-017). This study presented minimal risk of harm to its subjects, and the data were collected anonymously. None of the inpatients' personal
 Table 1
 Demographic characteristics of inpatients with non-communicable diseases

Variable	Classification	n	%
Gender	Male	954612	50.05
	Female	952872	49.95
Age (years)	0–10	1008	0.05
	11–20	14688	0.77
	21–30	47 484	2.49
	31–40	70164	3.68
	41–50	219060	11.48
	51–60	320172	16.79
	61–70	268176	14.06
	71–80	523452	27.44
	>80	443280	23.24
Year of admission	2003	110796	5.81
	2004	126744	6.64
	2005	127704	6.69
	2006	135972	7.13
	2007	141780	7.43
	2008	145728	7.64
	2009	155220	8.14
	2010	157500	8.26
	2011	171060	8.97
	2012	191004	10.01
	2013	209100	10.96
	2014	234876	12.31
	Total	1 907 484	100.00

information included in the database was available to individuals outside of the research team.

RESULTS

Description of the personal characteristics of inpatients with NCDs

The personal characteristics of the studied population are summarised in table 1. This population included 1 907 484 inpatients with NCDs, 50.05% of whom were men. Most of these patients were aged 50 years or older (81.53%). Furthermore, the number of inpatients with NCDs increased from 2003 to 2014.

Ranking of the disorders in all NCD categories within gender and age groups

The ranks and proportions of all NCDs for each gender group are presented in table 2. Among men, each of the five most common disorders represented more than 4.0% of the total NCDs from 2003 to 2014. The three most frequently occurring disorders among male inpatients were cerebral infarction (12.61%), coronary heart disease (6.94%) and hypertension (6.05%). Similarly, those for women showed that cerebral

Variable	First disease	(%) u	First disease n (%) Second disease n (%)	u (%)	Third disease	(%) u	Fourth disease n (%)	(%) u	Fifth disease n (%)	(%) u
Gender										
Male	Cerebral infarction	120396 (12.61)	Coronary heart disease	66 216 (6.94)	66 216 (6.94) Hypertension	57 708 (6.05)	Chronic obstructive pulmonary disease	53 904 (5.65)	Chronic bronchitis	45252 (4.74)
Female	Cerebral infarction	91 776 (9.63)	Hypertension	65 136 (6.84)	65 136 (6.84) Uterine fibroid	39 564 (4.15)	Coronary heart disease	31 188 (3.27)	Chronic bronchitis	25 776 (2.71)
Age (years)										
0-10	Chronic tonsillitis	264 (16.19)	Redundant prepuce	144 (14.29)	Adenoid vegetation	72 (7.14)	Adenoidal hypertrophy	48 (4.76)	Tonsil hypertrophy	24 (2.38)
11–20	Redundant prepuce	2064 (14.05)	Benign neoplasm of breast	996 (6.78)	Spontaneous pneumothorax	648 (4.41)	Chronic tonsillitis	552 (3.76)	Respiratory failure	444 (3.02)
21–30	Redundant prepuce	4704 (9.91)	Benign neoplasm of breast	2448 (7.51)	Ovarian cyst	3564 (5.16)	Ureteral calculi	1632 (3.44)	Chronic tonsillitis	1032 (2.17)
31–40	Uterine fibroid	5484 (7.82)	Ovarian cyst	3156 (4.50)	Endometrial polyp	2844 (4.05)	Ureteral calculi	2556 (3.64)	Hyperplasia of mammary glands	2268 (3.23)
41–50	Uterine fibroid	25 644 (11.71)	Endometrial hyperplasia	9408 (4.29)	Hyperplasia of mammary glands	8052 (3.68)	Endometrial polyp	7404 (3.38)	Ureteral calculi	5640 (2.57)
51-60	Cerebral infarction	23 124 (7.22)	Coronary heart disease	14 016 (4.38)	Hypertension	12 144 (3.79)	Ureteral calculi	8364 (2.61)	Cerebral haemorrhage	6636 (2.07)
61–70	Cerebral infarction	29 508 (1 1.00)	Coronary heart disease	14 016 (6.30)	Hypertension	13 668 (5.10)	Vertebrobasilar insufficiency	6480 (2.42)	Diabetes	5640 (2.10)
71–80	Cerebral infarction	75972 (14.51)	Hypertension	45 612 (8.71)	Coronary heart disease	38 808 (7.41)	Chronic bronchitis	30720 (5.87)	Chronic obstructive pulmonary disease	25 536 (4.88)
>80	Cerebral infarction	46560 (17.58)	Hypertension	31 488 (10.50)	Coronary heart disease	77 928 (8.51)	Chronic obstructive pulmonary disease	36216 (8.17)	Chronic bronchitis	37 728 (7.10)

6

infarction (9.63%) occurred most frequently. However, hypertension (6.84%) and uterine fibroids (4.15%) were the second and third most frequently occurring NCDs among women, respectively.

Table 2 also shows the ranks of the most frequently occurring disorders across age groups. The older group (>41 years of age) accounted for a larger proportion of NCD inpatients, and the most common conditions in this group were cerebral infarction, coronary heart disease and hypertension. In the 11-year-old to 50-year-old group, urogenital diseases, endocrine diseases and neoplasms including redundant prepuce, benign neoplasm of the breast and endometrial hyperplasia occurred frequently in men and women. In addition, hypertension, chronic obstructive pulmonary disease and diabetes were more common among the elderly than among individuals in the other age groups.

Distribution of NCDs across the different groups from 2003 to 2014

Table 3 shows the changes in the proportions of the 12 NCD categories from 2003 to 2014. A significant decrease in the occurrence of cancer (Z=-20.525, p<0.001), other neoplasms (Z=-20.525, p<0.001), chronic respiratory diseases (Z=-18.290, p<0.001), urogenital diseases (Z=-5.329, p<0.001) and sensory organ diseases (Z=-2.403, p=0.008) was found. In contrast, the proportions of other NCDs increased to various extents over the 12-year period. Notably, the proportion of patients with diabetes and blood and endocrine diseases increased approximately fourfold (from 1.36% to 6.74%).

As shown in figure 1, the 12-year NCD percentages recorded in the hospitals varied widely by gender. The percentage of both men and women who were diagnosed with diabetes or blood and endocrine diseases increased substantially. We found a significant increase in mental and behavioural disorders (Z=5.130, p<0.001), and musculoskeletal disorders (Z=6.896, p<0.001) among women but no significant changes among men. Also, it is worth noting that the percentage of men who were diagnosed with digestive diseases (Z=-4.284, p<0.001) and sensory organ diseases (Z=-3.342, p<0.001) reduced significantly from 2003 to 2014, but there was no significant change for women. In addition, although the proportion of cancer and other neoplasms decreased in women, this decrease was less pronounced than that found in men.

Changes in NCDs proportions across age groups were also examined (figure 2). NCDs were relatively rare among patients aged 10 years or younger, but chronic respiratory diseases occurred most frequently in this group. For 11-year-old to 20-year-old subjects, sensory organ diseases (Z=3.304, p<0.001) and cardiovascular and circulatory diseases (Z=2.090, p=0.018) occurred more frequently over time. We noted the proportions of patients with diabetes or blood and endocrine diseases increased in these two groups and in the below 30-year-old group. For the 41-year-old to 50-year-old group, the number of patients diagnosed with cancer decreased significantly but the proportions of patients with cardiovascular, circulatory (Z=7.918, p<0.001) and digestive diseases (Z=3.086, p<0.01) increased to a greater extent than in the younger population. In the \geq 50-year-old group, the proportion of patients with diabetes or blood and endocrine diseases increased substantially (p<0.001).

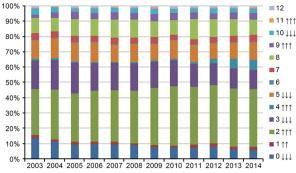
DISCUSSION

By analysing the EHR information of inpatients with NCDs at 12 hospitals in eastern coastal China, our research team was able to elucidate the severe NCD patterns in a relatively unbiased fashion and to confirm that NCDs displayed regional heterogeneity to some extent. The increase in the number of NCD inpatients in eastern coastal China from 2003 to 2014 may be due to several reasons. First, owning to improvements in economics, health insurance and convenient transportation in China, even people with minor diseases may go to larger hospitals because they are equipped with better devices and doctors and do not adhere to strict referral policies. Second, the increase in the number of severe NCD patients appears to mainly result from the higher pressure, lack of exercise and increased air pollution, among other factors in rapidly developed cities,^{14 15} which is consistent with the findings of Allen *et al*¹⁶ who, in a systematic review, showed that NCD behavioural risk factors is well established in high-income countries. For example, high-socioeconomic groups were found to be less physically active and to consume more fats, salt and processed food than low-socioeconomic status individuals.¹⁶

In order of ranks, cardiovascular and circulatory diseases, urogenital diseases, chronic respiratory diseases and digestive diseases were the most common NCDs in this region. In eastern coastal China, severe cardiovascular and circulatory diseases may occur more frequently because of the greater degree of urbanisation and greater proportion of ageing population in the region.²³ Goryakin et al^{17} studied the contribution of urbanisation to NCDs in 173 countries and found that when shifting from rural to urban areas, the average body mass index, total cholesterol level and systolic blood pressure, increased,¹⁷ demonstrating that high urbanisation increases the occurrence of cardiovascular and circulatory diseases, which is in consistent with this study. In addition, the frequency of urogenital diseases (second) and digestive diseases (fourth) in this region is potentially because of the more rapid pace of modern life, more sedentary lifestyle and longer working hours. In our search of existing studies on inpatients with NCDs, we rarely found this spectrum at the top of the list in other regions.¹⁸ However, interestingly, this study revealed that the proportion of chronic respiratory diseases and cancer inpatients decreased over the 12-year period, in stark contrast to the changes in the incidence observed throughout China.^{19 20} Often, previous studies have concluded that the incidence of respiratory diseases is increasing, likely due to ambient air pollution and tobacco use, resulting in tremendous threats

Table 3 Distrib	nution of no	n-commu	unicable di	seases fror	m 2003 to	2014 in the	Distribution of non-communicable diseases from 2003 to 2014 in the total sample (%)	ile (%)							
	2003	2004	2005	2006	2007	2008	2009	2010	2011	2012	2013	2014			
Disorder	n =110796	n =126744	n =127 704	n =135972	n =141 780	n =145728	n =155220	n =157500	n =171 060	n =191 004	n =209100	n =234876	N	p-Value	Trend
Cancer	11.57	10.16	8.15	9.33	8.37	8.28	7.24	7.18	7.19	7.80	6.12	5.78	-20.525	<0.001	$\uparrow\uparrow\uparrow$
Other neoplasms	6.63	8.05	7.43	7.41	5.58	4.55	5.54	4.45	4.67	4.55	4.36	4.01	-20.527	<0.001	$\uparrow \uparrow \uparrow$
Cardiovascular and circulatory diseases	28.30	29.38	29.18	29.52	31.43	33.33	34.68	36.21	35.64	35.65	34.87	34.60	19.861	<0.001	$\downarrow\downarrow\downarrow$
Chronic respiratory diseases	13.43	13.46	13.85	12.98	13.50	12.85	12.52	12.45	11.27	10.89	9.37	9.40	-18.290	<0.001	$\stackrel{\rightarrow}{\rightarrow}\stackrel{\rightarrow}{\rightarrow}$
Diabetes and blood and endocrine diseases	1.36	1.43	1.25	1.26	1.44	1.46	1.35	1.75	1.55	3.67	6.47	6.74	41.268	<0.001	ŢŢ
Digestive diseases	10.54	11.57	10.98	11.24	9.58	10.56	10.00	10.81	10.12	9.67	10.00	10.98	-2.757	0.003	
Mental and behavioural disorders	0.17	0.08	0.23	0.19	0.19	0.13	0.26	0.25	0.16	0.12	0.36	0.25	3.130	0.001	\downarrow
Musculoskeletal disorders	5.44	4.74	4.85	4.64	5.18	4.48	4.58	3.86	4.67	4.54	5.80	6.23	4.668	<0.001	$\downarrow\downarrow\downarrow$
Urogenital diseases	14.97	13.24	15.95	14.93	15.68	14.65	13.29	13.12	15.34	14.81	13.83	12.72	-5.329	<0.001	$\stackrel{\rightarrow}{\rightarrow}\stackrel{\rightarrow}{\rightarrow}$
Neurological disorders	2.25	3.78	4.35	3.96	4.58	5.34	5.33	4.97	4.83	3.49	4.13	4.36	3.915	<0.001	$\downarrow\downarrow\downarrow$
Sensory organ diseases	4.14	3.20	2.69	3.15	3.50	2.97	3.64	3.18	2.84	3.26	3.02	3.15	-2.403	0.008	$\stackrel{\rightarrow}{\rightarrow}$
Congenital anomalies	0.40	0.44	0.28	0.38	0.37	0.26	0.49	0.41	0.32	0.28	0.60	0.63	3.750	<0.001	$\downarrow\downarrow\downarrow$
Skin and subcutaneous disease	0.80	0.47	0.82	0.99	0.59	1.14	1.06	1.35	1.38	1.26	1.08	1.15	7.294	<0.001	$\downarrow\downarrow\downarrow$
-	-			**		×	*								

6



Male

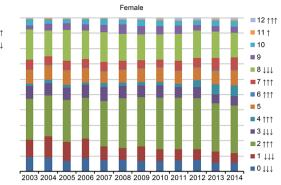


Figure 1 Distribution of non-communicable diseases by gender. 0: cancer, 1: other neoplasms, 2: cardiovascular and circulatory diseases, 3: chronic respiratory diseases, 4: diabetes and blood and endocrine diseases, 5: digestive diseases, 6: mental and behavioural disorders, 7: musculoskeletal disorders, 8: urogenital diseases, 9: neurological disorders, 10: sensory organ diseases, 11: congenital anomalies, 12: skin and subcutaneous diseases. \downarrow : p<0.05, negative trend; $\downarrow\downarrow$: p<0.01, negative trend; $\uparrow\downarrow$: p<0.001, negative trend; $\uparrow\uparrow$: p<0.05, positive trend; $\uparrow\uparrow$: p<0.01, positive trend; $\uparrow\uparrow\uparrow$: p<0.001, positive trend.

to respiratory health.^{3 21} This difference may be a result of the data because the reported incidence also includes mild respiratory diseases. However, the opposite trend found in inpatients in eastern coastal China may have also resulted from this region's transition from a heavy industrial district to a technologically focused area, which has been associated with a substantial reduction in environmental pollution. Moreover, regional public health media campaigns have focused on cancer prevention and the regional government has promoted early screening and the treatment of major cancers since the 2000s, particularly in these developed areas in China where the government can invest more money into public health activities,²² which likely explains the reduced proportion of cancer patients. However, particulate matter PM2.5 air pollution, household pollution, tobacco use, residents' insufficient knowledge of NCD prevention, and so on, remain persistent risk factors in eastern coastal China and deserve considerable attention.^{23 24}

Concerning the distribution of NCDs among the different age groups, we found that the older age group accounted for the largest proportion of individuals with NCDs, with cerebral infarction, coronary heart disease and hypertension being the most common conditions. This result is consistent with the epidemiological features of NCDs^{25 26} and indicates that these NCDs represent a significant burden on the Chinese government. Interestingly, in addition to the nearly fourfold increase in the proportion of older patients suffering from NCDs such as diabetes or blood and endocrine diseases between 2003 and 2014, the proportion of individuals with these diseases between the ages of 30 and 50 also increased significantly. However, this result could have been due to suboptimal nutrient intake and the high level of psychological pressure on the young population in this fast-paced area, a relationship that warrants further attention.

Additionally, the observation that an increasing proportion of women exhibit severe mental and behavioural disorders may indicate that, currently, women in China are employed in the same fast-paced jobs or roles as men.²⁷ to balancing family and work^{28 29} in developed areas or cities, which is undoubtedly challenging for them and may induce the onset of these diseases. These factors imply that specific risk factors for frequently occurring NCDs in different gender groups should be monitored in addition to the diseases or groups that are currently monitored and screened for due to their significant burden. Other frequently occurring NCD diseases and a wider population should also be targeted, such as the prevention and screening of digestive diseases in women or increased preventative measures for diabetes and blood, endocrine, cardiovascular and circulatory diseases among the younger and population. In addition, these observations call for an improvement and greater investment in the prevention and control of NCDs by community health institutions, which has lagged even in the economically well-developed eastern coastal regions of China as well as in China as a whole compared with western countries.³⁰ For instance, community health institutions typically compete with hospitals to attract patients, and only public health physicians (different from general physicians) take the responsibility of providing health education and follow-up visits for NCD patients. According to a survey conducted at a representative community health institution in Shanghai, public health physicians accounted for only 7.94% of total health personnel and are therefore in great shortage. Undoubtedly, reducing the incidence of NCDs and improving national health are significant political and public issues for China.³¹

Furthermore, women are expected to devote more effort

LIMITATIONS

In this study, there were several limitations. First, the sampled hospitals were the largest hospitals in eastern coastal cities. These cities were selected to increase the sample's representativeness of eastern coastal China. However, the generalisability and reliability of the findings are a concern. Because the EHR included a large number of inpatients with NCDs, it was a precise data

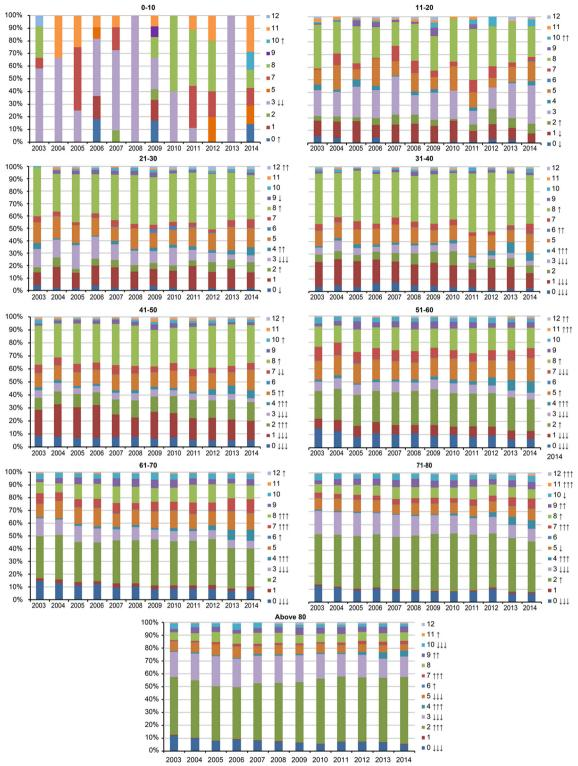


Figure 2 Distribution of non-communicable diseases by age. 0: cancer, 1: other neoplasms, 2: cardiovascular and circulatory diseases, 3: chronic respiratory diseases, 4: diabetes and blood and endocrine diseases, 5: digestive diseases, 6: mental and behavioural disorders, 7: musculoskeletal disorders, 8: urogenital diseases, 9: neurological disorders, 10: sensory organ diseases, 11: congenital anomalies, 12: skin and subcutaneous diseases. \downarrow : p<0.05, negative trend; $\downarrow\downarrow$: p<0.001, negative trend; $\uparrow\uparrow$: p<0.01, positive trend; $\uparrow\uparrow$: p<0.01, positive trend; $\uparrow\uparrow$: p<0.001, positive trend.

source for determining the status of and trends in the occurrence of different diseases. To reduce selection bias, more representative hospitals from each of the cities must be investigated. Second, because socioeconomic data were absent in the EHRs, we were unable to compare the differences in socioeconomic groups in this study. Third, because the period of data collection spanned a long time, there may be some bias related to disease diagnosis <u>6</u>

caused by changes in policy, as well as changes in the availability of new treatments or therapies. Such changes could have resulted in patients with a given condition in the past becoming more or less likely to be inpatients in the present day. Fourth, because few longitudinal studies examining the spectrum of NCDs among many hospitals' inpatients have been conducted in other areas of China, it was difficult to compare the current findings regarding inpatients' NCDs with those in other parts of China.

CONCLUSIONS

In summary, the spectrum of NCD inpatients from 12 hospitals exhibits the severe NCDs condition and spectrum in eastern coastal China to a certain extent. Specific NCDs rapidly increased in women and the younger population over the studied 12-year period, underscoring the importance of healthcare policies or guidelines for developing countries or regions such as China. However, due to the limited generalisability and reliability of this study, stronger support must be obtained through future studies on the spectrum of inpatients' NCDs in eastern coastal China and other regions.

Acknowledgements The authors appreciate the assistance of all the hospitals involved in this research project in collecting the data.

Contributors Conceived and designed the experiments: DY, JS and ZW. Analysed the data: JS, HZ and YL. Contributed reagents/materials/analysis tools: YL, BZ, YP, BW and PS. Wrote the paper: DY and JS.

Funding The design of this study was financially supported by the Shanghai Health Policy Program (2016HP043). Data collection, analysis and interpretation were funded as part of a Central University Special Funds for Scientific Research Project (1500219099), and the writing and revision of the manuscript was funded by the National Natural Science Foundation of China (71603182) and the Shanghai Health Bureau Program (201440344).

Competing interests None declared.

Provenance and peer review Not commissioned; externally peer reviewed.

Data sharing statement Extra data can be accessed via the Dryad data repository at http://datadryad.org/ with the doi:10.5061/dryad.6f1t7

Open Access This is an Open Access article distributed in accordance with the Creative Commons Attribution Non Commercial (CC BY-NC 4.0) license, which permits others to distribute, remix, adapt, build upon this work non-commercially, and license their derivative works on different terms, provided the original work is properly cited and the use is non-commercial. See: http://creativecommons.org/ licenses/by-nc/4.0/

© Article author(s) (or their employer(s) unless otherwise stated in the text of the article) 2017. All rights reserved. No commercial use is permitted unless otherwise expressly granted.

REFERENCES

- World Health Organization. Non communicable diseases progress monitor 2015. 2015 http://apps.who.int/iris/bitstream/ 10665/184688/1/9789241509459_eng.pdf (accessed 1 Apr 2016).
- Lim SS, Vos T, Flaxman AD, et al. A comparative risk assessment of burden of disease and injury attributable to 67 risk factors and risk factor clusters in 21 regions, 1990-2010: a systematic analysis for the Global Burden of Disease Study 2010. Lancet 2012;380:2224–60.
- Yang G, Wang Y, Zeng Y, et al. Rapid health transition in China, 1990-2010: findings from the Global Burden of Disease Study 2010. Lancet 2013;381:1987–2015.

- Liu Y, Yang G, Zeng Y, et al. Policy dialogue on China's changing burden of disease. Lancet 2013;381:1961–2.
- Fang P, Dong S, Xiao J, et al. Regional inequality in health and its determinants: evidence from China. *Health Policy* 2010;94:14–25.
- Tang S, Meng Q, Chen L, et al. Tackling the challenges to health equity in China. Lancet 2008;372:1493–501.
- National Bureau of Statistics of the People's Republic of China. China Statistical Bullletin. 2015 http://www.stats.gov.cn/tjsj/tjgb/ ndtjgb/ (accessed 1 Apr 2016).
- Liu GF, Sun MP, Wang ZY, et al. [Association analysis between urbanization and non-communicable diseases and health-related behavior]. Beijing Da Xue Xue Bao 2016;48:478–82.
- Upshur RE, Moineddin R, Crighton E, et al. Simplicity within complexity: seasonality and predictability of hospital admissions in the province of Ontario 1988-2001, a population-based analysis. BMC Health Serv Res 2005;5:13.
- Sani MU, Mohammed AZ, Bapp A, et al. A three-year review of mortality patterns in the medical wards of Aminu Kano Teaching Hospital, Kano, Nigeria. Niger Postgrad Med J 2007;14:347–51.
- 11. Duan L, Deng X, Wang Y, *et al.* The National Injury Surveillance System in China: a six-year review. *Injury* 2015;46:572–9.
- Zhu M, Ruan W, Fei SJ, et al. Approaches to the evaluation of malaria elimination at county level: case study in the Yangtze River Delta region. Adv Parasitol 2014;86:135–82.
- Melamed RD, Khiabanian H, Rabadan R. Data-driven discovery of seasonally linked diseases from an Electronic Health Records system. *BMC Bioinformatics* 2014;15(Suppl 6):S3.
- Yang H, Huang X, Zhou Z, et al. Determinants of initial utilization of community healthcare services among patients with major non-communicable chronic diseases in South China. PLoS One 2014;9:e116051.
- Zhou L. Analysis of the chronic diseases components of inpatient in a hospital of Wuhan from 2008-2012. *Med Soc* 2014;10:23–5.
- Allen L, Williams J, Townsend N, et al. Socioeconomic status and non-communicable disease behavioural risk factors in low-income and lower-middle-income countries: a systematic review. Lancet Glob Health 2017;5:e277–e289.
- Goryakin Y, Rocco L, Suhrcke M. The contribution of urbanization to non-communicable diseases: evidence from 173 countries from 1980 to 2008. *Econ Hum Biol* 2017;26:151–63.
- Zhu YJ, Yao YH, Xue SS, *et al.* Analysis on condition of chronic diseases, distribution of disease spectrum and main risk factors of diseases of elderly in Jilin Province. *J Jilin Univ (Med Ed)* 2013;6:1275–81.
- World Health Organization. Global health observatory data repository. 2016 http://apps.who.int/gho/data/node.main.A865?lang=en (accessed 3 Apr 2016).
- Oyebode O, Pape UJ, Laverty AA, et al. Rural, urban and migrant differences in non-communicable disease risk-factors in middle income countries: a cross-sectional study of WHO-SAGE data. PLoS One 2015;10:e0122747.
- Tao Y, Mi S, Zhou S, *et al.* Air pollution and hospital admissions for respiratory diseases in Lanzhou, China. *Environ Pollut* 2014;185:196–201.
- DI L, Zheng Y, Lu W. Practice and probe into prevention and control for high incidence cancers in Shanghai. *China Cancer* 2010;19:80–5.
- Zg T. The coordination of industrial growth with environment and resource. *Econ Res J* 2008;2:93–105.
- Shanghai WF. China study on global ageing and adult health, 2009/10. WAVE 2013.
- Ding D, Zhong X, Lau JT, et al. Behavioral medicine and prevention of non-communicable diseases in China: current challenges and future directions. Int J Behav Med 2014;21:584–9.
- Zhai F, Wang H, Du S, et al. Prospective study on nutrition transition in China. Nutr Rev 2009;67(Suppl 1):S56–S61.
- 27. Liu LN. Analysis on the overstrain women in the workforce in China. *Reform & Opening* 2013;1:33–4.
- Yang H, He F, Wang T, et al. Health-related lifestyle behaviors among male and female rural-to-urban migrant workers in Shanghai, China. PLoS One 2015;10:e0117946.
- 29. Du M, Prescott J, Kraft P, *et al*. Physical activity, sedentary behavior, and leukocyte telomere length in women. *Am J Epidemiol* 2012;175:414–22.
- Mathur R, Bhaskaran K, Edwards E, et al. Population trends in the 10-year incidence and prevalence of diabetic retinopathy in the UK: a cohort study in the Clinical Practice Research Datalink 2004-2014. BMJ Open 2017;7:e014444.
- Zhou XL, Kf W, Sun BH. Analysis on the current status and development strategies of public health physicians in community health institutions in Shanghai. *Chin J Gen Pract* 2012;10:1756–7.