

## 

**Citation:** Fung M, Kim J, Marty FM, Schwarzinger M, Koo S (2015) Meta-Analysis and Cost Comparison of Empirical versus Pre-Emptive Antifungal Strategies in Hematologic Malignancy Patients with High-Risk Febrile Neutropenia. PLoS ONE 10(11): e0140930. doi:10.1371/journal.pone.0140930

Editor: David N Fredricks, Fred Hutchinson Cancer Center, UNITED STATES

Received: July 21, 2015

Accepted: October 1, 2015

Published: November 10, 2015

**Copyright:** © 2015 Fung et al. This is an open access article distributed under the terms of the <u>Creative Commons Attribution License</u>, which permits unrestricted use, distribution, and reproduction in any medium, provided the original author and source are credited.

Data Availability Statement: All relevant data are within the paper and its Supporting Information files.

**Funding:** Sophia Koo is supported by K23 Al097225 from the National Institute of Allergy and Infectious Diseases (<u>http://www.niaid.nih.gov/</u>). The funder had no role in study design, data collection and analysis, decision to publish, or preparation of the manuscript. Michaël Schwarzinger is employed by the company Translational Health Economics Network. This funder provided support in the form of salary for Dr. Schwarzinger, but did not have any additional role in the study design, data collection and analysis,

**RESEARCH ARTICLE** 

# Meta-Analysis and Cost Comparison of Empirical versus Pre-Emptive Antifungal Strategies in Hematologic Malignancy Patients with High-Risk Febrile Neutropenia

Monica Fung<sup>1,2®</sup> \*, Jane Kim<sup>3‡</sup>, Francisco M. Marty<sup>2,4,5‡</sup>, Michaël Schwarzinger<sup>6,7,8‡</sup>, Sophia Koo<sup>2,4,5®</sup>

1 Beth Israel Deaconess Medical Center, Department of Internal Medicine, Boston, Massachusetts, United States of America, **2** Harvard Medical School, Boston, Massachusetts, United States of America, **3** Harvard T.H. Chan School of Public Health, Department of Health Policy and Management, Boston, Massachusetts, United States of America, **4** Brigham and Women's Hospital, Division of Infectious Diseases, Boston, Massachusetts, United States of America, **5** Dana-Farber Cancer Institute, Boston, Massachusetts, United States of America, **6** Translational Health Economics Network, Paris, France, **7** Decision Sciences in Infectious Disease: Prevention, Control, and Care, INSERM, IAME, Paris, France, **8** Université Paris Diderot, IAME, Paris, France

• These authors contributed equally to this work.

‡ These authors also contributed equally to this work.

## Abstract

## Background

Invasive fungal disease (IFD) causes significant morbidity and mortality in hematologic malignancy patients with high-risk febrile neutropenia (FN). These patients therefore often receive empirical antifungal therapy. Diagnostic test-guided pre-emptive antifungal therapy has been evaluated as an alternative treatment strategy in these patients.

## Methods

We conducted an electronic search for literature comparing empirical versus pre-emptive antifungal strategies in FN among adult hematologic malignancy patients. We systematically reviewed 9 studies, including randomized-controlled trials, cohort studies, and feasibility studies. Random and fixed-effect models were used to generate pooled relative risk estimates of IFD detection, IFD-related mortality, overall mortality, and rates and duration of antifungal therapy. Heterogeneity was measured via Cochran's Q test, I<sup>2</sup> statistic, and between study  $\tau^2$ . Incorporating these parameters and direct costs of drugs and diagnostic testing, we constructed a comparative costing model for the two strategies. We conducted probabilistic sensitivity analysis on pooled estimates and one-way sensitivity analyses on other key parameters with uncertain estimates.

<sup>\*</sup> mfung@bidmc.harvard.edu



decision to publish, or preparation of the manuscript. The specific roles of this author are articulated in the 'author contributions' section.

**Competing Interests:** Michaël Schwarzinger is employed by the company Translational Health Economics Network. This does not alter the authors' adherence to PLOS ONE policies on sharing data and materials.

### Results

Nine published studies met inclusion criteria. Compared to empirical antifungal therapy, pre-emptive strategies were associated with significantly lower antifungal exposure (RR 0.48, 95% CI 0.27–0.85) and duration without an increase in IFD-related mortality (RR 0.82, 95% CI 0.36–1.87) or overall mortality (RR 0.95, 95% CI 0.46–1.99). The pre-emptive strategy cost \$324 less (95% credible interval -\$291.88 to \$418.65 pre-emptive compared to empirical) than the empirical approach per FN episode. However, the cost difference was influenced by relatively small changes in costs of antifungal therapy and diagnostic testing.

## Conclusions

Compared to empirical antifungal therapy, pre-emptive antifungal therapy in patients with high-risk FN may decrease antifungal use without increasing mortality. We demonstrate a state of economic equipoise between empirical and diagnostic-directed pre-emptive antifungal treatment strategies, influenced by small changes in cost of antifungal therapy and diagnostic testing, in the current literature. This work emphasizes the need for optimization of existing fungal diagnostic strategies, development of more efficient diagnostic strategies, and less toxic and more cost-effective antifungals.

## Introduction

Invasive fungal disease (IFD) is an important cause of morbidity and death in hematologic malignancy or hematopoietic stem-cell transplantation (HSCT) patients with high-risk febrile neutropenia (FN) [1-6]. These infections confer a substantial economic burden due to increased hospital stays and drug costs [7,8].

Prompt initiation of appropriate antifungal therapy early in the course of IFD reduces IFDrelated mortality. Because of the consequences of not treating IFD early and limitations in existing IFD diagnostic methods, many patients with high-risk neutropenia and persistent or recurrent fevers despite broad-spectrum antibiotic therapy receive empiric antifungal therapy [4,9].

Early IFD diagnosis remains challenging because of the low sensitivity and specificity of clinical symptoms, microbiological cultures, and radiologic tools for IFD. Non-culture-based techniques have been developed to identify *Aspergillus* species and other fungi, including detection of circulating *Aspergillus* galactomannan [10–12] and fungal  $(1\rightarrow3)$ - $\beta$ -D-glucan antigens [13–15], and polymerase chain reaction (PCR) assays targeting *Aspergillus* nucleic acid sequences [16]. These tests, in conjunction with high-resolution chest computed tomography (CT), are frequently used to diagnose IFD in patients with high-risk FN [17,18].

Given these developments in IFD diagnostic testing and the toxicity and costs of prolonged antifungal exposure, diagnostic test-guided pre-emptive antifungal therapy has been evaluated as an alternative strategy to empirical antifungal therapy. Reserving antifungal therapy for the subset of patients who have early evidence of IFD by careful clinical assessments and serial fungal biomarker evaluations might reduce antifungal drug use and its attendant toxicity and costs without increasing IFD-related morbidity or mortality.

Studies of varying design have evaluated the feasibility and clinical effectiveness of empirical and pre-emptive approaches for antifungal therapy in FN patients [19-23]. Here, we use a systematic approach to summarize the existing literature on IFD outcomes and antifungal use

with empirical versus pre-emptive antifungal strategies in hematologic malignancy and HSCT patients with high-risk FN, and incorporate these data into a decision analysis model to compare the relative economic burden of these two strategies.

## Methods

## Systematic Review/Meta-Analysis

We searched electronically for published or publicly presented scientific literature comparing empirical and pre-emptive strategies for treating adult hematology patients with high-risk FN [9]. Using PubMed, we searched for combinations of terms including "invasive fungal disease," "hematologic malignancy," "pre-emptive," "diagnostic-directed," "febrile neutropenia," and "antifungal" to find published literature from January 1990 to June 2015. A manual search of the reference lists of select articles was also conducted. We searched for abstracts from major scientific meetings, including the Interscience Conference on Antimicrobial Agents and Chemotherapy, Infectious Diseases Week Conference, and the Infectious Disease Society of America (IDSA), American Society of Clinical Oncology, and American Society of Hematology Annual Meetings. For conference abstracts meeting our search criteria, posters or presentations were reviewed to facilitate data abstraction. This study is not included in a systematic review registry.

Data were extracted independently by primary researchers, and cross-checked by other investigators. Outcomes measured included IFD detection, IFD-related mortality, and rates of "pre-IFD diagnosis" empirical antifungal therapy, defined as antifungal therapy administered prior to the start of treatment for incident probable or proven IFD [24]. When these outcomes were not explicitly reported in the primary literature, we calculated these parameters using reported data. We used Mantel-Haenszel (M-H) fixed-effects and Dersimonian-Laird (D-L) random effects models to generate pooled estimates of outcomes, represented as relative risks (RR) and 95% confidence intervals (95% CI) comparing pre-emptive to empirical strategies.

We assessed heterogeneity by calculating Cochran's Q, I-squared, and the between-study variance tau-squared. Bias was assessed at the study level. Specifically, we used the Cochrane Collaboration's "Risk of Bias" tool to assess bias in randomized controlled studies and the New-castle-Ottawa Scale to assess for risk of biased in non-randomized studies. As observational studies are at higher risk of being biased, a restricted analysis was conducted, only including more robust randomized-controlled studies. All statistical analyses were conducted using Stata 13 software.

## **Cost Comparison**

We created a decision tree model (TreeAgePro 2015, TreeAge Software, Inc, Williamstown, MA) and conducted a cost analysis comparing two strategies for antifungal therapy among neutropenic patients with hematologic malignancy or HSCT at high risk for IFD: (1) an empirical (fever-directed) approach, in which patients febrile after 4 days of broad-spectrum antibiotics start empirical antifungals [9], and (2) a pre-emptive (diagnostic test-based) approach, in which patients start pre-emptive antifungal therapy if they develop a positive serum galactomannan test and pneumonia on chest imaging. Patients in both groups receive subsequent treatment antifungals if they develop incident proven or probable IFD [24]. Specifically, we report the incremental cost difference (in 2014 U.S. dollars) of pre-emptive versus empirical treatment strategies per patient with a prolonged FN episode (starting at >4 days) for (a) the pre-emptive or empirical period alone and (b) the overall treatment period, including treatment of incident proven or probable IFD.

Fig 1 shows the structure of our cost comparison model. Based on our meta-analysis, we assumed no difference in overall IFD-related morbidity or mortality between the groups. We also assumed no difference in the diagnostic testing strategy but did assume a difference in the detection and duration of pre-emptive versus empirical antifungal use prior to diagnosis of incident IFD (based on pooled RR estimates from our meta-analysis).

Based on our systematic review and meta-analysis, the diagnostic testing strategy in both groups consisted of two serum galactomannan tests per week of FN beyond 4 days and one high-resolution chest CT per FN episode. Base case diagnostic testing assumptions factored in the reality that many empirical strategies incorporate diagnostic testing [20]. Neutropenia duration was assumed to be 18 days in both groups [25–28], with initiation of either empirical or pre-emptive antifungal therapy after the first 4 days.

Antifungal agents in patients with proven or probable IFD, according to 2008 European Organization for Research and Treatment of Cancer/Mycoses Study Group (EORTC/MSG) consensus definitions [24], were assumed to be the same in the two groups. The base case choice and distribution of antifungal agents for empirical and pre-emptive therapy and for treatment of proven or probable IFD were defined by IDSA treatment guidelines for treatment of invasive aspergillosis [4,9] and by a group of Infectious Diseases physicians and clinical pharmacists with expertise in caring for hematology and HSCT patients with FN at Brigham and Women's Hospital and Dana-Farber Cancer Institute. The duration of treatment for incident IFD was defined as 12 weeks (84 days) [4,9]. Importantly, toxicity was not incorporated into this model given evidence from our systematic review showing no significant difference in amphotericin, echinocandin, or azole-related renal or hepatic toxicity between patients receiving antifungal therapy on an empirical or pre-emptive basis [29,30].

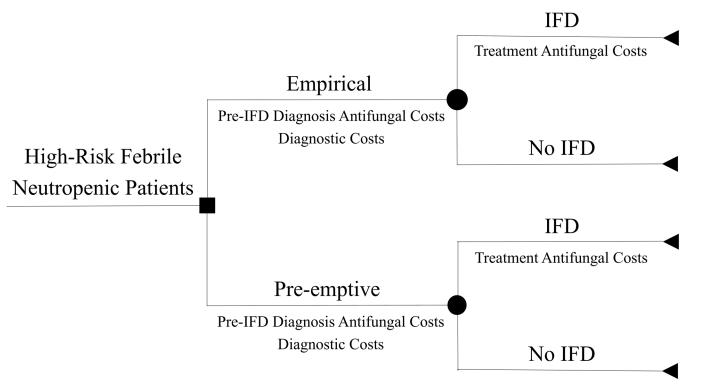


Fig 1. Cost comparison model of empirical versus pre-emptive antifungal therapy in high-risk neutropenic patients.

doi:10.1371/journal.pone.0140930.g001

Otherwise, per the randomized trials in our systematic review [26,31], baseline characteristics of the two antifungal therapy groups—age, gender, oncologic diagnosis, and phase of therapy (induction, relapse, consolidation, and transplantation)—were assumed to be similar. We also assumed healthcare utilization and health outcomes of the two groups beyond specified differences in the antifungal therapeutic strategy and measured clinical outcomes were similar.

Direct costs for diagnostic imaging were derived from a publicly-available database on health care costs [32]. The cost of serum galactomannan testing was derived from the Brigham and Women's Hospital and Dana-Farber Cancer Institute laboratory costs. Antifungal drug costs were based on average wholesale price from the Red Book [32].

We conducted a probabilistic sensitivity analysis (second-order Monte Carlo simulation) with 10,000 simulations and lognormal distributions on pooled RR estimates in our model to calculate 95% credible intervals for the incremental cost difference between pre-emptive and empirical antifungal strategies. We also conducted best- and worst-case analyses around diagnostic testing strategy and antifungal drug costs (using the least and most costly antifungal agents). Finally, we conducted sensitivity analyses using only parameters derived from large randomized controlled trials of empirical versus preemptive antifungal strategies.

## Results

### Systematic Review/Meta-Analysis

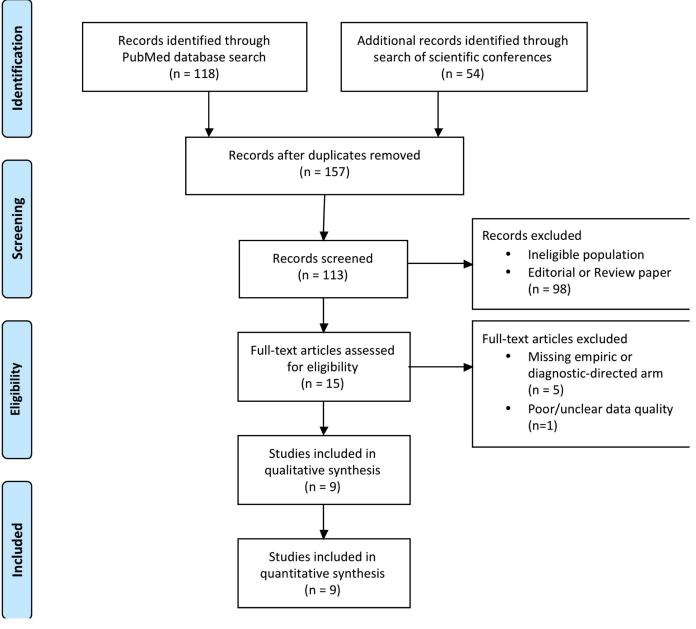
Our initial query returned 172 studies. Of these, ten published articles met our inclusion criteria, presenting primary literature comparing empirical and pre-emptive antifungal treatment strategy in hematologic malignancy or HSCT patients with high-risk FN. One study was further excluded due to uncertainty about data quality (Fig 2). Two presentations from infectious diseases and mycology conferences met our inclusion criteria, but both corresponded with one of the ten published articles [26,28]. Table 1 summarizes the design of these studies and Tables 2 and 3 summarize the meta-analysis results of these reports [26,28–31,34–37].

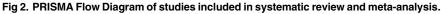
Of the nine reports meeting our inclusion criteria, five were randomized trials, two were prospective feasibility studies, one was a prospective interventional study, and one was a retrospective cohort study. Studies were published or presented between 2005–2013, with data collected from 1998–2009. Our assessments of the risk of bias are presented in Figs  $\underline{3}$  and  $\underline{4}$ . Despite varying geographic sites, the patient populations of these studies included adults with hematologic malignancy undergoing intensive chemotherapy or HSCT

Included studies consistently defined empirical antifungal therapy as the initiation of antifungal drugs after a defined number of consecutive days with persistent febrile neutropenia. However, there was significant variation in the trigger (clinical symptoms, chest imaging, galactomannan, PCR, traditional fungal cultures) for starting antifungal therapy in the preemptive study groups, presenting another type of bias. The majority (9 of 10) incorporated chest imaging findings into the trigger. The remaining study [34] used a positive fungal PCR as the only trigger for initiating pre-emptive therapy. Fungal biomarkers, either galactomannan or fungal PCR, were also consistently employed in all studies as part of the pre-emptive approach, although there was variability in whether one or both were applied [26,31].

Of seven studies that measured and reported IFD detection, two found a significantly higher rate of IFD detection in the pre-emptive therapy group (Table 2) [26, 31]. In the trial by Morrisey and colleagues, for example, IFD detection rate was 4.1% with empirical and 19.5% with pre-emptive management. Compared to studies that did not find a significant difference in IFD detection between the two antifungal strategies, those that did were better powered to identify such a difference with larger sample sizes. Pooled RR for IFD detection comparing pre-emptive to empirical strategies was 1.70 (95%CI 1.12–2.57) using a M-H fixed-effects







model and 1.47 (95%CI 0.55–3.96) with a D-L random-effects model, suggesting potentially increased IFD detection with pre-emptive strategies (Fig 5). Of note, there was significant heterogeneity between studies in IFD detection (Cochran's Q p = 0.008;  $I^2 = 71.3\%$ ;  $\tau^2 = 0.810$ ).

Of the five studies reporting IFD-related mortality, none found a significant difference with empirical versus pre-emptive management (Fig 6) and there was no difference in IFD-related mortality pooled RR comparing the two groups (M-H RR 0.85, 95% CI 0.45–1.62; D-L RR 0.82, 95%CI 0.36–1.87). We found no significant heterogeneity among individual study RRs of IFD-related mortality (Cochran's Q p = 0.306;  $I^2 = 17.0\%$ ;  $\tau^2 = 0.132$ ). While one study identified a significant difference in overall mortality between pre-emptive and empirical strategies,

Study	Design	Population	Study Period	Empirical Protocol	Pre-emptive Protocol	Diagnostic Testing	Antifungal	Primary Endpoint
Morrissey 2013 [ <u>31]</u>	Open-label randomized controlled trial	AUSTRALIA (n = 240) Patients ≥18 years undergoing allogeneic HSCT or intensive chemotherapy for AML or ALL	9/ 2005- 11/ 2009	Antifungal drug started after persistent fever for ≥3 consecutive days	Antifungal drug started after a single positive GM, single positive PCR result, or serially negative results in patients with characteristic chest CT findings	GM 2x/week; Nested <i>Aspergillus</i> PCR 2x/week; Chest CT after positive GM or PCR	AmB, L-AmB, Voriconazole per Australian consensus guidelines	Antifungal treatment within 26 weeks of enrollment
Cordonnier 2009 [26]	Open-label randomized non-inferiority trial	FRANCE (n = 293) Patients ≥18 years with hematological malignancy scheduled for chemotherapy or autologous HSCT expected to have prolonged neutropenia	4/ 2003– 2/2006	Antifungal drug started after 4 days of persistent fever or recurrent fever after 4 days	Antifungal drug started after 4 days of persistent fever with clinical/ imaging- documented pneumonia or acute sinusitis, mucositis, septic shock, skin lesion suggesting IFD, unexplained CNS symptoms, periorbital inflammation, splenic or hepatic abscess, severe diarrhea, <i>Aspergillus</i> colonization or positive serum GM	GM 2x/week; Chest X-ray followed by Chest CT	AmB, L-AmB, Caspofungin, Voriconazole	Difference in mortality 14 days after recovery of neutropenia or after 60 days of study inclusion
Hebart 2009 [ <u>29]</u>	Open-label randomized controlled trial	EUROPE (n = 403) Patients undergoing allogeneic HSCT without amphotericin allergy or existing IFD	7/ 1998- 6/2001	Antifungal drug started after $\geq$ 5 days of febrile neutropenia or detection of pulmonary infiltrate	Antifungal drug started after 1 positive PCR result or detection of pulmonary infiltrate	Non-nested Aspergillus and Candida PCR; Chest CT; Abdominal CT; Blood cultures	L-AmB	IFD Detection 100 days after transplant
Blennow 2010 [ <u>34]</u>	Open-label randomized trial	SWEDEN (n = 99) Patients undergoing RIC-HSCT without hypersensitivity to AmB	4/ 2002- 11/ 2006	No intervention	Positive PCR randomized to AmB, patients with persistent fever regardless of PCR result	Non-nested Aspergillus and Candida whole blood PCR	L-AmB	100 day survival; 1 year IFD detection; IFD risk factors
Tan 2011 [ <u>35]</u>	Open-label randomized trial	$\begin{array}{l} \text{SINGAPORE} \\ (n=47, \text{NE}=52) \\ \text{Patients} \geq 12 \\ \text{years with} \\ \text{hematologic} \\ \text{malignancy} \\ \text{undergoing} \\ \text{intensive} \\ \text{consolidative} \\ \text{chemotherapy or} \\ \text{HSCT} \end{array}$	6/ 2006- 10/ 2007	Standard of care according to institutional guidelines, empirical antibiotics allowed if indicated	Antifungals started after two positive GM x2 and/or chest CT suggestive of IFD	GM 2x/week; Chest CT after positive GM	Caspofungin, L-AmB, AmB, Voriconazole	Proven/ probable IFD

#### Table 1. Summary of studies comparing empirical versus pre-emptive antifungal therapy in high-risk febrile neutropenic patients.

(Continued)



#### Table 1. (Continued)

Study	Design	Population	Study Period	Empirical Protocol	Pre-emptive Protocol	Diagnostic Testing	Antifungal	Primary Endpoint
Aguilar- Guisado 2010 [ <u>36</u> ]	Prospective interventional study	$\begin{array}{l} \text{SPAIN} \ (n=66) \\ \text{Patients} \geq 16 \\ \text{years post-} \\ \text{chemotherapy or} \\ \text{post-HSCT} \end{array}$	11/ 2002- 2/2005	Antifungal drug started in patients with sepsis, or identified foci of infection, or per clinical discretion in high-risk patients	If no identified foci of infection, chest CT, abdominal ultrasound, and blood cultures with initiation of antifungal therapy if diagnostic work- up positive	Chest X-ray; Blood cultures; Chest CT in those with abnormal Chest X-ray; Abdominal ultrasound	AmB, Voriconazole, Caspofungin	IFD detection; IFD-related mortality
Oshima 2007 [ <u>30]</u>	Retrospective chart review	JAPAN (n = 124) Adult patients who underwent allogeneic HSCT at a university hospital	9/ 2002– 12/ 2005	At the discretion of the attending	Antifungal drug started after $\geq$ 7 days of persistent or recurrent febrile neutropenia, positive GM, and/ or infiltrates or nodules on chest X-ray or CT	GM; Beta-D glucan	AmB, Micafungin, Itraconazole, Voriconazole	Development of proven/ probable early invasive aspergillosis
Girmenia 2010 [28]	Prospective feasibility study	ITALY (n = 146, NE = 220) Patients $\geq$ 18 years with hematologic malignancy who underwent chemotherapy or autologous HSCT and developed neutropenia $\geq$ 7 days	3/ 2006– 2/2007	_	Antifungal drug started after positive blood culture, GM, and/ or characteristic chest CT findings	3 blood cultures; GM for 3 consecutive days; Chest CT; Other microbiologic or clinical examinations as indicated	Voriconazole, AmB, L-AmB, Caspofungin, Fluconazole	Rate of patients receiving antifungal therapy
Maertens 2005 [ <u>37</u> ]	Prospective feasibility study	BELGIUM (n = 88, NE = 136) Patients ≥16 years receiving chemotherapy for acute leukemia/ MDS or undergoing myeloablative allogenic HSCT	1/ 2003- 1/2004		Antifungal treatment after 2 + consecutive positive galactomannan or with CT findings suggestive of IFD	GM; Chest X- ray 1-2x/week; Blood, sputum, urine, stool cultures	L-AmB	Rate of antifungal use; IFD cases

AML: Acute myelogenous leukemia, ALL: Acute lymphocytic leukemia, NE: Febrile neutropenic episodes, IFD: invasive fungal disease, HSCT: Hematopoietic stem-cell transplantation, RIC: reduced intensity conditioning, GM: *Aspergillus* galactomannan, CT: Computed tomography scan, PCR: Polymerase chain reaction, AmB: amphotericin B deoxycholate, L-AmB: liposomal amphotericin B

doi:10.1371/journal.pone.0140930.t001

with decreased mortality with the pre-emptive strategy (RR 0.16, 95%CI 0.04–0.71)[<u>36</u>], there was no difference in the pooled RR of overall mortality between the two groups (M-H RR 0.99, 95%CI 0.70–1.40; D-L RR 0.95, 95%CI 0.46–1.99) (Fig 7). Of note, there was significant heterogeneity in overall mortality rates (Cochran's Q p = 0.05;  $I^2 = 61.9\%$ ;  $\tau^2 = 0.328$ ).

Five of seven studies assessing antifungal use found a significant decrease in antifungal use in the pre-emptive therapy group (Table 3, Fig 8) [25,26,28–30]. For example, in the Cordonnier trial, 61.3% of patients on the empirical strategy arm received antifungals compared to 39.2% of patients on the pre-emptive strategy arm. Furthermore, among patients who did receive antifungals, the duration of antifungal use was shorter in the pre-emptive group [26],



	IFD Detection			IFD-related Mortality			<b>Overall Mortality</b>		
Study	RR (95%CI)	Empiric (%)	Pre-emptive (%)	RR (95%CI)	Empiric (%)	Pre-emptive (%)	RR (95% Cl)	Empiric (%)	Pre-emptive (%)
Morrissey 2013 [ <u>31]</u>	4.76 (1.87– 12.10)	4.1 (5/ 122)	19.5 (23/ 118)	0.86 (0.27– 2.75)	4.9 (6/ 122)	4.2 (5/118)	1.55 (0.66– 3.66)	6.6 (8/122)	10.2 (12/ 118)
Cordonnier 2009 [ <u>26]</u>	3.41 (1.14– 10.21)	2.7 (4/ 150)	9.1 (13/143)	7.34 (0.38– 140.86)	0.0 (0/ 150)	2.1 (3/143)	1.84 (0.55– 6.14)	2.7 (4/150)	4.9 (7/143)
Hebart 2009 [ <u>29</u> ]	0.99 (0.52– 1.91)	8.1 (17/ 207)	8.2 (16/196)	0.82 (0.36– 1.87)	4.8 (10/ 207)	3.6 (7/196)	0.99 (0.64– 1.55)	16.4 (34/ 207)	16.3 (32/ 196)
Blennow 2010 [ <u>34]</u>	—	0.0 (0/8)	7.7 (1/13)	—	_	—	—	—	—
Tan 2011 [ <u>35</u> ]	0.62 (0.11– 3.39)	12.0 (3/ 25)	7.4 (2/27)	_	—	_	—	—	—
Aguilar-Guisado 2010 [ <u>36]</u>	0.09 (0.01– 1.75)	11.5 (3/ 26)	0.0 (0/40)	0.13 (0.01– 2.64)	8.0 (2/26)	0.0 (0/40)	0.16 (0.04– 0.71)	30.7 (8/26)	5.0 (2/40)
Oshima 2007 [ <u>30]</u>	—	0.0 (0/13)	3.3 (2/60)	—	0.0 (0/13)	0.0 (0/60)	_	_	—
Girmenia 2010 [ <u>28]</u>	_	_	_	_	_			_	
Maertens 2005 [ <u>37]</u>	—	—	—	—	—	_	—	_	—
M-H RR (95%CI)	1	.70 (1.12–2.5	57)	0.85 (0.45–1.62)		0.99 (0.70–1.40)			
D-L RR (95%CI)	D-L RR (95%CI) 1.47 (0.55–3.96)		0.82 (0.36–1.87)		0.95 (0.46–1.99)				
	Q = 13.90 (df = 4), p = 0.01		Q = 3.62 (df = 3), p = 0.31			Q = 7.88 (df = 3), p = 0.05			
Heterogeneity		l <sup>2</sup> = 71.3%		l <sup>2</sup> = 17.0%			l <sup>2</sup> = 61.9%		
	Between study $\tau^2 = 0.81$			Between study $\tau^2 = 0.13$			Between study $\tau^2 = 0.33$		

#### Table 2. Comparison of IFD-related outcomes in empiric versus pre-emptive antifungal therapy in high-risk neutropenic patients.

RR: relative risk, CI: confidence interval, IFD: invasive fungal disease, RR: relative risk, CI: confidence interval, M-H: Mantel-Haenszel fixed effects model, D-L: Dersimonian-Laird random effects models,—data unavailable and cannot be derived from this study

doi:10.1371/journal.pone.0140930.t002

#### Table 3. Comparison of antifungal use in empiric versus pre-emptive antifungal therapy in high-risk neutropenic patients.

		Antifungal Use		Antifungal Duration (mean)				
Study	RR (95%CI)	Empiric (%)	Pre-emptive (%)	Empiric (%)	Pre-emptive (%)	р		
Morrissey 2013 [ <u>31</u> ]	0.48 (0.29–0.79)	30.3 (39/122)	23.7 (18/118)	_	_	_		
Cordonnier 2009 [26]	0.64 (0.50–0.81)	61.3 (92/150)	39.2 (56/143)	7.0 days	4.5 days	<0.01		
Hebart 2009 [29]	1.56 (1.25–1.93)	36.7 (76/207)	57.1 (112/196)	84.2% (64/76) <30 days	79.5% (89/112) <30 days	NS		
Blennow 2010 [ <u>34]</u>	_	_	_	_	_	_		
Tan 2011 [ <u>35]</u>	0.76 (0.38–1.51)	44.0 (11/25)	33.3 (9/27)	_	_	_		
Aguilar-Guisado 2010 [36]	_	_		_	_			
Oshima 2007 [ <u>30]</u>	0.08 (0.03-0.19)	100.0 (13/13)	6.7(4/60)	_	_	—		
Girmenia 2010 [ <u>28]</u>	0.57 (0.42-0.77)	52.8 (84/220)	30.1 (48/220)	_	_	_		
Maertens 2005 [37]	0.22 (0.11-0.43)	35.0 (41/117)	7.7 (9/117)	—	_	_		
M-H RR (95%CI)		0.72 (0.63-0.81)			_			
D-L RR (95%CI)		0.48 (0.27-0.85)			_			
	Q =	91.01 (df = 6), p <	≤0.01					
Heterogeneity		l <sup>2</sup> = 93.4%			_			
	Bet	ween study $\tau^2 = 0$	.503					

RR: relative risk, CI: confidence interval, IFD: invasive fungal disease, RR: relative risk, CI: confidence interval, M-H: Mantel-Haenszel fixed effects model, D-L: Dersimonian-Laird random effects models,—data unavailable and cannot be derived from this study

doi:10.1371/journal.pone.0140930.t003

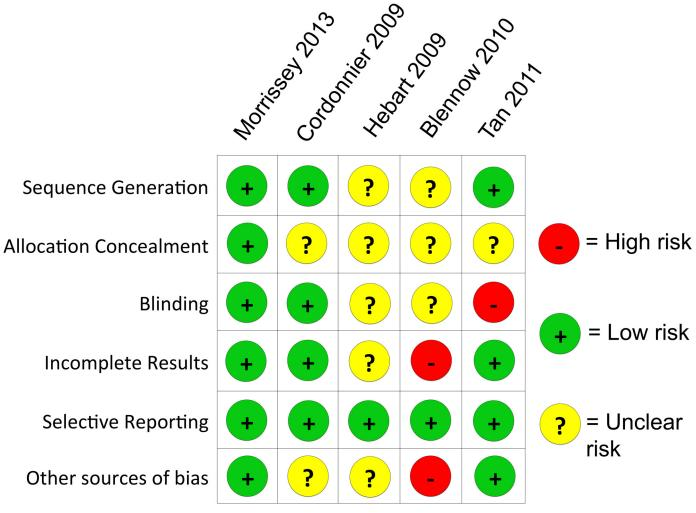


Fig 3. Risk of bias in randomized studies as assessed by the Cochrane Collaboration's "Risk of Bias" tool.

doi:10.1371/journal.pone.0140930.g003

PLOS ONE

with an average antifungal duration of 7.0–11.2 days in the empirical group and 4.5–8.7 days in the pre-emptive group. Notably, there was no difference in antifungal drug toxicity, either renal or hepatic, or in discontinuation of antifungal therapy between the two groups in any of the studies. The pooled RR of antifungal use was significantly lower using pre-emptive compared to empirical strategies (M-H RR 0.72, 95%CI 0.63–0.81; D-L 0.48, 95%CI 0.27–0.85). Of note, we detected statistical heterogeneity among individual RRs of antifungal drug use (Cochran's Q p<0.001;  $I^2 = 93.4\%$ ;  $\tau^2 = 0.503$ ).

Overall, the existing literature demonstrates that pre-emptive diagnostic-test driven approaches may increase IFD detection without an increase in IFD-related or overall mortality, compared to empirical therapy. The majority of studies showed a reduction in the proportion of patients receiving antifungals and duration of antifungal exposure using a pre-emptive strategy.

## Cost Comparison Model

Tables  $\underline{4}$  and  $\underline{5}$  outline clinical and cost parameters incorporated into the cost-comparison analysis, respectively, and <u>Table 6</u> summarizes the results of this model. Assuming similar



		50,00		
	رين		\$ 	20 00
	Polilat Cil	isole ostimo	St cimeria	Magon S
	<b>R</b> <sup>23</sup>	0	6	4.00
Selection	***	<b>**</b>	<b>***</b>	<b>***</b>
Comparability	<b>* *</b>		<b>*</b>	<b>*</b>
Outcome	<b>***</b>	<b>*</b>	<b>***</b>	<b>***</b>

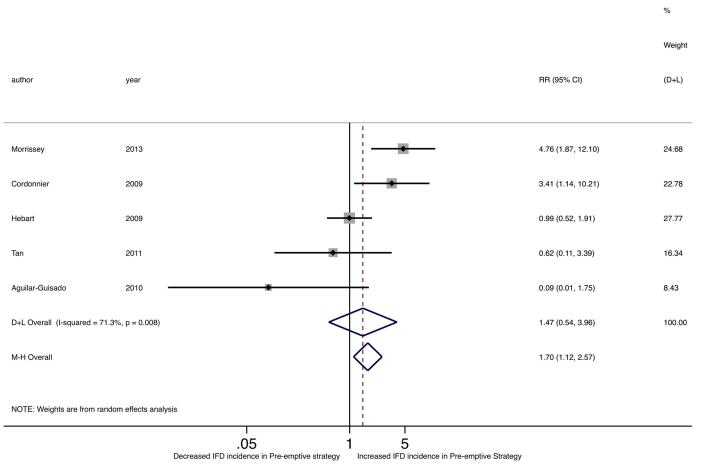


diagnostic strategies and otherwise similar baseline costs, the pre-emptive approach cost \$325 less than the empirical approach overall (\$2053.50 pre-emptive vs. \$2378.00 empirical) per febrile neutropenic episode. During the empirical or pre-emptive period alone, empirical therapy cost \$594 more than pre-emptive management (\$1,209 pre-emptive vs. \$1,803 empirical) per FN episode, due to a greater rate and duration of antifungal drug exposure using the empirical strategy.

## Sensitivity Analysis

Our cost estimates did not change when we derived model parameters only from the most robust randomized controlled trials of empirical versus preemptive antifungal therapy [26,31]. See supplementary material for plug-in model allowing for base case parameter adjustments (S1 Model).

Probabilistic sensitivity analysis using 95% confidence intervals derived from our metaanalysis for relative risks of IFD detection and antifungal use resulted in 95% credible intervals for the cost of pre-emptive therapy being \$291.88 less to \$418.65 more costly than empirical therapy overall, and pre-emptive therapy being \$269.00 less to \$106.33 more costly than empirical therapy prior to IFD detection. With one-way sensitivity analysis, with the RR of IFD detection comparing pre-emptive and empirical groups increased to a threshold of RR of 2.03, pre-emptive therapy became the more costly strategy. As long as the proportion of patients in the pre-emptive group receiving antifungal treatment was less than or equal to the proportion

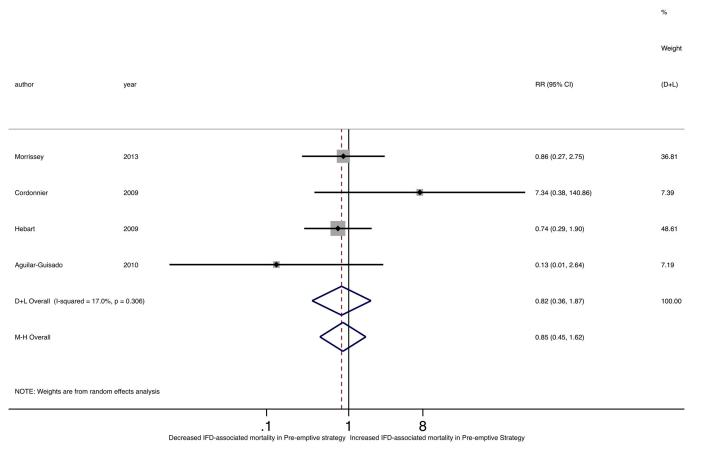




of people being treated in the empirical therapy group, empirical therapy was always the more costly strategy.

Our results were sensitive to changes in the diagnostic testing strategy, antifungal drug costs, antifungal duration, and ratios of incident IFD diagnoses and antifungal use between the pre-emptive and empirical groups. For the diagnostic testing strategy, if the pre-emptive group received an additional chest CT scan per FN episode, the two strategies were nearly equivalent in cost with the empirical group being only \$90 more costly overall per FN episode.

With regards to antifungal drugs, the pre-emptive strategy became equivalent to empirical therapy (more costly by \$12 per patient) using the most conservative estimate of drug costs (voriconazole) at \$49 per day. In contrast, using a more expensive drug regimen of liposomal amphotericin B (\$785 per day) in the pre-IFD diagnosis period and posaconazole (\$172 per day) in the post-IFD diagnosis period made empirical therapy the even more costly strategy by \$1,453 per FN episode. At a threshold pre-IFD diagnosis antifungal drug cost of \$111 per day and post-IFD diagnosis antifungal drug cost of \$221 per day, the two strategies were equivalent in cost. At an antifungal treatment duration threshold of less than 185 days following incident IFD diagnosis, pre-emptive therapy became the more costly strategy.

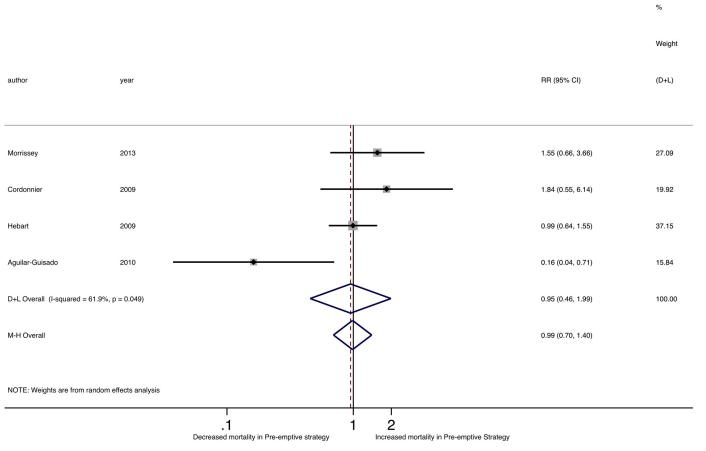




## Discussion

This study provides the first systematic analysis of available evidence comparing empirical and pre-emptive antifungal therapy strategies among hematologic malignancy or HSCT patients with high-risk FN. Overall, pre-emptive therapy was associated with decreased antifungal treatment rates and duration and diagnostic-test driven increased IFD detection without an increase in IFD-related mortality. We incorporated these composite estimates in a cost comparison model and found a state of economic equipoise between empirical and pre-emptive antifungal therapy, slightly favoring pre-emptive therapy as the less costly strategy by \$325 per FN episode, but influenced by relatively small changes in the cost of antifungal therapy and diagnostic testing. However, overall costs incorporating treatment for proven and probable IFD were consistently higher with pre-emptive therapy, largely due to the increased diagnosis of incident IFD and the cost of antifungal treatment for diagnosed IFD cases in this group.

The influence of diagnostic testing for IFD is evident in our results. Pre-emptive approaches in the studies we examined varied significantly in fungal biomarker and imaging use. In particular, studies we reviewed employed varying combinations of galactomannan, beta-D-glucan, and fungal PCR. Of these, serum galactomannan was the most common biomarker trigger for starting pre-emptive antifungal therapy. Fungal PCR was also used in conjunction with galactomannan in some of these studies, though this assay is subject to variations in internal and external validity [38]. Still, a recent study showed that galactomannan combined with



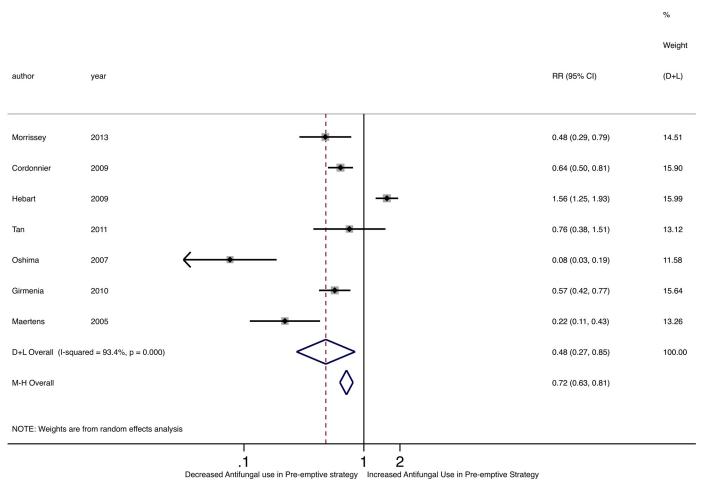


Aspergillus PCR may lead to earlier diagnosis of invasive aspergillosis, lower IFD detection, and reduced antifungal use compared to galactomannan alone [39].

Also important to consider is the clinical and economic significance of IFD diagnoses in the setting of augmented diagnostic surveillance. Higher IFD detection without a corresponding increase in IFD-related mortality with pre-emptive therapy likely reflects the sensitivity of serial, systematically assessed fungal biomarkers and chest imaging for IFD, with initiation of antifungal therapy when there is relatively limited extent of fungal disease. However, higher rate of IFD identification with the pre-emptive strategy led to increased antifungal treatment and overall costs compared to the empirical group.

This work also highlights the heterogeneity of antifungal drug treatment for incident IFD. Pre-emptive management led to an overall reduction in antifungal use and duration. However, the cost of specific antifungal agents influenced which approach was more costly. This is particularly relevant given institutional and regional variability in IFD epidemiology, antifungal drug susceptibility, and clinical management of patients with prolonged FN. Specifically, combination antifungal therapy is increasingly used in refractory cases with a recent study suggesting potentially increased efficacy in the treatment of early invasive aspergillosis [40].

Limitations of our systematic review and cost comparison are largely intrinsic to the available literature comparing empirical and pre-emptive antifungal therapy in FN patients. Many of the studies we incorporated into our estimates of IFD detection, IFD-related mortality,





antifungal use, and antifungal duration were small, observational studies [27,34]. Together, works we included encompassed heterogeneous patient groups with varying IFD prevalence, underlying immune deficits, antifungal prophylaxis rates, definitions of empirical and preemptive therapy, diagnostic testing strategies, and treatment regimens for incident IFD. To address this issue in part, we conducted tests of heterogeneity and, finding evidence of heterogeneity in some of these parameters between studies, used mixed effect models to estimate pooled relative risks. Sensitivity analysis using parameters derived from only the largest, most robust comparisons of empirical and pre-emptive antifungal therapy also did not change the outcome of our cost comparison model.

While simple, our cost comparison model incorporated key differences in antifungal use, diagnostic testing, and clinical outcomes driving cost differences between the two strategies. Compared to the two existing published cost-effectiveness studies comparing empirical and pre-emptive antifungal therapy in FN [22,23], our model parameters are derived from composite estimates using all available data comparing these two strategies. In contrast, Martín-Peña *et al* used parameters derived solely from two small observational studies and assumed significant differences in key patient characteristics and outcomes. While they found that pre-emptive therapy was 2.6% more effective and 33% less costly, their results may have limited

Clinical Data	Value	Reference
Duration of Neutropenia (days)	18 days	[26]
IFD detection		
Empirical Therapy	0.068	Table 2
Pre-emptive Therapy	0.100	Table 2
Antifungal Use Data		
Ratio of Pre-IFD diagnosis antifungal use	0.48	Table 3
Ratio of Pre-IFD diagnosis antifungal duration	0.64	Table 3
Empirical Therapy		
Proportion with empirical antifungal use	0.50	Table 3
Duration of empirical antifungal use (days)	7.0	[26]
Pre-emptive Therapy		
Proportion with pre-emptive antifungal use	0.24	Calculated <sup>a</sup>
Duration of pre-emptive antifungal use (days)	4.5	Calculated <sup>b</sup>
Duration of antifungal treatment	84 days	[24]

#### Table 4. Clinical parameters incorporated into cost comparison model.

<sup>a</sup>[Proportion with antifungal treatment (empirical)] x [Ratio of antifungal treatment] <sup>b</sup>[Antifungal duration (empirical)] x [Ratio of antifungal duration]

doi:10.1371/journal.pone.0140930.t004

#### Table 5. Cost parameters incorporated into cost comparison model.

Diagnostic Testing Costs		Value (\$)	Reference
Diagnostic Test			
Chest CT scan		414	[32]
Galactomannan test		133	BWH/DFCI <sup>a</sup> Laborato
Cost of Diagnostic Testing (per patient per week of persistent	febrile neutropenia >4 days)		
Empirical Therapy	2 galactomannan/week and 1 CT scan	946	[26]
Pre-emptive Therapy	2 galactomannan/week and 1 CT scan	946	Expert opinion
Antifungal Treatment Costs			
Pre-IFD Diagnosis Antifungals (daily per 65kg patient)	(90% mica, 5% vori, 5% L-AmB)	244	Expert opinion
Incident IFD Treatment Antifungals (daily per 65kg patient)	(85% vori, 5% posa, 5% L-AmB, 5% mica)	101	Expert opinion
Liposomal amphotericin B (L-AmB)	3mg/kg at \$196.25 per 50mg vial	785	[33]
Micafungin (mica)		224	[33]
Voriconazole (vori)	2x200mg tablets	49	[33]
Posaconazole (posa)	800mg/day	172	[33]

<sup>a</sup>Brigham and Women's Hospital/Dana-Farber Cancer Institute

doi:10.1371/journal.pone.0140930.t005

#### Table 6. Results of the cost-comparison model<sup>a</sup>.

Strategy	Pre-IFD Diagnosis Antifungals <sup>b</sup>	Incident IFD Treatment Antifungals <sup>c</sup>	Total Cost <sup>d</sup> (\$)
Empirical Therapy	858	574	2378
Pre-emptive Therapy	263	844	2053

<sup>a</sup>All costs are per patient.

<sup>b</sup>[Daily cost of pre-IFD diagnosis antifungals] x [Proportion with pre-IFD diagnosis antifungals] x [Duration of pre-IFD diagnosis antifungals] <sup>c</sup>[Daily cost of incident IFD treatment antifungals] x [IFD detection] x [Duration of incident IFD treatment antifungals] <sup>d</sup>[Cost of diagnostic testing] + [Cost of pre-IFD diagnosis antifungals] + [Cost of incident IFD treatment antifungals]

doi:10.1371/journal.pone.0140930.t006

generalizability and validity [22]. Similarly, Barnes *et al* constructed a model that made several assumptions (most notably, differences in IFD-associated mortality, overall mortality, and antifungal toxicity between empirical and pre-emptive strategies) that are not supported by current literature examining empirical versus pre-emptive antifungal therapy [23,26,29,30,31].

Overall, we show that a diagnostic test-guided pre-emptive approach to antifungal management in FN is a clinically and economically reasonable alternative to fever-based empirical therapy. Forthcoming results of the EORTC randomized trial of caspofungin for empirical versus diagnostic-guided pre-emptive antifungal therapy in patients with acute myeloid leukemia or myelodysplastic syndrome and the subsequent economic analysis should help further elucidate some of these issues substantially [41]. Our findings also emphasize the need for ongoing investigation of the utility and cost of existing fungal diagnostic tests and the development of more efficient, accurate, and cost-effective diagnostic strategies to shift economic momentum towards more rational pre-emptive therapeutic approaches.

## **Supporting Information**

**S1 Dataset.** Original study data incorporated into meta-analysis. (XLSX)

**S1 File. PRISMA Checklist.** (DOC)

**S1 Model.** Plug-in model allowing for base case parameter adjustments. (XLS)

## **Author Contributions**

Conceived and designed the experiments: MF SK. Performed the experiments: MF SK. Analyzed the data: MF JK FM MS SK. Contributed reagents/materials/analysis tools: MF SK. Wrote the paper: MF JK FM MS SK.

## References

- Vartivarian SE, Anaissie EJ, Bodey GP. Emerging fungal pathogens in immunocompromised patinets: classification, diagnosis, and management. Clin Infect Dis, 1993; 17: Suppl 2: S487–489. PMID: 8274615
- Kontoyiannis DP, Marr KA, Park BJ, Alexander BD, Anaissie EJ, Walsh TJ, et al. Prospective surveillance for invasive fungal infections in hematopoietic stem cell transplant recipients, 2001–2006: overview of the Transplant-Associated Infection Surveillance Network (TRANSNET) Database. Clin Infect Dis, 2010; 50: 1091–1100. doi: 10.1086/651263 PMID: 20218877
- Segal BH. Aspergillosis. N Engl J Med, 2009; 360: 1870–1884. doi: <u>10.1056/NEJMra0808853</u> PMID: <u>19403905</u>
- Walsh TJ, Anaissie EJ, Denning DW, Herbrecht R, Kontoyiannis DP, Marr KA, et al. Treatment of aspergillosis: clinical practice guidelines of the Infectious Diseases Society of America. Clin Infect Dis, 2008; 46: 327–360. doi: 10.1086/525258 PMID: 18177225
- Nivoix Y, Velten M, Letscher-Bru V, Moghaddam A, Natarajan-Amé S, Fohrer C, et al. Factors associated with overall and attributable mortality in invasive aspergillosis. Clin Infect Dis, 2008; 47: 1176–1184. doi: 10.1086/592255 PMID: 18808352
- Wingard JR, White MH, Anaissie E, Raffalli J, Goodman J, Arrieta A. A randomized, double-blind comparative trial evaluating the safety of liposomal amphotericin B versus amphotericin B lipid complex in the treatment of febrile neutropenia. Clin Infect Dis, 2000; 31: 1155–1163. PMID: <u>11073745</u>
- Slobbe L, Polinder S, Doorduign JK, Lugtenburg PJ, el Barzouhi A, Steyerberg EW, et al. Outcome and medical costs of patients with invasive aspergillosis and acute myelogenous leukemia-myelodysplastic syndrome treated with intensive chemotherapy: an observational study. Clin infect Dis, 2008; 47: 1507–1512. doi: 10.1086/591531 PMID: 18990068

- Ceesay MM, Sadique Z, Harris R, et al. Prospective evaluation of the cost of diagnosis and treatment of invasive fungal disease in a cohort of adult haematology patients in the UK. J Antimicrob Chemother. 2015; 70:1175–1181. doi: <u>10.1093/jac/dku506</u> PMID: <u>25535218</u>
- Freifeld AG, Bow EJ, Sepkowitz KA, Ehrlich A, Adams EJ, Pagliuca A. Clinical practice guideline for the use of antimicrobial agents in neutropenic patients with cancer: 2010 Update by the Infectious Diseases Society of America. Clin Infect Dis, 2011; 52: 427–431. doi: <u>10.1093/cid/cig147</u> PMID: <u>21205990</u>
- Maertens J, Verhaegen J, Lagrou K, Van Eldere J, Boogaerts M. Screening for circulating galactomannan as a noninvasive diagnostic tool for invasive aspergillosis in prolonged neutropenic patients. Blood, 2001; 97: 1604–1610. PMID: <u>11238098</u>
- Kawazu M, Kanda Y, Nannya Y, Aoki K, Kurokawa M, Chiba S, et al. Prospective comparison of the diagnostic potential of real-time PCR, double-sandwich enzyme-linked immunosorbent assay for galactomannan, and a (1—>3)-beta-D-glucan test in weekly screening for invasive aspergillosis in patients with hematological disorders. J Clin Microbiol, 2004; 42: 2733–2741. PMID: 15184460
- Pfeiffer CD, Fine JP, Safdar N. Diagnosis of invasive aspergillosis using a galactomannan assay: a meta-analysis. Clin Infect Dis, 2006; 42: 1417–1427. PMID: <u>16619154</u>
- Koo S, Bryar JM, Page JH, Baden LR, Marty FM. Diagnostic performance of the (1—>3)-beta-D-glucan assay for invasive fungal disease. Clin Infect Dis, 2009; 49: 1650–1659. doi: <u>10.1086/647942</u> PMID: <u>19863452</u>
- 14. Lamoth F, Cruciani M, Mengoli C, Castagnola E, Lortholary O, Richardson M, et al. β-Glucan antigenemia assay for the diagnosis of invasive fungal infections in patients with hematological malignancies: a systematic review and meta-analysis of cohort studies from the Third European Conference on Infections in Leukemia (ECIL-3). Clin Infect Dis, 2012; 54: 633–643. doi: <u>10.1093/cid/cir897</u> PMID: 22198786
- Herbrecht R, Berceanu A. Beta-D-glucan detection test: a step towards preemptive therapy for fungal infections in neutropenic patients? Clin Infect Dis, 2008; 46: 886–889. doi: <u>10.1086/527383</u> PMID: <u>18260748</u>
- Mengoli C, Cruciani M, Barnes RA, Loeffler J, Donnelly JP. Use of PCR for diagnosis of invasive aspergillosis: systematic review and meta-analysis. Lancet Infect Dis, 2009; 9: 89–96. doi: <u>10.1016/S1473-3099(09)70019-2</u> PMID: <u>19179225</u>
- Caillot D, Casasnovas O, Bernard A, Couaillier JF, Durand C, Cuisenier B, et al. Improved management of invasive pulmonary aspergillosis in neutropenic patients using early thoracic computed tomographic scan and surgery. J Clin Oncol, 1997; 15: 139–147. PMID: <u>8996135</u>
- Caillot D, Couaillier JF, Bernard A, Casasnovas O, Denning DW, Mannone L, et al. Increasing volume and changing characteristics of invasive pulmonary aspergillosis on sequential thoracic computed tomography scans in patients with neutropenia. J Clin Oncol, 2001; 19: 253–259. PMID: <u>11134220</u>
- Drgona L, Khachatryan A, Stephens J, Charbonneau C, Kantecki M, Haider S, et al. Clinical and economic burden of invasive fungal diseases in Europe: focus on pre-emptive and empirical treatment of Aspergillus and Candida species. Eur J Clin Microbiol Infect Disease, 2014; 33:7–21.
- Cordonnier C, Robin C, Alanio A, Bretagne S. Antifungal pre-emptive strategy for high-risk neutropenic patients: Why the story is still ongoing. Clin Microbiol Infect, 2013; Suppl 6: 27–35.
- Freemantle N, Tharmanathan P, Herbrecht R. Systematic review and mixed treatment comparison of randomized evidence for empirical, pre-emptive and directed treatment strategies for invasive mould disease. J Antimicrob Chemother, 2011; 66 Suppl 1: i25–35. doi: <u>10.1093/jac/dkq439</u> PMID: <u>21177401</u>
- Martín-Peña A, Gil-Navarro MV, Aguilar-Guisado M, Espigado I, de Pipaón MR, Falantes J, et al. Costeffectiveness analysis comparing two approaches for empirical antifungal therapy in hematological patients with persistent febrile neutropenia. Antimicrob Agents Chemother, 2013; 57: 4664–4672. doi: 10.1128/AAC.00723-13 PMID: 23856767
- Barnes R, Earnshaw S, Herbrecht R, Morrissey O, Slavin M, Bow E, et al. Economic Comparison of an Empirical Versus Diagnostic-Driven Strategy for Treating Invasive Fungal Disease in Immunocompromised Patients. Clin Ther. 2015; 37:1317–1328 doi: <u>10.1016/j.clinthera.2015.03.021</u> PMID: <u>25891805</u>
- 24. De Pauw B, Walsh TJ, Donnelly JP, Stevens DA, Edwards JE, Calandra T, et al. Revised definitions of invasive fungal disease from the European Organization for Research and Treatment of Cancer/Invasive Fungal Infections Cooperative Group and the National Institute of Allergy and Infectious Diseases Mycoses Study Group (EORTC/MSG) Consensus Group. Clin Infect Dis, 2008; 46: 1813–1821. doi: 10.1086/588660 PMID: 18462102
- Maertens J, Theunissen K, Verhoef G, Verschakelen J, Lagrou K, Verbeken E, et al. Galactomannan and computed tomography-based preemptive antifungal therapy in neutropenic patients at high risk for invasive fungal infection: a prospective feasibility study. Clin Infect Dis, 2005; 41:1242–1250. PMID: 16206097

- Cordonnier C, Pautas C, Maury S, Vekhoff A, Farhat H, Suarez F, et al. Empirical versus preemptive antifungal therapy for high-risk, febrile, neutropenic patients: a randomized, controlled trial. Clin Infect Dis, 2009; 48: 1042–1051. doi: <u>10.1086/597395</u> PMID: <u>19281327</u>
- Pagano L, Caira M, Nosari A, Cattaneo C, Fanci R, Bonini A, et al. The use and efficacy of empirical versus pre-emptive therapy in the management of fungal infections: the HEMA e-Chart Project. Haematologica, 2011; 96: 1366–1370. doi: 10.3324/haematol.2011.042598 PMID: 21565903
- Girmenia C, Micozzi A, Gentile G, Santilli S, Arleo E, Cardarelli L, et al. Clinically driven diagnostic antifungal approach in neutropenic patients: a prospective feasibility study. J Clin Oncol, 2010; 28: 667– 674. doi: 10.1200/JCO.2009.21.8032 PMID: 19841328
- Hebart H, Klingspor L, Klingebiel T, Loeffler J, Tollemar J, Ljungman P, et al. A prospective randomized controlled trial comparing PCR-based and empirical treatment with liposomal amphotericin B in patients after allo-SCT. Bone Marrow Transplant, 2009; 43: 553–561. doi: <u>10.1038/bmt.2008.355</u> PMID: <u>19079316</u>
- Oshima K, Kanda Y, Asano-Mori Y, Nishimoto N, Arai S, Nagai S, et al. Presumptive treatment strategy for aspergillosis in allogeneic haematopoietic stem cell transplant recipients. J Antimicrob Chemother, 2007; 60: 350–355. PMID: <u>17584800</u>
- Morrissey CO, Chen SC, Sorrell TC, Milliken S, Bardy PG, Bradstock KF, et al. Galactomannan and PCR versus culture and histology for directing use of antifungal treatment for invasive aspergillosis in high-risk haematology patients: a randomised controlled trial. Lancet Infect Dis, 2013; 13:519–528. doi: 10.1016/S1473-3099(13)70076-8 PMID: 23639612
- Healthcare Bluebook Chest CT (with and without contrast) fair price. Available at: <u>https://www.healthcarebluebook.com</u>. Accessed on 26 May 2015.
- Truven Health Analytics. Red Book Online: Pharmacy's Fundamental Reference. Available at: <u>www.</u> micromedexsolutions.com. Accessed 26 May 2015.
- Blenow O, Remberger M, Klingspor L, Omazic B, Fransson K, Ljungman P, et al. Randomized PCRbased therapy and risk factors for invasive fungal infection following reduced-intensity conditioning and hematopoietic SCT. Bone Marrow Transplant, 2010; 45: 1710–1718. doi: <u>10.1038/bmt.2010.38</u> PMID: <u>20190840</u>
- **35.** Tan BH, Low JG, Chlebicka NL, Kurup A, Cheah FK, Lin RT, et al. Galactomannan-guided preemptive vs. empirical antifungals in the persistently febrile neutropenic patient: a prospective randomized study. Int J Infect Dis, 2011; 15: e350–356. doi: <u>10.1016/j.ijid.2011.01.011</u> PMID: <u>21397541</u>
- Aguilar-Guisado M, Espigado I, Noguer M, Parody R, Pachón J, et al. Empirical antifungal therapy in selected patients with persistent febrile neutropenia. Bone Marrow Transplant, 2010; 45: 159–164. doi: 10.1038/bmt.2009.125 PMID: 19525983
- Maertens J, Theunissen K, Verhoef G, Verschakelen J, Lagrou K, Verbeken E, et al. Galactomannan and computed tomography-based preemptive antifungal therapy in neutropenic patients at high risk for invasive fungal infection: A prospective feasibility study. Clin Infect Dis, 2005; 41: 1242–1250. PMID: 16206097
- White PL, Perry MD, Loeffler J, Melchers W, Klingspor L, Bretagne S, et al. Critical stages of extracting DNA from *Aspergillus fumigatus* in whole-blood specimens. J Clin Microbiol, 2010; 48: 3753–3755. doi: 10.1128/JCM.01466-10 PMID: 20720026
- Aguado JM, Vasquez L, Fernandez-Ruiz M, Villaescusa T, Ruiz-Camps I, Barba P, et al. Serum galactomannan versus a combination of galactomannan and polymerase chain reaction-based *Aspergillus* DNA detection for early therapy of invasive aspergillosis in high-risk hematological patients: a randomized controlled trial. Clin Infect Dis, 2015; 60: 405–414. doi: 10.1093/cid/ciu833 PMID: 25336623
- Marr KA, Schlamm HT, Herbrecht R, Rottinghaus ST, Bow EJ, Cornely OA, et al. Combination antifungal therapy for invasive aspergillosis: a randomized trial. Ann Intern Med, 2015; 162:81–89. doi: <u>10.</u> 7326/M13-2508 PMID: 25599346
- Donnelly JP, Maertens J. The end of the road for empirical antifungal treatment? Lancet Infect Dis, 2013; 13:470–472. doi: <u>10.1016/S1473-3099(13)70112-9</u> PMID: <u>23639613</u>