Check for updates

OPEN ACCESS

EDITED BY Jingzhen Yang, Nationwide Children's Hospital, United States

REVIEWED BY Yan Yang, Jining Medical University, China Xinting Pan, Mengchao Hepatobiliary Hospital, China Tao-Hsin Tung, Taizhou Hospital of Zhejiang Province Affiliated to Wenzhou Medical University, China

*CORRESPONDENCE Min Fang fm-tn0510@shutcm.edu.cn Xin Zhou 1617600731@qq.com

[†]These authors have contributed equally to this work and share first authorship

SPECIALTY SECTION

This article was submitted to Public Mental Health, a section of the journal Frontiers in Public Health

RECEIVED 19 April 2022 ACCEPTED 27 June 2022 PUBLISHED 28 July 2022

CITATION

Kong L, Ren J, Fang S, He T, Zhou X and Fang M (2022) Effects of traditional Chinese mind-body exercise-Baduanjin for type 2 diabetes on psychological well-being: A systematic review and meta-analysis. *Front. Public Health* 10:923411. doi: 10.3389/fpubh.2022.923411

COPYRIGHT

© 2022 Kong, Ren, Fang, He, Zhou and Fang. This is an open-access article distributed under the terms of the Creative Commons Attribution License (CC BY). The use, distribution or reproduction in other forums is permitted, provided the original author(s) and the copyright owner(s) are credited and that the original publication in this journal is cited, in accordance with accepted academic practice. No use, distribution or reproduction is permitted which does not comply with these terms.

Effects of traditional Chinese mind-body exercise-Baduanjin for type 2 diabetes on psychological well-being: A systematic review and meta-analysis

Lingjun Kong^{1,2†}, Jun Ren^{1†}, Sitong Fang¹, Tianxiang He¹, Xin Zhou^{1,2*} and Min Fang^{1,2,3*}

¹Yueyang Hospital of Integrated Traditional Chinese and Western Medicine, Shanghai University of Traditional Chinese Medicine, Shanghai, China, ²Institute of Tuina, Shanghai Institute of Traditional Chinese Medicine, Shanghai, China, ³Shuguang Hospital, Shanghai University of Traditional Chinese Medicine, Shanghai, China

Background: Type 2 diabetes is considered one of the most psychologically demanding chronic conditions. Patients suffering from this disease often have poor psychological well-being due to emotional stress. Baduanjin exercises, a traditional Chinese mind-body exercise, are used in the management of type 2 diabetes, especially for mental health. However, the effect of Baduanjin exercises on psychological well-being of patients with type 2 diabetes maintains controversial. Therefore, this systematic review was conducted to evaluate the effects on psychological well-being of Baduanjin exercises for type 2 diabetes.

Methods: Six electronic databases were searched from their inception to March 2022 for randomized controlled trials of Baduanjin exercises for type 2 diabetes. Two reviewers independently extracted data and assessed methodological quality based on PEDro scale. The subgroup analysis was conducted based on different control interventions. The Cochran Q statistic and l^2 were applied to assess the heterogeneity.

Results: Twenty-seven studies between 2005 and 2019 were included in our review. Most of them exceeded the cutoff score 6 based on the PEDro scale. In psychological well-being, the aggregated results indicated that Baduanjin exercises showed positive effects in psychological well-being (*SMD*, 0.96; 95% *Cl*, 0.57 to 1.36; p < 0.00001), depression (*SMD*, 1.03; 95% *Cl*, 0.08 to 1.97; p = 0.03), anxiety (*SMD*, 0.88; 95% *Cl*, 0.30 to 1.46; p = 0.003), and mental health (*SMD*, 0.72; 95% *Cl*, 0.42 to 1.02; p < 0.00001). In glycemic control, Baduanjin exercises showed better improvements in FBG (*SMD*, 0.53; 95% *Cl*, 0.34 to 0.72; p < 0.00001), HbA1c (SMD, 0.58; 95% *Cl*, 0.41 to 0.75; p < 0.00001), and 2-hPBG (*SMD*, 0.56; 95% *Cl*, 0.08 to 1.03; p = 0.02) compared with usual care/education. However, Baduanjin exercises only showed better improvements in HbA1c when compared with other exercises.

Conclusions: The traditional Chinese mind-body exercise-Baduanjin is a beneficial comprehensive therapy for type 2 diabetes, especially in promoting psychological well-being.

Systematic review registration: https://www.crd.york.ac.uk/PROSPERO/ display_record.php?RecordID=110034.

KEYWORDS

mind-body exercises, Baduanjin, type 2 diabetes, psychological well-being, mental health

Introduction

The increasing prevalence of type 2 diabetes has become a global public health concern that results in a substantial socioeconomic and healthcare burden (1). In China, the prevalence of diabetes is as high as 10.9% with many people remaining undiagnosed (2). Diabetes can cause health complications such as cardiovascular disease, nephropathy, and retinopathy. Furthermore, diabetes and its complications have a huge impact on the patients' psychological well-being (3). Type 2 diabetes is one of the most psychologically demanding chronic conditions, and patients often have poor psychological wellbeing due to emotional stress (4). Depression was associated with poorer glycemic control and the management of its complications in patients with type 2 diabetes (5).

Exercise has generally been recommended in the management of diabetes to reduce the risk factors associated with diabetes such as obesity, sedentary lifestyle, and a high fat diet (6). Low-to-moderate daily exercises are recognized to contribute to glycemic control, psychological well-being, and the management of the complications of type 2 diabetes (7). In China, Baduanjin exercises usually are used as the complementary therapy by the patients with type 2 diabetes, which include eight movements: "holding the hands high with palms up to regulate the internal organs," "posing as an archer shooting both left- and right-handed," "holding one arm aloft to regulate the functions of the spleen and stomach," "looking backwards to prevent sickness and strain," "swinging the head lowering the body to relieve stress," "moving the hands down the back and legs and touching the feet to strengthen the kidneys," "thrusting the fists and making the eyes glare to enhance strength," and "raising and lowering the heels to cure diseases." Compared with conventional exercises, Baduanjin exercises, as the traditional Chinese mind-body exercises, emphasize breathing regulation, musculoskeletal relaxation, and relaxing mindfulness for maximizing both physical and psychological well-being of patients with chronic illnesses.

The previous review indicated that Baduanjin exercises plus conventional drug treatments have positive effects in glycemic control of the patients with type 2 diabetes (8). However, there was no systematic review focusing on psychological well-being of Baduanjin exercises for type 2 diabetes. Good psychological well-being could contribute to glycemic control. Several studies have shown beneficial effects in improving depression and anxiety of patients with type 2 diabetes (9-12), but the evidence on the effects of Baduanjin exercises in improving psychological well-being of patients with type 2 diabetes is still insufficient.

Therefore, the current systematic review evaluated the effects of traditional Chinese mind-body exercise-Baduanjin for patients with type 2 diabetes. It provided evidence-based information for the clinical application of Baduanjin exercises for type 2 diabetes, especially for improving psychological well-being.

Methods

Trial registration

This systematic review was prospectively registered in PROSPERO with the number CRD42018110034.

Search strategy

The following electronic databases were searched from their inceptions to March 2022: PubMed, EMBASE, Cochrane Library, China Knowledge Resource Integrated Database (CNKI), Weipu Database for Chinese Technical Periodicals, and Wanfang Data Information. The search terms were diabetes, Baduanjin, eight-brocade exercises, eight-treasured exercises, and eight section brocades. The literature was obtained from other sources: the reference lists of the related reviews, unpublished dissertations, and manual searching at the library of Shanghai University of Traditional Chinese Medicine. There were no restrictions on language or publication status.

Study selection

In this review, the eligibility criteria for included studies were: (a) randomized clinical trials (RCTs). (b) participants diagnosed with type 2 diabetes, there were no limitations on age, gender, or nationality. (c) Baduanjin exercises were used as a complementary therapy for type 2 diabetes, and all participants received the conventional drugs of type 2 diabetes. The control interventions included usual care, education, and any complementary and alternative therapies without Baduanjin exercises. (d) the primary outcomes included psychological well-being assessed by the Global well-being schedule (GWB) and WHO-5 well-being index (WHO-5); depression assessed by Hamilton depression scale (HAMD), Montgomery Asberg depression rating scale (MADRS), and Self-rating depression scale (SDS), and anxiety assessed by Hamilton anxiety scale (HAMA), and Self-rating anxiety scale (SAS). The secondary outcomes were fasting blood glucose (FBG), glycosylated hemoglobin (HbA1c), 2-h postprandial blood glucose (2-hPBG), and quality of life assessed by 36-Item short-form health survey (SF-36), Diabetes specific quality of life (DSQL), and European quality of life 5-dimensions (EQ-5D). The selection of studies was independently conducted by two reviewers (JR and SF) with good agreement (k = 0.86, 95% CI 0.54 to 1.00). Any disagreements were discussed by all reviewers.

Data extraction

According to the pre-defined criteria, data extraction was independently performed by two reviewers (LK and XZ) with good agreement (k = 0.847, 95% CI 0.66 to 1.00). The following information was extracted: first author, year, and country; sample size; duration of disease; mean age; main outcomes; interventions of Baduanjin exercises group; and interventions of the control group. Only the first phase data were extracted in the crossover studies. Any discrepancies were discussed by all reviewers.

Quality assessment

Two reviewers (LK and XZ) independently assessed the methodological quality of the included studies using the Physiotherapy Evidence Database (PEDro) scale, which was reported to have a fair to good reliability for RCTs of the physiotherapy in systematic reviews. The PEDro scale includes (a) study eligibility criteria specified, (b) random allocation of subjects, (c) concealed allocation, (d) measure of similarity between groups at baseline, (e) subject blinding, (f) therapist blinding, (g) assessor blinding, (h) <15% dropouts, (i) intention-to-treat analysis, (j) between-group statistical comparisons, and (k) point measures and variability data. The PEDro score was calculated by criteria (b) to (k) according to meeting the criteria or not. The previous studies reported that a cut point of 6 using the PEDro scale indicated high-quality studies (13). Any disagreement was resolved by discussion between the reviewers.

Data synthesis and analysis

The meta-analysis was performed using the Review Manager Version 5.3 software. For continuous data, the changes from baseline were used in the meta-analysis. The standardized mean difference (SMD) and 95% confidence intervals (CIs) were calculated. A random effects model was used for the better clinical heterogeneity. The Cochran Q statistic (considered to be statistically significant when p < 0.10) and I^2 (where $I^2 > 30\%$ indicates moderate heterogeneity; $I^2 > 50\%$ substantial heterogeneity; and > 75% considerable heterogeneity) were used to assess the heterogeneity. A sensitivity analysis was conducted to explore possible source of heterogeneity when > 75% considerable heterogeneity. The subgroup analysis was conducted based on different control interventions. The risk of publication bias was assessed if more than ten trials were included in the meta-analysis. The p < 0.05 was considered to be statistically significant.

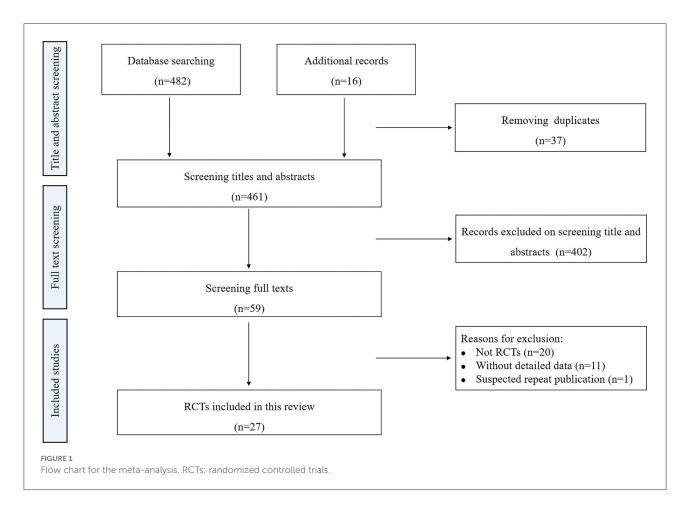
Results

Search and selection

The literature search identified 498 records. After removing duplications, 461 potentially relevant studies were identified. A total of 402 studies were excluded after screening the titles and abstracts. We examined 59 full texts for inclusion in our review. After screening the full texts, 32 studies were excluded. Finally, 27 studies were included in our review (10–12, 14–37). The detailed process is summarized in Figure 1.

Characteristics of the included studies

Twenty-seven studies assessed the effects of Baduanjin exercises, as a complementary therapy, for type 2 diabetes. All studies were conducted in China between 2005 and 2019. A total of 2,048 participants with the mean age of 56.86 ± 6.29 were included in the eligible studies. The diseases duration was 7.53 ± 3.44 years, and control interventions included usual care, education, walking, Tai Chi, and aerobic exercises. The duration of the Baduanjin exercises ranged from 4 to 48 weeks, and almost half of the participants experienced 24 weeks of Banduanjin exercises. The frequency ranged from 2 to 12 sessions per week, and 59% of the studies used 7 sessions per week. The time of each session ranged from 20 to 90 min (43.20 ± 17.77). None assessed the follow-up effect of Baduanjin exercises for type 2 diabetes. The characteristics of the included studies are summarized in Table 1.



Methodological quality

Most studies (89%) of Baduanjin exercises for type 2 diabetes exceeded the PEDro cutoff score of 6. The greatest potential bias was associated with blinding and concealed allocation. Only two studies performed assessor blinding (11, 29) and five studies did not use the intention-to-treat analysis (11, 26, 32, 33, 37). Other items were scored positive in the included studies. The detailed scores were shown in Table 2.

Synthesis of the results

Psychological well-being

The aggregated result in the meta-analysis showed that Baduanjin exercises significantly improved the psychological well-being of patients with type 2 diabetes (*SMD*, 0.96; 95% *CI*, 0.51 to 1.41; p < 0.0001, Figure 2). In the subgroup analysis, the aggregated results indicated that Baduanjin exercises showed better improvements in psychological well-being (*SMD*, 0.96; 95% *CI*, 0.57 to 1.36; p < 0.00001, Figure 2), depression (*SMD*, 1.03; 95% *CI*, 0.08 to 1.97; p = 0.03, Figure 2) and anxiety (*SMD*, 0.88; 95% *CI*, 0.30 to 1.46; p = 0.003, Figure 2) compared with usual care/education. Sun also reported that 6 months of Baduanjin exercise showed better improvements in depression and anxiety in patients with type 2 diabetes compared with aerobic exercises (30). Sensitivity analyses yielded similar and non-significant differences for the above-mentioned outcomes.

Quality of life

In mental component scores, the aggregated result demonstrated that Baduanjin exercises also significantly improved mental health of the patients with type 2 diabetes (*SMD*, 0.72; 95% *CI*, 0.42 to 1.02; p < 0.00001, Figure 3A). In the subgroup analysis, Baduanjin exercises showed better improvements in mental health compared with usual care/education (*SMD*, 0.69; 95% *CI*, 0.33 to 1.04; p = 0.0001, Figure 3A) and other exercises (*SMD*, 0.84; 95% *CI*, 0.21 to 1.47; p = 0.009, Figure 3A). In physical component scores, Baduanjin exercises showed better improvements in physical health compared with usual care/education (*SMD*, 1.06; 95% *CI*, 0.40 to 1.73; p = 0.002, Figure 3B), but not compared with other exercises (*SMD*, 0.94; 95% *CI*, 0.02 to 1.87; p = 0.05, Figure 3B). Sensitivity analyses yielded similar and non-significant differences for the above-mentioned outcomes.

Study	Sample size	Mean age (year)	Duration of disease (year)	Follow- up (months)	Main outcomes	Baduanjin group intervention	Control group intervention	
Zhang	25	58.4 ± 8.18	10.9 ± 6.84		FBG, HbA1c, SCL-90,	Baduanjin	Usual care	
et al. (14)	20	58 ± 7.02	6.2 ± 6.84	_	SF-36	(60 min, 3/week, 8 weeks)	Usual care	
Wang	40	50 ± 7.02 57.8 ± 7.5	0.2 ± 0.04 NR	_	FBG, HbA1c	Baduanjin	Usual care	
et al. (15)	39	57.0 ± 7.5 56.5 ± 6.9	IVIC		100, 110/110	(60 min, 7/week, 24 weeks)	Osual care	
Pan et al.	24	47 ± 7	2.5 ± 1.1	_	FBG, HbA1c, BMI,	Baduanjin	Usual care	
(16)	24	45 ± 9	2.6 ± 0.8		WHR	(45 min, 5/week, 24 weeks)	could care	
Huang	30	57.8 ± 7.5	3-10	_	FBG, HbA1c	Baduanjin	Usual care	
et al. (17)	30	56.5 ± 6.9			-,	(60 min, 7/week, 24 weeks)		
Zhang	15	54.9	NR	_	FBG, HbA1c, 2-hPBG,	Baduanjin	Usual care	
et al. (10)	15				MARDS, HAMA	(60 min, 7/week, 24 weeks)		
Zhou	63	67.4 ± 9.23	7.98 ± 1.09	_	FBG, HbA1c, 2-hPBG,	Baduanjin	Aerobic exercises (30 min,	
et al. (18)	63	68.13 ± 10.64	7.87 ± 1.78		BMI, WHR	(30 min, 7/week, 12 weeks)	3-5/week, 12 weeks)	
Duan	100	45 Saturday,	2.6 ± 0.8	_	FBG, HbA1c, BMI,	Baduanjin	Aerobic exercises (30 min,	
et al. (19)	100	July 9, 2022 11:12 am± 9 47 ± 7	2.5 ± 1.1		WHR	(20 min, 7/week, 8 weeks)	7/week, 8 weeks)	
Guan	40	47 ± 7 59.20 ± 8.80	3-18	_	FBG, HbA1c, 2-hPBG,	Baduanjin	Usual care	
et al. (11)	40	59.20 ± 8.30 58.70 ± 8.30	2-17		SAS, SDS	(60 min, 7/week, 24 weeks)	Osual care	
Ji et al.	32	60.31 ± 7.23	NR	_	FBG, HbA1c, 2-hPBG,	Baduanjin	Education	
(12)	30	60.26 ± 7.15			SAS, SDS, GWB	(45 min, 7/week, 8 weeks)	Duudutton	
Liu et al.	33	62.64 ± 5.98	6.85 ± 5.9	_	HbA1c, SDS, SF-36	Baduanjin	Education (30 min,	
(20)	36	65.64 ± 8.38	8.25 ± 5.94			(40 min, 3–5/week, 12 weeks)	1/2 weeks, 12 weeks)	
Li et al.	54	54.21 ± 9.47	6.95 ± 3.63	_	FBG, HbA1c, BMI, SF-36	Baduanjin	• Aerobic exercise (30 min,	
(21)	54	50.42 ± 9.68	6.02 ± 3.29			(30 min, 7/week, 36 weeks)	7/week, 36 weeks)	
	54	51.62 ± 7.83	6.31 ± 3.53				• Tai Chi (30 min, 7/week,	
	54	52.69 ± 8.37	7.22 ± 4.14				36 weeks)	
							• Usual care	
Lin et al.	19	64.5 ± 11.5	2-12	_	FBG, HbA1c	Baduanjin	Usual care	
(22)	19	60.8 ± 12.2	2-9			(90 min, 7/week, 24 weeks)		
Chen	10	60.00 ± 5.23	NR	_	FBG, HbA1c, 2-hPBG,	Baduanjin	• Walking (30 min, 14/ week	
et al. <mark>(23)</mark>	10	63.70 ± 5.40			SF-36	(5/ week, 24 weeks)	24 weeks)	
	10	63.33 ± 7.78					Education	
Li et al.	20	53.6 ± 8.7	7.6 ± 3.6	_	FBG, HbA1c, 2-hPBG,	Baduanjin	Usual care	
(24)	20	51.4 ± 9.2	7.7 ± 3.9		PSQI	(30 min, 7/week, 4 weeks)		
Liu et al.	20	57 ± 7	5.5 ± 1.1	_	HbA1c SAS	Baduanjin	Usual care	
(25)	20	55 ± 9	5.6 ± 0.8			(30 min, 5/week, 24 weeks)		
Ren et al.	10	60.38 ± 4.81	NR	_	FBG, HbA1c, 2-hPBG,	Baduanjin	• Walking (30 min, 5/week,	
(26)	9	63.12 ± 7.2			SF-36, BMI, WHR	(5/week, 24 weeks)	24 weeks)	
	9	60.38 ± 5.81					• Education	
Wei et al.	20	63.9 ± 7.6	NR	_	SF-36	Baduanjin	• Walking (30 min,	
(27)	20	64.8 ± 5.8				(30 min, 5–7/week, 12	5–7/week,	
	20	65.3 ± 6.0				weeks)	12 weeks)	
							Usual care	
Zhou	13	51-72	0.5-25	_	FBG, HbA1c, SDS	Baduanjin	Usual care	
et al. <mark>(28)</mark>	12	58-80	1–24			(30 min, 7/week, 12 weeks)		
Peng	71	NR	NR	_	FBG, SAS, SCL-90	Baduanjin	Usual care	
et al. <mark>(29)</mark>	70					(60 min, 7/week, 24 weeks)		

TABLE 1 Randomized controlled trials assessing the effect of Baduanjin exercises for type 2 diabetes.

(Continued)

Study	Sample size	Mean age (year)	Duration of disease (year)	Follow- up (months)	Main outcomes	Baduanjin group intervention	Control group intervention
Sun et al.	33	46.1 ± 11.8	NR	_	FBG, HbA1c, 2-hPBG,	Baduanjin	Aerobic exercises (60 min,
(30)	32				SAS, SDS	(60 min, 2/week, 24 weeks)	2/week, 24 weeks)
Wang	30	61.7 ± 6.9	10.6 ± 4.1	_	FBG, HbA1c	Baduanjin	Usual care
et al. (31)	30	61.3 ± 8.4	10.2 ± 3.6			(20 min, 5/week, 6 weeks)	
Zhang	45	57 ± 2.4	15 ± 0.6	_	FBG, HbA1c	Baduanjin	• Aerobic exercises (30 min,
et al. (32)	45	55.4 ± 1.70	14.5 ± 0.7			(30 min, 7/week, 100 days)	7/week, 100 days)
	18	58.2 ± 1.00	14.2 ± 0.5				• Usual care
Yang et al.	55	52.40 ± 2.30	11.20 ± 2.10	_	HbA1c, HAMD, DSQL	Baduanjin	Education (30 min,
(33)	55	50.30 ± 3.40	10.80 ± 1.90			(60 min, 7/week, 12 weeks)	6 sessions, 12 weeks)
He et al.	30	49.63 ± 12.97	4.29 ± 3.96	_	EQ-5D, WHO-5	Baduanjin	• Walking (20-60 min,
(34)	28	52.04 ± 10.60	4.99 ± 4			(20–60 min, 3–7/week, 48	3-7/week, 48 weeks)
	30	51.03 ± 11.73	4.82 ± 4.05			weeks)	Education
Liu et al.	45	45.01 ± 3.14	3.12 ± 1.51	_	DSQL	Baduanjin	Usual care
(35)	45	43.98 ± 2.81	3.26 ± 0.95			(20 min, 10/week, 12	
						weeks)	
Miao	40	$53.96 \pm 5,\!94$	NR	_	SF-36	Baduanjin	Usual care
et al. (36)	40	55.56 ± 5.96				(20 min, 12/week, 12	
						weeks)	
Guo et al.	15	57.77 ± 6.89	10.27 ± 7.63	_	FBG, HbA1c, 2-hPBG,	Baduanjin	Usual care
(37)	15	57.53 ± 6.14	11.60 ± 6.24		BMI, SDSCA	(40–60 min, 4/week, 12 weeks)	

TABLE 1 Continued

BMI, Body mass index; FBG, Fasting blood glucose; DSQL, Diabetes specific quality of life; EQ-5D, European quality of life 5-dimensions; GWB, Globle well-being schedule; HAMA, Hamilton anxiety scale; HAMD, Hamilton depression scale; HbA1c, Gglycosylated haemoglobin; 2-hPBG, 2-h postprandial blood glucose; MADRS, Montgomery asberg depression rating scale; NR, Not reported; PSQI, Pittsburgh sleep quality index; SAS, Self-rating anxiety scale; SDS, Self-rating depression scale; SDSCA, Summary of diabetes self care activities; SCL-90, Symptom checklist 90; SF-36, 36-Item short form health survey; WHO-5, WHO-5 well-being index.

Glycemic control

Compared with usual care/education, Baduanjin exercises showed better improvements in FBG (*SMD*, 0.53; 95% *CI*, 0.34 to 0.72; p < 0.00001, Figure 4A), HbA1c (*SMD*, 0.58; 95% *CI*, 0.41 to 0.75; p < 0.00001, Figure 4B), and 2-hPBG (*SMD*, 0.59; 95% *CI*, 0.20 to 0.99; p = 0.003, Figure 4C). However, the aggregated result indicated that the Baduanjin exercises only showed better improvements in HbA1c (*SMD*, 0.47; 95% *CI*, 0.12 to 0.83; p = 0.009, Figure 4B) compared with other exercises. Baduanjin exercises did not get better gains in FBG (*SMD*, 0.40; 95% *CI*, -0.02 to 0.82; p = 0.06, Figure 4A) or 2-hPBG (*SMD*, 0.35; 95% *CI*, -0.07 to 0.78; p = 0.10, Figure 4C) compared with other exercises. Sensitivity analyses yielded similar and non-significant differences for the abovementioned outcomes.

Body fat control

The aggregated result also showed that Baduanjin exercises got better gains on body mass index compared with usual care/education (SMD, 0.56; 95% CI, 0.08 to

1.03; p = 0.02, Figure 5A) and other exercises (*SMD*, 0.52; 95% *CI*, 0.20 to 0.83; p = 0.001, Figure 5A). However, Baduanjin exercises did not show better improvements in wait-hip ratio of patients compared with usual care/education (*SMD*, 0.42; 95% *CI*, -0.08 to 0.92; p = 0.10, Figure 5B) or other exercises (*SMD*, -0.84; 95% *CI*, -2.70 to 1.02; p = 0.38, Figure 5B). Sensitivity analyses yielded similar and non-significant differences for the above-mentioned outcomes.

Publication bias

The funnel plots for Badunjin exercises for type 2 diabetes in FBG and HbA1c including 20 RCTs, respectively, are shown in Figure 6. The publication bias was small because the spots were substantially symmetric.

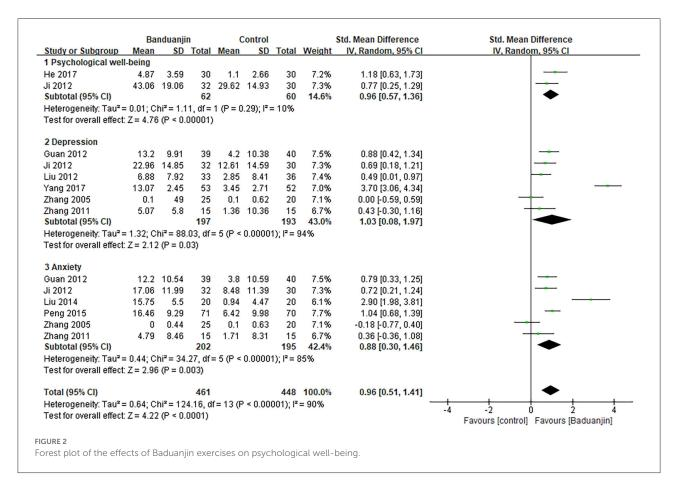
Adverse events

None of the included studies reported whether there were adverse events or not.

TABLE 2	PEDro scale	e of quality	for the	included trials.
---------	-------------	--------------	---------	------------------

Study	Eligibility criteria	Random allocation	Concealed allocation	Similar at baseline	Subjects blinded	Therapists blinded	Assessors blinded	<15% dropouts	Intention- to-treat analysis	Between- group comparisons	Point measures and variability data	Total
Zhang et al. (14)	1	1	0	1	0	0	0	1	1	1	1	6
Wang et al. (15)	1	1	0	1	0	0	0	1	1	1	1	6
Pan et al. (16)	1	1	0	1	0	0	0	1	1	1	1	6
Huang et al. (17)	1	1	0	1	0	0	0	1	1	1	1	6
Zhang et al. (10)	1	1	0	1	0	0	0	1	1	1	1	6
Zhou et al. (18)	1	1	0	1	0	0	0	1	1	1	1	6
Duan et al. (19)	1	1	0	1	0	0	0	1	1	1	1	6
Guan et al. (11)	1	1	0	1	0	0	1	1	0	1	1	6
Ji et al. (12)	1	1	0	1	0	0	0	1	1	1	1	6
Liu et al. <mark>(20)</mark>	1	1	0	1	0	0	0	1	1	1	1	6
Li et al. (21)	1	1	0	1	0	0	0	1	1	1	1	6
Lin et al. (22)	1	1	0	1	0	0	0	1	1	1	1	6
Chen et al. (23)	1	1	0	1	0	0	0	1	1	1	1	6
Li et al. (24)	1	1	0	1	0	0	0	1	1	1	1	6
Liu et al. (25)	1	1	0	1	0	0	0	1	1	1	1	6
Ren et al. (26)	1	1	0	1	0	0	0	1	0	1	1	5
Wei et al. (27)	1	1	0	1	0	0	0	1	1	1	1	6
Zhou et al. (28)	1	1	0	1	0	0	0	1	1	1	1	6
Peng et al. (29)	1	1	0	1	0	0	1	1	1	1	1	7
Sun et al. (30)	1	1	0	1	0	0	0	1	1	1	1	6
Wang et al. (31)	1	1	0	1	0	0	0	1	1	1	1	6
Zhang et al. (32)	1	1	0	1	0	0	0	1	0	1	1	5
Yang et al. (33)	1	1	1	1	0	0	0	1	0	1	1	6
He et al. (34)	1	1	0	1	0	0	0	1	1	1	1	6
Liu et al. (35)	1	1	0	1	0	0	0	1	1	1	1	6
Miao et al. (36)	1	1	0	1	0	0	0	1	1	1	1	6
Guo et al. (37)	1	1	0	1	0	0	0	1	0	1	1	5

Criteria (2-11) were used to calculate the total PEDro score. Each criterion was scored as either 1 or 0 according to whether the criteria was met or not, respectively.

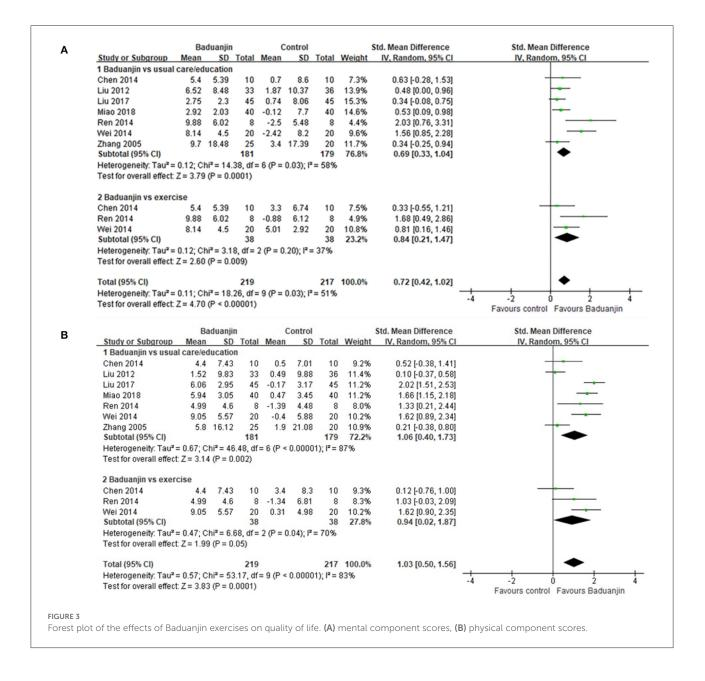


Discussion

To our knowledge, the current study is the first systematic review that attempts to summarize and examines the effects on the psychological well-being of Baduanjin exercises, as the complementary therapy, for type 2 diabetes. The current results demonstrate that Baduanjin exercises can significantly improve the psychological well-being of patients with type 2 diabetes such as depression, anxiety, mental health, and global well-being. In glycemic control, Baduanjin exercises showed better improvements than usual care/education, but not other exercises. However, there was insufficient evidence on the long-term effects of Baduanjin exercises for type 2 diabetes.

The previous review reported that evidence from metaanalysis suggested that Baduanjin exercises plus conventional therapy have positive effects on the type 2 diabetes (8). In the included studies, conventional therapy included training, regular drug treatment, relaxation exercises, and regular healthcare. The control interventions included regular healthcare, regular drug treatment, and aerobics. However, the detailed subgroup analysis was not conducted based on different conventional therapy and control intervention. Furthermore, the effects on the psychological well-being of Baduanjin exercises for type 2 diabetes were not focused on the previous review. Baduanjin exercises, as the traditional Chinese mindbody exercises, have positive effects on anxiety and depression of patients with type 2 diabetes (10–12). Good psychological well-being could contribute to glycemic control. In our review, the study of Baduanjin exercises plus other exercises was not included. The detailed subgroup analysis was conducted based on different control interventions. And the current review showed the evidence of the effects on the psychological well-being of Baduanjin exercises, as the complementary therapy, for type 2 diabetes. Therefore, there was more powerful evidence on glycemic control and promoting psychological well-being of Baduanjin exercises for type 2 diabetes in our review.

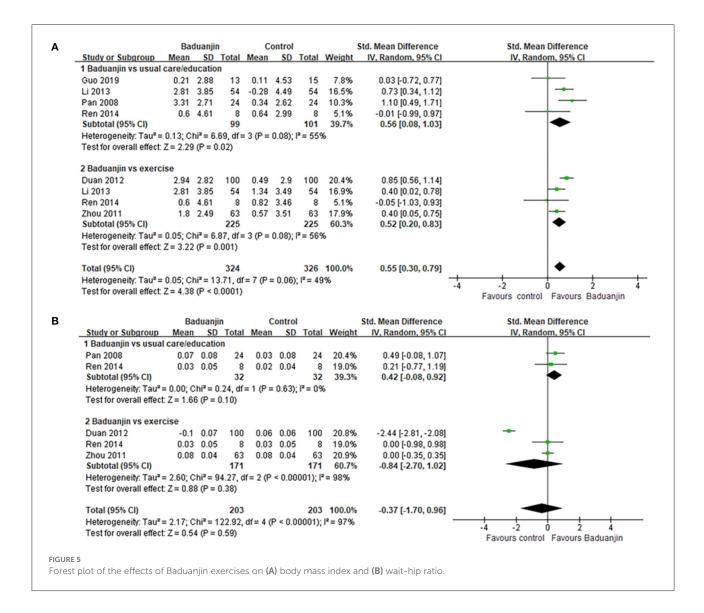
Most included studies reported the beneficial effect on the quality of life and psychological well-being of Baduanjin exercises for type 2 diabetes. The results also supported the positive effects of Baduanjin exercises on improving depression, anxiety, mental health, and global well-being of patients with type 2 diabetes. Baduanjin exercises can effectively ameliorate the symptoms of depression and blood glucose levels of patients with type 2 diabetes possibly by regulating the dysregulated expression of lncRNA, mRNA, and circRNA (38). Compared



with the conventional exercises focusing on strengthening physical health, Baduanjin exercises, as a traditional Chinese mind-body exercise, emphasize breathing regulation, an empty state of mindfulness, and musculoskeletal relaxation in order to maximize both physical and psychological well-being. These mindfulness-based elements are very important in reducing anxiety and depression (39). The rhythmic breathing regulation has a calming effect on stress-related behaviors (40). The previous study indicated that the effect in reducing depression of Baduanjin exercises was associated with increased levels of plasma adiponectin, which has an antidepressant-like function (41). The previous review also indicated positive effects in the quality of life and mental health of Baduanjin exercises for college students, elderly, and patients with chronic physical illnesses and mental problems (42). Li et al. (24) reported that Baduanjin exercises improved the sleep quality of type 2 diabetes that may promote psychological well-being.

In glycemic control, Baduanjin exercises, as a complementary therapy, showed better effects in FBG, HbA1c, and 2-hPBG than usual care/education. Based on the theories of traditional Chinese medicine, Baduanjin exercises could dredge meridians and collaterals, facilitate blood circulation, and regulate the internal organs to enhance one's health. The review

A	Baduanjin Control Std. Mean Difference <u>Study or Subgroup Mean SD Total Mean SD Total Weight IV, Random, 95% CI Yean</u> 1 Baduanjin vs usual carie/ducation	
	Zhang 2005 0.9 2.76 25 -0.1 1.77 20 4.2% 0.41 [-0.18, 1.01] 2007 Wang 2007 4.85 1.7 40 3.19 2.06 39 5.2% 0.87 [0.41, 1.33] 2007 Pan 2008 1.22 1.06 24 0.52 1.4 24 4.4% 0.55 [0.02, 1.13] 2002	· · · ·
	Zhang 2011 1.18 1.39 15 0.6 2.18 15 3.5% 0.31 [-0.41, 1.03] 2011 Huang 2011 1.5 2.71 30 0.38 2.06 30 4.8% 0.46 [-0.05, 0.97] 2011	
	Guan 2012 1.53 2.21 39 0.9 2.14 40 5.4% 0.29 [-0.16, 0.73] 2012 Ji 2012 3 1.27 32 2.17 1.2 30 4.8% 0.66 [0.15, 1.18] 2012 Lin 2013 0.39 2.12 19 0.33 2.61 19 4.0% 0.02 [-0.61, 0.66] 0.015, 0.66] 0.012	2
	Li 2013 1.3 2.31 54 -0.14 2.83 54 5.9% 0.55 [0.17, 0.84] 2013 Zhou 2014 2.32 1.08 13 0.01 0.91 12 2.2% 2.23 [1.19, 3.26] 2014	3
	Chen 2014 0.99 1.21 10 -0.49 2.06 10 2.5% 0.84 [-0.08, 1.76] 2014 Ren 2014 0.63 0.74 8 -0.23 1.11 8 2.2% 0.86 [-0.18, 1.90] 2014	
	Li 2014 0.34 3.02 20 0.57 2.37 20 4.1% -0.08 [+0.70, 0.54] 2014 Wang 2015 2.6 0.72 30 1.9 0.5 30 4.6% 1.11 [0.57, 1.66] 2015 Peng 2015 0.72 3.33 71 0.1 3.76 70 6.3% 0.17 [-0.16, 0.50] 2015	5
	Zhang 2015 1.5 1.49 32 0.8 1.5 18 4.3% 0.46 [-0.12, 1.05] 2015 Guo 2019 1.1 1.37 13 0.16 1.77 15 3.3% 0.57 [-0.19, 1.33] 2019	5 +
	$ \begin{array}{ccccc} \text{Subtotal (95\% Cl)} & 475 & 454 & 71.7\% & 0.53 [0.34, 0.72] \\ \text{Heterogeneib;} & \text{Tau}^2 = 0.07; \ \text{Ch}^2 = 30.15, \ \text{df} = 16 \ (\text{P} = 0.02); \ \text{P} = 47\% \\ \text{Test for overall effect } Z = 5.47 \ (\text{P} < 0.00001) \\ \end{array} $	•
	2 Baduanjin vs exercise Zhou 2011 1.24 2.97 63 0.3.08 63 6.1% 0.41 [0.05, 0.76] 2011	
	Duan 2012 0.72 1.05 100 0.45 1.12 100 6.8% 0.25 { [0.03, 0.53] 2012 Li 2013 1.3 2.31 54 1.01 2.5 54 5.9% 0.12 { [0.26, 0.50] 2013 Ren 2014 0.63 0.74 8 0.94 0.83 8 2.3% -0.37 { [1.36, 0.62] 2014	3 +
	Chen 2014 0.99 1.21 10 0.9 0.95 10 2.7% 0.08 [-0.80, 0.96] 2014 Sun 2015 5.08 2 33 1.76 2.09 32 4.5% 1.60 [1.04, 2.17] 2015	
	$ \begin{array}{l} \mbox{Subtoal} (95\% \ C) & 268 & 267 & 28.3\% & 0.40 \ [-0.02, 0.82] \\ \mbox{Heterogeneity} T au^* = 0.20; \ Ch^{\mu} = 23.48, \ dr = 5 \ (P = 0.0003); \ P = 79\% \\ \mbox{Test for overall effect } Z = 1.85 \ (P = 0.06) \\ \end{array} $	
	Total (95% Cl) 743 721 100.0% 0.50 [0.32, 0.68] Heterogeneity: Tau ² = 0.10; Chi ² = 55.10, df = 22 (P = 0.0001); l ² = 60%	-2 -1 0 1 2
_	Test for overall effect: Z = 5.52 (P < 0.00001)	Favours control Favours Baduanjin
В	Baduanjin Control Std. Mean Difference Std. Versence SD Total Mean SD Total Weight IV, Random, 95% CI Year 1 Baduanjin vs usual careleducation	Std. Mean Difference r IV. Random, 95% Cl
	Zhang 2005 0.8 1.67 25 1 1.31 20 3.9% -0.13 [-0.72, 0.46] 2005 Wang 2007 2.12 2.01 40 0.92 2.37 39 5.1% 0.54 [0.09, 0.99] 2007	·
	Pan 2008 0.93 1.54 24 0.37 1.39 24 4.0% 0.38 (-0.20, 0.95) 2006 Huang 2011 0.79 1.4 30 0.12 1.3 30 4.5% 0.49 (-0.02, 1.00) 2011 Zhang 2011 0.74 1.29 15 0.95 1.57 15 3.0% -0.14 (-0.86, 0.57) 2011	I
	Ji 2012 2 0.86 32 1.25 0.8 30 4.4% 0.89[0.37,1.41] 2012 Guan 2012 1.34 1.09 39 0.35 1.16 40 5.0% 0.87[0.41,1.33] 2012	2
	Liu 2012 0.89 1.48 33 0.17 1.74 36 4.8% 0.44 [-0.04, 0.92] 2012 Li 2013 1.31 2.41 54 -0.14 2.84 54 5.8% 0.55 [0.16, 0.93] 2013	3
	Lin 2013 1.03 1.33 19 0.16 1.37 19 3.4% 0.63 [-0.02,1.28] 2013 Chen 2014 0.95 0.61 10 -0.66 0.63 10 1.3% 2.49 [1.26,3.7] 2014 Ren 2014 0.58 0.38 8 0.27 0.6 8 1.8% 0.58 [-0.42,1.59] 2014	
	Li 2014 0.61 1.32 20 0.12 1.95 20 3.6% 0.29 [-0.33, 0.91] 2014 Li 2014 1.12 1.29 20 0.36 1.45 20 3.5% 0.54 [-0.09, 1.18] 2014	
	Zhou 2014 1.44 1.46 13 -0.64 1.51 12 2.2% 1.36 [0.47, 2.24] 2014 Wang 2015 1.5 0.61 30 0.9 0.78 30 4.3% 0.85 [0.32, 1.38] 2015 Zhang 2015 1.5 1.31 32 1 1.46 18 3.9% 0.36 [0.32, 1.38] 2015	5
	Yang 2017 0.89 1.48 53 -0.01 1.74 52 5.7% 0.55 [0.16, 0.94] 2017 Guo 2019 0.42 0.63 13 -0.55 0.99 15 2.6% 1.12 [0.31, 1.92] 2019	/
	$ \begin{array}{llllllllllllllllllllllllllllllllllll$	•
	Z Baduanjin vs exercise Zhou 2011 2.84 1.28 63 2 1.98 63 6.1% 0.50 [0.15, 0.86] 2011	
	Duan 2012 1.2 1.47 100 0.19 1.52 100 6.9% 0.67 [0.39, 0.96] 2012 Li 2013 1.31 2.41 54 1.08 2.36 54 5.8% 0.10 [-0.28, 0.47] 2013 Chen 2014 0.95 0.61 10 0.47 0.59 10 2.1% 0.77 [-0.15, 1.68] 2014	3 +
	Ren 2014 0.58 0.38 8 0.94 0.49 8 1.8% -0.78 [-1.80, 0.25] 2014 Sun 2015 4.51 2.26 33 2 2.38 32 4.4% 1.07 [0.55, 1.59] 2015	·
	$ \begin{array}{llllllllllllllllllllllllllllllllllll$	•
	Total (95% CI) 778 759 100.0% 0.56 [0.41, 0.71] Heterogeneity: Tau ² = 0.07; Chi ² = 46.53, df = 24 (P = 0.004); P = 48% Test for overall effect: Z = 7.18 (P < 0.00001)	-2 -1 0 1 2 Favours control Favours Baduanjin
C	Baduanjin Control Std. Mean Difference <u>Study or Subgroup Mean SD Total Mean SD Total Weight IV, Random, 95% CI Year</u> 1 Baduanjin vs usual care/education	
	Zhang 2011 2.04 3.54 15 1.25 4.02 15 8.6% 0.20 {-0.51, 0.92} 2011 Guan 2012 3.15 2.7 40 0.85 2.69 40 12.4% 0.85 [0.99, 1.30] 2012 J 2012 5.28 2.81 32 2.62 2.48 30 11.3% 0.99 [0.46, 1.52] 2011	2
	Li 2014 -0.43 4.39 20 0.6 4.7 20 9.9% -0.22 [-0.84 0.40] 2014 Chen 2014 3.01 2.91 10 -0.24 2.49 10 6.0% 1.15 [0.19, 2.11] 2014	
	Ren 2014 1.94 1.28 8 -1.39 3.71 8 5.1% 1.13 [0.05, 2.21] 2014 Guo 2019 1.33 2.93 13 0.32 3.75 15 8.2% 0.29 [-0.46, 1.04] 2019	4
	$ \begin{array}{llllllllllllllllllllllllllllllllllll$	-
	2 Baduanjin vs exercise Zhou 2011 3.57 4.05 63 3.2 4.31 63 14.3% 0.09 [-0.26, 0.44] 2011 Dex 2014 1.04 1.02 1.02 1.02 1.03 1.03 1.03 1.03 1.03 1.04 2011 2.01	
	Ren 2014 1.94 1.28 8 1.68 8 5.9% 0.04 [0.94, 1.02] 2014 Chen 2014 3.01 2.91 10 1.34 4.92 10 6.7% 0.40 [0.49, 1.02] 2014 Sun 2015 4.63 2.51 33 2.43 2.78 32 11.6% 0.82 [0.31, 1.33] 2014	· · · · ·
	$ \begin{array}{llllllllllllllllllllllllllllllllllll$	-
	Total (95% CI) 252 251 100.0% 0.50 [0.21, 0.79] Heterogeneity: Tau ² = 0.12; Chi ² = 22.36, df = 10 (P = 0.01); I ² = 55%	-2 -1 0 1 2
	Test for overall effect: Z = 3.38 (P = 0.0007)	Favours control Favours Baduanjin

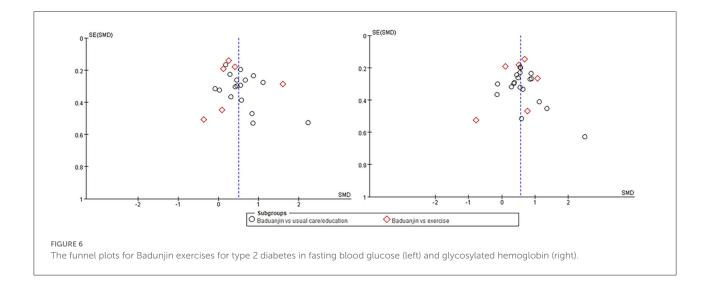


also reported that Baduanjin exercises could modulate the blood lipid profile by decreasing total cholesterol, triglyceride, and low density lipoprotein cholesterol levels, and increasing high density lipoprotein cholesterol levels (43). However, the potential mechanism of Baduanjin exercises in modulating the blood glucose and lipid is unclear.

Compared with other exercises, Baduanjin exercises only showed better improvements in HbA1c, not in FBG or 2hPBG. It may be associated with the low intensity and speed of Baduanjin exercises. As a mind-body exercise, Baduanjin practitioners pay more attention to unifying movements, breathing, and mindfulness for maximizing mind-body wellbeing. Therefore, the appropriate exercise intensity may get better health benefits from Baduanjin exercises. However, there were obvious differences in exercise time and frequency of Baduanjin exercises in the included studies. The long-term Baduanjin exercise may get more benefits for type 2 diabetes because 55% included studies had more than 24 weeks exercises. In the further, detailed dose-effect study of Baduanjin exercises for type 2 diabetes is warranted.

Limitations

In our review, some limitations should be considered. There were no restrictions in publication languages, but all of the included studies were published in Chinese. Therefore, Baduanjin exercises are not popular worldwide, and more studies and reports of Baduanjin exercises for type 2 diabetes are warranted. The methodological limitations of the eligible RCTs may also exaggerate the current results because the majority of the studies did not use concealed allocation and blinding. The blinding of therapists and participants is difficult for the studies of complementary and alternative therapies, such as Baduanjin



exercises, but concealed allocation and blinding of assessors should be performed. In addition, there was high heterogeneity in some meta-analyses. Sensitivity analyses yielded similar and non-significant differences for the results. No clear source of heterogeneity was found. It may be due to the different frequency, duration, and session of Baduanjin exercises. In the included studies, the duration of Baduanjin exercises ranged from 4 to 48 weeks, the frequency ranging from 2 to 12 sessions per week, and the time of each session ranging from 20 to 90 min. Finally, no studies reported adverse effects of Baduanjin exercises for type 2 diabetes; but we could not confirm its safety.

Conclusions

The current review demonstrates that Baduanjin exercises can significantly improve psychological well-being of the patients with type 2 diabetes. There was beneficial evidence on glycemic control of Baduanjin exercises for type 2 diabetes. There was insufficient evidence on the long-term effects of Baduanjin exercises for type 2 diabetes; but traditional Chinese mind-body exercise-Baduanjin should be considered as a beneficial comprehensive therapy for type 2 diabetes, especially in promoting psychological well-being. Possible effective Baduanjin exercises are 30 min/day during 24 consecutive weeks based on the characteristics of the included studies.

There is further need of studies to assess the long-term effects of Baduanjin exercises for type 2 diabetes. Future research should explore the potential mechanisms by which Baduanjin exercises improve psychological well-being and glycemic control for type 2 diabetes.

Data availability statement

The original contributions presented in the study are included in the article/supplementary material, further inquiries can be directed to the corresponding authors.

Author contributions

LK, JR, XZ, and MF conserved, designed the study, and wrote the draft manuscript. TH and JR performed the literature search. JR and SF identified and selected the studies. LK and XZ assessed the methodological quality and extracted data. XZ and MF performed data synthesis and analysis. All authors contributed to the article and approved the submitted version.

Funding

This work was supported by the Shanghai Pujiang Program (21PJD071), Talent development program in Shanghai (2019048), and Innovation Team and Talents Cultivation Program of National Administration of Traditional Chinese Medicine (ZYYCXTD-C-202008).

Conflict of interest

The authors declare that the research was conducted in the absence of any commercial or financial relationships that could be construed as a potential conflict of interest.

Publisher's note

All claims expressed in this article are solely those of the authors and do not necessarily represent those of their affiliated

References

1. Seuring T, Archangelidi O, Suhrcke M. The economic costs of type 2 diabetes: a global systematic review. *Pharmacoeconomics.* (2015) 33:811–31. doi: 10.1007/s40273-015-0268-9

2. Hu C, Jia W. Diabetes in China: epidemiology and genetic risk factors and their clinical utility in personalized medication. *Diabetes.* (2018) 67:3-11. doi: 10.2337/dbi17-0013

3. Confederation N. Investing in Emotional and Psychological Wellbeing for Patients With Long-Term Conditions. London, UK: NHS Confederation Mental Health Network (2012).

4. Habtewold TD, Islam MA. Radie YT, Tegegne BS. Comorbidity of depression and diabetes: an application of biopsychosocial model. *Int J Ment Health Syst.* (2016) 10:74. doi: 10.1186/s13033-016-0106-2

5. Lin EH, Katon W, Von Korff M, et al. Relationship of depression and diabetes self-care, medication adherence, and preventive care. *Diabetes Care.* (2004) 27:2154–60. doi: 10.2337/diacare.27.9.2154

6. Cheng AY. Canadian Diabetes Association 2013 clinical practice guidelines for the prevention and management of diabetes in Canada. Introduction. *Can J Diabetes*. (2013) 37:S1-3. doi: 10.1016/j.jcjd.2013.04.005

7. Colberg SR, Sigal RJ, Fernhall B, et al. Exercise and type 2 diabetes: the American college of sports medicine and the American diabetes association: joint position statement executive summary. *Diabetes Care.* (2010) 33:2692–6. doi: 10.2337/dc10-9990

8. Wen J, Lin T, Cai Y, Chen Q, Chen Y, Ren Y, et al. baduanjin exercise for type 2 diabetes mellitus: a systematic review and meta-analysis of randomized controlled trials. *Evid Based Complement Alternat Med.* (2017) 2017;8378219. doi: 10.1155/2017/8378219

9. Li M, Fang Q, Li J, et al. The effect of Chinese traditional exercise-baduanjin on physical and psychological well-being of college students: a randomized controlled trial. *PLoS ONE.* (2015) 10:e0130544. doi: 10.1371/journal.pone. 0130544

10. Zhang X. Primary research of function on type 2 diabetic patients by gymnastic Qigong Baduanjin (dissertation/master's thesis). Beijing University of Chinese Medicine, Beijing, China (2011).

11. Guan YX, Wang SS, Ma MN. Effect of Baduanjin-based exercise intervention on related parameters in type 2 diabetes patients. *J Nurs Sci.* (2012) 27:23–4. doi: 10.3870/hlxzz.2012.19.023

12. Ji X, Wang Q, Fang C. Effect of exercise therapy on anxiety and depression in the patients with diabetes mellitus. *Pract Geriatr.* (2012) 26:331–3. doi: 10.3969/j.issn.1003-9198.2012.04.023

13. Macedo LG, Elkins MR, Maher CG, Moseley AM, Herbert RD, Sherrington C. There was evidence of convergent and construct validity of physiotherapy evidence database quality scale for physiotherapy trials. *J Clin Epidemiol.* (2010) 63:920–5. doi: 10.1016/j.jclinepi.2009.10.005

14. Zhang L. Baduanjin for type 2 diabetes on psychological and physiological conditions (dissertation/master's thesis). China Academy of Chinese Medical Sciences, Beijing, China (2006).

15. Wang YG, Liu LJ, Kou ZJ, Wang T. Baduanjin exercise as a complementary therapy for type 2 diabetes. *Chin J Sports Med.* (2007) 2:208–10. doi: 10.16038/j.1000-6710.2007.02.019

16. Pan H, Feng Y. Experimental research of Baduanjin on rehabilitation of type 2 diabetes mellitus patients. *J Guangzhou Univ Tradit Chin Med.* (2008) 25:196–9. doi: 10.13359/j.cnki.gzxbtcm.2008.03.026

17. Huang R. Deng X. Treatment of type 2 diabetes with Baduanjin. *Hebei J Tradit Chin Med.* (2011) 33:1828–9.

18. Zhou LB, Zhang JQ, Zhao XL. Baduanjin for in-home type 2 diabetes. *Liaoning J Tradit Chin Med.* (2011) 38:1564–5. doi: 10.13192/j.1jtcm.2011.08.95.zhoulb.087

19. Duan JH Li ZB, Li J. Baduanjin for the treatment of type 2 diabetes sufferers. Chin Commun Doc. (2012) 14:218–9. doi: 10.3969/j.issn.1007-614x.2012.14.206 organizations, or those of the publisher, the editors and the reviewers. Any product that may be evaluated in this article, or claim that may be made by its manufacturer, is not guaranteed or endorsed by the publisher.

20. Liu Y, Huo R, Lai Y, et al. Community-based study on effects of Chinese Qigong-Baduanjin on depression symptoms and life quality of patients with type 2 diabetes mellitus. *Chin J Sports Med.* (2012) 31:212–7. doi: 10.16038/j.1000-6710.2012.03.007

21. Li Z, Qi L, Zhao L, Liu H. Study on advantages of treating type 2 diabetes mellitus with Baduanjin for aerobic exercise. *Liaoning J Tradit Chin Med.* (2013) 40:1858–60. doi: 10.13192/j.issn.1000-1719.2013.09.087

22. Lin Y, Wei J. Study of the intervention effect of health Qigong "Baduanjin" on type 2 diabetes. J Longyan Univ. (2013) 31:59–63. doi: 10.16813/j.cnki.cn35-1286/g4.2013.02.014

23. Chen XY. The dose-effect relationship of Baduanjin assisted interventions in type 2 diabetes and explore the mechanism of inquiry (dissertation/master's thesis). Nanjing University of Chinese Medicine, Nanjing, China (2014).

24. Li L, Wang N. Research progress of Baduanjin in the freament of insomnia patients with type 2 diabetes. *Neimenggu J Tradit Chin Med.* (2014) 33:86–7. doi: 10.16040/j.cnki.cn15-1101.2014.27.281

25. Liu H, Chen Y, Yi X, et al. Effects of Baduanjin exercise prescription on physical and mental regulation in type 2 diabetes patients with anxiety. *Hunan J TCM*. (2014) 30:16–8. doi: 10.16808/j.cnki.issn1003-7705.2014.07.007

26. Ren JQ. (2014) *Clinical research on method of Qigong Baduanjin in patients with pre-diabetes* (dissertation/master's thesis). Nanjing University of Chinese Medicine, Nanjing, China.

27. Wei Q, Wu Y. Clinical study of Baduanjin on health status in patients with type 2 diabetes. J Liaoning Univ Tradit Chin Med. (2014) 16:103–5. doi: 10.13194/j.issn.1673-842x.2014.01.037

28. Zhou T. The effects of Baduanjin for 25 patients with diabetes on blood glucose and psychology. *Neimenggu J Tradit Chin Med.* (2014) 33:70. doi: 10.16040/j.cnki.cn15-1101.2014.24.285

29. Peng D, Liu Y, Sheng Y, et al. Influence of Baduanjin on the anxiety state of type 2 diabetes mellitus. *Henan Tradit Chin Med.* (2015) 35:774–5. doi: 10.16367/j.issn.1003-5028.2015.04.0327

30. Sun YQ. The effects of Baduanjin in the management of patients with diabetes and emotional disorders. *Chin Rural Health Service Adm*. (2015) 35:357–9.

31. Wang C, Zhang H. Influence of Baduanjin combined with routine treatment on blood glucose level in type 2 diabetic patients. *China Med Pharm*. (2015) 5:49– 52.

32. Zhang S, Liu H, Li Z, et al. Observation of Baduanjin exercise on the improvement of type 2 diabetic peripheral neuropathy. *Hebei J Tradit Chin Med.* (2015) 37:1473–84. doi: 10.3969/j.issn.1002-2619.2015.10.010

33. Yang Q, Huang R. Effects of Baduanjin on psychology and life quality of type 2 diabetes patients accompanied with depression. *Chin Med Modern Dist Educ China.* (2017) 15:52–4. doi: 10.3969/j.issn.1672-2779.2017.12.023

34. He K, Zhu L, Lu X. Clinical study of Baduanjin on health status in patients with type 2 diabetes. *Chin Gen Pract*. (2017) 20:447–9.

35. Liu M. Effects of Baduanjin for type 2 diabetes on quality of life. Nurs Pract Res. (2017) 14:148–9.

36. Miao H. The effect on quality of life of Baduanjin for type 2 diabetes. Cardiovascular disease. J Integr Tradit Chin West Med. (2018) 6:173–4. doi: 10.16282/j.cnki.cn11-9336/r.2018.09.124

37. Guo Q. Short-term observation of Baduanjin on self-efficacy and selfmanagement ability of type 2 diabetes patients (dissertation/master's thesis). Capital University of Physical Education and Sprots, Beijing, China (2019).

38. An T, He ZC, Zhang XQ, Li J, Chen AL, Ta F, et al. Baduanjin exerts anti-diabetic and anti-depression effects by regulating the expression of mRNA, lncRNA, and circRNA. *Chin Med.* (2019) 14:3. doi: 10.1186/s13020-019-0225-1

39. Zou L, Yeung A, Quan X, Chu SSC, Hu X, Chan JMS, et al. Mindfulnessbased Baduanjin Exercise for depression and anxiety in people with physical or mental illnesses: a systematic review and meta-analysis. Int J Environ Res Public Health. (2018) 15:321. doi: 10.3390/ijerph15020321

40. Yackle K, Schwarz LA, Kam K, Sorokin JM, Huguenard JR, Feldman JL, et al. Breathing control center neurons that promote arousal in mice. *Science*. (2017) 355:1411–5. doi: 10.1126/science.aai7984

41. Chan JS, Li A, Ng SM, Xu A, Yao TJ, Wang XM, et al. Adiponectin potentially contributes to the antidepressive effects of Baduanjin Qigong exercise

in women with chronic fatigue syndrome-like illness. Cell Transplant. (2017) 26:493–501. doi: 10.3727/096368916X694238

42. Cheng FK. Effects of Baduanjin on mental health: a comprehensive review. J Bodyw Mov Ther. (2015) 19:138–49. doi: 10.1016/j.jbmt.2014.11.001

43. Mei L, Chen Q, Ge L, Zheng G, Chen J. Systematic review of chinese traditional exercise baduanjin modulating the blood lipid metabolism. *Evid Based Complement Altern Med.* (2012) 2012:282131. doi: 10.1155/2012/282131