Open Access Research

# **BMJ Open** Treatments for gestational diabetes: a systematic review and meta-analysis

Diane Farrar, <sup>1</sup> Mark Simmonds, <sup>2</sup> Maria Bryant, <sup>3</sup> Trevor A Sheldon, <sup>4</sup> Derek Tuffnell, <sup>5</sup> Su Golder, <sup>6</sup> Debbie A Lawlor <sup>7</sup>

**To cite:** Farrar D, Simmonds M, Bryant M, *et al.* Treatments for gestational diabetes: a systematic review and meta-analysis. *BMJ Open* 2017;**7**:e015557. doi:10.1136/bmjopen-2016-015557

▶ Prepublication history and additional material for this paper are available online. To view these files please visit the journal online (http://dx.doi. org/10.1136/bmjopen-2016-015557).

Received 13 December 2016 Revised 7 March 2017 Accepted 7 April 2017



<sup>1</sup>Bradford Institute for Health Research, Bradford Royal Infirmary, Bradford, UK <sup>2</sup>Centre for Reviews and Dissemination. University of York, York, UK <sup>3</sup>Leeds Institute of Clinical Trials Research, University of Leeds, Leeds. West Yorkshire. UK <sup>4</sup>Hull York Medical School, University of York, York, UK <sup>5</sup>Bradford Women's and Newborn Unit, Bradford Teaching Hospitals NHS Foundation. Bradford, UK <sup>6</sup>Department of Health Sciences, University of York, York, UK <sup>7</sup>MRC Integrative Epidemiology Unit, School of Social and Community Medicine, University of Bristol, Bristol, UK

#### **Correspondence to**

Dr Diane Farrar; diane.farrar@ bthft.nhs.uk

### **ABSTRACT**

**Objective** To investigate the effectiveness of different treatments for gestational diabetes mellitus (GDM). **Design** Systematic review, meta-analysis and network meta-analysis.

Methods Data sources were searched up to July 2016 and included MEDLINE and Embase. Randomised trials comparing treatments for GDM (packages of care (dietary and lifestyle interventions with pharmacological treatments as required), insulin, metformin, glibenclamide (glyburide)) were selected by two authors and double checked for accuracy. Outcomes included large for gestational age, shoulder dystocia, neonatal hypoglycaemia, caesarean section and pre-eclampsia. We pooled data using randomeffects meta-analyses and used Bayesian network metaanalysis to compare pharmacological treatments (ie, including treatments not directly compared within a trial). Results Forty-two trials were included, the reporting of which was generally poor with unclear or high risk of bias. Packages of care varied in their composition and reduced the risk of most adverse perinatal outcomes compared with routine care (eg, large for gestational age: relative risk0.58 (95% CI 0.49 to 0.68; I<sup>2</sup>=0%; trials 8; participants 3462). Network meta-analyses suggest that metformin had the highest probability of being the most effective treatment in reducing the risk of most outcomes compared with insulin or glibenclamide.

**Conclusions** Evidence shows that packages of care are effective in reducing the risk of most adverse perinatal outcomes. However, trials often include few women, are poorly reported with unclear or high risk of bias and report few outcomes. The contribution of each treatment within the packages of care remains unclear. Large well-designed and well-conducted trials are urgently needed.

Trial registration number PROSPERO CRD42013004608.

### INTRODUCTION

Treatment of gestational diabetes mellitus (GDM) aims to reduce hyperglycaemia and in turn reduce the risk of adverse perinatal outcomes including large for gestational age (LGA), macrosomia, shoulder dystocia, neonatal hypoglycaemia and the need for caesarean section. Diet modification is often used as first-line treatment, and if partly or wholly unsuccessful or where women have substantially elevated glucose at diagnosis, pharmacological treatments (metformin, glibenclamide (glyburide) and/or insulin) are offered.

### Strengths and limitations of this study

- ➤ This systematic review evaluates available interventions for the treatment of gestational hyperglycaemia and includes a network metaanalysis comparing all pharmacological treatments for gestational diabetes.
- A large number of trials conducted in varied populations have been included.
- For some comparisons, the numbers of trials included were few, and outcomes reported were few
- ► Trial quality was generally poor with subsequent high or unclear risk of bias.

Previous systematic reviews have investigated the effectiveness of treatments for GDM. <sup>1–15</sup> Although results from these reviews generally indicate that treatment reduces the risk of adverse perinatal outcomes, the searches have variable inclusion criteria and were undertaken between 2009<sup>1 5</sup> and 2014<sup>2-4</sup> 6-8 10 11 16 16 with three reviews with searches in 2015, 91415 and since then, several trials have been published and recommended criteria for GDM diagnosis have changed. Some reviews have included observational studies, and most do not review all treatments, with the exception of the Cochrane treatments review<sup>1</sup> (which is now out of date and has been divided for future updates) and the UK National Institute for Health and Care Excellence (NICE) guideline.<sup>16</sup> Consequently, most previous reviews do not provide an assessment of all available treatments, and most have not used a network meta-analysis to determine the most effective pharmacological treatment across all alternatives included in any randomised controlled trial (RCT).

The aim of this study was to systematically review and, where appropriate, pool all results from RCTs of the effect of any treatment on GDM and to determine which treatment is the most effective.

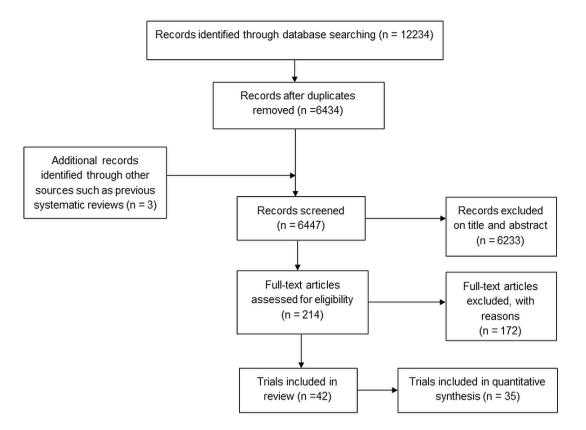


Figure 1 Search process.

### **METHODS**

We conducted a systematic review, meta-analysis and network meta-analysis to evaluate whether treatments for GDM reduce the risks of adverse perinatal outcomes and to compare the effectiveness of these treatments.

This review and meta-analysis was conducted in accordance with Cochrane systematic reviews<sup>17</sup> and the Centre for Reviews and Dissemination recommendations<sup>18</sup>; we have reported our findings following the Preferred Reporting Items for Systematic Reviews and Meta-Analyses (PRISMA) reporting guidelines (see online supplementary research checklist).<sup>19</sup> This review forms part of a larger health technology assessment report of the diagnosis and management of GDM.<sup>20</sup>

### **Patient involvement**

The outcomes we included were from the Cochrane Pregnancy and Childbirth Group's standardised outcomes for reviews of diabetes in pregnancy. Women who had experienced or had the potential to experience GDM contribute to the design and appraisal of this group's methods and reviews and therefore have influenced the design of this review and outcomes examined.<sup>21</sup>

# Search methods

The search strategies were designed to identify records of RCTs of treatment of women with GDM, added to search sources since the search date (July 2011, trials awaiting classification) of the Cochrane 'treatments for

GDM' review.<sup>1</sup> The bibliographic databases searched were MEDLINE and MEDLINE in Process, Embase and the Cochrane Central Register of Controlled Trials. Strategies were not restricted by language and were developed using a combination of subject indexing terms and free text search terms in the title and abstract fields. Searches were first conducted in September 2013 and updated in October 2014 and 6 July 2016, using the same search strategies. Information on studies in progress was sought by searching relevant trial registers including Clinical-Trials.gov.

We also searched previously published systematic reviews to ensure any eligible RCTs from these were included in our review if eligible.<sup>2–9</sup> In addition, we checked the references of included journal articles. An example of search terms for MEDLINE is included in online supplementary file 1.

### Study selection

### Inclusion and exclusion criteria

We included RCTs in which women with diagnosed GDM or impaired glucose tolerance (IGT) (using any definition) were randomised to a treatment designed to lower blood glucose (pharmacological or dietary modification) compared with routine antenatal care (however defined by the trial) or another treatment. Trials including women with pre-existing diabetes were excluded. Trials had to report effects on adverse perinatal outcomes. Included

outcomes (defined in any way by the trials) were gestational age at birth, birth weight (BW), macrosomia, LGA, shoulder dystocia, preterm birth (less than 37 weeks gestation), neonatal hypoglycaemia, admission to neonatal intensive care unit (NICU), caesarean section (elective or emergency), pre-eclampsia, pregnancy-induced hypertension (PIH), induction of labour, instrumental birth (forceps or ventouse), Apgar score at 5 min and negative treatment effects (eg, gastrointestinal upset, well-being). Data on side effects and quality of life measures were also examined. Conference abstracts and letters to journals were eligible for inclusion if they reported sufficient outcome data.

#### Data extraction and risk of bias assessment

Title and abstract screening and then full-text screening were performed by two reviewers (DF, MS, MB or SG) with disagreements resolved by consensus or by the third reviewer. The risk of bias of the included trials was assessed using the Cochrane risk of bias tool, <sup>22</sup> which considers sequence generation, allocation concealment, blinding of participants and medical staff to treatment allocation, blinding of assessors, loss to follow-up, selective reporting of outcomes and other sources of bias. Each criterion was classified as being at low or high risk of bias or unclear. Two reviewers independently assessed all criteria (DF, MS or SG).

### Statistical analysis

Trials were divided into categories according to the following included treatments: (1) insulin versus metformin; (2) insulin versus glibenclamide (glyburide); (3) metformin versus glibenclamide; (4) packages of care: diet or dietary advice with or without exercise or glucose monitoring, with or without supplemental metformin, glibenclamide or insulin, compared with routine antenatal care; and (5) comparisons of different dietary modifications.

For dichotomous outcomes, the relative risk (RR) comparing each group, with its 95% CI, was calculated from the numbers of outcome events in each randomised group and the number randomised to each group. For continuous outcomes, the difference in means between groups was calculated from the mean and SD of the outcome. For each outcome and within each of the treatment categories, RRs or differences in means were pooled in random-effects DerSimonian-Laird meta-analyses.<sup>23</sup> Heterogeneity was assessed using I2. 24 Analyses were performed to investigate differences in risk of outcomes across varying degrees of hyperglycaemia (defined by a positive/negative GDM screening and diagnostic test). Because of the large number of treatments and outcome comparisons, pooled estimates only are presented in the main paper. Tests for publication bias were considered, but not performed, because there were insufficient trials in any meta-analysis for such tests to be reliable.

We also conducted a network meta-analysis to combine information across multiple treatments simultaneously; this combines direct and indirect data to improve the estimation of the effectiveness of treatments and specifically to try to estimate which is the most effective of a number of different treatment options. <sup>25–28</sup> Analyses were undertaken for each dichotomous outcome using a Bayesian approach, based on the models originally created by Lu and Ades, <sup>29</sup> using the OpenBUGS <sup>30</sup> software. The model has a 'binominal-normal' structure; that is, events were assumed to follow a binomial distribution, with log odds and random effects being normally distributed. Vague normal priors (mean 0, variance 10000) were used except for heterogeneity, where an inverse-gamma (0.1, 0.1) distribution was used. The model fit and consistency were assessed by comparing the results to the meta-analyses comparing each treatment directly.

Each model generated a comparison between treatments, expressed as an OR and as a percentage indicating the probability that the treatment was the best treatment to reduce the incidence of the adverse outcome. ORs were used to ensure model stability because log ORs more closely follow a normal distribution than RRs. The probabilities of being most effective treatment were calculated from the posterior odds as part of the Bayesian model developed by Lu and Ades. <sup>29</sup> This approach was not possible for continuously measured outcomes and so was not undertaken for gestational age, BW and Apgar score. As there were no trials comparing diet modification to pharmacological treatments, diet modification could not be included in the network meta-analyses.

# RESULTS Details of included and excluded trials

A total of 12234 citations were identified by the original and the two update searches. These citations were combined with three additional citations identified by previous systematic reviews conducted prior to our first searches. <sup>1–5</sup> Following de-duplication and inclusion of additional records, 6437 citations were reviewed. Of these, 214 were judged potentially eligible based on title and abstract. After obtaining the full-text publications and assessing eligibility, 42 trials were included, and 35 of these were combined in at least one meta-analysis (figure 1).

Having extracted data from the RCTs assessing packages of care and dietary intervention comparisons (table 1), we decided that it was not appropriate to pool results from trials comparing dissimilar dietary modification interventions (table 1). Packages of care included various combinations of interventions; however, all packages of care compared with routine care trial results were pooled in meta-analyses.

We included eight publications not included in any previous published review. One compared metformin and insulin<sup>31</sup>; one, glibenclamide and insulin<sup>32</sup>; four, packages of care with routine care<sup>33–36</sup>; and two compared different dietary modification interventions.<sup>37 38</sup> Six of these trials were reported after the

Ö	omparing a	n package	of care starting with c	Trials comparing a package of care starting with dietary modification to routine care and trials comparing a dietary modification with another dietary modification	are and trials comparing	g a dietary mod	dification with	another di	etary modification
First author Year Location		N	Screening strategy used to determine need for diagnostic test	Diagnostic test and glucose thresholds used to diagnose GDM (mmol/L)	Intervention group	Control group	Insulin use in diet group	In meta- analyses	Meta-analysis outcome
a package of		care (startir	Trials comparing a package of care (starting with dietary modification) to routine care	ion) to routine care					
1999 USA		103	50 g OGCT >7.8	Positive OGCT, negative 100 g OGTT, levels not reported	Dietary counselling and home monitoring	Routine care	lf needed	Yes	Apgar 5 min, BW, C-section, GA at birth, induction, instrumental birth, macrosomia, pre- eclampsia, shoulder dystocia
2005 Italy		300	Risk factors and 50 g OGCT	Positive OGCT >7.8, negative 100 g OGTT 'C&C criteria'	Dietary advice and monitoring	Routine care	Not reported	Yes	Apgar 5 min, BW, C-section, GA at birth, LGA, macrosomia, NN hypoglycaemia, NICU admission
2005 UK/Australia	技	alia 1000	Risk factors or 50 g OGCT	75 g OGTT fasting <7.8 and 2 hours >7.8 and <11.1	Individualised dietary advice, monitoring and pharmacological treatments	Routine care	lf needed	Yes	Apgar 5 min <7, BW, C-section GA at birth, induction, macrosomia, NN hypoglycaemia, NICU admission, pre-eclampsia, shoulder dystocia
2013 Turkey		100	Universal 50 g OGCT >7.8 and <10.0	Positive OGCT, negative 100 g OGTT fasting <5.3, 1 hour <10.0, 2 hours <8.8 and 3 hours <7.8	Calorie diet	Routine care	Not reported	Yes	BW, C-section, GA at birth, LGA, macrosomia, NICU admission, pre- eclampsia, preterm birth
2006 UAE		180	Not reported	100 g OGTT, 'C&C criteria'	Diet education, exercise, monitoring and pharmacological treatments	Routine care	lf needed	Yes	C-section, LGA, macrosomia, NN hypoglycaemia, NICU admission, pre-eclampsia, preterm birth, shoulder dystocia
2015 Sweden	L C	99	Risk factors	75 g OGTT<7.0, >10.0, <12.2	Diet education, exercise, monitoring and pharmacological treatments	Routine care	If needed in intervention group only	Yes	BW, C-section, LGA, GA at birth, macrosomia, pre-eclampsia, instrumental birth, induction, NICU admission

ď
~
_
ţ
+
С
Č
$\overline{}$

Table 1 (	Continued	eq								
First author Year	r Year	Location	No	Screening strategy used to determine need for diagnostic test	Diagnostic test and glucose thresholds used to diagnose GDM (mmoI/L)	Intervention group	Control group	Insulin use in diet group	In meta- analyses	Meta-analysis outcome
Garner⁴ <sup>9</sup>	1997	Canada	299	75 g OGCT >8.0	75 g OGTT fasting >7.5 and 2 hours >9.6	Dietary counselling, restricted calorie intake, monitoring and insulin if required	Routine care	lf needed	Yes	BW, C-section, GA at birth, macrosomia, NN hypoglycaemia, pre- eclampsia, preterm birth, shoulder dystocia
Landon <sup>50</sup>	2009	USA	958	50 g OGCT >7.5 to <11.1	100 g OGTT fasting <5.3, 2 or more, 1 hour >8.6 or 2 hours >8.6	Individualised dietary advice, monitoring and insulin	Routine care	lf needed	Yes	BW, C-section, GA at birth, induction, macrosomia, NN hypoglycaemia, NICU admission, pre-eclampsia, preterm birth, shoulder dystocia
Li <sup>51</sup>	1987	Hong Kong	28	Risk factors	100 g OGTT, two or more: fasting >5.8, 1 hour >10.6, 2 hours >9.2, 3 hours >8.1, then 75 g OGTT fasting <8.0 or 2 hours <11.0	30–35g/kg carbohydrate Routine care diet and monitoring		Not reported	Yes	BW, C-section, GA at birth, induction, macrosomia
O'Sullivan <sup>52</sup>	1966	USA	615	OGCT or risk factors	100 g OGTT two or more fasting >6.1, or 1 hour >9.1 or 2 hours >6.7 or 3 hours >6.7	Low-calorie diabetic diet	Standard diabetic diet	Only in intervention group	Yes	Macrosomia, preterm birth
Yang <sup>35</sup>	2003	China	150	Not reported	Not reported	'Intensive' diabetes management	Routine care	lf needed	Yes	C-section, shoulder dystocia
Yang <sup>36</sup>	2014	China	700		75 g OGTT fasting 5.1, 1 hour 10.0, 2 hours 8.5	Individual and group dietary/physical intervention	Routine care	lf needed	Yes	BW, C-section, GA at birth, induction, macrosomia, NN hypoglycaemia, PIH, pre-eclampsia, preterm birth, shoulder dystocia
Trials comp	aring a d	lietary modifica	tion with	Trials comparing a dietary modification with another dietary modification	cation					
Asemi <sup>53</sup>	2014	Iran	52	50 g OGCT	OGCT >7.8, 75 g OGTT fasting >5.1, 1 hour >10.0, 2 hours >8.5	DASH diet	Control diet	Women with GDM excluded, therefore insulin not required	ON.	1
Cypryk <sup>54</sup>	2007	Poland	30	Not reported	Levels not reported only that the WHO criteria were used	High-carbohydrate diet	Low- carbohydrate diet	lf needed	<u>8</u>	I
										Continued

Table 1 Continued	Sontinue	pe								
First author Year Location	Year	Location	No	Screening strategy used to determine need for diagnostic test	Diagnostic test and glucose thresholds used to diagnose GDM (mmo//L)	Intervention group	Control group	Insulin use in diet group	In meta- analyses	Insulin use in In meta- Meta-analysis diet group analyses outcome
Louie <sup>55</sup>	2011	2011 Australia	66	Not reported	75 g OGTT ≥5.5, 1 hour >10.0 or Low-GI diet 2 hours >8.0	Low-GI diet	High-fibre moderate-Gl diet	lf needed	o <sub>N</sub>	I
Ma <sup>37</sup>	2015	China	83	50 g OGCT	75 g OGTT ≥5.8, 1 hour >10.6, 2 hours >9.2 or 3 hours 8.1	Low glycaemia load diet Usual diet	Usual diet	If needed*	o N	I
Moreno- Castilla <sup>56</sup>	2013	Spain	152	50 g OGCT >7.8	100 g OGTT >5.8, 1 hour >10.6, Low-carbohydrate diet Control diet If needed 2 hours >9.2, 3 hours >8.1	Low-carbohydrate diet	Control diet	lf needed	No	1
Rae <sup>57</sup>	2000	Australia	124	Not reported	(Glucose load not reported) OGTT Calorie-restricted diet fasting >5.4 or 2 hours >7.9	Calorie-restricted diet	Usual diet	lf needed	<sub>S</sub>	ı
Yao³8	2015	China	33	50 g OGCT fasting >5.8 'post-load' >7.8	100 g OGTT fasting >5.3, 1 hour >10.0, 2 hours >8.6, 3 hours >7.8	DASH diet	Usual diet	If needed	No No	1

GA; gestational age; GDM, gestarean section; DASH diet, dietary approaches to stop hypertension; GA; gestational age; GDM, gestational diabetes mellitus; LGA, large for gestational age; Women who required insulin were excluded from the trial's analyses.

VICU, neonatal intensive care unit; NN, neonatal; OGCT, oral glucose challenge test; OGTT, oral glucose tolerance test; PIH, pregnancy-induced hypertension.

search dates of the previous reviews and were published in 2014 or 2015; the remaining two trials (dietary modification interventions or packages of care) did not fulfil other review's inclusion criteria. Few trials reported side effects or measures of participant satisfaction or wellbeing.

Trials generally included women with GDM diagnosed following a 75 or 100 g oral glucose tolerance test (OGTT) using a variety of international 39–41 and locally 42 43 recommended thresholds; although some included women with 'mild or borderline' GDM (positive oral glucose challenge test (OGCT), negative OGTT) and others included women with IGT, current diagnostic criteria 16 44, however, may now consider these women as having GDM rather than a separate and milder condition.

### Quality - risk of bias assessment

Overall, reporting of and many aspects of trial quality were poor with the result that risk of bias was generally unclear or high (online supplementary table 1). The randomisation procedure and group allocation were rarely described, although all trials reported that participants were 'randomised'. Blinding of participants, medical staff and outcome assessors was generally not reported, but as most trials include some additional intervention above routine care such as diet advice or a pharmacological treatment, it is probable that participants and most clinicians could not be blinded, although outcome assessment could have been. Most trials had reasonably complete outcome data and loss to follow-up was low, although for some trials, analysis was not conducted on an intention-to-treat basis (so the analysis did not include all women randomised). Selective reporting was assessed as minimal, as the majority of trials presented results for all prespecified outcomes (the possibility that some trials collected data on outcomes but did not report them cannot be ruled out however).

Generally, women were eligible for inclusion in trials evaluating pharmacological treatments if they were unable to achieve adequate glycaemic control with dietary and lifestyle management. Therefore, there is the possibility that those included may have had more severe or refractory hyperglycaemia or may adhere less well to lifestyle interventions than those women who did not require pharmacological treatments to control hyperglycaemia. The specific criteria for the addition of supplemental insulin in trials were often not reported, although some trials did report that supplemental insulin was prescribed if 'glycaemic control was not achieved by participants'. It is probable that thresholds for what is defined as 'good' control differed between trial centres (if multisite) and trials.

### Packages of care and dietary modification trials

Twelve trials evaluated a package of care (a combination of treatments starting with dietary modification and/or exercise and/or monitoring and/or supplemental pharmacological treatments) (table 1)  $^{33-36}$   $^{45-52}$  compared with

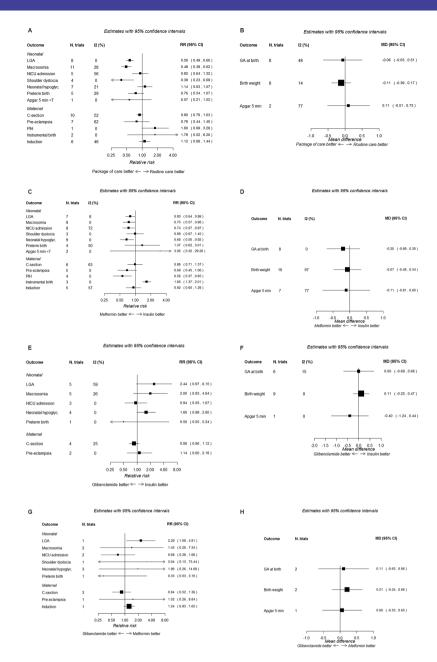


Figure 2 Forest plots for treatment comparisons and perinatal outcomes. (A) Packages of care (starting with dietary modification) versus routine care: dichotomous outcomes. (B) Packages of care (starting with dietary modification) versus routine care: continuous outcomes. (C) Metformin versus insulin: dichotomous outcomes. (D) Metformin versus insulin: continuous outcomes. (E) Glibenclamide versus insulin: dichotomous outcomes. (F) Glibenclamide versus insulin: continuous outcomes. (G) Glibenclamide versus metformin: dichotomous outcomes. (H) Glibenclamide versus metformin: continuous outcomes.

routine care. Data from these 12 trials are combined in at least one meta-analysis (figure 2A,B).

Seven trials<sup>37</sup> <sup>38</sup> <sup>53–57</sup> evaluated a variety of dietary modifications and compared them to other dietary modifications (table 1). The composition of each dietary modification was generally well reported; however, the interventions and comparisons were too diverse to allow pooling of data. There was no evidence that one type of dietary modification was superior over another, although trials included few women (online supplementary figures

1 and 2). None of these seven trials reported side effects or quality of life measures.

The composition of the dietary modification was poorly reported in the 'packages of care' trials (the 12 trials included in the meta-analyses). Overall (in all packages of care and dietary modification trials), 10 out of 19 trials reported that insulin was provided if required; in one trial, insulin was only provided if needed in the intervention group; and for the remainder, it was unclear or not reported if supplemental insulin was provided. The screening and diagnostic tests, criteria and glucose

thresholds used to define GDM (and included/exclude women in the trials) varied across the trials (table 1). For the meta-analysis, the varying forms of dietary modification and/or pharmacological treatment use were not examined.

Packages of care (starting with dietary modification and possibly including monitoring and pharmacological interventions) reduced the risk of shoulder dystocia by 60%, LGA and macrosomia by around 50%, pre-eclampsia by 20% and the incidence of caesarean section by 10% compared with routine care (figure 2A), although for pre-eclampsia and caesarean section, the CIs included the null value. BW was reduced by approximately 110 g in the packages of care compared with routine care group (figure 2B). The degree of heterogeneity (I²) varied by outcome from 0% to 77%. No 'packages of care trial' reported side effects; two trials reported quality of life scores 47 48 indicating higher (better) quality of life scores for women in the intervention compared with the routine care group.

### Trials comparing metformin with insulin

Eleven trials compared metformin with insulin (table 2). <sup>31</sup> <sup>43</sup> <sup>58</sup>-66 However, most trials reported supplemental insulin use in the metformin group with the exception of two trials. <sup>31</sup> <sup>64</sup> The risk of most outcomes, including LGA, macrosomia, NICU admission, neonatal hypoglycaemia, pre-eclampsia, PIH and induction of labour, was lower in those randomised to metformin rather than insulin; instrumental delivery was greater in those randomised to insulin (figure 2C). BW, gestational age and Apgar score as continuous measurements did not differ notably between the two treatments (figure 2D). Six trials reported the proportion of women with metformin-associated gastrointestinal upset (between 4% and 46%). <sup>58</sup>-60 <sup>63</sup> <sup>65</sup> <sup>66</sup> No trial reported quality of life measures.

### Trials comparing glibenclamide (glyburide) with insulin

Nine trials compared glibenclamide with insulin (table 3). <sup>32</sup> <sup>67–74</sup> Figure 2E shows the RRs of dichotomous outcomes, suggesting that insulin may be relatively more effective than glibenclamide in reducing the risk of several adverse outcomes; CIs are wide and include the null value however. There was no difference between insulin and glibenclamide for continuous outcomes (figure 2F). One trial reported that glibenclamide was associated with side effects in 3/48 (6%) of women. <sup>72</sup> No trial reported quality of life measures.

### Trials comparing glibenclamide (glyburide) with metformin

Only three trials were identified that directly compared glibenclamide with metformin, and these were relatively small trials including between 149 and 200 women (table 4). Figure 2G shows the risk of dichotomous, and figure 2H shows continuous outcomes. These suggest that metformin is more effective at reducing risk of LGA and possibly macrosomia. However, for several of the

outcomes (eg, LGA), only data from one of these trials are available; it is therefore not possible to make robust conclusions about the relative benefits of metformin and glibenclamide from these direct comparisons. No trials reported side effects or quality of life measures.

# Network meta-analysis comparing glibenclamide (glyburide), insulin and metformin

Figure 3 shows the relationship of treatment comparisons, and table 5 shows the estimated probability of a treatment being the most effective at reducing the risk of each dichotomous outcome. Only dichotomous outcomes reported in at least two glibenclamide trials (either in comparison to insulin or metformin) were included in these analyses to ensure that there were sufficient trials (and participants) included. When all three treatments are jointly compared, these analyses suggest that, for all outcomes, with the exception of caesarean section, metformin is most likely to be the most effective treatment, with its probability of being most effective in reducing risk being 96.3%, 94.0%, 92.8%, 84.0% and 61.2%, respectively, for neonatal hypoglycaemia, macrosomia, LGA, pre-eclampsia and admission to NICU (the probability of being most effective for reducing risk of caesarean section was 9.7% for metformin, glibenclamide was most likely to be most effective at reducing the risk of caesarean section (79.9%)). The results of the network meta-analysis (figure 4) are consistent with the direct comparisons between treatments shown in figure 2A-H, suggesting that metformin is more effective than insulin or glibenclamide at reducing the majority of adverse outcomes. However, many of these comparisons are based on small numbers and have wide CIs that sometimes include the null value.

### **DISCUSSION**

The key finding of our review is that, despite understanding of hyperglycaemia/GDM and its relationship to adverse perinatal outcomes having existed for at least seven decades<sup>78</sup> and 42 RCTs completed on its treatment, trials are still being conducted that are of limited size and of poor quality (with subsequent unclear or high risk of bias), and therefore, which treatment is the most effective remains unclear. Given the changing characteristics of the population and the lower fasting diagnostic threshold (compared with previous criteria)<sup>40</sup> recommended by the International Association of Diabetes and Pregnancy Study Groups (IADPSG)<sup>44</sup> and UK NICE,<sup>16</sup> it is important to understand how treatments affect outcomes for these women. Trials do not always report GDM diagnostic criteria clearly, and this is important considering the potential influence on GDM population size and the magnitude of effect. 16 44 Our detailed review, including only evidence from RCTs, provides some support for a 'step up approach' in the treatment of hyperglycaemia, from dietary interventions, through addition of metformin (in preference to glibenclamide

Table 2 Trials of	comparin	Trials comparing metformin to insulin	ısulin			
First author	Year	Location	No	Diagnostic test and glucose thresholds used to diagnose GDM	Screening strategy*	Meta-analysis outcome
Ainuddin <sup>66</sup>	2014	Pakistan	150	75 g OGTT two or more; fasting 5.3, 1 hour 10.0, 2 hours 8.6	50 g OGCT ≥7.8	PIH, pre-eclampsia, GA at delivery, induction, C-section, LGA, NICU admission, neonatal hypoglycaemia
Hague <sup>64</sup>	2003	Australia	30	75 g OGTT fasting >5.5 or 2 hours >8.0	Risk factors	BW, pre-eclampsia, GA at birth, induction, C-section, macrosomia, hypoglycaemia
Hassan <sup>65</sup>	2012	Pakistan	150	75 g OGTT two or more levels fasting >5.3, 1 hour >10.0 or 2 hours >8.6	50 g OGCT >7.8	Apgar 5 min, GA at birth, induction, C-section, BW, macrosomia, hypoglycaemia, NICU admission
ljas <sup>63</sup>	2010	Finland	100	75 g OGTT fasting >5.3, 1 hour >11.0 or 2 hours >9.6	Risk based	Apgar 5min, BW, C-section, GA at birth, induction, instrumental birth, LGA, macrosomia, hypoglycaemia, NICU admission
Mesdaghinia <sup>62</sup>	2013	Iran	200	100 g OGTT two or more; fasting >5.3 or 1 hour >10.0 or 2 hours >8.6 or 3 hours >7.8	50 g OGCT – levels not reported	BW, macrosomia, LGA, hypoglycaemia, NICU admission, shoulder dystocia, 5 min Apgar <7, preterm birth
Moore <sup>61</sup>	2007	USA	63	100 g OGTT two or more; fasting >5.8 or 1 hour >10.5 or 2 hours >9.1 or 3 hours >8.0	50 g OGCT >7.8	Apgar 5min, BW, macrosomia, hypoglycaemia, NICU admission
Niromanesh <sup>60</sup>	2012	Iran	160	100 g OGTT two or more fasting >5.3, 1 hour 50 g OGCT >7.2 >10.0, 2 hours, 3 hours >8.6 or 3 hours >7.8	50 g OGCT >7.2	Apgar 5 min, pre-eclampsia, PIH GA at birth, induction, C-section, shoulder dystocia, BW macrosomia, LGA, NICU admission, hypoglycaemia, preterm birth
Rowan <sup>59</sup>	2008	Australia / NZ	751	75g OGTT fasting >5.5 or 2 hours >8.0	Risk factors	Apgar 5 min <7, BW, GA at birth, LGA, NICU admission, PIH, pre-eclampsia, preterm birth
Spaulonci <sup>58</sup>	2013	Brazil	94	75 g or 100 g OGTT fasting >5.3 or 1 hour >10.0 or 2 hours >8.0 and two or more fasting >5.3, 1 hour >10.0, 2 hours, 3 hours >8.6 or 3 hours >7.8, respectively	No screening	GA at birth, BW, Apgar 5min, macrosomia, hypoglycaemia, pre-eclampsia, preterm birth, C-section
Tertti <sup>43</sup>	2013	Finland	217	75 g OGTT both criteria: fasting ≥4.8, 1 hour ≥10.0, 2 hours ≥8.7 and fasting ≥5.3, ≥10.0 and ≥8.6, respectively	Risk factors	GA at birth, BW, Apgar at 5min, induction, instrumental birth, C-section, LGA, macrosomia, preterm birth, PIH, pre-eclampsia, NICU admission, hypoglycaemia
Zinnat <sup>31</sup>	2013	Bangladesh	450	Not reported†	Not reported†	Macrosomia, shoulder dystocia, C-section, instrumental birth hypoglycaemia, NICU admission

\*It is assumed unless otherwise reported that the screening strategy advocated by the criteria used was adhered to.
†Conference abstract.
BW, birth weight; C-section, caesarean section; GA, gestational age; GDM, gestational diabetes mellitus; LGA, large for gestational age; NICU, neonatal intensive care unit.

Table 3 Trials comparing glibenclamide (glyburide) to insulin	mparind	qlibenclami	de (alvb	ouride) to insulin		
	-		9	Diagnostic test and alucose thresholds used		
First author	Year	Year Location No	8 N	to diagnose GDM	Screening strategy* Outcome	Outcome
Anjalakshi <sup>67</sup>	2007	India	23	75 g OGTT 2hours >7.8	Universal OGTT	BW
Bertini <sup>68</sup>	2005	Brazil	70	75 g OGTT fasting >6.1 or 2 hours >7.8	Not reported	BW, C-section, Apgar 5 min, GA at birth, LGA
Lain <sup>69</sup>	2009	NSA	66	100 g OGTT two or more: fasting >5.3, 1 hour >8.6 or 2 hours >8.6	50 g >7.5	BW, GA at birth, LGA, macrosomia
Langer <sup>70</sup>	2000	USA	404	100 g OGTT fasting >5.3 to <7.8	50 g OGCT>7.3	BW, C-section, GA at birth, LGA, macrosomia, hypoglycaemia, NICU admission, pre-eclampsia
Mirzamoradi <sup>32</sup>	2015	Iran	96	Glucose load not reported; OGTT two or more: fasting >5.3, 1 hour > 10.0, 2 hours > 8.3	Universal OGTT	BW, C-section, GA at birth, NICU admission, hypoglycaemia, pre-eclampsia
Mukhopadhyay <sup>71</sup> 2012	2012	India	09	75 g OGTT 2hours >7.8	No screening	BW, GA at birth, LGA, hypoglycaemia
Ogunyemi <sup>72</sup>	2007	NSA	26	Not reported	Not reported	BW, C-section, GA at birth, hypoglycaemia,
Silva <sup>73</sup>	2007	Brazil	89	75 g OGTT fasting >6.1 or 2 hours >7.8	No screening	BW, C-section, LGA, macrosomia,
Tempe <sup>74</sup>	2013	India	64	100 g OGTT two or more: fasting >5.3, 1 hour >10.0, 2 hours >8.6 or 3 hours >7.8	50 g OGCT >7.2	BW, GA birth, macrosomia, hypoglycaemia, NICU admission, pre-eclampsia, preterm birth

BW, birth weight; C-section, caesarean section; GA, gestational age; GDM, gestational diabetes mellitus; LGA, large for gestational age; NICU, neonatal intensive care unit. "It is assumed unless otherwise reported that the screening strategy advocated by the criteria used was adhered to.

(glyburide)) through addition of insulin. Considering that hyperglycaemia in pregnancy has various causes and many women will be treated successfully with diet and lifestyle interventions (because lower thresholds lead to less severe hyperglycaemia being classified as GDM), using an integrated individual approach to its management is likely to work best, although trials and reviews continue to be conducted that pay little attention to the influence of non-pharmacological treatments for GDM and often do not provide information on the severity of hyperglycaemia in treatment groups.

We have taken a pragmatic approach to evaluating the many trials examining treatment packages of care for women diagnosed with hyperglycaemia/GDM so that our results will be generalisable to most clinical situations. Several previous reviews have focused exclusively on pharmacological treatments<sup>2 6 8 9 12-15</sup>; however, others have also suggested that packages of care with a 'step up' approach are the most effective. <sup>13-5</sup> The severity of hyperglycaemia may influence the effectiveness of a treatment; however, many trials do not report treatment subgroup baseline glycaemic levels (eg, diet only, diet and metformin or insulin, or metformin with supplementary insulin). 34-36 45 47 48 51 62-65 79 For those trials reporting baseline glycaemic levels by treatment subgroup, there is inconsistency, with some reporting significant differences between groups<sup>59</sup> 66 and others reporting no difference. 43 58 60 Understanding of treatment effects would be improved if baseline OGTT levels were presented by treatment subgroup in future trials.

The number of trials and women included in previous reviews varies. One recent review had broadly similar inclusion criteria to ours, comparing any package of care for the treatment of GDM with no treatment (routine care) and included five trials with 2643 women.<sup>3</sup> Our review includes all these trials, plus a further seven (included in the meta-analysis) increasing the number of women to 4512 and indicating that RCTs in this area continue to be conducted, but not with the size or quality that allows us to have a robust evidence base for the treatment of GDM in a contemporary population. Pooled estimates are generally consistent across reviews of packages of care irrespective of the number of trials included because estimates are driven in all reviews by the two largest, which are also the highest quality trials; however, these trials were conducted in populations using diagnostic criteria that would provide populations with more severe hyperglycaemia (and therefore the potential for a larger effect size). 47 50 For example, our analysis shows the risk of macrosomia is halved when a package of care is provided compared with routine care (11 trials, RR 0.49, 95% CI 0.39 to 0.62), confirming estimates from the most recent previous review (RR 0.50, 95% CI 0.35 to 0.71).3 These two large and well-conducted RCTs were published in 2005 and 2009, 47 50 and since then, several smaller and poorer quality trials have been published. These two previous large well-conducted trials cannot provide precise estimates of effect on the wider range of

Table 4	Trials con	nparing glibe	nclami	Table 4         Trials comparing glibenclamide to metformin		
First author	Year	Year Location No	No	Diagnostic test and thresholds used to diagnose Screening GDM (mmol/L) strategy <sup>a</sup>	Screening strategy <sup>a</sup>	Outcome
George <sup>76</sup>	George <sup>76</sup> 2015	India	159	100 g OGTT two or more; fasting >5.3 or 1 hour Not >10.0 or 2 hours >8.6	ot reported	Not reported BW, GA at birth, macrosomia, hypoglycaemia
Moore <sup>75</sup>	2010 USA	USA	149	100 g OGTT two or more; fasting >5.3 or 2 hours >6.7 50 g OGC	50 g OGCT>7.2	BW, C-section, GA at birth, macrosomia, hypoglycaemia, NICU admission, pre-eclampsia, shoulder dystocia
Silva <sup>77</sup>	2012	Brazil	200	75 g OGTT fasting >5.3 or 1 hour >10.0 or 2 hours No >8.0	lo screening	No screening Apgar 5 min, BW, C-section, GA at birth, LGA, macrosomia, hypoglycaemia, NICU admission

BW, birth weight; C-section, caesarean section; GA, gestational age; GDM, gestational diabetes mellitus; LGA, large for gestational age; NICU, neonatal intensive care unit

adverse outcomes and for women diagnosed using more recently recommended criteria. Hence, we feel that it is important to place a moratorium on further small RCTs in this area and that funders should consider commissioning a multicentre large-scale RCT with adequate power to determine the effect and cost-effectiveness of different packages of care on adverse outcomes in women with GDM.

The evidence to support metformin use, although encouraging, has certain weaknesses. First, although there is a general 'trend' in favour of metformin use over insulin and glibenclamide (glyburide), CIs are wide, in both the direct and network meta-analysis comparing each two-way treatment effect. Second, the reporting of trial methods was generally poor with 'unclear or high risk of bias', and many trials included relatively few women and reported few outcomes. Third, in most trials directly comparing metformin with insulin, women receiving metformin were also given supplemental insulin 'if required'; in one of the largest trials, this equated to 46% of the metformin group. 59 Therefore, our results more appropriately relate to metformin's greater effectiveness as a first-line treatment for GDM rather than a standalone treatment compared with insulin.

In addition to being an effective first-line pharmacological treatment for GDM, metformin may also be preferred by women as it is administered orally and can be stored at room temperature, compared with insulin that requires subcutaneous injection and refrigerated storage. Metformin is sometimes associated with gastrointestinal upset, which may affect compliance and quality of life.

Few trials have reported side effects or measures of participant satisfaction or well-being, all important outcomes that have the potential to impact health and therefore should be evaluated. Recent guidance 16 44 recommends lower glucose thresholds compared with those previously recommended to diagnose  $\widehat{\text{GDM}}^{39\,40}$  (and used in the included trials). Therefore, it is possible that a greater proportion of women diagnosed with GDM will require only diet modification or less 'intensive' management compared with those previously diagnosed with GDM because their hyperglycaemia is less severe. There is a continuum of increasing risk of adverse outcomes across the spectrum of glucose however<sup>80 81</sup>; therefore, interventions to reduce hyperglycaemia even at lower glucose levels are likely to improve outcomes, but this needs confirming by large well-designed RCTs.

# Strengths and limitations

This systematic review and meta-analysis includes a large number of trials with varied populations and examines the effectiveness of treatment packages and diets as well as individual pharmacological treatments for reducing the risk of adverse perinatal outcomes.

For some comparisons, trials and numbers of women were few, as were outcomes reported. Trial quality was generally poor with subsequent high or unclear risk of bias. GDM diagnostic criteria varied across trials, and recently

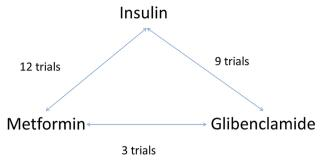


Figure 3 Network meta-analysis, relationship of treatment comparisons.

recommended thresholds are lower now compared with when most included trials were conducted.

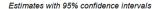
Lower glucose threshold criteria recommended by the International Association of Diabetes and Pregnancy Study Groups<sup>44</sup> and subsequently endorsed by the WHO<sup>82</sup> aim to identify offspring at risk of obesity through its association with LGA (birth weight >90th percentile), cord C-peptide >90th percentile and percentage body fat >90th percentile. However, there are no trials that have used these criteria, and the classification of less severe hyperglycaemia when lower glucose thresholds are used to diagnose GDM may reduce the magnitude of the effect of interventions, compared with those reported by earlier trials using higher glucose thresholds. There has also been no longer term follow-up conducted to evaluate the treatment of GDM and the effects on risk of offspring outcomes. Importantly, few of the trials that we reviewed had reported side effects or measures of participant satisfaction or well-being.

### Implications for practice

This review provides reassurance that a package of care where a 'step up' approach of first providing dietary and lifestyle advice, then adding supplementary metformin or insulin if glucose levels are not adequately controlled, is a reasonable and effective approach compared with providing just routine antenatal care, particularly with

**Table 5** Estimated probability (%) of a treatment being the most effective in reducing the risk of a dichotomous outcome

	Treatme	ent	
Outcome	Insulin	Metformin	Glibenclamide (glyburide)
Large for gestational age	7.1	92.8	0.1
Macrosomia	5.6	94.0	0.3
Neonatal intensive care admission	0.5	61.2	38.3
Neonatal hypoglycaemia	3.3	96.3	0.4
Caesarean section	10.4	9.7	79.9
Pre-eclampsia	4.8	84.0	11.2



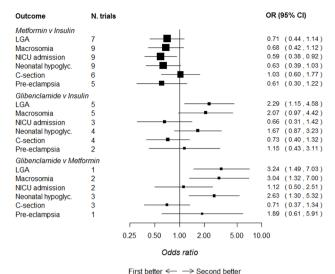


Figure 4 Network meta-analysis comparing metformin, glibenclamide and insulin. First better, treatment listed first in the outcome column is superior; second better, treatment listed second in the outcome column is superior. C-section, caesarean section; LGA, large for gestational age; NICU, neonatal intensive care unit.

regard to reducing the risk of LGA. However, it has also highlighted the general poor quality of recent small RCTs that do not improve the evidence base but subject women with GDM to unnecessary 'experimentation' and are a cost to society.

Metformin seems to be an effective alternative to insulin, if diet modification inadequately controls hyperglycaemia; however, supplemental insulin may be required in up to 50% of women. There is a need to cease further small RCTs in this area and conduct large well-designed RCTs that clarify the most effective treatment across a range of outcomes, including those that are likely to be important to women such as quality of life measurements and those identified by the Cochrane Pregnancy and Childbirth Group as being essential for trials and reviews of diabetes in pregnancy. These should be incorporated into current diagnostic criteria and ideally look at longer term outcomes in mothers and offspring.

**Correction notice** This paper has been amended since it was published Online First. Owing to a scripting error, some of the publisher names in the references were replaced with 'BMJ Publishing Group'. This only affected the full text version, not the PDF. We have since corrected these errors and the correct publishers have been inserted into the references.

**Acknowledgements** The authors thank Julie Glanville and Mick Arber of the York Health Economics Consortium, University of York, UK, for carrying out the searches.

**Contributors** DF, MS, DAL and TAS designed the study. MS wrote the statistical analysis plan. DF monitored the review process. DF, MS, MB, DAL, TAS and DT interpreted the data, DF, MS, MB and SG assessed studies for inclusion. MS cleaned and analysed the data. DF wrote the draft paper. All authors have approved the final version. DF is the guarantor and takes responsibility for the content of this article.

**Funding** This work was supported by the National Institute for Health Research (NIHR), Health Technology Assessment (HTA) programme, project number 11/99/02. DF holds a NIHR Post-doctoral Research Fellowship award (PD-2014-07-019). DAL works in a Unit that is supported by the University of Bristol and UK Medical



Research Council ((MC\_UU\_12013/5) and she holds a NIHR Senior Investigator award (NF-SI-0611-10196). The views and opinions expressed therein are those of the authors and do not necessarily reflect those of the HTA, NIHR, MRC, UK National Health Service (NHS) or the Department of Health.

Competing interests All authors have completed the ICMJE uniform disclosure form at www.icmje.org/coi\_disclosure.pdf and declare: no support from any organisation for the submitted work; no financial relationships with any organisations that might have an interest in the submitted work in the previous three years; no other relationships or activities that could appear to have influenced the submitted work.

Patient consent Consent is not required when conducting a systematic review.

**Ethics approval** This study did not require ethical approval as the data used have been published previously, and hence are already in the public domain.

Provenance and peer review Not commissioned; externally peer reviewed.

**Data sharing statement** Extracted data are available upon request to the corresponding author.

Open Access This is an Open Access article distributed in accordance with the terms of the Creative Commons Attribution (CC BY 4.0) license, which permits others to distribute, remix, adapt and build upon this work, for commercial use, provided the original work is properly cited. See: http://creativecommons.org/licenses/by/4.0/

© Article author(s) (or their employer(s) unless otherwise stated in the text of the article) 2017. All rights reserved. No commercial use is permitted unless otherwise expressly granted.

### **REFERENCES**

- Alwan N, Tuffnell D, West J, et al. Treatments for gestational diabetes. Cochrane Database of Syst Rev 2009;3:CD003395.
- Gui J, Liu Q, Feng L. Metformin vs insulin in the management of gestational diabetes: a meta-analysis. PLoS One 2013;8:e64585.
- Hartling L, Dryden DM, Guthrie A, et al. Benefits and harms of treating gestational diabetes mellitus: a systematic review and metaanalysis for the U.S. Preventive Services Task Force and the National Institutes of Health Office of Medical Applications of Research. Ann Intern Med 2013;159:123–9.
- Falavigna M, Prestes I, Schmidt MI, et al. Impact of gestational diabetes mellitus screening strategies on perinatal outcomes: a simulation study. Diabetes Res Clin Pract 2013;99:358–65.
- Horvath K, Koch K, Jeitler K, et al. Effects of treatment in women with gestational diabetes mellitus: systematic review and metaanalysis. BMJ 2010;340:c1395–413.
- Balsells M, García-Patterson A, Solà I, et al. Glibenclamide, metformin, and insulin for the treatment of gestational diabetes: a systematic review and meta-analysis. BMJ 2015;350:h102.
- Han S, Crowther CA, Middleton P, et al. Different types of dietary advice for women with gestational diabetes mellitus. Cochrane Database Syst Rev 2013:CD009275.
- Jiang YF, Chen XY, Ding T, et al. Comparative efficacy and safety of OADs in management of GDM: network meta-analysis of randomized controlled trials. J Clin Endocrinol Metab 2015;100:2071–80.
- 9. Amin M, Suksomboon N, Poolsup N, et al. Comparison of glyburide with metformin in treating gestational diabetes mellitus: a systematic review and meta-analysis. *Clin Drug Investig* 2015;35:343–51.
- Kitwitee P, Limwattananon S, Limwattananon C, et al. Metformin for the treatment of gestational diabetes: an updated meta-analysis. *Diabetes Res Clin Pract* 2015;109:521–32.
- Zhao LP, Sheng XY, Zhou S, et al. Metformin versus insulin for gestational diabetes mellitus: a meta-analysis. Br J Clin Pharmacol 2015;80:1224–34.
- Su DF, Wang XY. Metformin vs insulin in the management of gestational diabetes: a systematic review and meta-analysis. *Diabetes Res Clin Pract* 2014;104:353–7.
- Zhu B, Zhang L, Fan YY, et al. Metformin versus insulin in gestational diabetes mellitus: a meta-analysis of randomized clinical trials. Ir J Med Sci 2016;185:371–81.
- Feng Y, Yang H. Metformin a potentially effective drug for gestational diabetes mellitus: a systematic review and meta-analysis. J Matern Fetal Neonatal Med 2016:1–8.
- Butalia S, Gutierrez L, Lodha A, et al. Short- and long-term outcomes of metformin compared with insulin alone in pregnancy: a systematic review and meta-analysis. *Diabet Med* 2017;34:27–36.

- National Institute for Health and Care Excellence. Diabetes in pregnancy: management of diabetes and its complications from preconception to the postnatal period. National collaborating centre for Women's and Children's Health 2015 https://www.nice.org.uk/ guidance/ng3.
- 17. HigginsJPT, Green S. Cochrane Handbook for Systematic Reviews of Interventions Version 5.1.0. Cochrane Library, 2011.
- Centre for Reviews and Dissemination. Systematic reviews: CRD's guidance for undertaking a systematic review York: CRD, University of York, 2009.
- PRISMA. Preferred reporting items for systematic reviews and metaanalyses. http://www.prisma-statement.org/
- Farrar D, Simmonds M, Griffin S, et al. The identification and treatment of women with hyperglycaemia in pregnancy: an analysis of individual participant data, systematic reviews, meta-analyses and an economic evaluation. Health Technol Assess 2016;20:1-348
- Sakala C, Gyte G, Henderson S, et al. Consumer-professional partnership to improve research: the experience of the Cochrane Collaboration's Pregnancy and Childbirth Group. Birth 2001;28:133–7.
- The Cochrane Collaboration. The Cochrane Collaboration's tool for assessing risk of bias. http://methods.cochrane.org/bias/assessingrisk-bias-included-studies#The%20Cochrane%20Risk%20of%20 Bias%20Tool (accessed Jan 2014).
- 23. DerSimonian R, Laird N. Meta-analysis in clinical trials. *Control Clin Trials* 1986;7:177–88.
- Higgins JP, Thompson SG. Quantifying heterogeneity in a metaanalysis. Stat Med 2002;21:1539–58.
- Bafeta A, Trinquart L, Seror R, et al. Reporting of results from network meta-analyses: methodological systematic review. BMJ 2014;348:g1741.
- Lumley T. Network meta-analysis for indirect treatment comparisons. Stat Med 2002;21:2313–24.
- Song F, Altman DG, Glenny AM, et al. Validity of indirect comparison for estimating efficacy of competing interventions: empirical evidence from published meta-analyses. BMJ 2003;326:472.
- Mills EJ, Thorlund K, Ioannidis JP. Demystifying trial networks and network meta-analysis. BMJ 2013;346:f2914.
- Lu G, Ades AE. Combination of direct and indirect evidence in mixed treatment comparisons. Stat Med 2004;23:3105–24.
- openbugs. http://www.openbugs.net/w/FrontPage (accessed Jan 2015).
- Zinnat ANS, Shareen S, Rahman S. Can metformin be used in place of insulin for the treatment of GDM for low resource countries? BJOG 2013:120:35.
- Mirzamoradi M, Bakhtiyari M, Kimiaee P, et al. Investigating the effects of treatment based on single high blood glucose in gestational diabetes screening on maternal and neonatal complications. Arch Gynecol Obstet 2015;292:687–95.
- Deveer R, Deveer M, Akbaba E, et al. The effect of diet on pregnancy outcomes among pregnant with abnormal glucose challenge test. Eur Rev Med Pharmacol Sci 2013;17:1258–61.
- Fadl HE, Gärdefors S, Hjertberg R, et al. Randomized controlled study in pregnancy on treatment of marked hyperglycemia that is short of overt diabetes. Acta Obstet Gynecol Scand 2015;94:1181–7.
- 35. Yang X, Hsu-Hage B, Dong L, et al. Intensive diabetes management may improve pregnancy. *Diabetes Care* 2003;26:254–5.
- Yang X, Tian H, Zhang F, et al. A randomised translational trial of lifestyle intervention using a 3-tier shared care approach on pregnancy outcomes in Chinese women with gestational diabetes mellitus but without diabetes. J Transl Med 2014;12:290.
- Ma WJ, Huang ZH, Huang BX, et al. Intensive low-glycaemic-load dietary intervention for the management of glycaemia and serum lipids among women with gestational diabetes: a randomized control trial. Public Health Nutr 2015;18.
- Yao J, Cong L, Zhu B, et al. Effect of dietary approaches to stop hypertension diet plan on pregnancy outcome patients with gestational diabetes mellitus. Bangladesh J Pharmacol 2015;10:732–8.
- American College of Obstetricians and Gynecologists. Practice bulletin clinical management guidelines for obstetricians gynecologists. Obstet Gynecol 2013;122:406–16.
- World Health Organization. Definition, diagnosis and classification of diabetes mellitus and its complications. Report of a WHO consultation. Part 1: diagnosis and classification of diabetes mellitus 1999 http://apps.who.int/iris/bitstream/10665/66040/1/WHO\_NCD\_ NCS\_99.2.pdf.
- American Diabetes Association. Standards of medical care in diabetes--2014. *Diabetes Care* 2014;37(Suppl 1):S14–80.

- Ijäs H, Vääräsmäki M, Morin-Papunen L, et al. Metformin should be considered in the treatment of gestational diabetes: a prospective randomised study. BJOG 2011;118:880–5.
- Tertti K, Ekblad U, Koskinen P, et al. Metformin vs. insulin in gestational diabetes. A randomized study characterizing metformin patients needing additional insulin. *Diabetes Obes Metab* 2013:15:246–51.
- 44. Metzger BE, Gabbe SG, Persson B, et al. International Association of Diabetes and Pregnancy Study Groups Consensus Panel. International Association of Diabetes and Pregnancy Study groups recommendations on the diagnosis and classification of hyperglycemia in Pregnancy. *Diabetes Care* 2010;33:676–82.
- Bevier WC, Fischer R, Jovanovic L. Treatment of women with an abnormal glucose challenge test (but a normal oral glucose tolerance test) decreases the prevalence of macrosomia. Am J Perinatol 1999:16:269–75.
- Bonomo M, Corica D, Mion E, et al. Evaluating the therapeutic approach in pregnancies complicated by borderline glucose intolerance: a randomized clinical trial. *Diabet Med* 2005;22:1536–41.
- Crowther CA, Hiller JE, Moss JR, et al. Effect of treatment of gestational diabetes mellitus on pregnancy outcomes. N Engl J Med Overseas Ed 2005;352:2477–86.
- Elnour AA, El Mugammar IT, Jaber T, et al. Pharmaceutical care of patients with gestational diabetes mellitus. J Eval Clin Pract 2008;14:131–40.
- Garner P, Okun N, Keely E, et al. A randomized controlled trial of strict glycemic control and tertiary level obstetric care versus routine obstetric care in the management of gestational diabetes: a pilot study. Am J Obstet Gynecol 1997;177:190–5.
- 50. Landon MB, Spong CY, Thom E, et al. A multicenter, randomized trial of treatment for mild gestational diabetes. N Engl J Med Overseas Ed 2009;361:1339–48
- Li DF, Wong VC, O'Hoy KM, et al. Is treatment needed for mild impairment of glucose tolerance in pregnancy? A randomized controlled trial. Br J Obstet Gynaecol 1987;94:851–4.
- 52. O'Sullivan JB, Gellis SS, Dandrow RV, et al. The potential diabetic and her treatment in pregnancy. Obstet Gynecol 1966;27:683–9.
- Asemi Z, Samimi M, Tabassi Z, et al. The effect of DASH diet on pregnancy outcomes in gestational diabetes: a randomized controlled clinical trial. Eur J Clin Nutr 2014;68:490–5.
- Cypryk K, Kamińska P, Kosiński M, et al. A comparison of the effectiveness, tolerability and safety of high and low carbohydrate diets in women with gestational diabetes. *Endokrynol Pol* 2007;58:314–9.
- Louie JCY, Markovic TP, Perera N, et al. A randomized controlled trial investigating the effects of a low-glycemic index diet on pregnancy outcomes in gestational diabetes mellitus. *Diabetes Care* 2011;34:2341–6.
- Moreno-Castilla C, Hernandez M, Bergua M, et al. Low-carbohydrate diet for the treatment of gestational diabetes mellitus: a randomized controlled trial. *Diabetes Care* 2013;36:2233–8.
- Rae A, Bond D, Evans S, et al. A randomised controlled trial of dietary energy restriction in the management of obese women with gestational diabetes. Aust N Z J Obstet Gynaecol 2000;40:416–22.
- Spaulonci CP, Bernardes LS, Trindade TC, et al. Randomized trial of metformin vs insulin in the management of gestational diabetes. Am J Obstet Gynecol 2013;209:34.e1–34.e7.
- Rowan JA, Hague WM, Gao W, et al. Metformin versus insulin for the treatment of gestational diabetes. N Engl J Med Overseas Ed 2008;358:2003–15.
- Niromanesh S, Alavi A, Sharbaf FR, et al. Metformin compared with insulin in the management of gestational diabetes mellitus: a randomized clinical trial. *Diabetes Res Clin Pract* 2012;98:422–9.
- Moore LE, Briery CM, Clokey D, et al. Metformin and insulin in the management of gestational diabetes mellitus: preliminary results of a comparison. J Reprod Med 2007;52:1011–5.

- Mesdaghinia E, Samimi M, Homaei Z, et al. Comparison of newborn outcomes in women with gestational diabetes mellitus treated with metformin or insulin: a randomised blinded trial. Int J Prev Med 2013;4:327–33.
- Ijäs H, Vääräsmäki M, Morin-Papunen L, et al. Metformin should be considered in the treatment of gestational diabetes: a prospective randomised study. BJOG 2011;118:880–5.
- Hague WM, Davoren PM, Oliver J, et al. Contraindications to use of metformin. Metformin may be useful in gestational diabetes. BMJ 2003;326;762.
- Hassan JA, Karim N, Sheikh Z. Metformin prevents macrosomia and neonatal morbidity in gestational diabetes. *Pak J Med Sci* 2012;28:384–9.
- Ainuddin J, Karim N, Hasan AA, et al. Metformin versus insulin treatment in gestational diabetes in pregnancy in a developing country. A randomized control trial. *Diabetes Res Clin Pract* 2015;107:290–9.
- Anjalakshi C, Balaji V, Balaji MS, et al. A prospective study comparing insulin and glibenclamide in gestational diabetes mellitus in Asian Indian women. *Diabetes Res Clin Pract* 2007;76:474–5.
- 68. Bertini AM, Silva JC, Taborda W, et al. Perinatal outcomes and the use of oral hypoglycemic agents. J Perinat Med 2005;33:519-23.
- Lain KY, Garabedian MJ, Daftary A, et al. Neonatal adiposity following maternal treatment of gestational diabetes with glyburide compared with insulin. Am J Obstet Gynecol 2009;200:501.e1–501. e6
- Langer O, Conway DL, Berkus MD, et al. A comparison of glyburide and insulin in women with gestational diabetes mellitus. N Engl J Med 2000;343:1134–8.
- Mukhopadhyay P, Bag TS, Kyal A, et al. Oral hypoglycemic glibenclamide: can it be a substitute to insulin in the management of gestational diabetes mellitus? A comparative study. *Journal of* SAFOG with DVD 2012;4:28–31.
- Ogunyemi D, Jesse M, Davidson M. Comparison of glyburide versus insulin in management of gestational diabetes mellitus. *Endocr Pract* 2007;13:427–8.
- Silva J, Bertini A, Taborda W FB, et al. Glibenclamide in the treatment for gestational diabetes mellitus in a compared study to insulin. Arq Bras Endocrinol Metab 2007;51:541–6.
- Tempe A, Mayanglambam RD. Glyburide as treatment option for gestational diabetes mellitus. J Obstet Gynaecol Res 2013;39:1147–52.
- Moore LE, Clokey D, Rappaport VJ, et al. Metformin compared with glyburide in gestational diabetes: a randomized controlled trial. Obstet Gynecol 2010;115:55-9.
- George A, Mathews JE, Sam D, et al. Comparison of neonatal outcomes in women with gestational diabetes with moderate hyperglycaemia on metformin or glibenclamide - a randomised controlled trial. Aust N Z J Obstet Gynaecol 2015;55:47–52.
- Silva JC, Fachin DR, Coral ML, et al. Perinatal impact of the use of metformin and glyburide for the treatment of gestational diabetes mellitus. J Perinat Med 2012;40:225–8.
- Lawlor DA. The Society for Social Medicine John Pemberton Lecture 2011. Developmental overnutrition - an old hypothesis with new importance? *Int J Epidemiol* 2013;42:7–29.
- 79. O'Sullivan JB, Mahan CM. Diabetes 1967;13:278-85.
- Metzger BE, Lowe LP, Dyer AR, et al. HAPO Study Cooperative Research Group. Hyperglycemia and adverse pregnancy outcomes. N Engl J Med 2008;358:1991–2002.
- Farrar D, Fairley L, Santorelli G, et al. Association between hyperglycaemia and adverse perinatal outcomes in South Asian and white British women: analysis of data from the born in Bradford cohort. Lancet Diabetes Endocrinol 2015;3:795–804.
- World Health Organization. Diagnostic criteria and classification of hyperglycaemia first detected in pregnancy. 2013 http://apps.who. int/iris/bitstream/10665/85975/1/WHO\_NMH\_MND\_13.2\_eng.pdf? ua=1%2520%2520.