



Dearomatization

 How to cite: Angew. Chem. Int. Ed. 2022, 61, e202208014

 International Edition:
 doi.org/10.1002/anie.202208014

 German Edition:
 doi.org/10.1002/ange.202208014

## **Dearomative Ring Expansion of Polycyclic Arenes**

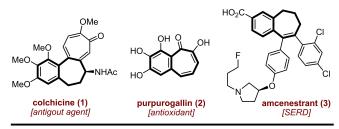
Paolo Piacentini, Tanner W. Bingham, and David Sarlah\*

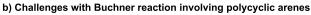
Abstract: Benzocycloheptenes constitute a common structural motif embedded in many natural products and biologically active compounds. Herein, we report their concise preparation from non-activated polycyclic arenes using a two-step sequence involving dearomative [4 +2]-cycloaddition with arenophile in combination with palladium-catalyzed cyclopropanation, followed by cycloreversion-initiated ring expansion. The described strategy provides a working alternative to the Buchner reaction, which is limited to monocyclic arenes. Overall, this methylene-insertion molecular editing approach enables rapid and direct conversion of simple (hetero)arenes into а range of substituted (aza)benzocycloheptatrienes, which can undergo a myriad of downstream functionalizations.

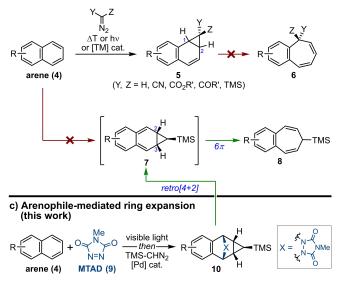
Seven-membered carbocycles occupy a unique chemical space and are valuable intermediates in molecular sciences, including medicinal and materials chemistry. Particularly, compounds encompassing benzo-fused unsaturated sevenmembered rings are often featured as bioactive natural products and important drug leads (Scheme 1a). For example, colchicine  $(1)^{[1]}$  is a well-known natural product used to treat gout as well as familial Mediterranean fever;<sup>[2]</sup> and purpurogallin  $(2)^{[3]}$  is a central motif to the benzotropolone class of antioxidants possessing multiple bioactivities.[4] Furthermore, this scaffold is commonly used in medicinal chemistry, as exemplified with amcenestrant (3)<sup>[5]</sup> an investigational oral selective estrogen receptor degrader (SERD), currently evaluated with hormone receptor-positive advanced breast cancer patients. Due to their importance, several strategies have been developed to access benzocycloheptenes,<sup>[6]</sup> ranging from annulation reactions to ring expansions of tetralone and dihydronaphthalene derivatives. Since these approaches require multistep sequences

[\*] P. Piacentini, Prof. D. Sarlah Department of Chemistry, University of Pavia Viale Taramelli 12, 27100 Pavia (Italy) E-mail: sarlah@unipv.it
T. W. Bingham, Prof. D. Sarlah Department of Chemistry, University of Illinois Urbana, IL 61801 (USA) E-mail: sarlah@illinois.edu

C 2022 The Authors. Angewandte Chemie International Edition published by Wiley-VCH GmbH. This is an open access article under the terms of the Creative Commons Attribution License, which permits use, distribution and reproduction in any medium, provided the original work is properly cited. a) Benzocycloheptane-containing bioactive compounds







**Scheme 1.** a) Selected examples of benzocycloheptane-containing bioactive natural products and drug leads. b) Challenges associated with Buchner ring expansion of polycyclic arenes. c) This work: dearomative arenophile-based ring expansion of polycyclic arenes. TMS = trimethylsilane, SERD = selective estrogen receptor degrader, MTAD = 4-methyl-1,2,4-triazoline-3,5-dione.

and tailored starting materials, their general use has been limited to only a few specific examples.

On the other hand, the dearomative ring expansion of readily available polycyclic arenes could provide more direct access to such structural motifs; albeit, no such strategy exists to date. The venerable Buchner ring expansion,<sup>[7]</sup> involving carbene addition/dearomative cyclopropanation followed by  $6\pi$  electrocyclic opening of norcaradienes to cycloheptatrienes has been synthetically very useful;<sup>[8]</sup> however this strategy works efficiently only for benzene derivatives.<sup>[9]</sup> The main limitation in translating this approach to polycyclic arenes is their inherent reactivity, which guides cyclopropanation to the 1,2-position (**4** $\rightarrow$ **5**, Scheme 1b).<sup>[10]</sup> Due to geometrical constraints and loss of

Angew. Chem. Int. Ed. 2022, 61, e202208014 (1 of 5)

Table 1: Optimization of the reaction conditions for dearomative cycloaddition/Pd-catalyzed cyclopropanation.<sup>[a]</sup>

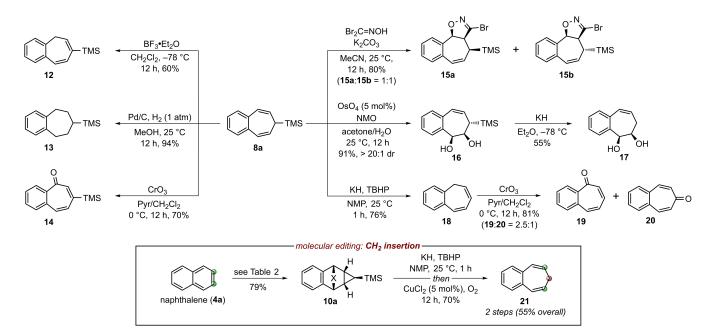
naphthalene ( <b>4a</b> ) (2.0 equiv.)		MTAD (9, 1.0 equiv.) solvent -50 °C, visible light then [Pd] (5 mol%), reagent temperature,18 h		H 10a (R = TMS) 10a' (R = H)	
Entry	[Pd]	Reagent (equiv.)	Solvent	<i>т</i> [°С]	Yield [%] <sup>[b]</sup>
1	Pd(OAc) <sub>2</sub>	$CH_{2}N_{2}$ (3)	$CH_2Cl_2$	-78→25	16
2	Pd(OAc) <sub>2</sub>	TMSCHN <sub>2</sub> (3)	$CH_2Cl_2$	-78→25	5
3	$Pd(OAc)_2$	$TMSCHN_2$ (3)	$CH_2Cl_2$	$-50 \rightarrow 25$	28
4	Pd(OAc)₂	$TMSCHN_2$ (3)	EtOAc	$-50 \rightarrow 25$	50
5	Pd(dba) <sub>2</sub>	TMSCHN <sub>2</sub> (3)	EtOAc	$-50 { ightarrow} 25$	65
6	Pd <sub>2</sub> (dba) <sub>3</sub>	TMSCHN <sub>2</sub> (3)	EtOAc	$-50 { ightarrow} 25$	79
7	$Pd_2(dba)_3$	TMSCHN <sub>2</sub> (3)	EtOAc	-50	5
8	$Pd_2(dba)_3$	TMSCHN <sub>2</sub> (1.5)	EtOAc	$-50 { ightarrow} 25$	35

[a] Standard reaction conditions: MTAD (9, 1.0 mmol, 1.0 equiv), naphthalene (4a, 2.0 mmol, 2.0 equiv), solvent (0.2 M), visible light, -50 °C, 12 h; then addition of a solution of catalyst, diazo reagent, temperature, 18 h. Pd<sub>2</sub>(dba)<sub>3</sub> was used as the Pd<sub>2</sub>(dba)<sub>3</sub>·CHCl<sub>3</sub> adduct. [b] Isolated yield of 10a' (Entry 1) and 10a (Entries 2–8) after purification by flash chromatography. dba=dibenzylideneacetone.

aromaticity during the valence bond tautomerization,<sup>[11]</sup> the corresponding 1,2-benzonorcaradienes **5** cannot readily undergo further ring expansion to benzofused cycloheptatrienes **6**.<sup>[12]</sup> To address this gap, we hypothesized that if cyclopropanation could be diverted to the C2–C3 position (i.e., **4** $\rightarrow$ **7**), such intermediate would rapidly undergo electrocyclic ring expansion (**7** $\rightarrow$ **8**), driven by concurrent rearomatization. Herein, we showcase that 2,3-chemoselective cyclopropanation is feasible through the intermediacy of

arenophile-based chemistry (Scheme 1c).<sup>[13]</sup> Specifically, visible-light-mediated cycloaddition of polycyclic arenes with arenophile 4-methyl-1,2,4-triazoline-3,5-dione (MTAD, 9), followed by in situ Pd-catalyzed cyclopropanation with TMS-diazomethane, provided bench-stable polycycles 10, which serve as synthons to otherwise inaccessible intermediates of type 7.

Our investigation into the synthesis of benzocycloheptatrienes began with the in situ cyclopropanation of the cycloadduct, formed between MTAD (9, 1.0 equiv) and naphthalene (4a, 2.0 equiv), as shown in Table 1. We initially explored a variety of well-established strategies for cyclopropanation, including the Simmons-Smith<sup>[14]</sup> reaction and Rh-catalyzed cyclopropanation with  $\alpha$ -diazoesters;<sup>[15]</sup> however, unfortunately, neither of these reactions led to the formation of the product (see the Supporting Information for full details). Gratifyingly, we found that palladiumcatalyzed cyclopropanation<sup>[16]</sup> with freshly prepared diazomethane gave the desired product 10a' in 16% yield (Entry 1). Moreover, the use of a less dangerous and commercially available TMS-CHN<sub>2</sub> also proved viable (5% yield of 10a, Entry 2,) and led to higher conversions by conducting the cyclopropanation at -50 °C with slow warming to room temperature over 18 h (28%, Entry 3). Changing the solvent to ethyl acetate provided additional improvements, delivering the product in 50% yield (Entry 4). Further optimization, involving screening of different palladium sources (see the Supporting Information for full details), revealed that Pd(dba)<sub>2</sub> and Pd<sub>2</sub>(dba)<sub>3</sub>·CHCl<sub>3</sub> were particularly effective, furnishing cyclopropanation product 10a in 65% and 79% yield (Entries 5 and 6). Interestingly, keeping the reaction constantly at a lower temperature (-50°C, Entry 7) or reducing equivalents of the diazo reagent (Entry 8) resulted in significantly diminished yields.

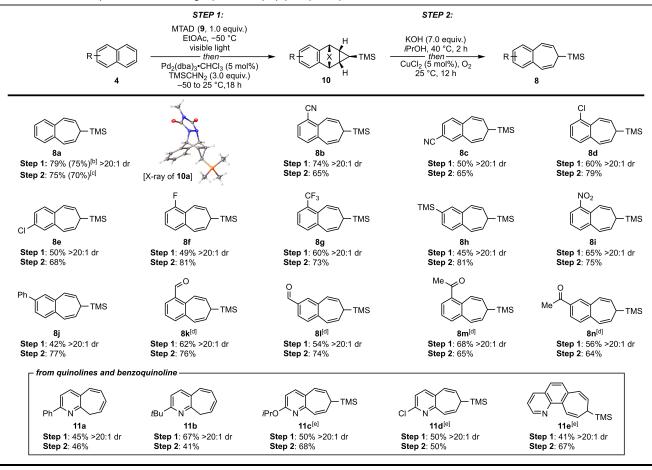


Scheme 2. Diversification of product 8a and two-step methylene 2,3-insertion into naphthalene ( $4a \rightarrow 21$ ). NMO = 4-methylmorpholine *N*-oxide, TBHP = *tert*-butyl hydroperoxide, Pyr = pyridine, NMP = *N*-methyl-2-pyrrolidone.

© 2022 The Authors. Angewandte Chemie International Edition published by Wiley-VCH GmbH







[a] Standard reaction conditions: **STEP 1**: MTAD (**9**, 1.0 mmol, 1.0 equiv), arene (**4**, 2.0 mmol, 2.0 equiv), EtOAc (0.2 M), visible light,  $-50^{\circ}$ C, 12 h; then addition of a solution of Pd<sub>2</sub>(dba)<sub>3</sub>·CHCl<sub>3</sub> (5 mol%), TMSCHN<sub>2</sub> (3.0 equiv), -50 to 25 °C, 18 h. **STEP 2**: substrate **10** (0.5 mmol, 1.0 equiv), KOH (5.0 equiv) *i*-PrOH (0.1 M), 40 °C, 2 h; then AcOH (until pH 5), CuCl<sub>2</sub> (5 mol%), O<sub>2</sub> (1 atm), 25 °C, 12 h. Reported yields are of isolated products and the ratio of diastereoisomers was determined by <sup>1</sup>H NMR of the crude reaction mixtures. [b] Reaction conducted on 1 g (8.8 mmol) scale. [c] Reaction conducted on 1 g (3.0 mmol) scale. [d] Substrate with protected carbonyl (dimethoxyacetal) was used. [e] Ni<sub>2</sub>O<sub>3</sub> (3.0 equiv) was used instead of CuCl<sub>2</sub>/O<sub>2</sub>.

Having identified optimal conditions for the cyclopropanation, we turned our attention towards exploring the scope and subsequent retrocycloaddition step to reveal the desired benzocycloheptatrienes (Table 2). The cycloreversion proceeds smoothly by exposing polycyclic intermediates 10 to KOH in *i*-PrOH at 40°C, followed by copper-catalyzed oxidation under an oxygen atmosphere.<sup>[17]</sup> During this sequence, urazole undergoes partial hydrolysis/decarboxylation and the resulting cyclic semicarbazide intermediate is subjected to further oxidation,<sup>[18]</sup> resulting in extrusion of dinitrogen and ring expansion. Utilizing this protocol, the naphthalene-derived cyclopropanated intermediate gave the product 8a in 75% yield. To explore the compatibility of this chemistry with different functionality, several 1- and 2substituted naphthalene derivatives were tested, furnishing functionalized 3,4-benzocycloheptatriene analogs. We found that a variety of substituents were tolerated, such as nitrile (8b and 8c), chlorine and fluorine (8d–8f), trifluoromethyl (8g), trimethylsilyl (8h), nitro (8i), and phenyl group (8j). Furthermore, ketones and aldehydes (8k-8n), initially protected as the corresponding acetals during the cycloaddition step, worked as well, and were deprotected during the acidic workup. In all cases, the Pd-catalyzed cyclopropanation step delivered polycyclic intermediates **10** as a single diastereoisomer (see Table 2 for X-ray structure of **10a**),<sup>[19]</sup> which readily underwent spontaneous cycloreversion to expanded products **8**. Finally, we tested the scalability of this two-step sequence on a gram scale using naphthalene (**4a**), which delivered products with comparable yields.

To further broaden the scope of the dearomative ring expansion, we tested polycyclic heteroarenes, such as quinolines and their derivatives. In addition to probing their compatibility, we were driven by the fact that the resulting azabenzocycloheptatrienes are largely unexplored, and not an easy class of heterocycles to access.<sup>[20]</sup> Therefore this strategy could provide a direct pathway for their single-atom skeletal editing.<sup>[21]</sup> Gratifyingly, optimized conditions translated well to quinolines, as showcased with analogs encompassing phenyl (**11a**), *tert*-butyl (**11b**), alkoxy (**11c**), and chloro (11d) substituents.<sup>[22]</sup> Also, benzo[h]quinoline proved a viable substrate, delivering ring-expanded product 11e. Notably, during the Cu-catalyzed cycloreversion step, a complete protodesilylation and olefin isomerization occurred in the case of 11a and 11b, furnishing products as 9H-cyclohepta[b]pyridine derivatives. On the other hand, the use of Ni<sub>2</sub>O<sub>3</sub> was required to secure products 11c-11e, as inseparable mixtures of silylated and protodesilylated products were observed under Cu-mediated oxidation. Importantly, no nitrogen oxidation at the heterocyclic nucleus was observed under these conditions.

Silyl-substituted benzocycloheptatrienes of type 8 are not known, therefore presenting a unique opportunity for exploration of their reactivity and mapping downstream functionalization options (Scheme 2). Thus, experiments revealed that the exposure of 8a to BF3 OEt2 resulted in olefin isomerization (12), and standard hydrogenation could completely reduce the diene motif (13). Moreover, oxidation with chromium(VI) oxide/pyridine<sup>[23]</sup> resulted in 2,3-benzotropone derivative 14. On the other side, 8a could readily undergo cycloaddition chemistry, as demonstrated with nitrile oxide [3+2] dipolar cycloaddition,<sup>[24]</sup> which gave diastereomeric mixture of isoxazoline 15a and 15b. Also, a diastereoselective Upjohn dihydroxylation<sup>[25]</sup> provided diol 16 as a single diastereoisomer, which could undergo desilylation upon treatment with KH  $(16\rightarrow 17)$ .<sup>[26]</sup> Similarly, the direct TMS-group removal proved possible with compound **8a**,<sup>[27]</sup> albeit concurrent olefin isomerization to 1,2benzotropilidene 18 was observed under required conditions.<sup>[28]</sup> Also, this diene substrate can undergo oxidation with chromium(VI) oxide/pyridine, providing 2,3benzotropone (19) and 4,5-benzotropone (20). Finally, in order to secure unsubstituted 3,4-benzotropilidene (21), the desilylation was executed concurrently with the cycloreversion step on intermediate 10a (Scheme 2, inset), constituting the first direct and practical CH<sub>2</sub> insertion strategy into the 2,3-position of the polycyclic arenes.

In summary, a dearomative ring-expansion of simple and nonactivated polycyclic arenes and heteroarenes was developed involving an arenophile-based cycloaddition and palladium-catalyzed cyclopropanation strategy. This approach resulted in cyclopropanation and ring-expansion on 2,3-site of arenes, enabling Buchner-like reaction to occur, providing direct access to (aza)benzocycloheptatrienes that are amenable to a host of functionalization reactions, including the preparation of benzotropones and other elaborated benzocycloheptanes. Given the common occurrence of these structural motifs in secondary metabolites and biologically active compounds, as well as the lack of synthetic approaches for their rapid preparation, this method is expected to find application in medicinal and natural products chemistry.

## Acknowledgements

This project received funding from the European Research Council under the European Union's Horizon 2020 research and innovation program (SusDrug, Project ID: 804583). The authors gratefully thank Marcello Ferretti for his assistance at the early stages of this project. Open Access funding provided by Università degli Studi di Pavia within the CRUI-CARE Agreement.

## Conflict of Interest

The authors declare no conflict of interest.

## **Data Availability Statement**

The data that support the findings of this study are available in the Supporting Information of this article.

**Keywords:** Arenophiles • Benzocycloheptatrienes • Buchner Reaction • Dearomatization • Ring Expansion

- O. Boye, A. Brossi in *The Alkaloids, Vol. 41* (Eds.: A. Brossi, G. A. Cordell), Academic Press, San Diego, **1992**, pp. 125–176.
- [2] C. Cerquaglia, M. Diaco, G. Nucera, M. L. Regina, M. Montalto, R. Manna, *Curr. Drug Targets: Inflammation Allergy* 2005, 4, 117–124.
- [3] T.-W. Wu, L.-H. Zeng, J. Wu, K.-P. Fung, R. D. Weisel, A. Hempel, N. Camerman, *Biochem. Pharmacol.* **1996**, *52*, 1073– 1080.
- [4] A. J. E. Novak, D. Trauner in *Progress in the Chemistry of Organic Natural Products, Vol. 118* (Eds.: A. D. Kinghorn, H. Falk, S. Gibbons, Y. Asakawa, J.-K. Liu, V. M. Dirsch), Springer International Publishing, Cham, **2022**, pp. 1–46.
- [5] a) Y. El-Ahmad, M. Tabart, F. Halley, V. Certal, F. Thompson, B. Filoche-Rommé, F. Gruss-Leleu, C. Muller, M. Brollo, L. Fabien, V. Loyau, L. Bertin, P. Richepin, F. Pilorge, P. Desmazeau, C. Girardet, S. Beccari, A. Louboutin, G. Lebourg, J. Le-Roux, C. Terrier, F. Vallée, V. Steier, M. Mathieu, A. Rak, P.-Y. Abecassis, P. Vicat, T. Benard, M. Bouaboula, F. Sun, M. Shomali, A. Hebert, M. Levit, H. Cheng, A. Courjaud, C. Ginesty, C. Perrault, C. Garcia-Echeverria, G. McCort, L. Schio, J. Med. Chem. 2020, 63, 512– 528; b) A. Bardia, J. Cortes, S. A. Hurvitz, S. Delaloge, H. Iwata, Z.-M. Shao, D. Kanagavel, P. Cohen, Q. Liu, S. Cartot-Cotton, V. Pelekanou, J. O'Shaughnessy, Ther. Adv. Med. Oncol. 2022, 14, 17588359221083956.
- [6] For representative reviews, see: a) K. T. de Oliveira, B. M. Servilha, L. de C. Alves, A. L. Desiderá, T. J. Brocksom in *Studies in Natural Products Chemistry* (Ed.: Atta-ur-Rahman), Elsevier, Amsterdam, **2014**, pp. 421–463; b) A. Dastan, H. Kilic, N. Saracoglu, *Beilstein J. Org. Chem.* **2018**, *14*, 1120–1180; c) J.-H. Fan, Y.-J. Hu, L.-X. Li, J.-J. Wang, S.-P. Li, J. Zhao, C.-C. Li, *Nat. Prod. Rep.* **2021**, *38*, 1821–1851; d) T. V. Nguyen, J. M. Hartmann, D. Enders, *Synthesis* **2013**, *45*, 845–873; e) J. O. Hoberg, *Tetrahedron* **1998**, *54*, 12631–12670.
- [7] a) E. Buchner, T. Curtius, Ber. Dtsch. Chem. Ges. 1885, 18, 2377–2379; b) E. Buchner, Ber. Dtsch. Chem. Ges. 1896, 29, 106–109.
- [8] a) V. Dave, E. W. Warnhoff, Org. React. 1970, 18, 217–401;
  b) T. Ye, M. A. McKervey, Chem. Rev. 1994, 94, 1091–1160;
  c) S. E. Reisman, R. R. Nani, S. Levin, Synlett 2011, 2437–2442.
- [9] O. A. McNamara, A. R. Maguire, *Tetrahedron* 2011, 67, 9–40.
- [10] For recent selected examples, see: a) R. J. Baker, J. Ching, T. R. Hou, I. Franzoni, M. Lautens, *Angew. Chem. Int. Ed.* **2022**, *61*, e202116171; *Angew. Chem.* **2022**, *134*, e202116171;

b) D. Antoniak, M. Barbasiewicz, Org. Lett. 2019, 21, 9320–9325;
c) K. L. Smith, C. L. Padgett, W. D. Mackay, J. S. Johnson, J. Am. Chem. Soc. 2020, 142, 6449–6455;
d) M. H. Al-Huniti, Z. B. Sullivan, J. L. Stanley, J. A. Carson, I. F. D. Hyatt, A. C. Hairston, M. P. Croatt, J. Org. Chem. 2017, 82, 11772–11780.

- [11] a) G. Maier, Angew. Chem. Int. Ed. Engl. 1967, 6, 402–413;
   Angew. Chem. 1967, 79, 446–458; b) M. Z. Kassaee, M. R. Momeni, F. A. Shakib, M. Ghambarian, S. M. Musavi, Struct. Chem. 2009, 20, 517–524; c) see also Ref. [9].
- [12] Only two examples are known in which thermal decomposition of benzonorcaradienes gives benzocycloheptatriene as a product, however both occurred in low yield; see: a) E. Ciganek, J. Am. Chem. Soc. 1965, 87, 652-653; b) M. Pomerantz, M. Levanon, Tetrahedron Lett. 1991, 32, 995-998. For photochemical-induced rearrangement, see: c) J. S. Swenton, K. A. Burdett, D. M. Madigan, T. Johnson, P. D. Rosso, J. Am. Chem. Soc. 1975, 97, 3428-3435.
- [13] M. Okumura, D. Sarlah, Chimia 2020, 74, 577-577.
- [14] "Simmons–Smith Cyclopropanation Reaction" A. B. Charette, A. Beauchemin, *Organic Reactions, Vol. 58* (Ed.: L. E. Overman), Wiley, Hoboken, **2001**, pp. 1–415.
- [15] H. Lebel, J.-F. Marcoux, C. Molinaro, A. B. Charette, *Chem. Rev.* 2003, 103, 977–1050.
- [16] For seminal reports using diazomethane/Pd(OAc)<sub>2</sub> for cyclopropanations, see: a) J. Korwitz, H. Vorbrüggen, *Synthesis* 1975, 636–637; b) U. M. Dzhemilev, V. A. Dokichev, S. Z. Sultanov, S. L. Khursan, O. M. Nefedov, V. Y. Tomilov, A. B. Kostitsyn, *Bull. Russ. Acad. Sci.* 1992, 41, 1846–1852; c) Y. V. Tomilov, V. A. Dokichev, U. M. Dzhemilev, O. M. Nefedov, *Russ. Chem. Rev.* 1993, 62, 799–833; d) I.E. Markó, T. Kumamato, T. Giard, *Adv. Synth. Catal.* 2002, 344, 1063–1067.
- [17] Z. Siddiqi, W. C. Wertjes, D. Sarlah, J. Am. Chem. Soc. 2020, 142, 10125–10131.

[18] M. Heyman, V. T. Bandurco, J. P. Snyder, J. Chem. Soc. D 1971, 297–298.

Angewandte

Chemie

- [19] Deposition Numbers 2129869 (for 10 a) and 2129868 (for 23) contains the supplementary crystallographic data for this paper. These data are provided free of charge by the joint Cambridge Crystallographic Data Centre and Fachinformationszentrum Karlsruhe Access Structures service.
- [20] For examples, see: a) M. G. Hicks, G. Jones, H. Sheikh, J. Chem. Soc. Perkin Trans. 1 1984, 2297–2304; b) G. Jones, R. K. Jones, M. J. Robinson, J. Chem. Soc. Perkin Trans. 1 1973, 968–972.
- [21] J. Jurczyk, J. Woo, S. F. Kim, B. D. Dherange, R. Sarpong, M. D. Levin, *Nat. Synth.* **2022**, *1*, 352–364.
- [22] In contrast, isoquinolines and quinoxalines did not undergo Pd-catalyzed cyclopropanation.
- [23] M. Güney, A. Coşkun, F. Topal, A. Daştan, İ. Gülçin, C. T. Supuran, *Bioorg. Med. Chem.* 2014, 22, 3537–3543.
- [24] D. M. Vyas, Y. Chiang, T. W. Doyle, *Tetrahedron Lett.* 1984, 25, 487–490.
- [25] V. VanRheenen, R. C. Kelly, D. Y. Cha, *Tetrahedron Lett.* 1976, 17, 1973–1976.
- [26] For hydroxy group-assisted desilylation, see: H. Urabe, I. Kuwajima, *Tetrahedron Lett.* 1983, 24, 4241–4244.
- [27] For base-induced desilylation, see: a) C. G. M. Janssen, E. F. Godefroi, J. Org. Chem. 1984, 49, 3600–3603; b) J. H. Smitrovich, K. A. Woerpel, J. Org. Chem. 1996, 61, 6044–6046.
- [28] Though TBHP was used for desilylation, no oxidation products were observed during the formation of **18** and **21**.

Manuscript received: May 31, 2022

Accepted manuscript online: July 8, 2022

Version of record online: July 26, 2022