Systematic Review

# Does locally relevant, real-time infection epidemiological data improve clinician management and antimicrobial prescribing in primary care? A systematic review

# Isabel Lane<sup>a,\*</sup>, Ashley Bryce<sup>a</sup>, Suzanne M Ingle<sup>b</sup> and Alastair D Hay<sup>a,b</sup>

<sup>a</sup>National Institute for Health Research School for Primary Care Research, Centre for Academic Primary Care, University of Bristol, Bristol, UK and <sup>b</sup>The National Institute for Health Research Health Protection Research Unit in Evaluation of Interventions at University of Bristol, Bristol, UK

\*Corresponding to Isabel Lane, Centre for Academic Primary Care, School of Social and Community Medicine, University of Bristol, Office G.06d, Canynge Hall, 39 Whatley Road, Bristol BS8 2PS, UK; E-mail: il7266@bristol.ac.uk

# Abstract

**Purpose.** Antimicrobial resistance is a significant threat to public health. Diagnostic uncertainty is a key driver of antimicrobial prescribing. We sought to determine whether locally relevant, real-time syndromic or microbiological infection epidemiology can improve prescribing by reducing diagnostic uncertainty.

**Methods.** Eligible studies investigated effects on primary care prescribing for common infections in Organisation For Economic Co-Operation And Development countries. We searched Medline, Embase, Cumulative index to nursing and allied health literature, Web of Science, grey literature sources, thesis databases and trial registries.

**Results.** We identified 9548 reports, of which 17 were eligible, reporting 12 studies, of which 3 reported relevant outcomes. The first (observational) showed antibacterial prescribing for upper respiratory infections reduced from 26.4% to 8.6% (P = 0.01). The second (observational) showed antibacterial prescribing reduced during influenza pandemic compared with seasonal influenza periods [odds ratio (OR) 0.72 (95% CI, 0.68 to 0.77), P < 0.001], while antiviral prescribing increased [OR 6.43 (95% CI, 5.02 to 8.25), P < 0.001]. The likelihood of prescribing also decreased as the number of infection cases a physician saw increased in the previous week [OR 0.57 (95% CI, 0.51 to 0.63), P < 0.001 for  $\ge 12$  versus  $\le 1$  patient). The third (randomized-controlled trial) showed an absolute reduction in antibacterial prescribing of 5.1% during a period of moderate influenza activity (P < 0.05). We did not find measures of diagnostic certainty, harms or costs.

**Conclusion**. There is promising evidence that epidemiological syndromic and microbiological data can reduce primary care antimicrobial prescribing. Future research should use randomized designs of behaviourally informed interventions, investigate costs and harms, and establish mechanisms of behaviour change.

PROSPERO registration. CRD42016038871.

Key words: Antibacterial agents, general practice, infection, population surveillance, primary health care, public health surveillance.

This is an Open Access article distributed under the terms of the Creative Commons Attribution Non-Commercial License (http://creativecommons.org/licenses/by-nc/4.0/), which permits non-commercial re-use, distribution, and reproduction in any medium, provided the original work is properly cited. For commercial re-use, please contact journals.permissions@oup.com

<sup>©</sup> The Author(s) 2018. Published by Oxford University Press.

## Introduction

- (i) Antimicrobial resistance is a serious international health threat;
- (ii) Diagnostic uncertainty is a key driver of antimicrobial prescribing for common infections in primary care;
- (iii) Our systematic review found two observational and one experimental study, showing that real-time, locally relevant, syndromic and microbiological epidemiological data can reduce antibacterial prescribing and
- (iv) Future research should use randomized designs of behaviourally informed interventions, investigate costs and harms, and establish mechanisms of behaviour change.

Antimicrobial resistance (AMR) has been described as one of the greatest challenges to modern day public health (1). The over and misuse of antimicrobials are recognized as drivers of AMR, with high levels of poorly targeted antimicrobials are prescribed in the community and 74% of all antibacterial prescribing occurring in general practice (2). The routine use of antibacterials in primary care has been shown to be directly linked to AMR (3,4), and the majority of patients presenting to primary care with an uncomplicated respiratory tract infection in the UK still receive an antibacterial prescription (5).

Clinician uncertainty has been identified as a driver for prescribing antimicrobials in primary care and, therefore, a potential target for interventions looking to affect behaviour change of clinicians (6,7). Furthermore, consideration is required to determine how interventions can address this uncertainty, ensure continued safe management and appropriate prescribing of antimicrobials in situations where they are still required. Horwood *et al.* (8) suggest that additional support is needed for clinicians in their decision-making and interventions that seek to tackle this uncertainty in order to change clinician behaviour are more likely to affect a measurable change.

Improving antibacterial prescribing and reducing AMR are complex problems, requiring complex, multifaceted solutions. This systematic review evaluates one element of what could be a multifaceted approach to reduce clinician uncertainty, improve diagnostic accuracy and reduce antibacterial prescribing. We sought to determine whether locally relevant, real-time syndromic or microbiological infection epidemiology could reduce diagnostic uncertainty and improve antibacterial prescribing. We also sought to describe the theoretical framework of sources contributing to surveillance systems and describe their breadth, purpose, data sources and intended recipients.

## Methods

The review protocol was written following preferred reporting items for systematic reviews and meta-analyses (PRISMA) guidelines (9) and registered with PROSPERO (No.: CRD42016038871).

#### Search strategy

The search strategy (Supplementary Table S1) was designed to identify studies investigating the effect on primary care clinician management of common infections in Organisation for Economic Co-operation and Development (OECD) member countries (10) where the intervention includes dissemination of real-time, population-based data on locally relevant microbes or syndromic presentations.

Databases searched were Medline, Embase, Cumulative index to nursing and allied health literature (CINAHL) and Web of Science from database inception to April 2016. Medical subject headings (MeSH) terms and text word searches were combined to produce a comprehensive search strategy covering the following four key areas: 'common infection', 'primary care', 'population-based surveillance' and 'dissemination of information'. Grey literature sources including WHO website and dissertation and thesis registries, including Ethos and Proquest, were searched. Trial registries were also searched including US trial registry (clinicaltrials.gov), European Union (EU) clinical trial registry, International Standard Registered Clinical/Social Study Number (ISRCTN) register and meta-register of controlled trials and the health research authority (HRA) register. Searches were conducted for records in any language. Full-text papers were subject to citation searches.

# Study selection

Eligible studies were those investigating effects on primary care clinician management of common (respiratory, gastrointestinal, urinary and skin) infections in OECD member countries where the intervention included dissemination of real-time, population-based data on locally relevant microbes or syndromic presentations. Eligibility was assessed based on a hierarchy of factors: first, records were initially assessed for meeting the criteria of a common infection, and surveillance systems for conditions such as human immunodeficiency virus (HIV), tuberculosis and malaria were excluded (see Supplementary Table S2 for examples of excluded conditions); second, they were checked for being conducted in an OECD member country; third, studies were assessed for being conducted in a primary care setting and finally that they disseminated information to primary care clinicians, which was locally relevant (provision of data to clinicians more specific than national-level data) and in real time (provision of data to clinicians at least quarterly or more frequently).

One reviewer (IL) undertook initial title screening. At the next stage, the title and abstract screen was undertaken by one reviewer (IL) with a random 10% sample checked by a second reviewer (AB). A kappa statistic of 0.69 demonstrated substantial agreement between reviewers (11). Full-text records were assessed by two reviewers (IL and AB), and any disagreements resolved by discussion or, if needed, consultation with a third reviewer (ADH).

#### Data extraction and quality assessment

The following data were double extracted by two reviewers using a purpose-designed spreadsheet: author; year of publication; journal, study design; study country; OECD status; study setting; recruitment and details of participants; description of intervention; source and scope of surveillance data; mode and frequency of intervention dissemination; use of comparator group. Primary outcomes of interest to the review were antibacterial prescribing rates, secondary care referral rates and any harms attributable to the intervention. The secondary outcomes were types of antimicrobials or adherence to guidelines, consultation rates, costs and clinician diagnostic certainty.

We used the Cochrane Risk of Bias (ROB) tool 2.0 (12) to assess the quality of studies using a randomized controlled trial methodology, and we used the Risk Of Bias In Non-randomized Studies of Interventions (ROBINS-I) tool to assess study quality for nonrandomized intervention studies (13).

# Data synthesis and analysis

Through familiarization with the literature during the screening process, we planned to better understand and summarize the range of surveillance systems in use to be able to describe existing surveillance systems within the scope of this review. We conducted a narrative synthesis of the eligible studies and planned to conduct a meta-analysis if appropriate.

#### Results

#### Study characteristics

We identified 9548 records through database and additional searches (Fig. 1). Of these, 1693 were duplicates, 4018 were excluded on the basis of the title and 3799 were excluded following second title and abstract screen leaving 38 records to be retrieved in full text from the database and additional searches. A further 10 records were identified from reference lists, and an additional 2 records identified through contacting experts. We obtained these 50 records in full text; of which, 33 did not meet our eligibility criteria. Of these 33 records, 5 were regarding conditions not considered common infections in primary care, 3 were not within OECD countries, 10 were not in a primary care setting, 11 did not disseminate any information and 4 were not locally relevant. Of the 17 records eligible for inclusion, several records report on the same study leaving 12 eligible studies for inclusion (14–25) with the remaining 5 records providing supporting material (26–30).

Of the 12 eligible studies, the principle records for each study included 10 publications in peer-reviewed journals (14–21,23,24) and two conferences proceedings (22,25).

#### Surveillance systems

Figure 2 shows the wide variety of surveillance system purposes (including AMR, surveillance, bioterrorism and food safety, as well as infection surveillance), data sources and intended recipients.

Of the 12 eligible studies, one was a prospective cluster randomized controlled trial (25) and 11 were observational studies of a variety of designs, including cohort studies (14,16,19,22,23), programme descriptions (15,18,20,21,24) and a pilot study (17). Eight of the studies took place in the USA (14–16,18,19,21,23,25), one in Canada (24), one in New Zealand (17), and two in Europe (Spain (20) and Norway (22)).

#### Study participants, interventions and outcomes

The level of detail provided on study participants varied and included general practitioners, primary care providers, family practice residents, urgent care clinics and community clinics. Four studies provided insufficient detail to clearly define participants (Table 1 and Supplementary Table S3) (15,18,20,21).

The interventions were wide-ranging and heterogeneous. Five studies disseminated syndromic data to clinicians (17,18,21,23–25), two disseminated microbiological data (14,19) and five disseminated a mixture of microbiological and syndromic data (15,16,20,22) (Table 1 and Supplementary Table S3). The majority of studies disseminated infection surveillance information via websites, electronic databases and emails. One study disseminated information through biweekly faxes (14), one via a tool embedded in the electronic health record to be available on demand (25) and one study allowed users

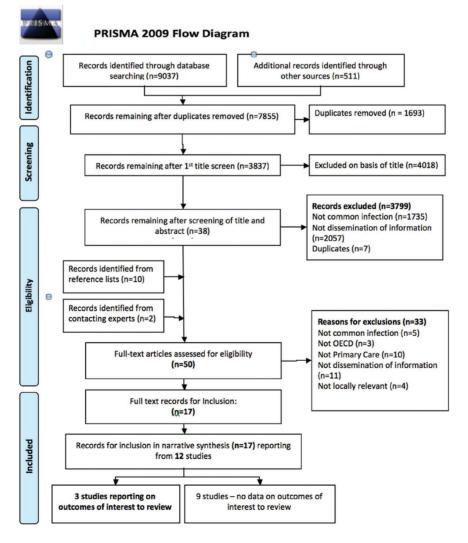
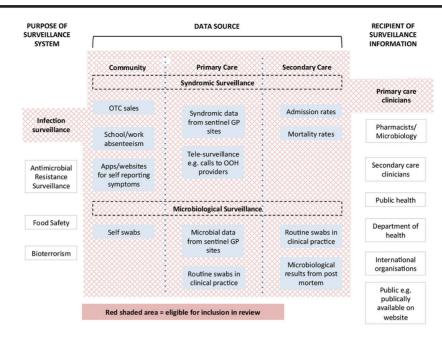



Figure 1. Systematic review flow chart (9). Infection surveillance in primary care. Years covered by review 1946–2016.



OTC = over the counter, OOH = out of hours



to define how they wanted to receive the data from a range of options (18) (Table 1 and Supplementary Table S3). The majority of the studies provided information on a daily or weekly basis (Table 1 and Supplementary Table S3). The studies included in this review presented the use of surveillance information for a range of different types of infections, including respiratory, gastrointestinal and skin infections (Table 1 and Supplementary Table S3). None of the studies described the use of a behavioural change model to design or implement their intervention.

A comparison group was described by three studies (14,23,25), and one additional study defined their planned comparison group (22) (Table 1 and Supplementary Table S3).

Three studies reported on antibacterial prescribing rates (14,23,25) (primary outcome), and two studies reported on antiviral prescribing rates (23,25) (secondary outcome; Table 2). The three studies reporting on outcomes of interest to this review all focussed on respiratory infections (14,23,25). No outcomes were reported on secondary care referral rates, harms, consultation rates, costs or diagnostic certainty (Supplementary Table S4).

#### Antibacterial prescribing rates (Table 2)

The three studies that reported on antibacterial prescribing rates varied in the study design and included a cohort study with a historical control group (14), a retrospective cohort study (23) and a prospective cluster randomized controlled trial (25).

A reduction in antibacterial prescribing was seen following a 3-year educational and surveillance programme delivered by Temte *et al.* (14) to family practice residents with prescribing falling from 26.4% to 8.6% (P = 0.01) for upper respiratory infections. A reduction in antibacterial prescribing was reported by Hebert *et al.* (23) during a pandemic influenza period when compared with seasonal influenza periods: [odds ratio (OR) 0.72 (95% CI, 0.68 to 0.77), P < 0.001]. They also demonstrated that the likelihood of prescribing an antibacterial decreased as the number of febrile respiratory illness (FRI) cases that a physician had seen in the previous week

increased—if 12+ patients were seen in the preceding week compared with 0–1 patients, antibacterial prescribing reduced [OR 0.57 (95% CI, 0.51 to 0.63), P < 0.001] (23). Shah *et al.* (25) reported a reduction in antibacterial prescribing following the introduction of an intervention providing clinicians with a syndromic heat map of influenza activity—they measured an absolute reduction in antibacterial prescribing of 5.1% during a period of moderate influenza activity (P < 0.05).

#### Antiviral prescribing rates (Table 2)

Hebert *et al.* (23) described an increase in antiviral prescribing rates during a pandemic influenza period when compared with seasonal influenza periods: [OR 6.43 (95% CI, 5.02 to 8.25), P < 0.001). They also demonstrated that the likelihood of prescribing an antiviral agent increased as the number of FRI cases that a physician had seen in the previous week increased—if 12+ patients were seen in the preceding week compared with 0–1 patients, antiviral prescribing increased [OR 4.25 (95% CI, 3.42 to 5.28) P < 0.001) (23). Shah *et al.* (25) reported an absolute 1.6% increase in antiviral prescriptions for influenza-like illness (ILI) visits during a high ILI activity (*P*-value not <0.05 but actual numerical value not reported).

#### Data synthesis and quality assessment

Further quantitative synthesis was not possible due to lack of numerical outcomes reported and high levels of heterogeneity between the studies. Due to the challenges of implementing complex interventions in a wide variety of clinical settings, there were numerous methodological challenges leaving studies open to relatively high levels of risk of bias (Tables 3 and 4).

#### Discussion

#### Summary of main findings

This review demonstrates the wide variety of surveillance systems and data sources that could support primary care antimicrobial

Author and year of	Country Design	Design	Participants	Intervention			Comparison
publication			Recipients of intervention	Intervention details	Microbiological (M) or syndromic (S)	Mode and frequency	
Temte (14), 1999	USA	Cohort with historical control	Family practice residents starting in 1992 for 3 years (n = 14)	Educational and surveil- lance program delivered over 3 years. Summary report of compiled results of viral cul- tures and other clinical speci- mens sent to eight different surveillance sites. Information provided a report specific to the site as well as regional, state and national rends	M: Respiratory viral culture results (respiratory).	Biweekly fax	Family practice residents' pre-intervention $(n = 8)$
Hebert (23), 2012	USA	Retrospective cohort	69 physicians in 26 practices. Exposed group— 7789 patient visits during the pandemic period versus 20512 visits during the non-pandemic period	Study to examine the asso- ciation between contextual factors and antimicrobial prescribing for a FRI. Effect of pandemic period—heavy media coverage, public anxiety, regular updates to physicians on management guidelines, epidemiological data and vaccine information	S: FRI	Alerts and information received during a pan- demic period	Seasonal (non-pandemic) period used as control
Shah (25), 2014 (Supporting material (29))	USA	Prospective cluster RCT	27 GP practices (cluster randomized)	Syndromic heat map generated from data collected daily from EHRs to provide GPs with a point of care clinical decision support tool available via the EHR to GPs that generates a syndromic heat map for ILI, pertussis, GAS and paediatric asthma	M and S: III, pertussis, GAS and paediatric asthma	On demand via the electronic health record	27 GP practices (cluster randomized)

546

GAS, Group A Streptococcus; ILI, influenza-like illness; EHR, electronic health records.

	Primary outcomes					Secondary outcomes		
	Antibiotic prescribing rates	tes			SCR H	Antimicrobial types	CR C	Cost DC
Temte (14), 1999	A confidential review of randomly selected prescribing for upper respiratory infection (n = 14) and 1992 $(n = 8)$ . Comparisons w of antibiotic prescribing for UR1 and bron	randomly selected medica piratory infection (URI) an ). Comparisons were made for URI and bronchitis am	A confidential review of randomly selected medical records to estimate the rates of antibiotic prescribing for upper respiratory infection (URI) and bronchitis for each resident in 1996 ( $n = 14$ ) and 1992 ( $n = 8$ ). Comparisons were made between 1992 and 1996 for the mean rates of antibiotic prescribing for URI and bronchitis among the charts reviewed using ANOVA	o of antibiotic nt in 1996 : the mean rates g ANOVA				
		Mean antibiotic pre.	Mean antibiotic prescribing rate (absolute)					
		Intervention group $(n = 14)$	n = 14) Control group ( $n =$	= 8)				
	URI Bronchitis Composite	8.6% 80.2% 28.8%	26.4% 93.1% 52.3%	P = 0.01 NS P = 0.005				
Hebert (23), 2012	Of the 28 301 patient ent prescribed in 12 795 (45. Antibiotics were prescrib period and 39.2% (3054 0.77), $P < 0.0011$ . The lik cases that a physician had	Of the 28 301 patient encounters for FRI with 69 physicians ir prescribed in 12795 (45.2%) cases. Prescribing among physici Antibiotics were prescribed in 47.5% (9741 out of 20 512) of- period and 39.2% (3054 of 7789) during the pandemic period 0.77), $P < 0.0011$ . The likelihood of prescribing an antibiotic d cases that a physician had seen in the previous week increased	Of the 28 301 patient encounters for FRI with 69 physicians in 26 practices, an antibiotic was prescribed in 12.795 (45.2%) cases. Prescribing among physicians varied from 17.9% to 83.7%. Antibiotics were prescribed in 47.5% (9741 out of 20.512) of encounters during the seasonal period and 39.2% (3054 of 7789) during the pandemic period [OR $0.72$ (95% CI, $0.68$ to $0.77$ ), $P < 0.0011$ . The likelihood of prescribing an antibiotic decreased as the number of FRI cases that a physician had seen in the previous week increased	antibiotic was 17.9% to 83.7%. 3 the seasonal CI, 0.68 to umber of FRI		Antivirals prescribed in 5.5% cases in seasonal periods and 12.6% during the pandemic period [OR 6.43 (95% CI, 5.02 to 8.25), $P < 0.0011$ . If physician had seen >12 patients with FRI in the preceding week, the odds of prescrib-		
	FRI cases seen in preced- ing week	OR	95% Confidence interval	interval		ing antivirals were 4.25 (95% CI, 3.42 to 5.28) compared with seeing $0-1$ patients, $P < 0.001$		
	2-3 4-6 7-11 12+	0.93 0.84 0.71 0.57	$\begin{array}{c} 0.86 \ \mbox{to} \ 1.01 \\ 0.77 \ \mbox{to} \ 0.91 \\ 0.64 \ \mbox{to} \ 0.78 \\ 0.51 \ \mbox{to} \ 0.63 \ (P < 0.001) \end{array}$	0.001)				
Shah (25), 2014 (Supporting material (29))		eference range of 0–1 patients. ion arm did not prescribe fewe 1% versus 41.3% <i>P</i> = 0.90). I % reduction in antibiotic press oup experienced absolute 5.1% nic visits: High ILI activity— Medium ILI activity—absolut	Results compared with reference range of 0–1 patients. ILI visits: The intervention arm did not prescribe fewer antibiotics for ILI visits than the control arm overall (41.1% versus 41.3% $P = 0.90$ ). High ILI activity—intervention group experienced absolute 2.0% reduction in antibiotic prescription for ILI visit (NS). Medium ILI activity—intervention group experienced absolute 5.1% reduction in antibiotic prescription for ILI visit ( $P < 0.05$ ).All clinic visits: High ILI activity—absolute 1.0% reduction in antibiotic prescription ( $P < 0.05$ ). Medium ILI activity—absolute 1.7% reduction in antibiotic prescription ( $P < 0.05$ ). Medium ILI activity—absolute 1.7% reduction in antibiotic prescription ( $P < 0.05$ ).	s than the ention group ). Medium ILI prescription for in antibiotic ibiotic prescrip-		Antiviral prescribingHigh ILI activity— intervention group experienced ab- solute 1.6% increase in antivital pre- scription for ILI visit (NS).Medium ILI activity—intervention group experienced absolute 0.33% reduction in antiviral prescription for ILI visit (P < 0.05).GAS specific antibioticsHigh GAS—intervention group absolute 3.3% increase*.Medium GAS— intervention group absolute 8.4% decrease*.Low GAS—intervention group absolute 6.7% decrease*		

decision-making. We found few had been evaluated, but those that had shown promising, albeit methodologically weak, evidence that providing locally relevant, real-time epidemiological information improved antimicrobial prescribing in primary care.

# Strengths and limitations

We conducted a novel, rigorous, comprehensive review for evidence to support one potential solution to an internationally recognized public health problem. The small number of included studies prevented us from assessing the effects of publication bias (no studies were identified reporting an increase in antibacterial prescribing). Although the review set out to consider surveillance of any common infection relevant to primary care, the three studies included that reported on outcomes of interest to this review (14,23,25) focussed primarily on respiratory infections. It is important to recognize this limitation of the review and to take this into account when considering surveillance of non-respiratory infections. Even within respiratory infections, due to the low number of studies eligible for inclusion in the review, there are likely to be differences in application of surveillance data for different types of respiratory infection. For example, for influenza, outcomes from the use of surveillance information as a clinical decision support tool may vary depending on whether the clinician is in a locality experiencing expected seasonal activity of the virus, an epidemic or a pandemic.

#### Results in context with other studies

Most existing surveillance literature focuses on two elements: first, how to optimize accurate, timely data (microbiological, syndromic, absenteeism, over-the-counter sales) completion (31–33) and second, distributing analyzed surveillance data to health departments and public health officials for outbreak detection and health service preparedness. As we have demonstrated, surveillance data are rarely targeted towards primary care clinicians with a view to changing clinical management. Qualitative research suggests that GPs are not

Table 3. Quality assessment for non-randomized intervention studies using ROBINS-I tool (13). Infection surveillance in primary care. Years covered by review 1946–2016

Study	Bias due to confounding?	Bias in selection of participants into the study?	Bias in classification of interventions?	Bias due to deviation from intended interventions?	Bias due to missing data?	Bias in measurement of outcomes?	Bias in selection of the reported results?	Overall bias
Temte (14), 1999	S	S	S	NI	S	S	М	S
Zelicoff (15), 2001	NI	NI	NI	NI	NI	NI	NI	NI
Hammond (16), 2002	С	S	S	S	NI	S	NI	С
Jones (17), 2004	S	S	S	NI	NI	NI	NI	S
Daniel (18), 2005	NI	NI	NI	NI	NI	NI	NI	NI
Gesteland (19), 2007	S	S	S	S	S	S	NI	S
Gonzalez-Moran (20), 2008	NI	NI	NI	NI	NI	NI	NI	NI
Olson (21), 2011 (Supporting material (28,30))	NI	NI	NI	NI	NI	NI	NI	NI
Simonsen (22), 2011 (Supporting material (26,27))	NI	NI	NI	NI	NI	NI	NI	NI
Hebert (23), 2012	S	S	S	NI	М	NI	S	S
Price (24), 2014	S	S	NI	NI	NI	NI	NI	S

Table 4. Quality assessment for randomized intervention studies using Cochrane Risk Of Bias tool 2.0 (12). Infection surveillance in primary care. Years covered by review 1946–2016

Study	Bias arising from the randomization process?	Bias due to deviations from intended interventions?	Bias due to missing outcome data?	Bias in measurement of outcomes?	Bias in selection of the reported results?	Overall bias	
Shah (25), 2014 (Supporting material (29))	SC	HR	SC	LR	HR	HR	
KEY	M S C	Moderate risk of bias. Serious risk of bias. Critical risk of bias.	LR SC HR	Some con	Low risk of bias. Some concern. High risk of bias.		
	NI	No Information.					

even aware of what surveillance data is publically available and do not currently access this type of information in their clinical practice to support their diagnostic reasoning (34).

# Clinical and research implications

Even though only a small number of studies have demonstrated a trend towards reduced antibacterial prescribing with increased access to surveillance data for primary care clinicians, the evidence is not yet sufficiently mature to be used in routine practice, and significant investment would be required to make existing data sources ready for intervention. That said, even small improvements in the primary care use of antibacterials could have significant implications for reducing AMR (3,4) and patient demand for primary care consultations (35). To maximize the potential benefits of this type of intervention, future research needs to, first, establish what information, and using which delivery method, would be most valued by clinicians and to, second, assess effects using adequately powered, randomized studies of interventions underpinned by robust behaviour change methods.

# Conclusions

There is promising evidence that syndromic and microbiological epidemiological data can influence the use of antibacterials in primary care. Future research should use behaviourally informed interventions, tested using prospective randomized designs; and establish the mechanisms of behaviour change.

#### Supplementary material

Supplementary data is available at Family Practice online.

#### Declaration

Funding: This paper presents independent research funded by the National Institute for Health Research School for Primary Care Research (NIHR SPCR). SMI and ADH are supported by the NIHR Health Protection Research Unit in Evaluation of Interventions. The views expressed are those of the authors and not necessarily those of the NHS, the NIHR, the Department of Health or Public Health England.

Conflict of interest: No conflicts of interest.

# References

- WHO. Worldwide country situation analysis: response to antimicrobial resistance. 2015. http://www.who.int/drugresistance/documents/situationanalysis/en/. (accessed May/June 2017).
- ESPAUR. English Surveillance Programme for Antimicrobial Utilisation and Resistance (ESPAUR). Waterloo Road, London: Public Health England, 2016; pp. 1–181.
- Costelloe C, Metcalfe C, Lovering A, Mant D, Hay AD. Effect of antibiotic prescribing in primary care on antimicrobial resistance in individual patients: systematic review and meta-analysis. *BMJ* 2010; 340: c2096.
- Bryce A, Hay AD, Lane IF, *et al.* Global prevalence of antibiotic resistance in paediatric urinary tract infections caused by *Escherichia coli* and association with routine use of antibiotics in primary care: systematic review and meta-analysis. *BMJ* 2016; 352: i939.
- NICE. Respiratory tract infections (self-limiting): prescribing antibiotics. Piccadilly Plaza, Manchester: National Institute for Health and Clinical Excellence, 2008; pp. 1–20.
- Cabral C, Lucas PJ, Ingram J, Hay AD, Horwood J. "It's safer to ..." parent consulting and clinician antibiotic prescribing decisions for children with

respiratory tract infections: an analysis across four qualitative studies. *Soc Sci Med* 2015; 136–137: 156–64.

- Lucas PJ, Cabral C, Hay AD, Horwood J. A systematic review of parent and clinician views and perceptions that influence prescribing decisions in relation to acute childhood infections in primary care. *Scand J Prim Health Care* 2015; 33: 11–20.
- Horwood J, Cabral C, Hay AD, Ingram J. Primary care clinician antibiotic prescribing decisions in consultations for children with RTIs: a qualitative interview study. *Br J Gen Pract* 2016; 66: e207–13.
- Moher D, Shamseer L, Clarke M *et al.*; PRISMA-P Group. Preferred reporting items for systematic review and meta-analysis protocols (PRISMA-P) 2015 statement. *Syst Rev* 2015; 4: 1.
- OECD. Organisation for economic co-operation and development. 2016. http://www.oecd.org/ (accessed on 8 May 2017).
- Viera AJ, Garrett JM. Understanding interobserver agreement: the kappa statistic. *Fam Med* 2005; 37: 360–3.
- Higgins JPT, Stern JAC, Savović J *et al.* A revised tool for assessing risk of bias in randomized trials. In: Chandler J, McKenzie J, Boutron I, Welch V (eds). *Cochrane methods* 2016. 2016, vol. 10(Suppl 1), pp. 1–78. doi:10.1002/14651858.CD201601.
- 13. Sterne JA, Hernán MA, Reeves BC *et al.* ROBINS-I: a tool for assessing risk of bias in non-randomised studies of interventions. *BMJ* 2016; 355: i4919.
- Temte JL, Shult PA, Kirk CJ, Amspaugh J. Effects of viral respiratory disease education and surveillance on antibiotic prescribing. *Fam Med* 1999; 31: 101–6.
- Zelicoff Al, Brillman J, Forslund DW et al. The Rapid Syndrome Validation Project (RSVP). Proc AMIA Symp 2001; 771–5.
- Hammond L, Papadopoulos S, Johnson CF et al. Use of an internet-based community surveillance network to predict seasonal communicable disease morbidity. *Pediatrics* 2002; 109: 414–8.
- Jones NF, Marshall R. Evaluation of an electronic general-practitionerbased syndromic surveillance system—Auckland, New Zealand, 2000– 2001. MMWR Suppl 2004; 53: 173–8.
- Daniel JB, Heisey-Grove D, Gadam P et al. Connecting health departments and providers: syndromic surveillance's last mile. MMWR Suppl 2005; 54: 147–50.
- Gesteland PH, Samore MH, Pavia AT *et al*. Informing the front line about common respiratory viral epidemics. *AMIA Annu Symp Proc* 2007; 2007: 274–8.
- Gonzalez Moran F, Munoz Criago I, Vanaclocha H. Real time information. A necessary tool in epidemiological surveillance. *Gra Sanit* 2008; 22: 162–7.
- 21. Olson DR, Paladini M, Lober WB, Buckeridge DL; ISDS Distribute Working Group. Applying a new model for sharing population health data to National Syndromic Influenza Surveillance: DiSTRIBUTE project proof of concept 2006 to 2009. *PLoS Curr* 2011; 3: RRN1251–13.
- 22. Simonsen GS, Chomutare T, Ilebrekke L *et al*. Real-time local epidemiological data through the internet as a management tool for infections in the community [Abstract P1306]. 21st European Congress of Clinical Microbiology and Infectious Diseases, Milan, Italy, May 7–10, 2011.
- Hebert C, Beaumont J, Schwartz G, Robicsek A. The influence of context on antimicrobial prescribing for febrile respiratory illness: a cohort study. *Ann Intern Med* 2012; 157: 160–9.
- Price D, Chan D, Greaves N. Physician surveillance of influenza: collaboration between primary care and public health. *Can Fam Phys* 2014; 60: e7–15.
- 25. Shah N, Ridgway JP, Konchak C et al. What's going around? A prospective cluster randomized trial to evaluate a novel, real-time, syndromic surveillance tool's effect on clinical decision making amongst primary care providers. Open Forum Infect Dis 2014; 1(Suppl 1): S78.
- Bellika JG, Sue H, Bird L et al. Properties of a federated epidemiology query system. Int J Med Inform 2007; 76: 664–76.
- Bellika JG. Snow Disease Surveillance Systems Study (Snow). Tromso, 2010. https://clinicaltrials.gov/ct2/show/NCT01232686. (accessed May/ June 2017).
- Reeder B, Revere D, Olson DR, Lober WB. Perceived usefulness of a distributed community-based syndromic surveillance system: a pilot qualitative evaluation study. *BMC Res Notes* 2011; 4: 187.

- Robiscek A. How does the clinical tool 'What's going around' affect clinical practice (WGA). 2013. https://clinicaltrials.gov/ct2/show/NCT01979588. (accessed May/June 2017).
- Lober WB, Reeder B, Painter I et al. Technical description of the distribute project: a community-based syndromic surveillance system implementation. Online J Public Health Inform 2014; 5: 224.
- Choi J, Cho Y, Shim E, Woo H. Web-based infectious disease surveillance systems and public health perspectives: a systematic review. *BMC Public Health* 2016; 16: 1238.
- 32. Velasco E, Agheneza T, Denecke K, Kirchner G, Eckmanns T. Social media and internet-based data in global systems for public health surveillance: a systematic review. *Milbank Q* 2014; 92: 7–33.
- Milinovich GJ, Williams GM, Clements AC, Hu W. Internet-based surveillance systems for monitoring emerging infectious diseases. *Lancet Infect Dis* 2014; 14: 160–8.
- 34. Anderson EC, Lane I, Kesten JM *et al*. Real-time paediatric respiratory tract infection (RTI) community surveillance: a qualitative interview study of clinicians? Perspectives on the use, design and potential impact of a planned intervention. *Front Public Health* 2017. doi:10.3389/conf. FPUBH.2017.03.00020.
- 35. Ashworth M, Charlton J, Ballard K, Latinovic R, Gulliford M. Variations in antibiotic prescribing and consultation rates for acute respiratory infection in UK general practices 1995–2000. Br J Gen Pract 2005; 55: 603–8.