www.cambridge.org/epa

Research Article

Cite this article: Clark I, Wallman P, Cornelius V, Taylor D (2021). Factors predicting relapse and treatment discontinuation with paliperidone 3-monthly long-acting injection: A 2-year naturalistic follow-up study. *European Psychiatry*, **64**(1), e68, 1–13 https://doi.org/10.1192/j.eurpsy.2021.2243

Received: 10 August 2021 Revised: 15 October 2021 Accepted: 19 October 2021

Keywords:

discontinuation; paliperidone; psychotic disorders; relapse; three monthly

Author for correspondence: *David Taylor, Email: david.taylor@slam.nhs.uk

© The Author(s), 2021. Published by Cambridge University Press on behalf of the European Psychiatric Association. This is an Open Access article, distributed under the terms of the Creative Commons Attribution licence (http:// creativecommons.org/licenses/by/4.0), which permits unrestricted re-use, distribution and reproduction, provided the original article is properly cited.



EUROPEAN PSYCHIATRIC ASSOCIATION

Factors predicting relapse and treatment discontinuation with paliperidone 3-monthly long-acting injection: A 2-year naturalistic follow-up study

Ivana Clark¹, Phoebe Wallman¹, Victoria Cornelius², and David Taylor^{1,3*}

¹Pharmacy Department, South London and Maudsley NHS Foundation Trust, Denmark Hill, London SE5 8AZ, UK; ²School of Public Health, Imperial College London, Stadium House, 68 Wood Lane, London W12 7RH, UK and ³Institute of Pharmaceutical Science, King's College, 5th Floor, Franklin-Wilkins Building, 150 Stamford Street, London SE1 9NH, UK

Abstract

Background. Paliperidone 3-monthly (PP3M) long-acting injection has proven efficacy and effectiveness in schizophrenia. Little is known of its effectiveness in other diagnoses.

Methods. All patients starting PP3M were followed up for 2 years. Main outcome measures were relapse and discontinuation from PP3M. *Post hoc* we examined outcomes in those switched back to one monthly paliperidone (PP1M) long-acting injection.

Results. Overall, 186 patients were followed-up. At the 2-year end point, 110 patients (59%) were still receiving PP3M, and 129 (70%) were receiving some form of paliperidone long-acting injection. Discontinuation from paliperidone long-acting injections (PPLAIs) was more likely with a nonschizophrenia diagnosis (hazard ratio [HR] for continuation 0.429 [95% confidence intervals (CI) – 0.21, 0.87 p = 0.018)), and prior clozapine use [in PP3M patients; HR for discontinuation 1.87 [95% CI – 1.05, 3.30 p = 0.032]). Relapse occurred in 20 (11%) of those receiving PP3M. Relapse on PP3M and PPLAIs was more likely in nonschizophrenia diagnosis (HR 0.17 for remaining relapse-free [95% CI – 0.06, 0.50; p = 0.001]; HR 0.21 [95% CI – 0.08, 0.58 p = 0.002], respectively), polypharmacy in PP3M patients (HR for relapse 7.91 [95% CI – 3.73, 22.9; p < 0.001]) and PPLAI patients (HR for relapse 6.45 [95% CI – 2.49, 16.5; p < 0.001]), and prior clozapine use in PP3M patients (HR for relapse 6.11 [95% CI – 1.82, 20.5; p = 0.003]) and PPLAI patients (HR for relapse 4.52 (95% CI – 1.51, 13.5; p = 0.007).

Conclusions. Outcomes with PP3M are excellent in practice, even when used outside its formal license. PP3M was relatively more effective in those with an F20 schizophrenia diagnosis and in those never before considered for or prescribed clozapine.

Introduction

Paliperidone long-acting injections (PPLAIs) are effective in maintenance treatment of adults with schizophrenia and licensed for this use in most of the world. There are relatively limited reports of one monthly paliperidone (PP1M) use in schizoaffective disorder [1–3] or bipolar disorder [3–5]. These studies do however support their value in reducing hospital admissions and the number of manic or mixed episodes, and the risk of relapse and hospitalization. To the best of our knowledge, no studies have examined Paliperidone 3-monthly (PP3M) use in conditions outside schizophrenia.

The main aim of this study was to investigate naturalistic outcomes—relapse and discontinuation—resulting from licensed and unlicensed prescribing of PP3M in clinical practice. A secondary aim was to determine factors relating to relapse and discontinuation.

Method

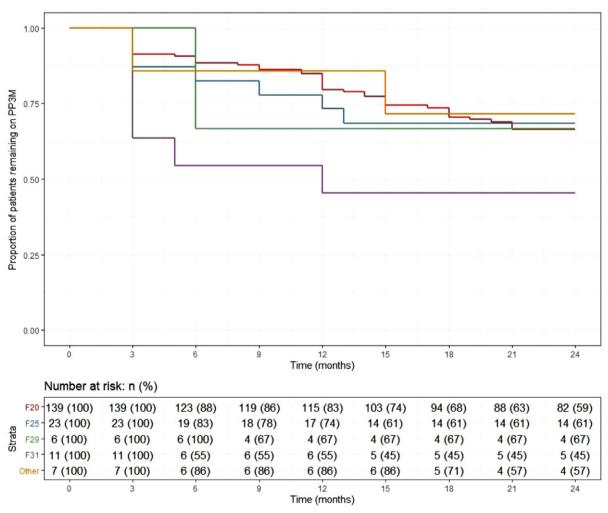
We followed up patients treated at the South London and Maudsley NHS foundation trust—a specialist mental health organization that serves 1.2 million people in south east London. The study was approved by the South London and Maudsley Drugs and Therapeutics Committee in 2016 (approval code SLaM/DTC/2016/3) as a service development not requiring individual patient consent. This was a prospective, noninterventional evaluation which did not alter patient treatment in any way. Patients were prescribed PP3M according to clinical need and did not undergo any additional investigation or monitoring. Patient data were collected using the Trust's bespoke electronic patient record system—ePJS. Patient data were viewed only by pharmacy staff

normally involved in patient care and data were anonymized at source and held on a secure database. No patient can be identified in this report.

Our a priori main outcomes were continuation with, and relapse on, PP3M in all patients prescribed PP3M regardless of indication. Our secondary aim was to find predictors for these outcomes based on a robust statistical model of the results. All patients starting on PP3M with South London and Maudsley were registered (by prescriber initiation form) and followed up for 2 years from the date of initiation. All included patients received at least one dose of PP3M. The prescriber initiation form included the following information: patient's age, primary diagnosis (ICD-10), confirmation patient was neither pregnant nor breastfeeding, renal function, and PP1M maintenance doses. Each form was screened by a pharmacist for completeness and kept secure at the pharmacy. Information provided from initiation forms was checked against information stored on the patient electronic record system. Information collected and confirmed included: care setting on initiation, having ever been prescribed or considered for clozapine (a proxy measure for treatment responsiveness/ resistance), any additional antipsychotic prescribed over followup (excluding PRN) and their PP1M initiation date and dose. Electronic patient medical records were accessed to gain information on outcome (continuation and relapse), reasons for discontinuation and medication prescribed after discontinuation. Additionally, information was collected on the average number of injections per year, time between injections and dose strengths. Adverse effects were reported anonymously to Medicines and Healthcare products Regulatory Agency and Janssen-Cilag Ltd. (Buckinghamshire, UK).

Discontinuation was defined as not receiving PP3M for 4 months (the 3-month dose interval + 1 month). The index date was taken as time of first prescription for PP3M and the date of discontinuation was counted as their last injection plus 3 months. Discontinuation from PP3M owing to prescriber decision relating to a worsening of condition was not, for the purposes of this study, defined as a relapse unless it resulted in a step-up in clinical care. Time to discontinuation was calculated from index to discontinuation or to attrition.

Relapse was defined as a step-up in clinical care and included referral to home-treatment team, attendance in Accident and Emergency (ER) services for reasons of psychiatric deterioration resulting in psychiatric admission, or direct admission to a psychiatric hospital. Time to relapse on PP was taken as time from index



Strata - F20 - F25 - F29 - F31 - Other

Figure 1. Kaplan-Meier plot showing the proportion of patients prescribed paliperidone 3-monthly (PP3M) since initiation in diagnosis groups.

to the step-up in care. Discontinuation was treated as a censoring variable in continuous analysis of relapse.

Post hoc secondary outcomes were continuation and relapse on all PPLAI formulations (PP3M alone or PP3M followed immediately by PP1M) prescribed over the 2-year follow-up period. Discontinuation from PP1M (post PP3M) was dated as the last injection plus 1 month.

Statistical analysis

1.00

Baseline characteristics were summarized using measures of central tendency and variability. The association between diagnosis and time to relapse and time to discontinuation on PP3M and then PPLAI was examined with use of Cox proportional hazard models.

All regression models were adjusted for age, inpatient (Y/N), sex, polypharmacy, ethnicity, and dose, prior use of clozapine. Model assumptions were examined using Scholfeld's residuals and plots for each variable in the model and overall. Adjusted cumulative hazard plots by F20 diagnosis were constructed at the mean of model covariates plots. Statistical analysis was conducted

in Stata version 15.0 (StataCorp LLC, College Station, TX) and R version 4.0.2. (R Foundation for Statistical Computing, Vienna, Austria).

Results

In total, 186 patients were initiated on PP3M between 2016 and January 2019.

Continuation

Strata - F20 - F25 - F29 - F31 - Other

At the end of the 2-year follow-up, 110 patients (59%) had continuously received PP3M for the whole study period. Of those who discontinued, nearly half (n = 29) changed their medication to PP1M (10 later discontinued). The continuation rate for all PPLAI use from the PP3M initiation date was 70% (129/186). Figures 1 and 2 show these continuation rates within diagnosis groups. The most frequent reasons recorded for discontinuation were patient refusal (n = 18), perceived inefficacy (n = 15), and adverse effects (n = 11) (Table 1). Adverse effects cited as the reason for discontinuing were: hyperprolactinemia (n = 4), weight gain (n = 4), erectile

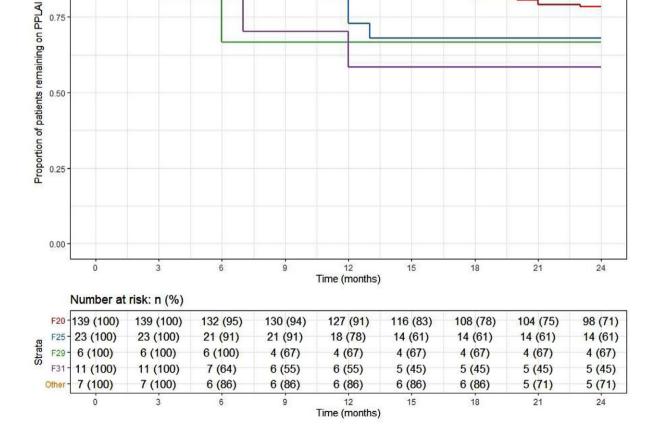


Figure 2. Kaplan-Meier plot showing the proportion of patients prescribed paliperidone long-acting injection (PPLAI) since initiation in diagnosis groups.

dysfunction (n = 2), restlessness (n = 1), blurred vision (n = 1), anorgasmia (n = 1), extrapyramidal side effects (n = 1), gynaecomastia (n = 1), anhedonia (n = 1), lumps at injection sites (n = 1), and deranged liver function test (n = 1). Discontinuation statistics are displayed in Table 1. The baseline characteristics for each outcome group are shown in Table 2 and PP3M and PPLAI characteristics in Table 3.

Relapse

Overall, 166 patients (89%) who began treatment on PP3M remained relapse-free over the 2-year follow-up. The relapse-free rate was 88% (164/186) patients in the cohort on PPLAI. Figures 3

Table 1. Discontinuation from PP3M.

n = 186 Outcome 2 years after initiating PP3M [n (%)] Continuation 110 (59.1) Discontinuation 62 (33.3) Attrition 14 (7.5) Attrition 14 (7.5) Reasons for discontinuation [n (%)] n = 62 (29.0) Patient refusal 18 (29.0) Perceived inefficacy 15 (24.2) Adverse effects 11 (17.7) Patient request 6 (9.7) Need more flexible dose adjustment 4 (6.5) Independent health condition 3 (4.8) Discharged from mental health services 3 (4.8) Next medication (3 months after last depot) [n (%)] (33.9) Risperidone (oral) 2 (3.2) Aripiprazole (LAI) 2 (3.2) Aripiprazole (oral) 1 (1.6) Haloperidol (LAI) 1 (1.6) Haloperidol (LAI) 1 (1.6) Haloperidol (IAI) 1 (1.6) Haloperidol (ICAI) 1 (1.6) Haloperido	Clinical outcome after 2 years (PP3M)		
Continuation 110 (59.1) Discontinuation 62 (33.3) Attrition 14 (7.5) $n = 62$ Reasons for discontinuation [n (%)] $n = 62$ Patient refusal 18 (29.0) Perceived inefficacy 15 (24.2) Adverse effects 11 (17.7) Patient request 6 (9.7) Need more flexible dose adjustment 4 (6.5) Independent health condition 3 (4.8) Discharged from mental health services 3 (4.8) Age concern (>65 years old) 2 (3.2) Next medication (3 months after last depot) [n (%)] 99 (46.8) No medication 21 (3.3) (3.2) Aripiprazole (IAI) 2 (3.2) (3.2) Aripiprazole (oral) 1 (1.6) (1.6) Flupenthixol (LAI) 1 (1.6) (1.6) Haloperidol (oral) 1 (1.6) (1.6) Haloperidol (oral) 1 (1.6)		n = 186	
Discontinuation 62 (33.3) Attrition 14 (7.5) $n = 62$ Reasons for discontinuation [n (%)] $n = 62$ Patient refusal 18 (29.0) Perceived inefficacy 15 (24.2) Adverse effects 11 (17.7) Patient request 6 (9.7) Need more flexible dose adjustment 4 (6.5) Independent health condition 3 (4.8) Discharged from mental health services 3 (4.8) Age concern (>65 years old) 2 (3.2) Next medication (3 months after last depot) [n (%)] (46.8) No medication 21 (33.9) (3.2) Risperidone (oral) 5 (8.1) (8.1) Aripiprazole (LAI) 2 (3.2) (46.8) Flupenthixol (LAI) 1 (1.6) (1.6) Haloperidol (oral) 1 (1.6) (1.6) Haloperidol (IAI) 1 (1.6) (1.6) Haloperidol (oral)	Outcome 2 years after initiating PP3M [n (%)]		
Attrition 14 (7.5) $n = 62$ $n = 62$ Reasons for discontinuation $[n (\%)]$ $Patient refusal$ 18 (29.0) Perceived inefficacy 15 (24.2) Adverse effects 11 (17.7) Patient request 6 (9.7) Need more flexible dose adjustment 4 (6.5) Independent health condition 3 (4.8) Discharged from mental health services 3 (4.8) Age concern (>65 years old) 2 (3.2) Next medication (3 months after last depot) $[n (\%)]$ V PP1M 29 (46.8) No medication 21 (33.9) Risperidone (oral) 5 (8.1) Aripiprazole (IAI) 1 (1.6) Flupenthixol (LAI) 1 (1.6) Haloperidol (LAI) 1 (1.6) Haloperidol (oral)	Continuation	110	(59.1)
n = 62 Reasons for discontinuation [n (%)] Patient refusal 18 (29.0) Perceived inefficacy 15 (24.2) Adverse effects 11 (17.7) Patient request 6 (9.7) Need more flexible dose adjustment 4 (6.5) Independent health condition 3 (4.8) Discharged from mental health services 3 (4.8) Age concern (>65 years old) 2 (3.2) Next medication (3 months after last depot) [n (%)] PP1M 29 (46.8) No medication 21 (3.3.9) (3.2) Risperidone (oral) 5 (8.1) Aripiprazole (LAI) 2 (3.2) Aripiprazole (oral) 1 (1.6) Haloperidol (LAI) 1 (1.6) Haloperidol (LAI) 1 (1.6) Haloperidol (oral) 1 (1.6) Reasons for attrition [n (%)] 1 (1.6) Lost to follow-up [®] 8 (57.1)	Discontinuation	62	(33.3)
Reasons for discontinuation [n (%)] Patient refusal 18 (29.0) Perceived inefficacy 15 (24.2) Adverse effects 11 (17.7) Patient request 6 (9.7) Need more flexible dose adjustment 4 (6.5) Independent health condition 3 (4.8) Discharged from mental health services 3 (4.8) Age concern (>65 years old) 2 (3.2) Next medication (3 months after last depot) [n (%)] PP1M 29 (46.8) No medication 21 (33.9) Risperidone (oral) 5 (8.1) Aripiprazole (LAI) 2 (3.2) Aripiprazole (oral) 1 (1.6) Flupenthixol (LAI) 1 (1.6) Haloperidol (LAI) 1 (1.6) Haloperidol (oral) 1 (1.6) Haloperidol (oral) 1 (1.6) Lost to follow-up ^a 8 (57.1)	Attrition	14	(7.5)
Patient refusal 18 (29.0) Perceived inefficacy 15 (24.2) Adverse effects 11 (17.7) Patient request 6 (9.7) Need more flexible dose adjustment 4 (6.5) Independent health condition 3 (4.8) Discharged from mental health services 3 (4.8) Age concern (>65 years old) 2 (3.2) Next medication (3 months after last depot) [n (%)] PP1M 29 (46.8) No medication 21 (33.9) Risperidone (oral) 5 (8.1) Aripiprazole (LAI) 2 (3.2) Aripiprazole (oral) 1 (1.6) Flupenthixol (LAI) 1 (1.6) Haloperidol (oral) 1 (1.6) Haloperidol (oral) 1 (1.6) Lost to follow-up ^a 8 (57.1)		<i>n</i> = 62	
Perceived inefficacy 15 (24.2) Adverse effects 11 (17.7) Patient request 6 (9.7) Need more flexible dose adjustment 4 (6.5) Independent health condition 3 (4.8) Discharged from mental health services 3 (4.8) Age concern (>65 years old) 2 (3.2) Next medication (3 months after last depot) [n (%)] PP1M 29 (46.8) No medication 21 (33.9) Risperidone (oral) 5 (8.1) Aripiprazole (LAI) 2 (3.2) Aripiprazole (oral) 1 (1.6) Flupenthixol (LAI) 1 (1.6) Haloperidol (oral) 1 (1.6) Haloperidol (oral) 1 (1.6) Haloperidol (oral) 1 (1.6) Lost to follow-up ^a 8 (57.1)	Reasons for discontinuation $[n \ (\%)]$		
Adverse effects 11 (17.7) Patient request 6 (9.7) Need more flexible dose adjustment 4 (6.5) Independent health condition 3 (4.8) Discharged from mental health services 3 (4.8) Age concern (>65 years old) 2 (3.2) Next medication (3 months after last depot) [n (%)] PP1M 29 (46.8) No medication 21 (33.9) Risperidone (oral) 5 (8.1) Aripiprazole (LAI) 2 (3.2) Aripiprazole (oral) 1 (1.6) Flupenthixol (LAI) 1 (1.6) Haloperidol (oral) 1 (1.6) Haloperidol (oral) 1 (1.6) Lost to follow-up ^a 8 (57.1)	Patient refusal	18	(29.0)
Patient request 6 (9.7) Need more flexible dose adjustment 4 (6.5) Independent health condition 3 (4.8) Discharged from mental health services 3 (4.8) Age concern (>65 years old) 2 (3.2) Next medication (3 months after last depot) $[n (\%)]$ $PP1M$ 29 (46.8) No medication 21 (33.9) (3.2) Risperidone (oral) 5 (8.1) Aripiprazole (LAI) 2 (3.2) Aripiprazole (oral) 1 (1.6) Flupenthixol (LAI) 1 (1.6) Haloperidol (LAI) 1 (1.6) Haloperidol (oral) 1 (1.6) Lapperidol (oral) 1 (1.6) Haloperidol (LAI) 1 (1.6) Haloperidol (oral) 1 (1.6) Haloperidol (oral) 1 (1.6) Lost to follow-up ³ 8 (57.1)	Perceived inefficacy	15	(24.2)
Need more flexible dose adjustment4(6.5)Independent health condition3(4.8)Discharged from mental health services3(4.8)Age concern (>65 years old)2(3.2)Next medication (3 months after last depot) $[n$ (%)] 2 (3.2)PP1M29(46.8)No medication21(33.9)Risperidone (oral)5(8.1)Aripiprazole (LAI)2(3.2)Aripiprazole (oral)1(1.6)Clozapine (oral)1(1.6)Flupenthixol (LAI)1(1.6)Haloperidol (oral)1(1.6)Haloperidol (oral)1(1.6)Lost to follow-up ^a 8(57.1)	Adverse effects	11	(17.7)
Independent health condition 3 (4.8) Discharged from mental health services 3 (4.8) Age concern (>65 years old) 2 (3.2) Next medication (3 months after last depot) [n (%)] PP1M 29 (46.8) No medication 21 (33.9) Risperidone (oral) 5 (8.1) Aripiprazole (LAI) 2 (3.2) Aripiprazole (oral) 1 (1.6) Clozapine (oral) 1 (1.6) Flupenthixol (LAI) 1 (1.6) Haloperidol (LAI) 1 (1.6) Haloperidol (cral) 1 (1.6) Lost to follow-up ^a 8 (57.1)	Patient request	6	(9.7)
Discharged from mental health services 3 (4.8) Age concern (>65 years old) 2 (3.2) Next medication (3 months after last depot) $[n (\%)]$ PP1M 29 (46.8) No medication 21 (33.9) Risperidone (oral) 5 (8.1) Aripiprazole (LAI) 2 (3.2) Aripiprazole (oral) 1 (1.6) Clozapine (oral) 1 (1.6) Flupenthixol (LAI) 1 (1.6) Haloperidol (oral) 1 (1.6) Haloperidol (oral) 1 (1.6) Lost to follow-up ^a 8 (57.1)	Need more flexible dose adjustment	4	(6.5)
Age concern (>65 years old) 2 (3.2) Next medication (3 months after last depot) [n (%)] PP1M 29 (46.8) No medication 21 (33.9) (33.9) Risperidone (oral) 5 (8.1) Aripiprazole (LAI) 2 (3.2) Aripiprazole (oral) 1 (1.6) Clozapine (oral) 1 (1.6) Flupenthixol (LAI) 1 (1.6) Haloperidol (LAI) 1 (1.6) Haloperidol (oral) 1 (1.6) Lost to follow-up ^a 8 (57.1)	Independent health condition	3	(4.8)
Next medication (3 months after last depot) [n (%)] PP1M 29 (46.8) No medication 21 (33.9) Risperidone (oral) 5 (8.1) Aripiprazole (LAI) 2 (3.2) Aripiprazole (oral) 1 (1.6) Clozapine (oral) 1 (1.6) Flupenthixol (LAI) 1 (1.6) Haloperidol (LAI) 1 (1.6) Haloperidol (oral) 1 (1.6) Lost to follow-up ^a 8 (57.1)	Discharged from mental health services	3	(4.8)
PP1M 29 (46.8) No medication 21 (33.9) Risperidone (oral) 5 (8.1) Aripiprazole (LAI) 2 (3.2) Aripiprazole (oral) 1 (1.6) Clozapine (oral) 1 (1.6) Flupenthixol (LAI) 1 (1.6) Haloperidol (LAI) 1 (1.6) Haloperidol (oral) 1 (1.6) Mathematical (IAI) 1 (1.6) Haloperidol (oral) 1 (1.6) Lost to follow-up ^a 8 (57.1)	Age concern (>65 years old)	2	(3.2)
No medication 21 (33.9) Risperidone (oral) 5 (8.1) Aripiprazole (LAI) 2 (3.2) Aripiprazole (oral) 1 (1.6) Clozapine (oral) 1 (1.6) Flupenthixol (LAI) 1 (1.6) Haloperidol (LAI) 1 (1.6) Haloperidol (cral) 1 (1.6) Haloperidol (oral) 1 (1.6) Lost to follow-up ³ 8 (57.1)	Next medication (3 months after last depot) [n (%)]	
Risperidone (oral) 5 (8.1) Aripiprazole (LAI) 2 (3.2) Aripiprazole (oral) 1 (1.6) Clozapine (oral) 1 (1.6) Flupenthixol (LAI) 1 (1.6) Haloperidol (LAI) 1 (1.6) Haloperidol (oral) 1 (1.6) Mathematical (oral) 1 (1.6) Haloperidol (oral) 1 (1.6) Lost to follow-up ^a 8 (57.1)	PP1M	29	(46.8)
Aripiprazole (LAI) 2 (3.2) Aripiprazole (oral) 1 (1.6) Clozapine (oral) 1 (1.6) Flupenthixol (LAI) 1 (1.6) Haloperidol (LAI) 1 (1.6) Haloperidol (oral) 1 (1.6) Mathematical (LAI) 1 (1.6) Haloperidol (oral) 1 (1.6) Mathematical (oral) 8 (57.1)	No medication	21	(33.9)
Aripiprazole (oral) 1 (1.6) Clozapine (oral) 1 (1.6) Flupenthixol (LAI) 1 (1.6) Haloperidol (LAI) 1 (1.6) Haloperidol (oral) 1 (1.6) Mathematical (ILAI) 1 (1.6) Haloperidol (oral) 1 (1.6) Mathematical (ILAI) 1 (1.6) Mathematical (ILAI) 1 (1.6) Haloperidol (oral) 1 (1.6) Lost to follow-up ^a 8 (57.1)	Risperidone (oral)	5	(8.1)
Clozapine (oral) 1 (1.6) Flupenthixol (LAI) 1 (1.6) Haloperidol (LAI) 1 (1.6) Haloperidol (oral) 1 (1.6) Macon and the second or attrition in (%)] 1 (1.6) Lost to follow-up ³ 8 (57.1)	Aripiprazole (LAI)	2	(3.2)
Flupenthixol (LAI) 1 (1.6) Haloperidol (LAI) 1 (1.6) Haloperidol (oral) 1 (1.6) $n = 14$ n = 14 Reasons for attrition [n (%)] 5 Lost to follow-up ^a 8 (57.1)	Aripiprazole (oral)	1	(1.6)
Haloperidol (LAI) 1 (1.6) Haloperidol (oral) 1 (1.6) $n = 14$ $n = 14$ $n = 14$ Reasons for attrition [n (%)] (57.1)	Clozapine (oral)	1	(1.6)
Haloperidol (oral) 1 (1.6) n = 14 n = 14 Reasons for attrition [n (%)] (57.1)	Flupenthixol (LAI)	1	(1.6)
n = 14 Reasons for attrition [n (%)] Lost to follow-up ^a 8 (57.1)	Haloperidol (LAI)	1	(1.6)
Reasons for attrition [n (%)] Lost to follow-up ^a 8 (57.1)	Haloperidol (oral)	1	(1.6)
Lost to follow-up ^a 8 (57.1)		n = 14	
	Reasons for attrition [n (%)]		
h.	Lost to follow-up ^a	8	(57.1)
Died ^b 6 (42.9)	$Died^{\mathrm{b}}$	6	(42.9)

Abbreviations: LAI, long-acting injection; PP3M, Paliperidone 3-monthly.

^aLost to follow up: left country (n = 4), missing person (n = 2), changed trust (n = 1), and disengagement (n = 1).

^bDeaths classified using ePJS and not at a systems level: unknown (n = 2), heroin overdose (n = 1), natural causes (n = 1), nonadherence to diabetes medication (n = 1), and sepsis (n = 1).

and 4 show these relapse rates within diagnosis groups. Tables 4 and 5 show the baseline and PP characteristics for those who relapsed and those who did not.

Regression analysis

The regression analysis for outcomes is displayed in Table 6. The hazard ratio for relapse while on PP3M and PPLAI was 0.17 and 0.21, respectively for those with an F20 diagnosis compared with those with another diagnosis. Prior clozapine use was associated with a markedly increased risk of relapse 6.11-fold (on PP3M and 4.52 on PPLAI) as was polypharmacy, which increased risk 7.91-fold (on PP3M and 6.45 on PPLAI). For every additional year of patient age the risk of relapse on PPLAI increased by 4%.

Older age was also associated with discontinuation, 3% increased risk per year on PP3M and 5% on PPLAI. Being male and prior clozapine use were associated with discontinuation from PP3M and a non-F20 diagnosis when on PPLAI.

Predictive cumulative and adjusted hazards for the outcome events for those with and an F20 diagnosis and those with another diagnosis are shown in Figures 5–8.

Discussion

Overall, 70% of patients started on PP3M were still on PPLAI in some form 2 years later, and most were still on PP3M. Relapse over the 2 years after starting PP3M was 11% with PP3M and 12% with any paliperidone formulation. These very positive results were largely driven by the licensed use of PP3M in people with a diagnosis of schizophrenia (F20). We found that patients with an F20 diagnosis had an 83% reduced risk of relapse on PP3M compared with non-F20 patients. An F20 diagnosis was also associated with a lower likelihood of PPLAI discontinuation. In addition to this, prior clozapine use and concurrent polypharmacy were associated with a substantially greater risk of relapse while on PPLAIs. Increased age was also linked to a somewhat higher rate of discontinuation from PPLAIs.

Discontinuation

The association between age and discontinuation was statistically significant, but the effect was small and probably clinically insignificant. The strong link between polypharmacy and discontinuation is difficult to explain given the observational nature of this study. Polypharmacy regimes are more poorly tolerated than monotherapy and are associated with higher adverse effect burden [6]. Polypharmacy is also often an indication of more difficult-totreat illness, although in our study nearly half of patients on polypharmacy were co-prescribed aripiprazole. Locally, it is our practice to use aripiprazole to treat or prevent hyperprolactinaemia rather than because of poor response. The association between prior clozapine therapy (our proxy for treatment resistance) and increased risk of discontinuation might have reflected a relatively poor response to paliperidone and subsequent discontinuation. Clozapine is, in our trust, only used as a treatment for refractory schizophrenia so prior use is assumed to indicate poor response to non-clozapine antipsychotics.

The association between non-F20 diagnoses (in this study, mainly schizoaffective and bipolar disorders) with higher discontinuation rates is on one level not surprising as in the UK/EU PPLAIs are indicated for the treatment only of schizophrenia Table 2. Baseline characteristics for continuation outcomes on PP3M and PPLAI.

Total		PP3M	continuers	РРЗМ	PP3M discontinuers ^a $n = 76$			rs	PPLAI discontinuers ^a		
Characteristic	<i>n</i> = 186	<i>n</i> = 110							n = 57		
Age on initiation of PF	P3M (years)										
Mean, SD	45, 13.2	46	46, 11.7		44, 15.1		47, 12.3		42, 14	.4	
Min, max	20, 77	2	2, 74		20, 77		22, 77		20, 74	ł	
Prior duration of PP1	M (months)										
Mean, SD	34, 24.5	35	i, 25.1		34, 23.7		37, 24.9		28, 22	.5	
Min, max	3, 89	3	3, 89		3, 81		3, 89		3, 81		
	п	(%)	n	(%)	п	(%)	n (%)	п	(%)	
Within licensed age ra	inge										
No	15	(8.1)	8	(7.3)	7	(9.2)	11	(8.5)	4	(7.0	
Yes	171	(91.9)	102	(92.7)	69	(90.8)	118	(91.5)	53	(93.0	
Female	62	(33.3)	32	(29.1)	30	(39.5)	43	(33.3)	19	(33.3	
Male	124	(66.7)	78	(70.9)	46	(60.5)	86	(66.7)	38	(66.	
Asian/Asian British ^b	11	(5.9)	8	(7.3)	3	(3.9)	8	(6.2)	3	(5.3	
Black/Black British	107	(57.5)	64	(58.2)	43	(56.6)	75	(58.1)	32	(56.	
Mixed background	9	(4.8)	4	(3.6)	5	(6.6)	4	(3.1)	5	(8.8	
Other	14	(7.5)	7	(6.4)	7	(9.2)	8	(6.2)	6	(10.	
White	45	(24.2)	27	(24.5)	18	(23.7)	34	(26.4)	11	(19.3	
Diagnosis											
F10	1	(0.5)	0	(0.0)	1	(1.3)	1	(0.8)	0	(0.0	
F11	1	(0.5)	0	(0.0)	1	(1.3)	0	(0.0)	1	(1.8	
F20	139	(74.7)	83	(75.5)	56	(73.7)	99	(76.7)	40	(70.2	
F22	3	(1.6)	3	(2.7)	0	(0.0)	3	(2.3)	0	(0.0	
F23	1	(0.5)	0	(0.0)	1	(1.3)	0	(0.0)	1	(1.8	
F25	23	(12.4)	14	(12.7)	9	(11.8)	14	(10.9)	9	(15.8	
F29	6	(3.2)	4	(3.6)	2	(2.6)	4	(3.1)	2	(3.5	
F31	11	(5.9)	5	(4.5)	6	(7.9)	7	(5.4)	4	(7.0	
F32	1	(0.5)	1	(0.9)	0	(0.0)	1	(0.8)	0	(0.0	
Care setting on initiat	ion of PPLAI										
Inpatient	104	(55.9)	57	(51.8)	47	(61.8)	67	(51.9)	37	(64.9	
Outpatient	82	(44.1)	53	(48.2)	29	(38.2)	62	(48.1)	20	(35.)	
Considered treatment	-resistant										
No	135	(72.6)	86	(78.2)	49	(64.5)	95	(73.6)	40	(70.2	
Yes	51	(27.4)	24	(21.8)	27	(35.5)	34	(26.4)	17	(29.8	
Prior PP1M dose											
150 mg	70	(37.6)	39	(35.5)	31	(40.8)	46	(35.7)	24	(42.)	
100 mg	68	(36.5)	37	(33.6)	31	(40.8)	43	(33.3)	25	(43.9	
75 mg	30	(16.1)	20	(18.2)	10	(13.2)	24	(18.6)	6	(10.	
50 mg	18	(9.7)	14	(12.7)	4	(5.3)	16	(12.4)	2	(3.5	

Abbreviations: PPLAI, paliperidone long-acting injection; PP1M, one monthly paliperidone; PP3M, Paliperidone 3-monthly; SD, standard deviation. ^aDiscontinuers includes those who stopped due to death or being lost to follow-up. ^bAsian refers to Indian—subcontinent as per NHS ethnicity classification.

Table 3. PP3M and PPLAI characteristics for continuation.

	Total	PP3M continu	lers	PP3M discontinuers ^a			PPLAI continuers n = 129			PPLAI discontinuers ^a		
PP3M	<i>n</i> = 186	186 <i>n</i> = 110		n =		n = 57						
Average PP3M injecti	ions/year =											
Mean, SD	4.0, 0.1	4.0, 0.1		4.0,	0.2		4.0, 0.1		4.0, 0.	2		
Min, max	3.6, 4.7	3.6, 4.6		3.6,	4.7		3.6, 4.6		3.6, 4.	7		
Average no. days bet	ween PP3M inje	ections										
Mean, SD	92, 3.5	92, 2.6		92,	5.0		93, 2.6		92, 5.	5		
Min, max	70, 106	86, 105		70, 1	106		86, 105		70, 10	6		
		n (%)	ı	ז (%)	n	(%)	п	(%)	n (%)			
Initial PP3M dose												
525 mg	64	(34.4	38	(34.5)	26	(34.2)	43	(33.3)	21	(36.8)		
350 mg	71	(38.2)	38	(34.5)	33	(43.4)	45	(34.9)	26	(45.6)		
263 mg	32	(17.2)	20	(18.2)	12	(15.8)	25	(19.4)	7	(12.3)		
175 mg	19	(10.2)	14	(12.7)	5	(6.6)	16	(12.4)	3	(5.3)		
Dose change												
None	173	3 (93.0)	101	(91.8)	72	(94.7)	118	(91.5)	55	(96.5)		
Increase	3	(1.6)	1	(0.9)	2	(2.6)	3	(2.3)	0	(0.0)		
Worsening sympto	oms 3	(100)	1	(100)	2	(100)	3	(100)	0	(0.0)		
Decrease	10	(5.4)	8	(7.3)	2	(2.6)	8	(6.2)	2	(3.5)		
Adverse effects	5	(50.0)	3	(37.5)	2	(100)	3	(37.5)	2	(100)		
Patient request	3	(30.0)	3	(37.5	0	(0.0)	3	(37.5	0	(0.0)		
Improved conditio	n 1	(10.0)	1	(12.5)	0	(0.0)	1	(12.5)	0	(0.0)		
Unclear	1	(10.0)	1	(12.5)	0	(0.0)	1	(12.5)	0	(0.0)		
Polypharmacy												
No	158	8 (84.9)	95	(86.4)	63	(82.9)	111	(86.0)	47	(82.5)		
Yes	28	(15.1)	15	(13.6)	13	(17.1)	18	(14.0)	10	(17.5)		

Abbreviations: PPLAI, Paliperidone 3-monthly; PP3M, paliperidone long-acting injection; SD, standard deviation.

^aDiscontinuers includes those who stopped due to death or being lost to follow-up.

[7, 8]. Better outcome might be expected in those with a diagnosis that reflects the bulk of research of a drug's effects [9,10]. Continuation with treatment might also not be expected with all cases of some diagnoses, such as F29 and F31, which may not have a lifelong course. It is also notable that other formulations of risperidone or paliperidone do have a formal license in the EU or USA for schizoaffective disorder (F25) [11,12] and bipolar disorder (F30/31) [13,14]. One recent observational study of LAIs looking at discontinuation rates over a year long period found no association between outcome and different diagnoses [15], but it is noteworthy that continuation rates in this study are much better than in similar observational studies of LAI treatment [16].

Relapse

Patients prescribed antipsychotic polypharmacy were almost eight times more likely to experience relapse while on PP3M than those on monotherapy. Antipsychotic polypharmacy is highly controversial, but one recent study suggested that co-prescribing two antipsychotics was associated with a slightly lower risk of relapse than was monotherapy [17]. However, our results seem to show

Ivana Clark et al.

that concomitant antipsychotic treatment predicts higher risk of relapse while on PPLAIs. In this context, as noted above, the need for polypharmacy may indicate poor overall response to treatment and so higher rates of relapse might thus be anticipated.

All patients starting PP3M in this study were previously clinically stable on PP1M. Nonetheless, patients who have been previously considered for, or given, clozapine had a higher risk of relapse while on PPLAIs. So, despite clinical stability on starting PP3M the prior use or consideration of clozapine might well indicate treatment resistance at some level and therefore a greater risk of relapse (or at least poor outcome) when receiving nonclozapine antipsychotics.

As with discontinuation, patients with an F20 diagnosis were less likely to relapse than those with other diagnoses. Again, this is perhaps to be expected given the relative paucity of data relating to efficacy in non F20 diagnoses.

Reasons for discontinuation

The most common reason for PP3M discontinuation was patient refusal. Almost half of patients switched back to PP1M after PP3M

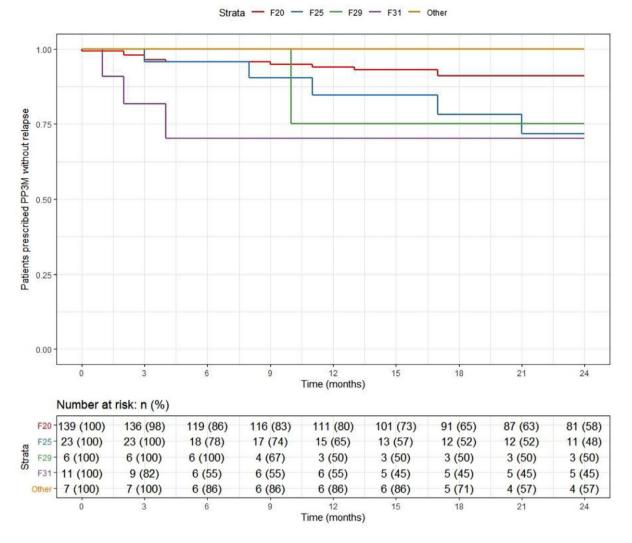


Figure 3. Kaplan-Meier plot showing the proportion of patients that relapsed while being prescribed Paliperidone 3-monthly (PP3M) since initiation in diagnosis groups.

discontinuation. To some extent, this may indicate patients' preference of PP1M over PP3M although our data did not indicate the stated reasons for the patients' reasons for switching back to PP1M. Given that they were switched to the same drug, we can assume that the reason for the switch was not related to paliperidone itself, but rather the formulation and the frequency of its use. In conventional trials, PP1M and PP3M have near identical efficacy and tolerability [18].

Comparison with other studies

Risperidone and paliperidone have demonstrated efficacy in Randomised Controlled Trials (RCTs) in the treatment of schizoaffective disorder [19,20] and are associated with a significant reduction in the risk of relapse [20,21]. Their use in bipolar disorder is supported by RCTs in which they are reported to delay the recurrence of mood episodes [22–24] and manic relapse [25,26]. Our study suggests that PP3M/PPLAI may be relatively less effective in these conditions than in schizophrenia. We are unaware of any other data which suggest this difference in outcomes. To the best of our knowledge, there are currently no other published observational studies looking at PP3M use in non F20 patients. Our findings are consistent with other naturalistic studies affirming PP3M is highly effective in relapse prevention and reducing hospital admissions [27,28]. One recent study reports better outcomes for younger patients and suggests that earlier implementation of PP3M in therapy is critical for better long term outcomes and symptomatic remission [29]. Our findings on the effect of age on outcome are consistent with this study.

Limitations

This was an open, naturalistic, and noninterventional analysis. As such there was no control group or blinding. By nature of being prescribed PP3M, the patients in this cohort were already stabilized on PP1M, so it might be expected that relapse and discontinuation rates would be low. Our dichotomous classification of 'relapse' may have been insensitive to some symptomatic worsening (although our definition was based on standard practice). The sample size was fairly small in respect to non-F20 diagnoses and participants were from one clinical environment—a socially deprived area of South East London—making it difficult to establish generalizability. Black people were over-represented in our sample which again may affect generalizability. We had no

Strata - F20 - F25 - F29 - F31 - Other

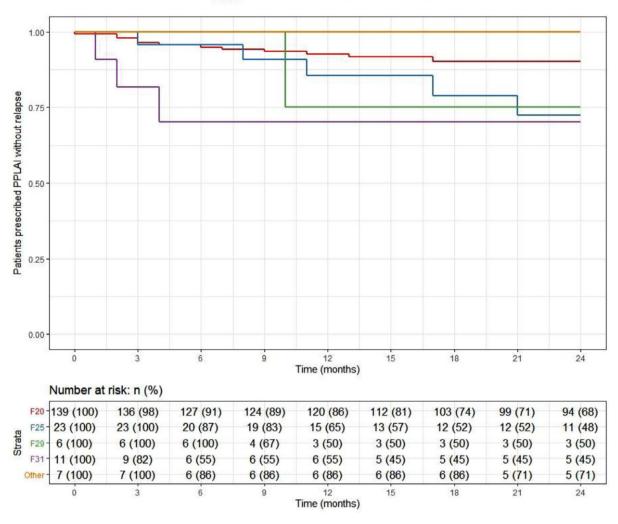


Figure 4. Kaplan-Meier plot showing the proportion of patients that relapsed while being prescribed paliperidone long-acting injection (PPLAI) since initiation in diagnosis groups.

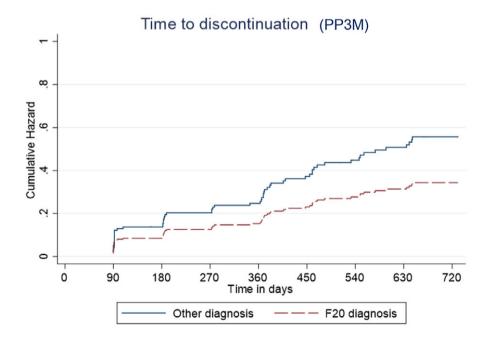


Figure 5. Kaplan-Meier plot showing the predictive cumulative hazard for discontinuation from Paliperidone 3-monthly (PP3M) in days using the regression model. F20 diagnosed patients are represented in red and non-F20 in blue.

Table 4. Baseline characteristics for relapse outcomes on PP3M and PPLAI.

	Total	F	PP3M no relapse			pse	PPLAI no r	relapse	PPLAI relapse	
Characteristic	n = 186	<i>n</i> = 166			<i>n</i> = 20		n = 10	64		
Age on initiation of PP3	3M (years)									
Mean, SD	45, 13.2		46, 12.8		40, 15.9	1	46, 12.8		40, 15.3	
Min, max	20, 77	20, 77			22, 77		20, 7	7	22	2, 77
Prior duration of PP1M	(months)									
Mean, SD	34, 24.5		34, 24.6		33, 24.1		34, 24	ł.6	35,	23.8
Min, max	3, 89		3, 89		4, 75		3, 89	Э	4	, 75
	n (⁰	%)	п	(%)	r	ז (%)	п	(%)	r	n (%)
Within licensed age rar	וספ									
No	15	(8.1)	13	(7.8)	2	(10.0)	13	(7.9)	2	(9.1)
Yes	171	(91.9)	153	(92.2)	18	(90.0)	15	(92.1)	20	(90.9
Sex	1/1	(51.5)	155	(32.2)	10	(50.0)	151	(32.1)	20	(50.5
Female	62	(22.2)	54	(32.5)	8	(40.0)	53	(22.2)	9	(40.9
Male	124	(33.3)	112	(32.5)	12	(40.0)	111	(32.3)	13	(40.9
	124	(66.7)	112	(67.5)	12	(60.0)	111	(67.7)	13	(59.)
Ethnicity		(5.0)	0	(5.4)	2	(10.0)	0	(5.5)	2	(0.1)
Asian/Asian British ^a	11	(5.9)	9	(5.4)	2	(10.0)	9	(5.5)	2	(9.1)
Black/Black British	107	(57.5)	97	(58.4)	10	(50.0)	95	(57.9)	12	(54.
Mixed background	9	(4.8)	9	(5.4)	0	(0.0)	9	(5.5)	0	(0.0)
Other	14	(7.5)	11	(6.6)	3	(15.0)	11	(6.7)	3	(13.0
White	45	(24.2)	40	(24.1)	5	(25.0)	40	(24.4)	5	(22.
Diagnosis		(0.5)		(0, 0)		(0.0)		(0, 0)		(0.0)
F10	1	(0.5)	1	(0.6)	0	(0.0)	1	(0.6)	0	(0.0)
F11	1	(0.5)	1	(0.6)	0	(0.0)	1	(0.6)	0	(0.0)
F20	139	(74.7)	128	(77.1)	11	(55.0)	126	(76.8)	13	(59.3
F22	3	(1.6)	3	(1.8)	0	(0.0)	3	(1.8)	0	(0.0)
F23	1	(0.5)	1	(0.6)	0	(0.0)	1	(0.6)	0	(0.0)
F25	23	(12.4)	18	(10.8)	5	(25.0)	18	(11.0)	5	(22.7
F29	6	(3.2)	5	(3.0)	1	(5.0)	5	(3.0)	1	(4.5)
F31	11	(5.9)	8	(4.8)	3	(15.0)	8	(4.9)	3	(13.6
F32	1	(0.5)	1	(0.6)	0	(0.0)	1	(0.6)	0	(0.0)
Care setting on initiation	on of PPLAI									
Inpatient	104	(55.9)	93	(56.0)	11	(55.0)	91	(55.5)	13	(59.3
Outpatient	82	(44.1)	73	(44.0)	9	(45.0)	73	(44.5)	9	(40.9
Considered treatment-	resistant									
No	135	(72.6)	124	(74.7)	11	(55.0)	123	(75.0)	12	(54.
Yes	51	(27.4)	42	(25.3)	9	(45.0)	41	(25.0)	10	(45.
Prior PP1M dose										
150 mg	70	(37.6)	57	(34.3)	13	(65.0)	56	(34.1)	14	(63.0
100 mg	68	(36.5)	64	(38.6)	4	(20.0)	63	(38.4)	5	(22.
75 mg	30	(16.1)	29	(17.5)	1	(5.0)	29	(17.7)	1	(4.5)
50 mg	18	(9.7)	16	(9.6)	2	(10.0)	16	(9.8)	2	(9.1)

Abbreviations: PPLAI, paliperidone long-acting injection; PP1M, one monthly paliperidone; PP3M, Paliperidone 3-monthly; SD, standard deviation. ^aDiscontinuers includes those who stopped due to death or being lost to follow-up.

Table 5. PP3M characteristics for relapse outcomes on PP3M and PPLAI.

	Total	PP3M no relapse		Р	P3M relapse		PPLAI no rel	apse	PPLAI relapse	
РРЗМ	<i>n</i> = 186	<i>n</i> = 166			<i>n</i> = 20				n = 22	
Average PP3M injectior	ns/year									
Mean, SD	4.0, 0.1	4.0	, 0.1		4.0, 0.1		4.0, 0.1		4.0	, 0.1
Min, max	3.6, 4.7	3.6	, 4.7		3.7, 4.2		3.6, 4.7		3.7	4.2
Average no. days betw	een PP3M injecti	ions								
Mean, SD	92, 3.5	92,	3.4		93, 4.6		92, 3.4		92,	4.4
Min, max	70, 106	70,	106		84, 105		70, 106		84,	105
		n (%)	ı	ז (%)	I	n (%)	п	(%)	n (%)	
Initial PP3M dose										
525 mg	64	(34.4	55	(33.1)	9	(45.0)	54	(32.9)	10	(45.5)
350 mg	71	(38.2)	64	(38.6)	7	(35.0)	64	(39.0)	7	(31.8)
263 mg	32	(17.2)	30	(18.1)	2	(10.0)	29	(17.7)	3	(13.6)
175 mg	19	(10.2)	17	(10.2)	2	(10.0)	17	(10.4)	2	(9.1)
Dose change										
None	173	(93.0)	155	(93.4)	18	(90.0)	153	(93.3)	20	(90.9)
Increase	3	(1.6)	2	(1.2)	1	(5.0)	2	(1.2)	1	(4.5)
Worsening symptom	s 3	(100)	2	(100)	1	(100)	2	(100)	1	(100)
Decrease	10	(5.4)	9	(5.4)	1	(5.0)	9	(5.5)	1	(4.5)
Adverse effects	5	(50.0)	5	(55.6)	0	(0.0)	5	(55.6)	0	(0.0)
Patient request	3	(30.0)	2	(22.2)	1	(100)	2	(22.2)	1	(100)
Improved condition	1	(10.0)	1	(11.1)	0	(0.0)	1	(11.1)	0	(0.0)
Unclear	1	(10.0)	1	(11.1)	0	(0.0)	1	(11.1)	0	(0.0)
Polypharmacy										
No	158	(84.9)	148	(89.2)	10	(50.0)	147	(89.6)	11	(50.0)
Yes	28	(15.1)	18	(10.8)	10	(50.0)	17	(10.4)	11	(50.0)

Abbreviations: PPLAI, paliperidone long-acting injection; PP3M, Paliperidone 3-monthly; SD, standard deviation.

Table 6. Regression modeling for time to relapse and discontinuation from PP3M and PPLAI.

Model	Time to relapse (PP3M)			Time t	Time to discontinuation (PP3M)			o relapse (PPL	AI)	Time to discontinuation (PPLAI)		
Covariates	HR	95% CI	<i>p</i> -value	HR	95% CI	<i>p</i> -value	HR	95% CI	<i>p</i> -value	HR	95% CI	<i>p</i> -value
Age	0.97	(0.93, 1.00)	0.056	0.97	(0.95, 0.99)	0.017	0.96	(0.93, 0.99)	0.045	0.95	(0.93, 0.98)	<0.001
Inpatient	0.81	(0.31, 2.10)	0.662	1.54	(0.89, 2.65)	0.121	0.90	(0.36,2.23)	0.816	1.75	(0.88, 3.47)	0.109
Male gender	0.84	(0.31, 2.31)	0.741	0.52	(0.30, 0.88)	0.016	0.79	(0.32,1.92)	0.606	0.60	(0.31, 1.17)	0.132
Polypharmacy	7.91	(2.73, 22.9)	<0.001	1.05	(0.53, 2.04)	0.897	6.45	(2.49, 16.5)	<0.001	0.92	(0.42, 1.99)	0.831
Ethnicity	1.37	(0.48, 4.21)	0.586	1.18	(0.65, 2.15)	0.581	1.19	(0.41,3.48)	0.754	0.79	(0.35,1.79)	0.572
Dose	0.86	(0.48, 1.51)	0.594	0.97	(0.73, 1.31)	0.857	0.90	(0.52,1.54)	0.692	1.13	(0.78, 1.63)	0.524
Prior clozapine	6.11	(1.82, 20.5)	0.003	1.87	(1.05, 3.30)	0.032	4.52	(1.51, 13.5)	0.007	1.15	(0.54, 2.41)	0.721
F20	0.17	(0.06, 0.50)	0.001	0.62	(0.34, 1.13)	0.119	0.21	(0.08, 0.58)	0.002	0.429	(0.21, 0.87)	0.018

Abbreviations: CI, confidence intervals; HR, hazard ratio; PPLAI, paliperidone long-acting injection; PP3M, Paliperidone 3-monthly; SD, standard deviation.

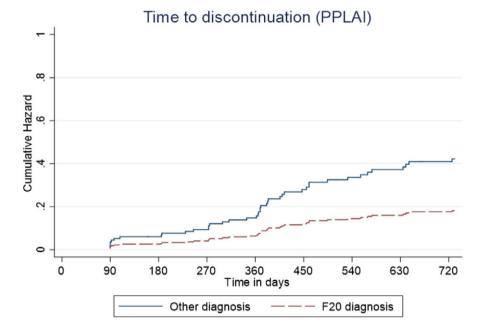


Figure 6. Kaplan-Meier plot showing the predictive cumulative hazard for discontinuation from paliperidone long-acting injection (PPLAI) in days using the regression model. F20 diagnosed patients are represented in red and non-F20 in blue.

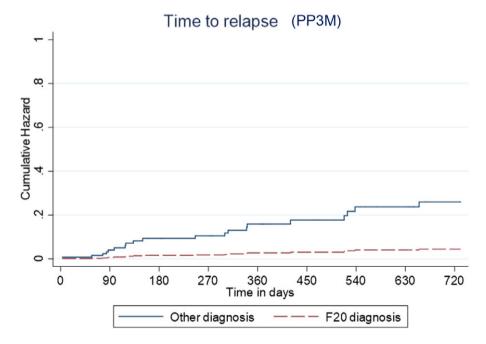


Figure 7. Kaplan-Meier plot showing the predictive cumulative hazard for relapse on Paliperidone 3-monthly (PP3M) in days using the regression model. F20 diagnosed patients are represented in red and non-F20 in blue.

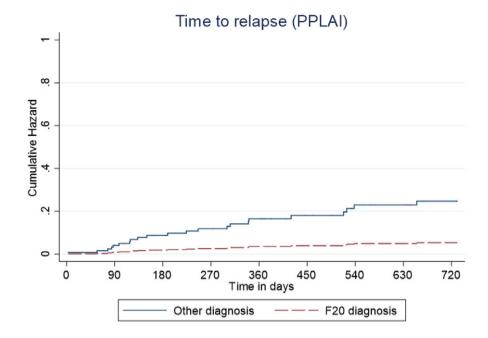


Figure 8. Kaplan-Meier plot showing the predictive cumulative hazard for relapse on paliperidone long-acting injection (PPLAI) in days using the regression model. F20 diagnosed patients are represented in red and non-F20 in blue.

information on several factors that might influence outcome, such as substance or alcohol misuse. Lastly, diagnosis in practice is often less than certain and changes in diagnosis over time are far from unusual.

What the study means for practice

Continuation with treatment at 2 years was more likely for F20diagnosed patients and those of younger age. PPLAIs were less successful in other diagnoses but the outcomes were generally good, especially in respect to relapse. Patients previously considered for or given clozapine had a much higher likelihood of relapse and discontinuation from PPLAIs. We have demonstrated this association in several previous studies [30–33]. Patients co-prescribed two antipsychotics were at a greater risk of relapse and subsequent discontinuation than patients on PPLAI monotherapy. The best outcomes were seen in patients diagnosed with schizophrenia on PPLAI monotherapy who had never been prescribed or considered for clozapine.

Data Availability Statement. The data that support the findings of this study are available from david.taylor@slam.nhs.uk on request. Patient-identifying data will be removed to protect patient confidentiality.

Acknowledgments. Statistical advice was provided by Dr. Kia-Chong Chua of King's College, London.

Author Contributions. Conceptualization: D.T.; Formal analysis: I.C., P.W., and V.C.; Investigation: I.C.; Supervision: I.C. and D.T.; Methodology: P.W.; Software: V.C.; Validation: V.C.; Writing – original draft: I.C.; Writing – review & editing: I.C. and D.T.

Conflict of Interest. David Taylor has received research funding and consulting payments from Sunovion, Lundbeck, Janssen, Mylan HLS and Recordati. I.C., P.W. and V.C. declare none.

References

- Fu DJ, Turkoz I, Simonson RB, Walling DP, Schooler NR, Lindenmayer JP, et al. Paliperidone palmitate once-monthly reduces risk of relapse of psychotic, depressive, and manic symptoms and maintains functioning in a double-blind, randomized study of schizoaffective disorder. J Clin Psychiatry. 2015;76(3):253–62.
- Alphs L, Fu D-J, Turkoz I. Paliperidone for the treatment of schizoaffective disorder. Expert Opin Pharmacother. 2016;17(6):871–83.
- Nikolic N, Page N, Akram A, Khan M. The impact of paliperidone palmitate long-acting injection on hospital admissions in a mental health setting. Int Clin Psychopharmacol. 2017;32(2):95–102.
- Yan T, Greene M, Chang E, Touya M, Broder MS. Impact of initiating longacting injectable antipsychotics on hospitalization in patients with bipolar I disorder. J Comp Eff Res. 2018;7(11):1083–93.
- Li K, Liao Y, Yang Z, Yang C, Chen M, Wu X, et al. Case report: paliperidone palmitate in the management of bipolar I disorder with non-compliance. Front Psychiatry. 2020;11:529672.
- Gallego JA, Nielsen J, De Hert M, Kane JM, Correll CU. Safety and tolerability of antipsychotic polypharmacy. Expert Opin Drug Saf. 2012; 11(4):527–42.
- Janssen-Cilag Ltd. Summary of product characteristics. Xeplion 25 mg, 50 mg, 75 mg, 100 mg, and 150 mg prolonged-release suspension for injection; 2018. https://www.medicines.org.uk/emc/medicine/ 31329.
- Janssen-Cilag Limited. Summary of product characteristics. TREVICTA 175 mg, 263 mg, 350 mg, 525 mg prolonged release suspension for injection; 2019. https://www.medicines.org.uk/emc/medicine/32050.
- Mihaljevic-Peles A, Sagud M, Filipcic IS, Grosic V, Pedisic I, Emsley R. Remission and employment status in schizophrenia and other psychoses: one-year prospective study in Croatian patients treated with risperidone long acting injection. Psychiatr Danub. 2016;28(3):263–72.
- Vieta E, Nuamah IF, Lim P, Yuen EC, Palumbo JM, Hough DW, et al. A randomized, placebo- and active-controlled study of paliperidone extended release for the treatment of acute manic and mixed episodes of bipolar I disorder. Bipolar Disord. 2010;12(3):230–43.

- Janssen Pharmaceuticals. Highlights of prescribing information; 2009. https://www.janssenlabels.com/package-insert/product-monograph/pre scribing-information/INVEGA+SUSTENNA-pi.pdf.
- Janssen-Cilag Ltd. Summary of product characteristics. INVEGA 3 mg, 6 mg, 9 mg prolonged-release tablets; 2017. https://www.medicines.org.uk/emc/.
- Janssen Pharmaceutical Companies. Highlights of prescribing information: RISPERDAL* (risperidone) tablets, RISPERDAL* (risperidone) oral solution, RISPERDAL* M-TAB* (risperidone) orally disintegrating tablets; 2019. https://www.accessdata.fda.gov/drugsatfda_docs/label/2019/ 020272s082,020588s070,021444s056lbl.pdf.
- Accord Healthcare Limited. Risperidone 0.5/1/2/3/4/6 mg film coated tablets; 2020. https://www.medicines.org.uk/emc/PIL.25958.latest.pdf.
- Bertolini F, Ostuzzi G, Pievani M, Aguglia A, Bartoli F, Bortolaso P, et al. Comparing long-acting antipsychotic discontinuation rates under ordinary clinical circumstances: a survival analysis from an observational, pragmatic study. CNS Drugs. 2021;35(6):655–65.
- Mahlich J, Olbrich K, Wilk A, Wimmer A, Wolff-Menzler C. Time to treatment discontinuation in German patients with schizophrenia: longacting injectables versus oral antipsychotics. Clin Drug Investig. 2021;41(1): 99–113.
- Tiihonen J, Taipale H, Mehtälä J, Vattulainen P, Correll CU, Tanskanen A. Association of antipsychotic polypharmacy vs monotherapy with psychiatric rehospitalization among adults with schizophrenia. JAMA Psychiatry. 2019;76(5):499–507.
- Nash AI, Turkoz I, Savitz AJ, Mathews M, Kim E. Predictors of achieving remission in schizophrenia patients treated with paliperidone palmitate 3-month formulation. Neuropsychiatr Dis Treat. 2019;15:731–7.
- Conley RR, Mahmoud R. A randomized double-blind study of risperidone and olanzapine in the treatment of schizophrenia or schizoaffective disorder. Am J Psychiatry. 2001;158(5):765–74.
- Greenberg WM, Citrome L. Paliperidone palmitate for schizoaffective disorder: a review of the clinical evidence. Neurol Ther. 2015;4(2):81–91.
- 21. Gaebel W, Schreiner A, Bergmans P, de Arce R, Rouillon F, Cordes J, et al. Relapse prevention in schizophrenia and schizoaffective disorder with risperidone long-acting injectable vs quetiapine: results of a long-term, open-label, randomized clinical trial. Neuropsychopharmacology. 2010; 35(12):2367–77.
- Quiroz JA, Yatham LN, Palumbo JM, Karcher K, Kushner S, Kusumakar V. Risperidone long-acting injectable monotherapy in the maintenance treatment of bipolar I disorder. BiolPsychiatry. 2010;68(2):156–62.
- 23. Vieta E, Montgomery S, Sulaiman AH, Cordoba R, Huberlant B, Martinez L, et al. A randomized, double-blind, placebo-controlled trial to assess prevention of mood episodes with risperidone long-acting injectable in

patients with bipolar I disorder. Eur Neuropsychopharmacol. 2012; 22(11):825-35.

- Berwaerts J, Melkote R, Nuamah I, Lim P. A randomized, placebo- and active-controlled study of paliperidone extended-release as maintenance treatment in patients with bipolar I disorder after an acute manic or mixed episode. J Affect Disord. 2012;138(3):247–58.
- Kishi T, Oya K, Iwata N. Long-acting injectable antipsychotics for prevention of relapse in bipolar disorder: a systematic review and meta-analyses of randomized controlled trials. Int J Neuropsychopharmacol. 2016;19(9): pyw038.
- 26. Macfadden W, Alphs L, Haskins JT, Turner N, Turkoz I, Bossie C, et al. A randomized, double-blind, placebo-controlled study of maintenance treatment with adjunctive risperidone long-acting therapy in patients with bipolar I disorder who relapse frequently. Bipolar disorders. 2009;11(8):827–39.
- 27. Fernández-Miranda JJ, Díaz-Fernández S, De Berardis D, López-Muñoz F. Paliperidone palmitate every three months (PP3M) 2-year treatment compliance, effectiveness and satisfaction compared with paliperidone palmitate-monthly (PP1M) in people with severe schizophrenia. J Clin Med 2021; 10(7):1408.
- Chung Y, Yang Y, Sulaiman A, Bergman P, Wea T. Asian subgroup analysis of the REMISSIO study: a long-term efficacy and safety study of paliperidone palmitate 3-month formulation in patients with stable schizophrenia in a naturalistic clinical setting. *Clinical Psychopharmacology and Neuro*science: The Official Scientific Journal of the Korean College of Neuropsychopharmacology. 2021 https://www.cpn.or.kr/journal/view.html?uid=1255& vmd=Full#body01.
- Pungor K, Bozikas V, Emsley R, Llorca PM, Gopal S, Mathews M, et al. Stable patients with schizophrenia switched to paliperidone palmitate 3monthly formulation in a naturalistic setting: impact of patient age and disease duration on outcomes. Ther Adv Psychopharmacol. 2020;10: 204512532098150.
- Taylor DM, Young C, Patel MX. Prospective 6-month follow-up of patients prescribed risperidone long-acting injection: factors predicting favourable outcome. Int J Neuropsychopharmacol. 2006;9:685–94.
- Wallman P, Clark I, Taylor D. Discontinuation and relapse with paliperidone palmitate three-monthly for maintenance of schizophrenia: two year followup of use in clinical practice. J. Psychopharmacol. 2021;35(9):1091–8.
- Taylor D, Cornelius V. Risperidone long-acting injection: factors associated with changes in bed stay and hospitalisation in a 3-year naturalistic followup. J. Psychopharmacol. 2010;24:995–1000.
- Osborne IJ, Mace S, Taylor D. A prospective year-long follow-up of lurasidone use in clinical practice: factors predicting treatment persistence. Ther Adv Psychopharmacol. 2018;8(4):117–25.