

# Believing Is Seeing: Fixation Duration Predicts Implicit Negative Attitudes



Maria Laura Mele<sup>1,2</sup>\*\*, Stefano Federici<sup>1,2</sup>\*, John Lawrence Dennis<sup>1,3,4</sup>\*

1 Department of Philosophy, Social & Human Sciences and Education, Perugia, Italy, 2 ECONA, Interuniversity Centre for Research on Cognitive Processing in Natural and Artificial Systems, Sapienza University of Rome, Rome, Italy, 3 Department of Psychology, Catholic University, Milan, Italy, 4 The Umbra Institute, Perugia, Italy

### **Abstract**

A prototypical finding of social cognition is that social experiences influence later performance even though those experiences are not introspectively available. Building on social cognition research on implicit attitudes, we evaluate whether ethnic category/attribute pairs influence eye movements during the Implicit Association Test (IAT, Greenwald, McGhee, & Schwartz 1998). Results show that fixation duration predicted implicit attitudes such that when the category/attribute pairs disconfirmed one's implicit negative attitude fixation duration toward that pair increased. The present research provides evidence that eye movements and implicit processes inherent in the IAT are more broadly connected than previously thought.

Citation: Mele ML, Federici S, Dennis JL (2014) Believing Is Seeing: Fixation Duration Predicts Implicit Negative Attitudes. PLoS ONE 9(8): e105106. doi:10.1371/journal.pone.0105106

Editor: Susana Martinez-Conde, Barrow Neurological Institute, United States of America

Received March 14, 2014; Accepted July 18, 2014; Published August 18, 2014

**Copyright:** © 2014 Mele et al. This is an open-access article distributed under the terms of the Creative Commons Attribution License, which permits unrestricted use, distribution, and reproduction in any medium, provided the original author and source are credited.

**Data Availability:** The authors confirm that, for approved reasons, there are some access restrictions on the data underlying the findings. Due to ethical policy, the raw data is only available upon request by third party researchers. Requests should be submitted to Dr. Maria Laura Mele at marialaura.mele@unipg.it. or Prof. Stefano Federici at stefano.federici@unipg.it.

1

Funding: The authors have no support or funding to report.

Competing Interests: The authors have declared that no competing interests exist.

- \* Email: marialaura.mele@unipg.it
- 9 These authors contributed equally to this work.

# Introduction

Understanding people's beliefs, feelings, and attitudes is often difficult. Reasons for these difficulties vary greatly, but social desirability [1,2] and the inaccessibility of psychological processes [3] are two of the most commonly cited reasons. To overcome these difficulties, implicit techniques, like the Implicit Association Test (IAT) have been developed [4].

The classic IAT reveals implicit attitudes towards ethnic groups by asking people to associate one of two ethnic categories (e.g., white vs. black) with a bipolar attribute (e.g., good vs. bad). When the category/attribute pairs are highly associated, response accuracy increases and association time associate decreases. Because of its flexibility, robustness, and reliability the IAT has been widely used to study automatic processes [5].

Previous research has demonstrated that indirect behavioral measurement methods, like those found in the IAT, e.g., response times, and eye-tracking techniques are good indicators of implicit processes [6,7]. Interestingly, the relationship between these two indirect behavioral measurement methods has only recently been studied [8–10], and it is still unclear whether eye movements can provide a predictive model of implicit processes. The present research attempts to do just that.

The present research is understood within an embodied cognition theoretical framework. Embodied cognition has repeatedly demonstrated that bodily experiences work in concert with cognitive systems underlying sensory perception, action, emotion, motivation, and cognitive operations [11,12]. Research has found that social information processing can occur via bottom-up

processes such that bodily experiences influence high level cognitive processes or via top-down processes such that cognition directly influences sensory-motor processes [11,13,14]. We hypothesize a top-down oculo-sensory-motor embodiment of social information processing, in line with a growing number of studies on the perception of social stimuli being associated with bodily states [14–16].

Visual attention is guided towards unexpected content [17,18] that taxes cognitive load [19]. In fact, considering this relationship between visual attention and cognitive load, participants should show more and/or longer fixations towards visual areas that disconfirm one's implicit negative attitude towards the ethnic outgroup, i.e., black/good consistent with research on the salience of negative attitudes towards out-groups [20,21]. Eye movements should therefore integrate with belief systems that underlie implicit attitudes [14,22,23]. Such a finding would allow eye movements to be considered as a predictive tool for psychological concepts like attitudes [24].

The present research investigated the relationship between eye movements and the IAT, an excellent measure of implicit processing. Eye movements are increasingly being used in different fields (see e.g., the neuroergonomic studies conducted by Di Stasi and colleagues [25]) as a bio-behavioral measure for different physiological and psychological states, such as arousal [26], and cognitive and attentional load [25–29]. By using an "off the shelf" eye-tracking methodology with a traditional Black-White IAT, two studies were conducted. Study 1a established that there was a relationship between eye movements and the IAT while Study 1b refined the methodology. Together, these two studies suggest that

fixation duration increased when the visual stimuli disconfirmed the implicit negative attitude towards the ethnic out-group, i.e., black/good. Fixation duration, therefore, was found to predict implicit attitudes towards the ethnic out-group.

# Study 1a

Participants were presented with the IAT while fixation number and duration were measured. Considering the previous discussion in the Introduction on the relationship between attention and unexpected visual information, a positive relationship between fixation number and/or duration and implicit attitudes, as measured by the IAT, was expected.

#### Method

**Materials.** Eye movements were measured using the ITU Gaze Tracker software (www.gazegroup.org) that records gaze position via a webcam that reflects infrared light on the cornea. Following a nine-point calibration, the ITU device tracks eye movements with a mean error in visual angle degrees of  $1.48 \, (\mathrm{SD} = 0.58) \, [30]$ .

A Milliseconds Racism IAT (http://www.millisecond.com/download/library/IAT) combining the two Caucasian and African ethnic categories with the good or bad qualitative attributes was administered online, whereas the OGAMA IAT was based on the online IAT structure using OGAMA's Slideshow Design Module. The IAT was administered twice (the IAT can be administered more than once with one having little or no impact on the others [31]). The online IAT was used to calculate implicit association score whereas the OGAMA IAT was used to measure and analyze the eye movements performed during the visual interaction with the IAT stimuli.

**Participants.** 30 Caucasian (15 female; age M = 34; SD = 4.31, 80% right-handed; all with 100% visual acuity, 33% with contact lenses) randomly completed either the online IAT or the OGAMA IAT first. The study was reviewed and approved by the Institutional Review Board of the Department of Philosophy, Social & Human Sciences and Education, University of Perugia. All participants provided their written informed consent to participate in this study. No minors/children were enrolled in this study. The study represented "no more than minimal risk".

**Design and Procedure.** Sessions were conducted in a quiet setting and they began with a visual acuity and eye dominance assessment. Participants were asked to complete either the online IAT or the OGAMA IAT first. For both participants, semantically associated words or pictures shown in the middle of the screen to their corresponding category shown either on the left or the right via keyboard presses.

Monocular eye movements were sampled by the ITU Gaze Tracker through an infrared cam mounted on an adjustable chinrest support that was positioned 60 cm from the screen. Only during the OGAMA IAT were eye movement fixation number and duration measured. Fixations were calculated using the dispersion-type detection algorithm by LC technologies [32]. We set the maximum distance that a point may vary from the average fixation point at 20 pixels and the minimum number of samples that define a fixation at 5 samples. Consecutive fixations within the maximum distance were merged into one fixation. Two Areas Of Interest (AOIs) have been defined on a 1024×768 LCD monitor: a rectangular Left AOI, coordinates = P0:(-0.7;0.0) P1:(646.3;0.0) P2:(646.3;268.8) P3:(-0.7;268.8), and a Right AOI, coordinates = P0:(644.5; -1.9)P1:(1282.7; -1.9) P2:(1282.7;268.8) P3:(644.5;268.8).

Participants were asked to associate one of two ethnic categories (e.g., white vs. black) with a bipolar attribute (e.g., good vs. bad), both presented on a screen. The OGAMA IAT consisted of three blocks: one control and two experimental (i.e., initial and reversed). Each block contained nineteen trials where the screen position of the ethnic categories (black/white) varied between blocks while the attributes (bad/good) were fixed for all trails. The duration of those trials depended on the amount of time participants' took to respond to the IAT via key presses. In the control blocks, the ethnic categories of black and white were presented either on the left or right while the qualitative attribute good was always presented on the left and bad was always presented on the right. Therefore, for the initial blocks, the category/attribute pair white/good was presented on the left and black/bad was presented on the right while for the reversed blocks, black/good was presented on the left and white/bad was presented on the right (see Table 1 for a category/attribute pair schema).

#### Results

IAT results revealed that 86% of the participants showed an automatic preference for white people (33% strong, 33% moderate and 20% slight preference), whereas 7% showed a slight automatic preference for black people and 7% had no automatic preference.

A repeated-measures ANOVA on fixation number demonstrated a main effect of condition (F(2,28) = 4.198, p = .025) and a main effect of position (left, right) (F(1,29) = 4.677, p = .039). No significant interaction was found between condition and position (F(2,28) = 1.033, p > .05). A repeated-measures ANOVA on fixation duration demonstrated no main effect of condition and position. No significant interaction was found between condition and position too.

Fixation analysis on category/attribute pair combination within each experimental block revealed that, for those with an automatic white people preference, in initial blocks, fixation number for the pair black/bad (M = 2.93; SD = 5.38 fixation count per AOI) was significantly lower than white/good (M = 7.8; SD = 14.8 fixation count per AOI) F(1, 29) = 14.34, p < .05, while for the reversed blocks no difference between the black/good (M = 4.5; SD = 6.4 fixation count per AOI) and white/bad pairs was found (M = 3.73; SD = 7.4 fixation count per AOI) F(1, 29) = .237, p > .05. Fixation duration was higher for black/bad (M = 1374.3; SD = 2586.5 ms) than white/good (M = 810.7; SD = 2556.3 ms) in the initial blocks F(1, 29) = 7.85, p < .05 and black/good (M = 1442.5; SD = 2649.1 ms) than white/bad (M = 1212.5; SD = 2791.2 ms) in the reversed blocks F(1, 29) = 3.38, p < .05.

Multiple linear regression analysis showed that fixation number and duration were not able to predict automatic preferences  $R^2$  = .029, F(2, 27) = .415, p>.05, fixation number  $\beta$  = .118, p>.05; fixation duration  $\beta$  = .064, p>.05, although the intercept suggested a trend effect (Intercept = .85; t(27) = 8.09; p<.01). A significant correlation between fixation number and fixation duration was found for both initial (r = 0.95, p<.05) and reversed (r = 0.52, p<.05) blocks.

### Discussion

Results suggest that fixation number was significantly different among both condition and position, although condition did not influence gaze position on AOIs. Fixation duration did not differ between blocks. A trend effect for the relationship between fixation number/duration and implicit attitudes, as measured by the IAT, was found. Participants fixated more and longer on black/bad than white/good while also fixating longer on black/good than white/bad. Results demonstrate that category/attribute pairs that

**Table 1.** Categories, attributes and category/attribute pairs and their positions for the Black-White Implicit Association Test (IAT) used in Study 1b.

Condition	Control	Control	Initial blocks	Reversed blocks
Good Left	•White	•Good	•White/Good	•Black/Good
	Black•	Bad•	Black/Bad•	White/Bad•
Good Right	•White	Good•	•White/Bad	•Black/Bad
	Black•	•Bad	Black/Good•	White/Good•

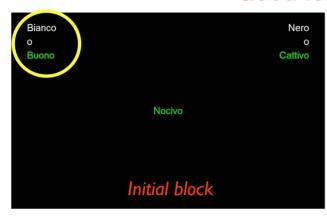
The black dots on the table indicate the left or right position of the target on the screen. Good Left corresponds to what was presented in Study 1a. doi:10.1371/journal.pone.0105106.t001

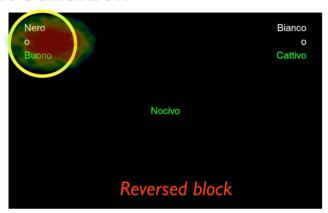
confirm as well as disconfirm one's implicit attitudes toward an out-group ethnic category are those that attract visual attention. Since the visual targets used for each AOI (i.e., the pairs of words described in fig. 1) never vary in color, contrast, texture, line shape, size, orientation and background during the trials, we exclude the possibility that fixation duration differences would primarily be influenced by visual stimuli, as recently highlighted by

McCamy and colleagues [33]. These results demonstrate that eye tracking is a good candidate for indirectly measuring implicit processes [6–10].

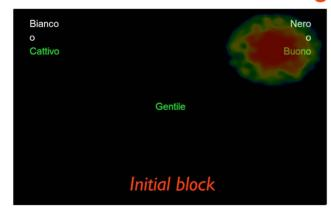
Even though automatic preferences are not influenced by lateralization [4], eye movements can be due to an upper-left gaze bias [34]. In this study the attributes good/bad were always presented in fixed positions. Therefore, white/good and black/


# Good left condition





# Good right condition





mercoledì 12 marzo 14

Figure 1. The screenshots show the 2x2x2 combination of the ethnic category "nero" (black) and "bianco" (white) with the qualitative attributes "buono" (good) and "cattivo" (bad) for both good left and good right conditions. For each experimental condition, a yellow circle represents the effect of position on fixation number whereas the heat map represents the effect of category-attribute combination on fixation duration.

doi:10.1371/journal.pone.0105106.q001

good were only presented on the left while white/bad and black/bad were only presented on the right. These fixed positions could have led to an eye movement lateralization effect. Since most people read from the upper left to the lower right [35] it is difficult to conclude whether one's gaze toward the pair was due to the pair's salience or reading lateralization. For this reason, the methodological design behind the IAT cannot exclude or explain any influence of lateralization on strategies used to explore one's visual space. Study 1b was conducted to resolve this problem.

## Study 1b

Identical to Study 1a participants completed the Black-White IAT while fixation number and duration were measured. In Study 1b a between subjects  $2\times2\times2$  experimental design (category x attribute x position) was used to control for a possible eyemovement lateralization effect. Considering the results from Study 1a, we predicted that category/attribute pairs that confirm/disconfirm one's implicit attitudes toward an out-group ethnic category are those that attract visual attention.

### Method

**Materials.** Identical to Study 1, ITU Gaze Tracking software, the online IAT and the OGAMA IAT were used.

**Participants.** 48 Caucasians (29 female; M = 23.5; SD = 7.35; 85.4% right handed; all with 100% visual acuity, 20% with contact lenses) were randomly assigned to perform either the online IAT or the OGAMA IAT first. Identical to Study 1, the experiment was reviewed and approved by the Institutional Review Board of the Department of Philosophy, Social & Human Sciences and Education, University of Perugia. All participants provided their written informed consent to participate in this study.

**Design and Procedure.** The design and procedure for this study were identical to Study 1a except that in the initial and reversed blocks for Study 1b, position on the screen (left/right) of two ethnic categories (black/white) and qualitative attributes (good/bad) was manipulated in a  $2\times2\times2$  between subjects design. Two experimental conditions: good left and good right, where the positive attribute good was fixed on either the left or right were administered. Good left corresponded to what was presented in Study 1. See Table 1 for a representation of the category/attribute pairs.

## Results

Results from the online IAT revealed that 67% of participants showed an automatic preference for white people (N=32, of which 33% strong, 7% moderate and 60% slight preference), while 33% (N=16) of the participants had no automatic preference. No significant difference between the two groups was found F(1, 45) = 0.49, p > .05.

For the good left condition, a repeated-measures ANOVA on fixation number demonstrated a main effect of condition  $(F(2,23)=10.427,\ p=.001)$  and a main effect of position (left, right)  $(F(1,23)=9.120,\ p=.006)$ . A significant interaction was found between condition and position  $(F(2,23)=5.202,\ p=.014)$ . A repeated-measures ANOVA on fixation duration demonstrated a main effect of condition  $(F(2,23)=6.211,\ p=.007)$  and position (left, right)  $(F(1,24)=7.096,\ p=.014)$ . No significant interaction was found between condition and position.

For the good right condition, a repeated-measures ANOVA on fixation number demonstrated a main effect of condition (F(2,20) = 6.464, p = .007). No significant differences were found for position (left, right) (F(1,21) = 0.041, p > .05). No significant

interaction was found between condition and position (F(2,20) = 2.388, p > .05). A repeated-measures ANOVA on fixation duration demonstrated a main effect of condition (F(2,20) = 8.699, p = .002) and no effect of position. No significant interaction was found between condition and position, although we found a trend of interaction (F(2,20) = 2.936, 0 .

Fixation analysis revealed that for those with an automatic white people preference, only fixation number was influenced by the left target position for all block/condition pairs, Wilks lambda = .76, F(4, 39) = 3.14, p < .05. In the good left condition for the initial blocks fixation number for the pair white/good (M = 22.9; SD = 31.4 fixation count per AOI) was significantly higher than black/bad (M = 8.7; SD = 14.1 fixation count per AOI); F(1,24) = 4.24, p < .05 while for the reversed blocks, black/good (M = 10.2; SD = 20.5 fixation count per AOI) was significantly higher than white/bad (M = .72; SD = 1.54 fixation count per)AOI); F(1, 24) = 5.26, p < .05. In the good right condition reversed blocks, fixation number for the pair black/bad (M = 14.7; SD = 24fixation count per AOI) was significantly higher than white/good (M = 4.7; SD = 6.4 fixation count per AOI); F(1, 21) = 4.87, p < 100.05. A trend towards significance for the white/bad (M = 2); SD = 5.9 fixation count per AOI) and black/good (M = 9.1SD = 15.7 fixation count per AOI) pairs of the initial blocks F(1,(21) = 3.58, p = .06 was found.

Fixation duration was higher for black/good (M = 4005.5; SD = 7687.7 ms) than white/bad (M = 605.9; SD = 2419.3 ms); F(1, 24) = 4.45, p<.05 in the good left condition reversed blocks, and for black/good (M = 3344.6; SD = 6780.7 ms) than white/bad (M = 943.5; SD = 2938.4 ms); F(1, 21) = 4.84, p<.05 in the good right condition initial blocks. No significant effect of duration was found for white/good (M = 3641.1; SD = 7191 ms) and black/bad (M = 1179.6; SD = 3792.4 ms) in the initial blocks of the good left condition, F(1, 24) = 2.29, p>.05) and for black/bad (M = 2974.7; SD = 3711.3 ms) and white/good (M = 1090.6; SD = 1536.2 ms) in the reversed blocks of the good right condition, F(1, 21) = 2.32, p>.05).

A repeated-measure ANOVA between subjects was done. No difference between the experimental groups was found in the control blocks for both number and duration fixation. In the initial blocks a significant effect of position was found between groups for number of fixation F(1, 21) = 8.584, p = .000. Subjects tended to gaze for more times towards the white/good pair indifferently from its position. Moreover, in the initial blocks a significant interaction between group and position was found for fixation duration F(1, 21) = 5.244, p = .032. In the reversed blocks a significant effect of position was found between groups for both fixation number F(1, 21) = 15.40, p = .001, and duration F(1, 21) = 9.142, p = .006.

Multiple linear regression analysis revealed that fixation number and duration were significant predictors of IAT scores  $R^2$  = .106, F(2, 44) = 2.62, p>.05, fixation number  $\beta$  = .80, p<.05; fixation duration  $\beta$  = -.78, p<.05). A significant correlation between fixation number and duration was found for both good left condition (initial blocks, r = 0.87, p<.05; reversed blocks, r = 0.95, p<.05) and good right condition (initial blocks, r = 0.86, p<.05; reversed blocks, r = 0.89, p<.05).

### Discussion

Study 1b was designed to exclude or explain any influence of lateralization on eye movements. A lateralization effect was found demonstrating that target position affected fixation number independently of the IAT. However, when the unexpected category/attribute pair, i.e., white/bad was presented on the left and black/good on the right, fixation number for white/bad

decreased while on for black/good increased. Results demonstrate that category/attribute pairings that disconfirm our implicit outgroup prejudices (i.e., black/good) are more salient than pairings that confirm out-group prejudices (i.e., black/bad) or confirm/disconfirm in-group automatic preferences (i.e., white/good and white/bad) [20,21]. Study 1b, therefore, revealed that when lateralization is taken into account only fixation duration is predictive of implicit attitudes.

### **General Discussion and Conclusions**

This study investigated whether eye movement fixation number and/or duration could predict implicit attitudes as measured by the IAT. Embodied cognition theories can be utilized to help explain the relationship between implicit attitudes as measured by the IAT and fixation duration. For embodied cognition, eye movements hold a central role in social cognitive processes via mechanisms that situate conceptualizations [36]. During the IAT, participants' attention – in terms of fixation duration – was focused on the pair that disconfirmed their implicit negative preference, i.e., black/good. These findings are in line with embodied cognition theories in that eye movements should increase in number and/or duration when psychological attributes are incompatible with cognitive processes [11,37]. Eye movements can work in concert with belief systems that underlie implicit attitudes [14,22,23].

Fixation duration has been found to positively correlate with task difficulty level [38], thus providing a valid measure to identify when attentional processing or cognitive load increases. These findings are also confirmed by recent studies showing that the difficulty in visual and cognitive processing of the scene modulates fixation durations [39–41] and microsaccades [33]. Considering the present research, higher attentional processing or cognitive load increases would occur when category/attribute pairs mismatch participant implicit prejudices. Other bio-behavioral measures, such as pupil dilation, Heart Rate (HR) or Galvanic Skin Response (GSR) have also been found to be valid measures

### References

- Crowne DP, Marlowe D (1960) A new scale of social desirability independent of psychopathology. J Consult Psychol 24: 349–354. doi: 10.1037/h0047358
- Paulhus DL (1991) Measurement and control of response bias. In: Robinson JP, Shaver PR, Wrightsman LS, editors. Measures of personality and social psychological attitudes. San Diego, CA: Academic Press. pp.17–59.
- Nisbett RE, Wilson TD (1977) Telling more than we can know: Verbal reports on mental processes. Psychol Rev 84: 231–259. doi: 10.1037/0033-295X.84.3.231
- Greenwald AG, McGhee DE, Schwartz JLK (1998) Measuring Individual Differences in Implicit Cognition: The Implicit Association Test. J Pers Soc Psychol 74: 1464–1480. doi: 10.1037/0022-3514.74.6.1464
- 5. Wittenbrink B, Schwarz N (2007) Implicit measures of attitudes. New York, NY: The Guilford Press.
- Field M, Munafò MR, Franken IHA (2009) A meta-analytic investigation of the relationship between attentional bias and subjective craving in substance abuse. Psychol Bull 135: 589–607. doi: 10.1037/a0015843
- Friese M, Bargas-Avila J, Hofmann W, Wiers RW (2010) Here's Looking at You, Bud: Alcohol-Related Memory Structures Predict Eye Movements for Social Drinkers With Low Executive Control. Soc Psychol Person 1: 143–151. doi: 10.1177/1948550609359945
- Mele ML, Federici S (2012) A psychotechnological review on eye-tracking systems: Towards user experience. Disabil Rehabil Assist Technol 7: 261–281. doi: 10.3109/17483107.2011.635326
- Mele ML, Federici S (2012) Gaze and Eye-Tracking Solutions for Psychological Research. Cogn Process 13: S261–265. doi: 10.1007/s10339-012-0499-z
- Mele ML, Federici S (2012) Looking at What One Believes: Investigation of the Relationship between Eye Movements and Implicit Associations. APPAC Archives 19: 1.
- Barsalou LW (1999) Perceptual symbol systems. Behav Brain Sci 22: 577–609. doi: 10.1017/S0140525X99532149

for identifying increased processing demands [42] and future research should therefore take into account the relationship between these other physiological measures and the IAT to better understand the relationship between arousal and cognitive load during the IAT, especially when category/attribute pairs mismatch participant implicit prejudices.

Because most people read from the upper left to the lower right [34], Study 1b systematically investigated the effect of lateralization on visual information processing. Results demonstrated a strong relationship between fixation number and lateralization leaving only fixation duration as a valid predictor of implicit attitudes. Consistent with previous salience research [20], lateralization was constrained by the strong saliency of the black/good pair that mismatched one's implicit prejudice.

Several other questions remain. These include, for example, whether the relationship between eye movements is consistent across other versions of the IAT, whether eye-tracking can be useful to gain insight into how we represent other social cognition concepts, and whether fixation number and not fixation duration is consistently influenced by the lateral presentation of those concepts. Given the importance of implicit representations in our understanding and evaluation of others and ourselves we see the use of eye-tracking methodologies as a useful tool to explore these issues.

### **Author Contributions**

Conceived and designed the experiments: SF MLM. Performed the experiments: MLM. Analyzed the data: MLM SF JLD. Contributed reagents/materials/analysis tools: MLM SF JLD. Contributed to the writing of the manuscript: MLM SF JLD. Lead the development of the original experimental idea: SF. Developed the experimental materials, did the data collection, did the initial data analysis: MLM. Did the initial data interpretation: MLM SF. Supervised the final analysis, supervised the final data interpretation: JLD. Drafted the first manuscript: MLM. Critically revised the manuscript: SF JLD. Approved the final submitted version: MLM SF JLD.

- 12. Gallese V (2003) The manifold nature of interpersonal relations: the quest for a common mechanism. Philos Trans R Soc Lond B Biol Sci 358: 517–528. doi:  $10.1098/\mathrm{rstb}.2002.1234$
- Casasanto D (2009) Embodiment of abstract concepts: good and bad in rightand left-handers. J Exp Psychol Gen 138: 351–367. doi: 10.1037/a0015854
- Niedenthal PM, Barsalou LW, Winkielman P, Krauth-Gruber S, Ric F (2005) Embodiment in Attitudes, Social Perception, and Emotion. Pers Soc Psychol Rev 9: 184–211. doi: 10.1207/s15327957pspr0903\_1
- Aarts H, Dijksterhuis A (2002) Category activation effects in judgment and behaviour: The moderating role of perceived comparability. Br J Soc Psychol 41: 123–138. doi: 10.1348/01446602165090
- Bargh JA, Chen M, Burrows L (1996) Automaticity of social behavior: Direct effects of trait construct and stereotype activation on action. J Pers Soc Psychol 71: 230–244. doi: 10.1037//0022-3514.71.2.230
- Kimmel HD, van Olst EH, Orlebeke JF, Division NATOSA (1979) The Orienting Reflex in Humans. Hillsdale, NJ: Erlbaum.
- Campbell BA, Wood G, McBride T (2011) Origins of Orienting and Defensive Responses: An Evolutionary Perspective. In: Lang PJ, Simons RF, Balaban M, editors. Attention and Orienting: Sensory and Motivational Processes. New York, NY: Routledge. pp.41–68.
- Sweller J, van Merrienboer JG, Paas FWC (1998) Cognitive Architecture and Instructional Design. Educ Psychol Rev 10: 251–296. doi: 10.1023/ A:1022193728205
- Parkhurst D, Law K, Niebur E (2002) Modeling the role of salience in the allocation of overt visual attention. Vision Res 42: 107–123. doi: 10.1016/ S0042-6989(01)00250-4
- Rohmer O, Louvet E (2009) Describing Persons With Disability: Salience of Disability, Gender, and Ethnicity. Rehabil Psychol 54: 76–82. doi: 10.1037/ a0014445
- Amodio DM, Devine PG (2006) Stereotyping and evaluation in implicit race bias: Evidence for independent constructs and unique effects on behavior. J Pers Soc Psychol 91: 652–661. doi: 0.1037/0022-3514.91.4.652

- Neumann R, Strack F (2000) "Mood contagion": The automatic transfer of mood between persons. J Pers Soc Psychol 79: 211–223. doi: 0.1037//0022-3514.79.2.211
- De Houwer J, Moors A (2010) Implicit measures: Similarities and differences. In: Gawronski B, Payne BK, editors. Handbook of Implicit Social Cognition: Measurement, Theory, and Applications. New York, NY: Guilford Publications. pp.176–193.
- Di Stasi LL, McCamy MB, Macknik SL, Mankin JA, Hooft N, et al. (2014)
   Saccadic Eye Movement Metrics Reflect Surgical Residents' Fatigue. Ann Surg 259: 824–829. doi: 10.1097/sla.000000000000260
- Di Stasi LL, Catena A, Cañas JJ, Macknik SL, Martinez-Conde S (2013) Saccadic velocity as an arousal index in naturalistic tasks. Neurosci Biobehav Rev 37: 968–975. doi: 10.1016/j.neubiorev.2013.03.011
- Di Stasi LL, Cabestrero R, McCamy MB, Ríos F, Catena A, et al. (2014) Intersaccadic drift velocity is sensitive to short-term hypobaric hypoxia. Eur J Neurosci 39: 1384–1390. doi: 10.1111/ejn.12482
- Di Stasi LL, McCamy MB, Catena A, Macknik SL, Cañas JJ, et al. (2013) Microsaccade and drift dynamics reflect mental fatigue. Eur J Neurosci 38: 2389–2398. doi: 10.1111/ejn.12248
- Siegenthaler E, Costela FM, McCamy MB, Di Stasi LL, Otero-Millan J, et al. (2014) Task difficulty in mental arithmetic affects microsaccadic rates and magnitudes. Eur J Neurosci 39: 287–294. doi: 10.1111/ejn.12395
- Johansen SA, Agustin JS, Skovsgaard H, Hansen JP, Tall M (2011) Low Cost vs. High-End Eye Tracking for Usability Testing. Human Factors in Computing Systems: CHI 2011. Vancouver, CA: ACM. pp.1177–1182. doi: 10.1145/ 1979742.1979744
- Greenwald AG, Nosek BA, Banaji MR (2003) Understanding and using the Implicit Association Test: I. An improved scoring algorithm. J Pers Soc Psychol 85: 197–216. doi: 10.1037/0022-3514.85.2.197
- Salvucci DD, Goldberg JH (2000) Identifying fixations and saccades in eyetracking protocols. Symposium on Eye Tracking Research & Applications: ETRA 2000. Palm Beach Gardens, FL: ACM. pp.71–78. doi: 10.1145/ 355017.355028

- McCamy MB, Otero-Millan J, Di Stasi LL, Macknik SL, Martinez-Conde S (2014) Highly informative natural scene regions increase microsaccade production during visual scanning. The Journal of Neuroscience 34: 2956– 2966. doi: 10.1523/jneurosci.4448-13.2014
- Durgin FH, Doyle E, Egan L (2008) Upper-left gaze bias reveals competing search strategies in a reverse Stroop task. Acta Psychol (Amst) 127: 428

  –448. doi: 10.1016/j.actpsy.2007.08.007
- De Kerckhove D, Lumsden CJ, editors (1988) The Alphabet and the Brain: The Lateralization of Writing. Berlin, DE: Springer-Verlag.
- Barsalou LW (2005) Situated Conceptualization. In: Cohen H, Lefebvre C, editors. Handbook of Categorization in Cognitive Science. Amsterdam, NL: Elsevier. pp.619–650.
- Chen M, Bargh JA (1999) Consequences of automatic evaluation: Immediate behavioral predispositions to approach or avoid the stimulus. Pers Soc Psychol Bull 25: 215–224. doi: 10.1177/0146167299025002007
- van Gog T, Kester L, Nievelstein F, Giesbers B, Paas F (2009) Uncovering cognitive processes: Different techniques that can contribute to cognitive load research and instruction. Comput Hum Behav 25: 325–331. doi: 10.1016/ i.chb.2008.12.021
- Henderson JM, Smith TJ (2009) How are eye fixation durations controlled during scene viewing? Further evidence from a scene onset delay paradigm. Visual Cognition 17: 1055–1082. doi: 10.1080/13506280802685552
- Henderson JM, Graham PL (2008) Eye movements during scene viewing: evidence for mixed control of fixation durations. Psychon Bull Rev 15: 566–573. doi: 10.3758/PBR.15.3.566
- Henderson JM, Olejarczyk J, Luke SG, Schmidt J (2014) Eye movement control during scene viewing: Immediate degradation and enhancement effects of spatial frequency filtering. Visual Cognition 22: 486–502. doi: 10.1080/ 13506285.2014.897662
- Van Gerven PW, Paas F, Van Merriënboer JJ, Schmidt HG (2004) Memory load and the cognitive pupillary response in aging. Psychophysiology 41: 167– 174. doi: 10.1111/j.1469-8986.2003.00148.x