

OPEN ACCESS

Citation: Silva SA, Silva SU, Ronca DB, Gonçalves VSS, Dutra ES, Carvalho KMB (2020) Common mental disorders prevalence in adolescents: A systematic review and meta-analyses. PLoS ONE 15(4): e0232007. https://doi.org/10.1371/journal.pone.0232007

Editor: Joel Msafiri Francis, University of the Witwatersrand, SOUTH AFRICA

Accepted: April 6, 2020

Published: April 23, 2020

Received: August 6, 2019

Copyright: © 2020 Silva et al. This is an open access article distributed under the terms of the Creative Commons Attribution License, which permits unrestricted use, distribution, and reproduction in any medium, provided the original author and source are credited.

Data Availability Statement: All relevant data are within the manuscript and its Supporting Information files.

Funding: The author(s) received no specific funding for this work.

Competing interests: The authors have declared that no competing interests exist.

RESEARCH ARTICLE

Common mental disorders prevalence in adolescents: A systematic review and metaanalyses

Sara Araújo Silva¹*, Simoni Urbano Silva², Débora Barbosa Ronca¹, Vivian Siqueira Santos Gonçalves¹, Eliane Said Dutra¹, Kênia Mara Baiocchi Carvalho^{1,2}

- 1 Graduate Program in Human Nutrition, University of Brasilia, Federal District, Brasilia, Brazil, 2 Graduate Program in Collective Health, University of Brasilia, Federal District, Brasilia, Brazil
- * silvanut@gmail.com

Abstract

An increasing number of original studies suggest the relevance of assessing mental health; however, there has been a lack of knowledge about the magnitude of Common Mental Disorders (CMD) in adolescents worldwide. This study aimed to estimate the prevalence of CMD in adolescents, from the General Health Questionnaire (GHQ-12). Only studies composed by adolescents (10 to 19 years old) that evaluated the CMD prevalence according to the GHQ-12 were considered. The studies were searched in Medline, Embase, Scopus, Web of Science, Lilacs, Adolec, Google Scholar, PsycINFO and Proquest. In addition, the reference lists of relevant reports were screened to identify potentially eligible articles. Studies were selected by independent reviewers, who also extracted data and assessed risk of bias. Meta-analyses were performed to summarize the prevalence of CMD and estimate heterogeneity across studies. A total of 43 studies were included. Among studies that adopted the cut-off point of 3, the prevalence of CMD was 31.0% (CI 95% 28.0–34.0; $I^2 =$ 97.5%) and was more prevalent among girls. In studies that used the cut-off point of 4, the prevalence of CMD was 25.0% (CI 95% 19.0–32.0; $I^2 = 99.8\%$). Global prevalence of CMD in adolescents was 25.0% and 31.0%, using the GHQ cut-off point of 4 and 3, respectively. These results point to the need to include mental health as an important component of health in adolescence and to the need to include CMD screening as a first step in the prevention and control of mental disorders.

Introduction

Common Mental Disorders (CMD) refer to depressive and anxiety disorders and are distinct from the feeling of sadness, stress or fear that anyone can experience at some moment in life. Despite some methodological differences in the epidemiological studies, it is estimated that 4.4% and 3.6% of the world adult population suffers from depressive and anxiety disorders, respectively [1]. CMD can affect health and quality of life, and it is noted that CMD affect people at an early age [2].

The Global Burden of Diseases, Injuries, and Risk Factors (GBD) study is a comprehensive study that evaluates incidence, prevalence, and years lived with disability (YLDs), which in its most recent study evaluated the period from 1990 to 2017 for 195 countries and territories, and identified that the burden of mental disorders is present for males and females and across all age groups. The findings of the GDB indicate that mental disorders have consistently formed more than 14% of age-standardized YLDs for nearly three decades, and have greater than 10% prevalence in all 21 GBD regions [3]. Mental disorders are not often correctly identified and have negative consequences on people's health.

At the population level the use of self-report psychiatric screening instruments, such as the General Health Questionnaire (GHQ), has been recommended to track CMD, also known as psychological distress/problems or psychiatric morbidity or non-psychotic mental illnesses [4]. The GHQ-12 is a short and self-report form to identify people with psychological distress or CMD [5,6]. This validated instrument comprising a multidimensional evaluation based in three factors: anxiety and depression, social dysfunctions and loss of confidence [7] and can be applied in individuals of different ages [8].

Adolescence, defined as a transitional phase between ages 10 and 19 [9] is generally perceived as a phase of life with no health problems. However, approximately 20% of adolescents experience a mental health problem, most commonly depression or anxiety [10].

Although there are preliminary data on the severity of these conditions among adolescents [11], there has been a lack of knowledge about the magnitude of CMD in adolescents worldwide. There was a systematic review of the global prevalence of CMD, published in 2014, which incorporated studies from 1980 to 2013 that surveyed people aged 16 to 65 and using diagnostic criteria other than GHQ. In addition, from this study it was not possible to identify the prevalence of CMD in adolescents [12]. In this context, a systematic review of the literature was carried out to estimate the prevalence of CMD in adolescents around the world, from item 12 of the GHQ.

Materials and methods

This systematic review followed the Preferred Reporting Items for Systematic Review and Meta-analyses PRISMA checklist [13] and for meta-analyses followed Meta-analysis of Observational Studies in Epidemiology (MOOSE) [14] guidelines.

Protocol and registration

The systematic review protocol was registered in the International Prospective Register of Systematic Reviews (PROSPERO), registration number CRD42018094763.

Eligibility criteria

The present study included observational studies. Only studies that assessed the prevalence of CMD according to GHQ-12 in adolescents (10 to 19 years old) were considered for retention. In studies that evaluated adolescents and also individuals outside the age group of interest for this review, an attempt was made to identify only those eligible through the information contained in the article or by contacting authors.

Moreover, no restrictions of language, publication date or status were applied. Studies of specific groups such as obese or diabetic individuals, adolescents in treatment of any health condition, college students, people who had traumatic experiences, pregnant teenagers and people with physical disabilities were not eligible. The ineligibility criterion considered those conditions that predispose to a higher risk of CMD, such as life events that presumably increase the chances of having feelings of stress, depression or anxiety. For example, among college students depression rates could be substantially higher than those found in the general

population, probably because they experience moments of stress related to studies or future choices involving the profession phase of life [15]. Systematic reviews, interventional studies or ecological estimates were also not included.

Information sources

A systematic search of the following databases was conducted to identify relevant studies: Medline, Embase, Scopus, Web of Science, Lilacs and Adolec. A partial grey literature search was also performed in Google Scholar, PsycINFO and Proquest Dissertation and Theses. The Google Scholar search was limited to the first 200 most relevant articles. The search was conducted on December 1, 2018 and updated in April 1, 2019. Additional articles, were hand-searched in selected articles to identify potentially eligible studies not retrieved by the database search. The search strategy was reviewed by two researchers, one of them with extensive experience in systematic reviews, according to the criteria of the checklist of the Peer Review of Electronic Search Strategies (PRESS checklist) [16].

The following strategy was adapted for the databases: (Adolescent OR Teenager OR Child OR Young OR Teen OR Youth OR Juvenile OR Adolescence OR Younger) AND ("General Health Questionnaire" OR GHQ OR GHQ-12) AND ("common mental disorders" OR CMD OR Anxiety OR anxious OR depression OR dysthymia OR "generalized anxiety disorder" OR "panic disorder" OR phobia OR "social anxiety disorder" OR "obsessive-compulsive disorder" OR "mental disorder" OR "mental health" OR "Psychological stress" OR "Life Stress" OR "Psychologic Stress" OR "Mental suffering" OR Anguish OR "Emotional stress") AND (Survey OR "Cross-sectional studies" OR Prevalence OR frequency OR "Cross-sectional" OR Observational). More information on the search strategies is provided in S1 Appendix. The Covidence Software (Cochrane Collaboration software®, Melbourne, Australia) was used to remove duplicate references and for the screening procedure, applied independently.

Data collection process

The study selection process was carried out in two stages. First, the articles were selected based on their titles and abstracts, followed by a full text assessment. These two stages were carried by two independent authors (SAS and SUS) and the records that did not meet the inclusion criteria were discarded. The disagreements were resolved by consensus and counted on the participation of a third author (DBR).

Data were extracted in duplicate by authors and discrepancies were resolved by consensus. The following data were collected: authors, year of publication, year of research, country, study design, age (mean or range), sample size (sex), GHQ cut-off point and outcome of the studies (prevalence of CMD). The corresponding authors of the studies were contacted (at least two attempts of contact) in case of unavailable data.

The 12-item version of the GHQ has psychometric properties comparable to those of the longer versions of the questionnaire and the items of this instrument describe positive and negative aspects of mental health in the last two weeks and present a scale with four response options. The difference in the scale for positive and negative items indicates that the higher the score, the higher level of psychiatric disorders. The studies show great variation in the scoring methods for the GHQ, with scales ranging from zero to 12 or zero to 36.

Risk of bias within individual studies

The critical appraisal tool, recommended by The Joanna Briggs Institute for cross-sectional studies, was used to assess the risk of bias. The purpose of this appraisal is to assess the methodological quality of a study and to determine the possibility of bias in its design, conduct and

analysis. This instrument consists of nine questions answered as "yes", "no", "unclear", or "not applicable" [17].

For this study, when all items were answered "yes", the risk of bias were considered low, and if any item were classified as "no" or "unclear", a high risk of bias were expected. No scores were assigned; results were expressed by the frequency of each classification of the evaluation parameters. These ratings were not used as a criterion for study eligibility.

Summary measures and data analysis

The primary outcome was the prevalence of CMD, with a confidence interval of 95% (CI 95%). We estimated the summary measures for the total population and subgroups defined by sex, risk of bias and income level according to the World Bank classification [18]. The meta-analyses were calculated using a random-effect model and weighed by the inverse of the variance. The heterogeneity was evaluated by the Chi-square test with significance of p<0.10, and its magnitude was determined by the I-squared (I^2) [19].

Meta-regressions were performed in order to identify possible causes of heterogeneity using the Knapp and Hartung test [20] with the following variables: risk of bias, sample size, proportion of female adolescent, year of study and income level. The small-study effect by visual inspection of the funnel graph and Egger's test [21] was also evaluated.

Analyzes were performed with the "Metaprop" command of the Stata software (version 14.0), adopting p<0.05.

Results

Study selection

A total of 6 351 articles were initially found in the nine electronic databases, including grey literature. After removing the duplicates, the titles and abstracts of 3 783 articles were screened, and 197 potentially relevant studies were selected for full-text reading. An additional record was selected from the reference lists of the fully read articles. A total of 126 articles were excluded for nominated reasons (see \$1 Table). Forty-three studies (reported in 72 articles) [22–93] were therefore selected for inclusion in this review. The screening process is detailed in Fig 1.

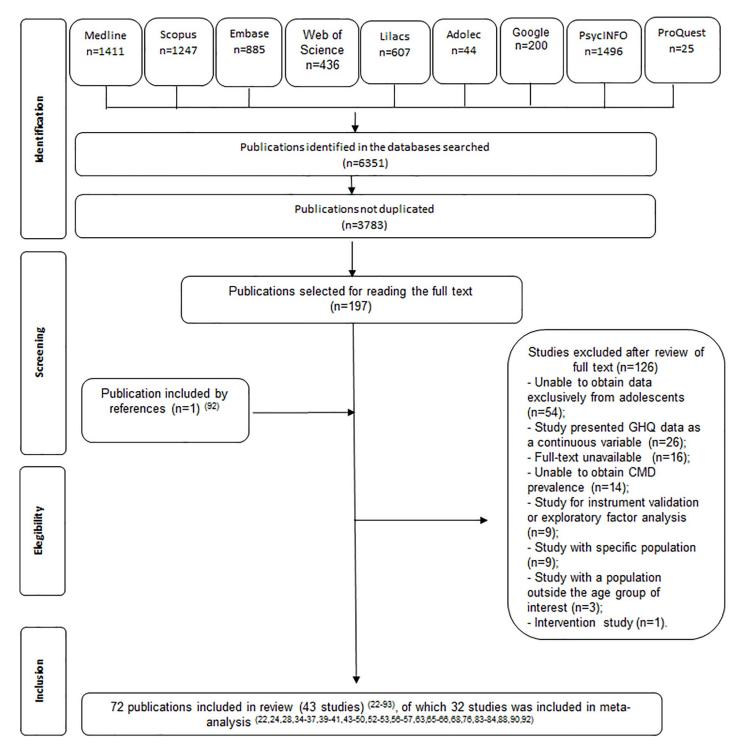
Study characteristics

Table 1 shows a summary of the study characteristics. A total of 43 studies (200 980 participants; 19 countries) were included. The CMD prevalence studies were conducted in Asia [26,27,34,39,40,45,48-50,52-54,57,70,89,90], America [38,41,44,84], Africa [22], Europe [24,28,32,35-37,43,46,47,56,63,65,68,71,76,88,92] and Oceania [66,83]. The majority of studies (n=33) had a cross-sectional design.

For the purpose of comparing the studies, we selected only those that presented the score scale from zero to 12, totaling 32 studies classified by 3 or 4 diagnostic cut-off points. Thus for the set of studies that adopted the cut-off point of 3 or more symptoms of the GHQ-12, the sample size varied from 145 adolescents in India [45] to 74 589 in Brazil [41], these studies included 96 842 adolescents between the ages of 12 and 19 years. In the set of studies with cut-off point of 4 or more symptoms, it ranged from 90 adolescents in Malaysia [90] to 17 920 in Japan [57] and the total sample was 79 892 adolescents aged 12 to 19 years.

Results of individual studies and synthesis of results

Only six (18.8%) studies were considered to be of low risk of bias. Considering that the GHQ is a self-administered instrument composed of validated questions and translated in several



 $\textbf{Fig 1. Flow chart of systematic review procedure for illustrating search results, selection and inclusion of studies.} \\ \texttt{^*Adapted from PRISMA.} \\$

languages, the parameter that deals with the identification of the outcomes measured in a valid way was met by all the studies.

Table 1. Summary of characteristics of included studies.

Author, year	Year of research	Country	Study design	Age (mean or range)	Sample size (sex)	GHQ ^α cut-off point	
Amoran, 2005 ¹	NI	Nigeria	Cross- sectional	15 to 19	197	3 ^b	
Arun, 2009	NI	India	Cross- sectional	12 to 19	12 to 19 2 402 (boys = 1 371; girls = 1 031)		
Augustine, 2014	2009–2010	India	Cross- sectional	15 to 19	145 (all boys)	3 ^b	
Ballbè, 2015 ²	2011–2012	Spain	Cross- sectional	15 to 19	740 (boys = 396; girls = 344)	3 ^b	
Bansal, 2009	NI	NI	Cross- sectional	NI (9th grade students)	125	14 ^c	
Cheung, 2011	NI	China	Cross- sectional	14.70±2.02	719 (boys = 434; girls = 285)	11 ^c	
Czaba£a, 2005³	2002	Poland	Cross- sectional	13.8	1 123 (boys = 521; girls = 600)	3 ^b	
Dzhambov, 2017 ⁴	2016	Bulgaria	Cross- sectional	15 to 19	557 (boys = 408; girls = 149)	3 ^b	
Emami, 2007	2004	Iran	Cross- sectional	17 to 18	4 310 (boys = 1 923; girls = 2 387)	7 ^b	
Fernandes, 2013	2006	India	Cross- sectional	16 to 18	1 488	5 ^b	
Gale, 2004 ⁵	1986	United Kingdom	Longitudinal	16 (range not available)	5 187 (boys = 2 222; girls = 2 965)	3 ^b	
Gecková, 2003 ⁶	1998	Slovakia	Cross- sectional	15 (range not available)	2 616 (boys = 1 369; girls = 1 243)	2/3 ^{b,c}	
Glendinning, 2007	2002–2003	Russia	Cross- sectional	14 to 15	626	4^{b}	
Gray, 2008	1998 and 2003	United Kingdom	Cross- sectional	13 to 15	1 253	4^{b}	
Green, 2018	2017–2013	United Kingdom	Longitudinal	16 (range not available)	1 204 (boys = 619; girls = 585)	3 ^b	
Hamilton, 2009	2005	Canada	Cross- sectional	12 to 19	4 078 (boys = 2 092; girls = 1 986)	6 ^b	
Hori, 2016	2011	Japan	Cross- sectional	12 to 19	744 (boys = 373; girls = 371)	4^{b}	
Kaneita, 2009	2004	Japan	Longitudinal	13 to 15	13 to 15 516 (boys = 294; girls = 222)		
Lopes, 2016 ⁷	2013–2014	Brazil	Cross- sectional	12 to 17	74 589 (boys = 33 364; girls = 41 225)	3 ^b	
Mäkelä, 2015	2008	Finland	Cross- sectional	15 to 19	225 (boys = 102; girls = 123)	4^{b}	
Mann, 2011	2007	Canada	Cross- sectional	12 to 19	12 to 19 3 311 (boys = 1 566; girls = 1 745)		
McNamee, 2008	2005	Ireland	Cross- sectional	16 (range not available) 868 (boys = 352; girls = 516)		4^{b}	
Miller, 2018	2018	United Kingdom	Longitudinal	13 to 17 407 (boys = 204; girls = 203)		$4^{\rm b}$	
Munezawa, 2009	NI	Japan	Cross- sectional	12 to 14 916 (boys = 568; girls = 348)		4^{b}	
Nakazawa, 2011	2008	Japan	Cross- sectional	12 to 15 4 864 (boys = 2,429; girls = 2,435)		4^{b}	
Nishida, 2008 ⁸	2006	Japan	Cross- sectional	12 to 15 4 894 (boys = 2 523; girls = 2 371)		$4^{\rm b}$	
Nur, 2012	2009–2010	Turkey	Cross- sectional	15 to 19	244 (all girls)	4^{b}	

(Continued)

Table 1. (Continued)

Author, year	Author, year Year of research Country Study design Age (mean or range)		Age (mean or range)	Sample size (sex)	GHQ ^α cut-off point	
Ojio, 2016	2006	Japan	Cross- sectional	12 to 18	15 637 (boys = 7 953; girls = 7 684)	4^{b}
Oshima, 2010 ⁹	2009	Japan	Cross- sectional	12 to 18	341 (boys = 173; girls = 168)	5 ^b
Oshima, 2012 ¹⁰	2008–2009	Japan	Cross- sectional	12 to 18	17 920 (boys = 8 886; girls = 9 034)	4^{b}
Padrón, 2012 ¹¹	2008–2009	Spain	Cross- sectional	15 to 17	4 054 (boys = 1 951; girls = 2 103)	3 ^b
Pisarska, 2011	2004	Poland	Cross- sectional	15 to 16	722 (boys = 383; girls = 335)	3 ^b
Rickwood, 1996	1994	Australia	Longitudinal	16 to 19	4 163 (boys = 1 988; girls = 2 175)	4^{b}
Rothon, 2012 ¹²	2005	United Kingdom	Longitudinal	14 to 15	13 539 (boys = 7 852; girls = 7 579)	4^{b}
Roy, 2014	2009–2010	India	Cross- sectional	14 to 15 (around 80% of sample)	400 (boys = 200; girls = 200)	15 ^c
Sweeting, 2009 ¹³	1987	United Kingdom	Longitudinal	15.8±3.5 months	505	2/3; 3/4;4/5 ^b
Sweeting, 2009 ¹³	1999	United Kingdom	Longitudinal	15.5±3.6 months	2 196	2/3; 3/4;4/5 ^b
Sweeting, 2009 ¹³	2006	United Kingdom	Longitudinal	15.5±3.8 months	onths 3 194	
Thomson, 2018 ¹⁴	1991–2014	United Kingdom	Cross- sectional	16 to 19 11 397 (boys = 5 376; girls = 021)		4^{b}
Trainor, 2010	2001	Australia	Longitudinal	13 to 17	947 (boys = 390; girls = 557)	4^{b}
Trinh, 2015 ¹⁵	2009	Canada	Cross- sectional	15,8	2 660 (boys = 1 236; girls = 1 397)	3 ^b
Van Droogenbroeck, 2018	2008	Belgium	Cross sectional	15 to 19	680 (boys = 341; girls = 339)	4^{b}
Yusoff, 2010	NI	Malaysia	Cross- sectional	16 (range not available)	90 (boys = 40; girls = 50)	4^{b}

NI: Not informed.

https://doi.org/10.1371/journal.pone.0232007.t001

 $^{^{\}alpha}\text{GHQ}\textsc{:}$ General Health Questionnaire, 12 items.

^bThe score range was 0−12.

^cThe score range was 0–36.

¹Amoran, 2007

²(Basterra, 2017; Gotsens, 2015)

³Bobrowski, 2007

⁴Dzhambov, 2018

⁵(Steptoe, 1996; Collishaw, 2010; Morgan, 2012)

⁶Gecková, 2004

⁷Telo, 2018

⁸Nishida, 2010

⁹Yamasaki, 2018

 $^{^{10}(\}mbox{Kinoshita}, 2011;$ Ando, 2013; Shiraishi, 2014; Kitawaga, 2017; Morokuma, 2017)

¹¹Padrón, 2014

¹²Hale, 2014

¹³(West, 2003; Young, 2004; Sweeting, 2008; Sweeting 2010)

¹⁴(Fagg, 2008; Lang, 2011; Maheswaran, 2015; Pitchfort, 2016 and 2018)

 $^{^{15}(\}mbox{Hamilton}, 2011; \mbox{Arbour-Nicitopoulos}, 2012; \mbox{Isaranuwatchai}, 2014).$

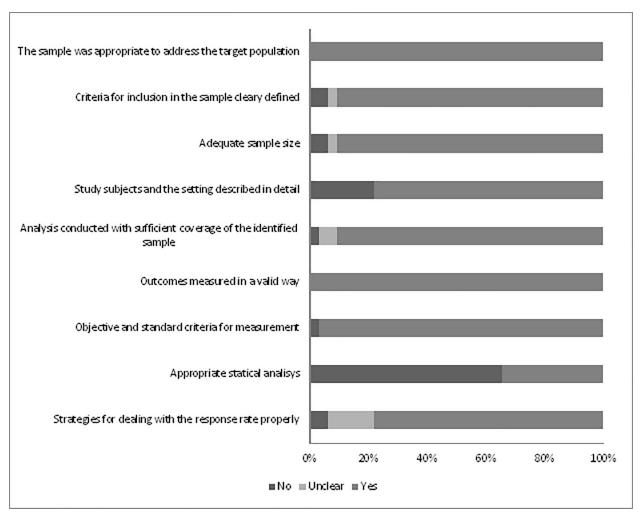


Fig 2. Risk of bias in the included studies (The Joanna Briggs Institute Critical Appraisal checklist for prevalence studies).

Two parameters were not met by most studies: (1) appropriate statistical analysis; and (2) study subjects and the setting described in detail (Fig 2 and Table 2). It is important to emphasize that the critical appraisal tool recommends that the numerator and the denominator be clearly reported, and that the percentages should be given with confidence intervals, so in the methods section there must be enough details to identify the analytical technique used and how specific variables were measured in the study. In addition, the study sample should be described in enough detail so that other researchers can determine if it is comparable to the population of interest to them. It is worth mentioning that some studies have reported the year of data collection and characteristics of the study population.

Results of individual studies

Among those that adopted the cut-off point of 3 or more symptoms, the prevalence of CMD was 31.0% (CI95% 28.0–34.0; $I^2 = 97.5\%$). In studies that used the cut-off point of 4 or more symptoms, the prevalence of CMD was 25.0% (CI 95% 19.0–32.0; $I^2 = 99.8\%$) (Fig 3). In the subgroup analysis, the heterogeneity remained high and it was observed that CMD is higher in female adolescents when considered the cut-off point 3 (Table 3).

Table 2. Risk of bias for each individual study assessed by Joanna Briggs Institute critical appraisal checklist for prevalence studies.

Studies	Criteria									
	1*	2*	3*	4*	5*	6*	7*	8*	9*	
Amoran, 2005	Y	Y	N	Y	U	Y	Y	N	Y	
Arun, 2009	Y	Y	Y	Y	Y	Y	Y	N	Y	
Augustine, 2014	Y	Y	Y	N	Y	Y	Y	N	U	
Ballbè, 2015	Y	Y	Y	Y	Y	Y	Y	N	Y	
Czaba£a, 2005	Y	Y	Y	Y	Y	Y	Y	N	Y	
Droogenbroeck, 2018	Y	Y	Y	Y	Y	Y	Y	Y	N	
Dzhambov, 2017	Y	Y	Y	Y	N	Y	Y	N	Y	
Fagg, 2008	Y	Y	Y	Y	Y	Y	Y	N	Y	
Gale, 2004	Y	Y	Y	Y	Y	Y	Y	N	Y	
Glendinning, 2007	Y	Y	Y	Y	Y	Y	Y	N	Y	
Green, 2018	Y	Y	Y	Y	Y	Y	Y	Y	U	
Hori, 2016	Y	Y	Y	Y	Y	Y	Y	N	Y	
Kaneita, 2009	Y	Y	Y	Y	Y	Y	Y	N	Y	
Lopes, 2016	Y	Y	Y	Y	Y	Y	Y	Y	Y	
Mäkelä, 2014	Y	U	Y	N	Y	Y	Y	N	Y	
Mann, 2011	Y	Y	Y	Y	Y	Y	Y	Y	Y	
McNamee, 2008	Y	Y	Y	N	Y	Y	Y	N	N	
Miller, 2018	Y	Y	Y	N	Y	Y	Y	Y	U	
Munezawa, 2009	Y	Y	Y	N	Y	Y	Y	Y	Y	
Nakazawa, 2011	Y	Y	Y	N	Y	Y	Y	N	Y	
Nishida, 2008	Y	Y	Y	Y	Y	Y	Y	N	Y	
Nur, 2012	Y	Y	Y	Y	Y	Y	Y	Y	Y	
Ojio, 2016	Y	Y	Y	Y	Y	Y	Y	N	Y	
Oshima, 2012	Y	N	N	Y	Y	Y	Y	Y	Y	
Padrón, 2012	Y	Y	Y	Y	Y	Y	Y	Y	Y	
Pisarska, 2011	Y	Y	Y	Y	Y	Y	Y	Y	Y	
Rothon, 2012	Y	Y	Y	Y	Y	Y	Y	N	Y	
Thomson, 2018	Y	Y	Y	Y	U	Y	Y	N	U	
Trainor, 2010	Y	Y	Y	Y	Y	Y	Y	N	U	
Trinh, 2015	Y	Y	Y	Y	Y	Y	Y	Y	Y	
Yusoff, 2010	Y	N	U	N	Y	Y	N	N	Y	
Rickwood, 1996	Y	Y	Y	Y	Y	Y	Y	N	Y	

^{*}Y = Yes, N = No, U = Unclear, NA = Not applicable

In the meta-regression, the high heterogeneity could not be explained by the studied variables: sex, income level and year of publication (p>0.05; data not shown).

 $^{^{1^{\}ast}} \mathrm{The}$ sample was appropriate to address the target population

 $^{^{2^{\}ast}}\mathrm{Criteria}$ for inclusion in the sample cleary defined

^{3*}Adequate sample size

 $^{^{4^{\}ast}}\mathsf{Study}$ subjects and the setting described in detail

 $^{^{5^{\}ast}}$ Analysis conducted with sufficient coverage of the identified sample

 $^{^{6^{\}ast}}\textsc{Outcomes}$ measured in a valid way

 $^{^{7^{\}ast}}\textsc{Objective}$ and standard criteria for measurement

^{8*}Appropriate statistical analysis

^{9*}Strategies for dealing with the response rate properly

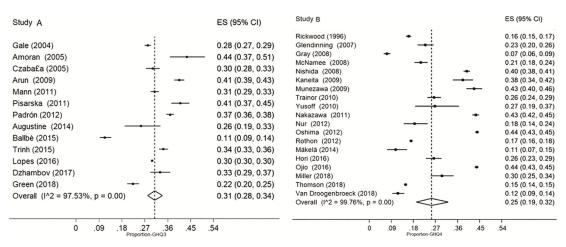


Fig 3. Common mental disorders prevalence in adolescents in studies with cut-off point 3 or more symptoms (A) and cut-off point 4 or more symptoms (B).

The funnel graph was able to show the asymmetry between the studies, with greater representation of large studies (Fig 4). Graph A shows the studies that adopted cut-off point 3 and graph B, those that used cut-off point 4. Both illustrate that there is an effect of small studies and these findings were confirmed by the Egger's Test (p<0.001).

Table 3. Prevalence of common mental disorders, by subgroups, in adolescents.

Subgroups	Number of studies	Number of participants	Prevalence (%)	Confidence interval 95%	I ² (%)
Cut-off 3 or more sympt	oms				
Sex					
Male	10	42 192	23.0	21.0-26.0	92.9*
Female	9	50 863	38.0	34.0-42.0	96.9*
Risk of bias					
High	8	11 506	32.0	29.0-35.0	97.3*
Low	5	85 336	30.0	17.0-45.0	98.2*
Income Level					
High income	8	19 247	29.0	24.0-34.0	98.0*
Low income	5	79 745	35.0	28.0-41.0	96.9*
Cut-off 4 or more sympt	oms				
Sex					
Male	9	26 006	14.0	7.0-22.0	99.6*
Female	9	26 881	27.0	15.0-40.0	99.8*
Risk of bias					
High	18	79 648	26.0	19.0-33.0	99.8*
Low	1	244	18.0	14.0-24.0	-
Income Level					
High income	16	78 932	26.0	19.0-33.0	99.8*
Low income	3	960	22.0	18.0-26.0	-

 $^{^{*}}p < 0.001.$

https://doi.org/10.1371/journal.pone.0232007.t003

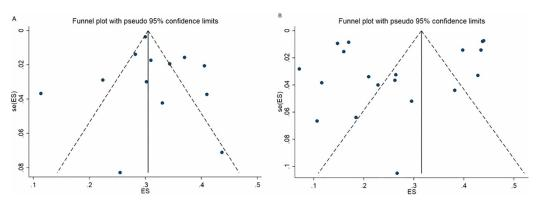


Fig 4. Funnel graph on the prevalence of common mental disorders in adolescents in studies with cut-off point 3 or more symptoms (A) and cut-off point 4 or more symptoms (B). Egger's test: p<0.001.

Discussion

This systematic review was able to reveal the magnitude of CMD in adolescents from all over the world. When presented at this stage of life, CMD can have negative consequences throughout the future years. The problem is common and worrying, so much has been widely studied since the 1980s [12] however, they refer to studies with diverse populations and with different ways of identification of CMD.

Mental health can be influenced by several factors. Socioeconomic characteristics [38,94–97]; characteristics of lifestyle [43,56,64,83,98–100] [43] and also characteristics related to affective relationships [101–103], have been the focuses of studies already performed in adolescents.

Our meta-analysis revealed that very large studies were conducted in Japan and United Kingdom. It was reported that children and adolescents in Japan have greater depressive tendencies and this condition may be growing each year in several countries [104]. In the United Kingdom, the assessment and monitoring of psychological distress among adolescents is a common practice and generally performed in longitudinal studies for more than two decades [105]. The evidence indicates that the relationship between culture or personal values and mental disorders differs across cultures and age groups [106]. An approach that takes into account the differences in social and cultural contexts is necessary to understand the occurrence and phenomenology of CMD in epidemiological studies, since there is a relationship between them but that needs to be better clarifies in future studies.

Although with some degree of methodological issue in most studies, since less than 20% of the studies presented low risk of bias, the results of this study indicate that CMD affect girls more, considering only the studies that adopted cut-off point 3. Permanent concern with physical appearance, body dissatisfaction, exposure to sexualization may be one of the reasons that affect girls' mental health [107].

Another factor that apparently influences the presence of CMD is income level. Even though the results presented in this systematic review showed no difference between income level of the countries and CMD, further studies with this focus are needed in order to deepen the knowledge about the subject. Longitudinal studies such as the British Household Panel Survey (BHPS) and Longitudinal Study of Young People in England (LYSPE) demonstrate the impact of economic recession and poverty in populations by strong associations between socioeconomic variables and health outcomes [76,108–111].

Although the GHQ is a validated instrument for detecting CMD, the scoring scale and cutoff point are not consensual, which impairs comparison among studies. Meta-analyses in the present study were based on cut-off points 3 and 4, since they were more frequent among the studies.

In relation to age, studies are commonly defined to be representative of the population aged 15 years or more, however, it is also important to investigate the phenomenon of CMD among the younger population (10 to 14 years), since global epidemiological data consistently report that up to 20% of children and adolescents suffer from a disabling mental illness [112]. Particular attention should be paid to the most vulnerable adolescent population in order to create strategies based on scientific evidence [113]. This systematic review revealed the severity of the problem by the worldwide high prevalence of CMD among adolescents, using a standardized criterion of measurement, the GHQ-12.

Study limitations

In this review some of the eligible studies showed association data and did not present the prevalence and the respective confidence intervals, nor did they present the description of the evaluated population. It is possible that this review did not include all relevant publications, either because the articles did not present sufficient information or because the authors were not located or, finally, because of unanswered communication attempts.

It is observed that the different cut-off points for the GHQ-12 adopted in the original studies were a complicating factor in the identification of cases of CMD and in the comparison among studies. Even if measures were taken to combine studies that were as comparable as possible, this review included studies conducted at different times and places and with varying methodologies. These characteristics are revealed in the heterogeneity between the studies, typically found in cross-sectional studies and, therefore, we performed a subgroup analysis and a meta-regression, but without success.

Strengths of the study

In the elaboration of this systematic review, some steps were considered as the registration of protocol in PROSPERO, the use of the PRESS checklist, blind selection of studies, the adoption of updated analytical methods and a search strategy that enabled the capture of a large numbers of studies. An extensive search for studies was carried out in the literature sources, the grey literature, and the reference lists of the eligible articles. When necessary, the authors of potentially eligible studies were contacted to obtain extra data to carry out the meta-analyses. Moreover, this systematic review followed the PRISMA tool guide and the Meta-analysis of Observational Studies in Epidemiology (MOOSE) [14].

Conclusion

The global prevalence of CMD in adolescents was 25.0% and 31.0%, using the GHQ cut-off point of 4 and 3, respectively. CMD was more prevalent among girls when observing studies that adopted a 3 cut-off point. These results point to the need to include mental health as an important component of health in adolescence and to the need to include CMD screening as a first step in the prevention and control of mental disorders.

Supporting information

S1 Appendix. PRISMA checklist. (DOC)

S2 Appendix. Search strategy and databases. (DOC)

S1 Table. Details of excluded studies.

(DOC)

S1 Data.

(XLSX)

Author Contributions

Conceptualization: Sara Araújo Silva, Simoni Urbano Silva, Vivian Siqueira Santos Gonçalves, Kênia Mara Baiocchi Carvalho.

Data curation: Sara Araújo Silva, Simoni Urbano Silva, Débora Barbosa Ronca.

Formal analysis: Sara Araújo Silva, Vivian Siqueira Santos Gonçalves.

Methodology: Sara Araújo Silva, Simoni Urbano Silva, Débora Barbosa Ronca.

Project administration: Eliane Said Dutra, Kênia Mara Baiocchi Carvalho.

Supervision: Kênia Mara Baiocchi Carvalho.

Writing - original draft: Sara Araújo Silva.

Writing – review & editing: Sara Araújo Silva, Simoni Urbano Silva, Débora Barbosa Ronca, Vivian Siqueira Santos Gonçalves, Eliane Said Dutra, Kênia Mara Baiocchi Carvalho.

References

- World Health Organization. Depression and other common mental disorders: global health estimates. WHO World Heal Organ [Internet]. 2017;1–24. Available from: http://apps.who.int/iris/bitstream/ 10665/254610/1/WHO-MSD-MER-2017.2-eng.pdf
- UNICEF. The United NAtions Childre's Fund. Adolescence: A Time That Matters [Internet]. 2002.
 7–44 p. Available from: www.unicef.org
- James SL, Abate D, Abate KH, Abay SM, Abbafati C, Abbasi N, et al. Global, regional, and national incidence, prevalence, and years lived with disability for 354 diseases and injuries for 195 countries and territories, 1990–2017: a systematic analysis for the Global Burden of Disease Study 2017. Lancet. 2018; 392(10159):1789–858. https://doi.org/10.1016/S0140-6736(18)32279-7 PMID: 30496104
- Goldberg D. A bio-social model for common mental disorders. Acta Psychiatr Scand Suppl. 1994; 385:66–70. https://doi.org/10.1111/j.1600-0447.1994.tb05916.x PMID: 7740974
- Goldberg DP, Gater R, Sartorius N, Ustun TB, Piccinelli M, Gureje O, et al. The validity of two versions of the GHQ in the WHO study of mental illness in general health care. Psychol Med. 1997; 27(1):191– 7. https://doi.org/10.1017/s0033291796004242 PMID: 9122299
- Gnambs T, Staufenbiel T. The structure of the General Health Questionnaire (GHQ-12): two metaanalytic factor analyses. Health Psychol Rev [Internet]. 2018; 12(2):179–94. Available from: https://doi.org/10.1080/17437199.2018.1426484 PMID: 29325498
- Graetz B. Multidimensional properties of the General Health Questionnaire. Soc Psychiatry Psychiatr Epidemiol. 1991; 26(3):132–8. https://doi.org/10.1007/bf00782952 PMID: 1887291
- Goldberg D; Rickels K; Downing R. and Hesbacher P. A comparison of two psychiatric screening tests. Br J Psychiatry. 1976;
- 9. World Health Organization. Adolescence: The Critical Phase. World Health Organization; 1997.
- World Health Organization. Adolescent mental health—Mapping actions of nongovernmental organizations and other international development organizations. WHO World Heal Organ. 2012; 50.
- World Health Organization. Mental health atlas. Bulletin of the World Health Organization. 2014. 76
- Steel Z, Marnane C, Iranpour C, Chey T, Jackson JW, Patel V, et al. The global prevalence of common mental disorders: A systematic review and meta-analysis 1980–2013. Int J Epidemiol. 2014; 43 (2):476–93. https://doi.org/10.1093/ije/dyu038 PMID: 24648481

- 13. Moher D, Liberati A, Tetzlaff J, Altman DG, Altman D, Antes G, et al. Preferred reporting items for systematic reviews and meta-analyses: The PRISMA statement. PLoS Med. 2009; 7(9):889–96.
- Stroup DF, Berlin JA, Morton SC, Olkin I, Williamson GD, Rennie D, et al. Meta-analysis of observational studies in epidemiology: A proposal for reporting. J Am Med Assoc. 2000; 283(15):2008–12.
- Ibrahim AK, Kelly SJ, Adams CE, Glazebrook C. A systematic review of studies of depression prevalence in university students. J Psychiatr Res [Internet]. 2013; 47(3):391–400. Available from: https://doi.org/10.1016/j.jpsychires.2012.11.015 PMID: 23260171
- McGowan J, Sampson M, Salzwedel DM, Cogo E, Foerster V, Lefebvre C. PRESS Peer Review of Electronic Search Strategies: 2015 Guideline Statement. J Clin Epidemiol [Internet]. 2016; 75:40–6. Available from: https://doi.org/10.1016/j.jclinepi.2016.01.021 PMID: 27005575
- The Joanna Briggs Institute. The Joanna Briggs Institute Critical Appraisal tools for use in JBI Systematic Reviews—Checklist for Prevalence Studies. Crit Apprais Checkl Preval Stud. 2017; 7.
- 18. The World Bank Group. World Development Indicators 2017. 2017;10.
- Rodrigues C L, Ziegelmann P K. Metánalise: Um guia prático. Rev HCPA, editor. Rev HCPA [Internet]. 2010;(1):54. Available from: http://hdl.handle.net/10183/24862
- Knapp G, Hartung J. Improved tests for a random effects meta-regression with a single covariate. Stat Med. 2003; 22(17):2693–710. https://doi.org/10.1002/sim.1482 PMID: 12939780
- Sterne JAC, Sutton AJ, Ioannidis JPA, Terrin N, Jones DR, Lau J, et al. Recommendations for examining and interpreting funnel plot asymmetry in meta-analyses of randomised controlled trials. BMJ. 2011; 343(7818):1–8.
- 22. Amoran OE, Lawoyin TO, Oni OO. Risk factors associated with mental illness in Oyo State, Nigeria: A community based study. Ann Gen Psychiatry [Internet]. 2005; 4:19. Available from: https://doi.org/10.1186/1744-859X-4-19 PMID: 16372910
- Amoran O, Lawoyin T, Lasebikan V. Prevalence of depression among adults in Oyo State, Nigeria: A comparative study of rural and urban communities. Aust J Rural Health [Internet]. 2007 [cited 2018 Apr 23]; 15(3):211–5. Available from: http://onlinelibrary.wiley.com/doi/10.1111/j.1440-1584.2006.00794.x/full PMID: 17542795
- 24. Dzhambov A, Tilov B, Markevych I, Dimitrova D. Residential road traffic noise and general mental health in youth: The role of noise annoyance, neighborhood restorative quality, physical activity, and social cohesion as potential mediators. Environ Int [Internet]. 2017; 109(July):1–9. Available from: https://doi.org/10.1016/j.envint.2017.09.009 PMID: 28917129
- Dzhambov AM, Markevych I, Hartig T, Tilov B, Arabadzhiev Z, Stoyanov D, et al. Multiple pathways link urban green- and bluespace to mental health in young adults. Environ Res [Internet]. 2018; 166 (May):223–33. Available from: https://doi.org/10.1016/j.envres.2018.06.004 PMID: 29890427
- 26. Emami H, Ghazinour M, Rezaeishiraz H, Richter J. Mental Health of Adolescents in Tehran, Iran. J Adolesc Heal [Internet]. 2007 Dec [cited 2018 Apr 26]; 41(6):571–6. Available from: http://linkinghub.elsevier.com/retrieve/pii/S1054139X07002704
- 27. Fernandes AC, Hayes RD, Patel V. Abuse and other correlates of common mental disorders in youth: a cross-sectional study in Goa, India. Soc Psychiatry Psychiatr Epidemiol [Internet]. 2013 Apr [cited 2018 Apr 26]; 48(4):515–23. Available from: http://link.springer.com/10.1007/s00127-012-0614-6 PMID: 23111769
- 28. Gale CR, Martyn CN. Birth weight and later risk of depression in a national birth cohort. Br J Psychiatry. 2004; 184(January):28–33. https://doi.org/10.1192/bjp.184.1.28 PMID: 14702224
- Steptoe A, Butler N. Sports participation and emotional wellbeing in adolescents. Lancet. 1996; 347 (9018):1789–92. https://doi.org/10.1016/s0140-6736(96)91616-5 PMID: 8667922
- Collishaw S, Maughan B, Natarajan L, Pickles A. Trends in adolescent emotional problems in England: A comparison of two national cohorts twenty years apart. J Child Psychol Psychiatry Allied Discip [Internet]. 2010 [cited 2018 Apr 23]; 51(8):885–94. Available from: http://onlinelibrary.wiley.com/doi/10.1111/j.1469-7610.2010.02252.x/full
- Morgan Z, Brugha T, Fryers T, Stewart-Brown S. The effects of parent-child relationships on later life mental health status in two national birth cohorts. Soc Psychiatry Psychiatr Epidemiol [Internet]. 2012 Nov 12 [cited 2018 Apr 23]; 47(11):1707–15. Available from: https://link.springer.com/article/10.1007/ s00127-012-0481-1 PMID: 22327406
- Gecková A; Van Dijk JP, Stewart R; Groothoff J W; Post D. Influence of social support on health among gender and socio-economic groups of adolescents. Eur J Public Health [Internet]. 2003 [cited 2018 Apr 23]; 13(1):44–50. Available from: https://academic.oup.com/eurpub/article-abstract/13/1/44/ 488196 https://doi.org/10.1093/eurpub/13.1.44 PMID: 12678313

- **33.** Geckova AM, van Dijk JP, Zezula I, Tuinstra J, Groothoff JW, Post D. Socio-economic differences in health among Slovak adolescents. Soz Praventivmed. 2004; 49(1):26–35. https://doi.org/10.1007/s00038-003-2050-6 PMID: 15040126
- 34. Arun P, Chavan B. Stress and suicidal ideas in adolescent students in Chandigarh. Indian J Med Sci [Internet]. 2009; 63(7):281. Available from: http://www.indianjmedsci.org/text.asp?2009/63/7/281/55112 https://doi.org/10.4103/0019-5359.55112 PMID: 19700908
- Glendinning A, West P. Young people's mental health in context: Comparing life in the city and small communities in Siberia. Soc Sci Med. 2007; 65(6):1180–91. https://doi.org/10.1016/j.socscimed.2007.05.012 PMID: 17576031
- Gray L, Leyland AH. Overweight status and psychological well-being in adolescent boys and girls: A
 multilevel analysis. Eur J Public Health. 2008; 18(6):616–21. https://doi.org/10.1093/eurpub/ckn044
 PMID: 18663009
- Green M J; Stritzel H; Smith C; Popham F; Crosnoe R. Timing of poverty in childhood and adolescent health: Evidence from the US and UK. Soc Sci Med. 2018; 197:136–43. https://doi.org/10.1016/j. socscimed.2017.12.004 PMID: 29232621
- 38. Hamilton HA, Noh S, Adlaf EM. Perceived financial status, health, and maladjustment in adolescence. Soc Sci Med [Internet]. 2009 Apr [cited 2018 Apr 26]; 68(8):1527–34. Available from: http://linkinghub.elsevier.com/retrieve/pii/S0277953609000471 https://doi.org/10.1016/j.socscimed.2009.01.037 PMID: 19246144
- 39. Hori D, Tsujiguchi H, Kambayashi Y, Hamagishi T, Kitaoka M, Mitoma J, et al. The associations between lifestyles and mental health using the General Health Questionnaire 12-items are different dependently on age and sex: a population-based cross-sectional study in Kanazawa, Japan. Environ Health Prev Med. 2016; 21(6):410–21. https://doi.org/10.1007/s12199-016-0541-3 PMID: 27270412
- 40. Kaneita Y, Yokoyama E, Harano S, Tamaki T, Suzuki H, Munezawa T, et al. Associations between sleep disturbance and mental health status: A longitudinal study of Japanese junior high school students. Sleep Med [Internet]. 2009 Aug [cited 2018 Apr 23]; 10(7):780–6. Available from: https://doi.org/10.1016/j.sleep.2008.06.014 PMID: 19186103
- Lopes CS; Abreu GA; Santos DF; Menezes PR; Carvalho KMB; Cunha CF; et al. ERICA: Prevalence
 of common mental disorders in Brazilian adolescents. Rev Saude Publica. 2016; 50(supl 1):1s–9s.
- 42. Telo GH, Cureau F V, Lopes CS, Schaan BD. Common mental disorders in adolescents with and without type 1 diabetes: Reported occurrence from a countrywide survey. Diabetes Res Clin Pract [Internet]. 2018 Jan 1 [cited 2019 May 4]; 135:192–8. Available from: http://www.ncbi.nlm.nih.gov/pubmed/29155124 https://doi.org/10.1016/j.diabres.2017.10.027 PMID: 29155124
- 43. Makela P; Raitasalo K; Wahlbeck K. Mental health and alcohol use: A cross-sectional study of the Finnish general population. Eur J Public Health [Internet]. 2015 Apr 1 [cited 2018 Apr 26]; 25(2):225–31. Available from: https://academic.oup.com/eurpub/article-lookup/doi/10.1093/eurpub/cku133
- 44. Mann RE; Paglia-Boak A; Adlaf EM; Beitchman J; Wolfe D; Wekerle C; et al. Estimating the Prevalence of Anxiety and Mood Disorders in an Adolescent General Population: An Evaluation of the GHQ12. Int J Ment Health Addict [Internet]. 2011 Aug 27 [cited 2018 Apr 23]; 9(4):410–20. Available from: https://link.springer.com/article/10.1007/s11469-011-9334-5
- **45.** Augustine LF; Nair KM; Rao SF; Rao MV; Ravinder P; Balakrishna N; et al. Adolescent Life-Event Stress in Boys Is Associated with Elevated IL-6 and Hepcidin but Not Hypoferremia. J Am Coll Nutr. 2014; 33(5):354–62. https://doi.org/10.1080/07315724.2013.875417 PMID: 25302670
- **46.** McNamee H, Lloyd K, Schubotz D. Same sex attraction, homophobic bullying and mental health of young people in Northern Ireland. J Youth Stud. 2008; 11(1):33–46.
- **47.** Miller K, Wakefield J, Sani F. Identification with the school predicts better mental health amongst high school students over time. Educ Child Psychol. 2018;(Special issue):21–9.
- **48.** Munezawa T, Kaneita Y, Yokoyama E, Suzuki H, Ohida T. Epidemiological study of nightmare and sleep paralysis among Japanese adolescents. Sleep Biol Rhythms. 2009; 7(3):201–10.
- 49. Nakazawa N, Imamura A, Nishida A, Iwanaga R, Kinoshita H, Okazaki Y, et al. Psychotic-like experiences and poor mental health status among Japanese early teens. Acta Med Nagasaki [Internet]. 2011; 56(2):35–41. Available from: http://www.scopus.com/inward/record.url?eid=2-s2.0-84858141986&partnerID=tZOtx3y1
- 50. Nishida A, Tanii H, Nishimura Y, Kajiki N, Inoue K, Okada M, et al. Associations between psychotic-like experiences and mental health status and other psychopathologies among Japanese early teens. Schizophr Res [Internet]. 2008 Feb [cited 2018 Apr 26]; 99(1–3):125–33. Available from: https://doi.org/10.1016/j.schres.2007.11. 038 PMID: 18248792

- 51. Nishida A, Sasaki T, Nishimura Y, Tanii H, Hara N, Inoue K, et al. Psychotic-like experiences are associated with suicidal feelings and deliberate self-harm behaviors in adolescents aged 12–15 years. Acta Psychiatr Scand [Internet]. 2010 Apr [cited 2018 Apr 23]; 121(4):301–7. Available from: http://onlinelibrary.wiley.com/doi/10.1111/j.1600-0447.2009.01439.x/full PMID: 19614622
- 52. Nur N. The effect of intimate partner violence on mental health status among women of reproductive ages: A population-based study in a Middle Anatolian city. [Internet]. Journal of Interpersonal Violence Sage Publications; Nov 30, 2012 p. 3236–51. Available from: http://journals.sagepub.com/doi/10.1177/0886260512441255 PMID: 22550141
- **53.** Ojio Y, Nishida A, Shimodera S, Togo F, Sasaki T. Sleep duration associated with the lowest risk of depression/anxiety in adolescents. Sleep J Sleep Disord Res. 2016; 39(8):1555–62.
- 54. Oshima N, Nishida A, Fukushima M, Shimodera S, Kasai K, Okazaki Y, et al. Psychotic-like experiences (PLEs) and mental health status in twin and singleton Japanese high school students. Early Interv Psychiatry. 2010; 4(3):206–13. https://doi.org/10.1111/j.1751-7893.2010.00186.x PMID: 20712725
- 55. Yamasaki S, Usami S, Sasaki R, Koike S, Ando S, Kitagawa Y, et al. The association between changes in depression/anxiety and trajectories of psychotic-like experiences over a year in adolescence. Schizophr Res [Internet]. 2018; 195:149–53. Available from: https://doi.org/10.1016/j.schres.2017.10.019 PMID: 29055569
- 56. Ballbè M, Martínez-Sánchez JM, Gual A, Martínez C, Fu M, Sureda X, et al. Association of second-hand smoke exposure at home with psychological distress in the Spanish adult population. Addict Behav [Internet]. 2015 Nov [cited 2018 Apr 26]; 50:84–8. Available from: http://linkinghub.elsevier.com/retrieve/pii/S0306460315002087 https://doi.org/10.1016/j.addbeh.2015.06.020 PMID: 26111658
- 57. Oshima N, Nishida A, Shimodera S, Tochigi M, Ando S, Yamasaki S, et al. The Suicidal Feelings, Self-Injury, and Mobile Phone Use After Lights Out in Adolescents. J Pediatr Psychol [Internet]. 2012 Oct 1 [cited 2018 Apr 26]; 37(9):1023–30. Available from: https://academic.oup.com/jpepsy/article-lookup/doi/10.1093/jpepsy/jss072 PMID: 22728900
- 58. Kinoshita Y, Shimodera S, Nishida A, Kinoshita K, Watanabe N, Oshima N, et al. Psychotic-like experiences are associated with violent behavior in adolescents. Schizophr Res [Internet]. 2011 Mar [cited 2018 Apr 26]; 126(1–3):245–51. Available from: http://linkinghub.elsevier.com/retrieve/pii/S0920996410014994 https://doi.org/10.1016/j.schres.2010.08.028 PMID: 20837390
- 59. Ando S, Yamasaki S, Shimodera S, Sasaki T, Oshima N, Furukawa TATA, et al. A greater number of somatic pain sites is associated with poor mental health in adolescents: a cross-sectional study. BMC Psychiatry [Internet]. 2013 Dec 17 [cited 2018 Apr 23]; 13(1):30. Available from: http://bmcpsychiatry.biomedcentral.com/articles/10.1186/1471-244X-13-30
- **60.** Shiraishi N, Nishida A, Shimodera S, Sasaki T, Oshima N, Watanabe N, et al. Relationship between violent behavior and repeated weight-loss dieting among female adolescents in Japan. PLoS One. 2014; 9(9).
- 61. Kitagawa Y, Ando S, Yamasaki S, Foo JC, Okazaki Y, Shimodera S, et al. Appetite loss as a potential predictor of suicidal ideation and self-harm in adolescents: A school-based study. Appetite [Internet]. 2017; 111:7–11. Available from: https://doi.org/10.1016/j.appet.2016.12.026 PMID: 28011004
- **62.** Morokuma Y, Endo K, Nishida A, Yamasaki S, Ando S, Morimoto Y, et al. Sex differences in auditory verbal hallucinations in early, middle and late adolescence: Results from a survey of 17 451 Japanese students aged 12–18 years. BMJ Open. 2017; 7(5):1–6.
- Padrón A. Confirmatory factor analysis of the General Health Questionnaire (GHQ-12) in spanish adolescents. Qual Life Res. 2012; 18(2):197–206.
- 64. Padrón A, Galán I, Rodríguez-Artalejo F. Second-hand smoke exposure and psychological distress in adolescents. A population-based study. Tob Control [Internet]. 2014 Jul [cited 2018 Apr 26]; 23 (4):302–7. Available from: http://tobaccocontrol.bmj.com/lookup/doi/10.1136/tobaccocontrol-2012-050548 PMID: 23002180
- Pisarska A, Ostaszewski K. Medicine use among Warsaw ninth-grade students. Drugs Educ Prev Policy [Internet]. 2011 Oct 12 [cited 2018 Apr 26]; 18(5):361–70. Available from: http://www.tandfonline.com/doi/full/10.3109/09687637.2010.542786
- 66. Rickwood D, D'Espaignet E. Psychological distress among older adolescents and young adults in Australia. Aust N Z J Public Health. 1996; 20(1):83–6. https://doi.org/10.1111/j.1467-842x.1996.tb01342.x PMID: 8799073
- Basterra V. Prevalence trends of high risk of mental disorders in the Spanish adult population: 2006–2012. Gac Sanit [Internet]. 2017; 31(4):324–6. Available from: http://dx.doi.org/10.1016/j.gaceta.2017.01.004 PMID: 28342634
- **68.** Rothon C, Goodwin L, Stansfeld S. Family social support, community "social capital" and adolescents' mental health and educational outcomes: a longitudinal study in England. Soc Psychiatry Psychiatry

- Epidemiol [Internet]. 2012 May 10 [cited 2018 Apr 26]; 47(5):697–709. Available from: http://link.springer.com/10.1007/s00127-011-0391-7 PMID: 21557090
- 69. Hale DR, Patalay P, Fitzgerald-Yau N, Hargreaves DS, Bond L, Görzig A, et al. School-Level Variation in Health Outcomes in Adolescence: Analysis of Three Longitudinal Studies in England. Prev Sci. 2014:
- Rupali R; Mukherjee S; Chaturvedi M; Agarwal K; Kannan A. Prevalence and predictors of psychological distress among school students in Delhi. J Indian Assoc Child Adolesc Ment Heal. 2014; 10 (November 2009):150–66.
- Sweeting H, Young R, West P. GHQ increases among Scottish 15 year olds 1987–2006. Soc Psychiatry Psychiatr Epidemiol [Internet]. 2009 Jul 26 [cited 2018 Apr 23]; 44(7):579–86. Available from: https://link.springer.com/article/10.1007/s00127-008-0462-6 PMID: 19037574
- West P, Sweeting H. Fifteen, female and stressed: Changing patterns of psychological distress over time. J Child Psychol Psychiatry Allied Discip. 2003; 44(3):399–411.
- 73. Young R, Sweeting H. Adolescent Bullying, Relationships, Psychological Well-Being, and Gender-Atypical Behavior: A Gender Diagnosticity Approach. Sex Roles [Internet]. 2004; 50(7/8):525–37. Available from: http://link.springer.com/10.1023/B:SERS.0000023072.53886.86
- 74. Sweeting H, West P, Young R. Obesity among Scottish 15 year olds 1987–2006: Prevalence and associations with socio-economic status, well-being and worries about weight. BMC Public Health [Internet]. 2008 Dec 9 [cited 2018 Apr 23]; 8(1):1–7. Available from: https://www.sciencedirect.com/science/article/pii/S0140197101904221
- 75. Sweeting H, West P, Young R, Der G. Can we explain increases in young people's psychological distress over time? Soc Sci Med [Internet]. 2010; 71(10):1819–30. Available from: https://doi.org/10.1016/j.socscimed.2010.08.012 PMID: 20870334
- 76. Thomson RM, Katikireddi SV. Mental health and the jilted generation: Using age-period-cohort analysis to assess differential trends in young people's mental health following the Great Recession and austerity in England. Soc Sci Med [Internet]. 2018; 214(June):133–43. Available from: https://doi.org/10.1016/j.socscimed.2018.08.034
- 77. Fagg J, Curtis S, Stansfeld SA, Cattell V, Tupuola A-M, Arephin M. Area social fragmentation, social support for individuals and psychosocial health in young adults: Evidence from a national survey in England. Soc Sci Med [Internet]. 2008 Jan [cited 2018 Apr 26]; 66(2):242–54. Available from: http://linkinghub.elsevier.com/retrieve/pii/S0277953607004170 https://doi.org/10.1016/j.socscimed.2007.07.032 PMID: 17988774
- 78. Gotsens M, Malmusi D, Villarroel N, Vives-Cases C, Garcia-Subirats I, Hernando C, et al. Health inequality between immigrants and natives in Spain: The loss of the healthy immigrant effect in times of economic crisis. Eur J Public Health [Internet]. 2015 Dec [cited 2018 Apr 26]; 25(6):923–9. Available from: https://academic.oup.com/eurpub/article-lookup/doi/10.1093/eurpub/ckv126 PMID: 26136466
- 79. Lang IA, Llewellyn DJ, Hubbard RE, Langa KM, Melzer D. Income and the midlife peak in common mental disorder prevalence. Psychol Med [Internet]. 2011 Jul 10 [cited 2018 Apr 26]; 41(7):1365–72. Available from: http://www.journals.cambridge.org/abstract_S0033291710002060 https://doi.org/10.1017/S0033291710002060 PMID: 21144109
- Maheswaran H, Kupek E, Petrou S. Self-reported health and socio-economic inequalities in England, 1996–2009: Repeated national cross-sectional study. Soc Sci Med [Internet]. 2015 Jul [cited 2018 Apr 26]; 136–137:135–46. Available from: http://linkinghub.elsevier.com/retrieve/pii/S0277953615003081 https://doi.org/10.1016/j.socscimed.2015.05.026 PMID: 26004207
- 81. Pitchforth JM, Viner RM, Hargreaves DS. Trends in mental health and wellbeing among children and young people in the UK: a repeated cross-sectional study, 2000–14. Lancet [Internet]. 2016; 388:S93. Available from: http://linkinghub.elsevier.com/retrieve/pii/S0140673616323297
- 82. Pitchforth J, Fahy K, Ford T, Wolpert M, Viner RM, Hargreaves DS. Mental health and well-being trends among children and young people in the UK, 1995–2014: Analysis of repeated cross-sectional national health surveys. Psychol Med. 2018;
- 83. Trainor S, Delfabbro P, Anderson S, Winefield A. Leisure time activities and adolescent psychological well-being. J Adolesc [Internet]. 2010 [cited 2018 Apr 23]; 33(1):173–86. Available from: https://www.sciencedirect.com/science/article/pii/S0140197109000396 https://doi.org/10.1016/j.adolescence. 2009.03.013 PMID: 19406463
- **84.** Trinh L, Wong B, Faulkner GE. The independent and interactive associations of screen time and physical activity on mental health, school connectedness and academic achievement among a population-based sample of youth. J Can Acad Child Adolesc Psychiatry. 2015; 24(1):17–24. PMID: 26336376
- 85. Hamilton HA, Paglia-Boak A, Wekerle C, Danielson AM, Mann RE. Psychological Distress, Service Utilization, and Prescribed Medications among Youth with and without Histories of Involvement with

- Child Protective Services. Int J Ment Health Addict [Internet]. 2011 Aug 30 [cited 2018 Apr 26]; 9 (4):398–409. Available from: http://link.springer.com/10.1007/s11469-011-9327-4
- Arbour-Nicitopoulos KP, Faulkner GE, Irving HM. Multiple health-risk behaviour and psychological distress in adolescence. J Can Acad Child Adolesc Psychiatry [Internet]. 2012 [cited 2018 Apr 23]; 21

 (3):171–8. Available from: https://www.ncbi.nlm.nih.gov/pmc/articles/PMC3413466/ PMID: 22876262
- Isaranuwatchai W, Rinner C, Hart H, Paglia-Boak A, Mann R, McKenzie K. Spatial Patterns of Drug Use and Mental Health Outcomes Among High School Students in Ontario, Canada. Int J Ment Health Addict [Internet]. 2014 Jun 16 [cited 2018 Apr 26]; 12(3):312–20. Available from: http://link.springer.com/10.1007/s11469-013-9455-0
- 88. Van Droogenbroeck F, Spruyt B, Keppens G. Gender differences in mental health problems among adolescents and the role of social support: Results from the Belgian health interview surveys 2008 and 2013. BMC Psychiatry. 2018; 18(1):1–9. https://doi.org/10.1186/s12888-017-1517-6
- 89. Cheung LM, WONG WS. The effects of insomnia and internet addiction on depression in Hong Kong Chinese adolescents: An exploratory cross-sectional analysis. J Sleep Res [Internet]. 2011 Jun [cited 2018 Apr 23]; 20(2):311–7. Available from: http://doi.wiley.com/10.1111/j.1365-2869.2010.00883.x
- Yusoff MS. Stress, stressors and coping strategies among secondary school students in a Malaysian government secondary school: Initial findings. ASEAN J Psychiatry. 2010; 11(2):1–10.
- 91. Bansal V; Goyal S; Srivastava K. Study of prevalence of depression in adolescent students of a public school. Ind Psychiatry J. 2009; 18(1):43. https://doi.org/10.4103/0972-6748.57859 PMID: 21234162
- 92. Czabała Czes£Aw J.; Brykczyńska Celina; Bobrowski Krzysztof; Ostaszewski K. Mental health problems in the population of high school students in Warsaw. Postępy Psychiatr i Neurol. 2005; 14(1):1–9
- 93. Bobrowski KJ; Czabała JC; Brykczyńska C. Risk behaviors as a dimension of mental health assessment in adolescents. Arch Psychiatry Psychother. 2007; 1–2:17–26.
- 94. Ahnquist J, Wamala SP, Lindstrom M. Social determinants of health—A question of social or economic capital? Interaction effects of socioeconomic factors on health outcomes. Soc Sci Med [Internet]. 2012 Mar [cited 2018 Apr 26]; 74(6):930–9. Available from: http://linkinghub.elsevier.com/retrieve/pii/S0277953612000238 https://doi.org/10.1016/j.socscimed.2011.11.026 PMID: 22305807
- 95. Rocha KB; Pérez K; Rodríguez-Sanz M; Borrell C; Obiols J. Prevalence of mental health problems and its association with socioeconomic, work and health variables: results of the National Health Survey of Spain. Psicothema [Internet]. 2010; 22(3):389–95. Available from: http://www.unioviedo.net/reunido/index.php/PST/article/view/8867 PMID: 20667265
- **96.** Weich S, Lewis G, Jenkins SP. Income inequality and the prevalence of common mental disorders in Britain. Br J Psychiatry [Internet]. 2001 Mar 2 [cited 2018 Apr 26]; 178(03):222–7. Available from: https://www.cambridge.org/core/product/identifier/S0007125000156454/type/journal_article
- 97. Okwaraji FE, Obiechina KI, Onyebueke GC, Udegbunam ON, Nnadum GS. Loneliness, life satisfaction and psychological distress among out-of-school adolescents in a Nigerian urban city. Psychol Heal Med [Internet]. 2018; 23(9):1106–12. Available from: https://doi.org/10.1080/13548506.2018. 1476726
- 98. De Vriendt T, Clays E, Huybrechts I, De Bourdeaudhuij I, Moreno LA, Patterson E, et al. European adolescents' level of perceived stress is inversely related to their diet quality: The Healthy Lifestyle in Europe by Nutrition in Adolescence study. Br J Nutr. 2012; 108(2):371–80. https://doi.org/10.1017/S0007114511005708 PMID: 22054044
- Abu-omar K, Rütten A, Lehtinen V. Mental health and physical activity in the European Union. Soz Praventivmed. 2004; 49:301–9. https://doi.org/10.1007/s00038-004-3109-8 PMID: 15497649
- 100. Kedzior KK, Laeber LT. A positive association between anxiety disorders and cannabis use or cannabis use disorders in the general population- a meta-analysis of 31 studies. BMC Psychiatry [Internet]. 2014 Dec 10 [cited 2018 Apr 26]; 14(1):136. Available from: http://bmcpsychiatry.biomedcentral.com/articles/10.1186/1471-244X-14-136
- 101. Young R, Sweeting H. Adolescent Bullying, Relationships, Psychological A Gender Diagnosticity Approach. Sex Roles. 2004; https://doi.org/10.1023/B:SERS.0000037764.40569.2b
- 102. Rigby K, Slee PT, Martin G. Implications of inadequate parental bonding and peer victimization for adolescent mental health. J Adolesc. 2007; 30(5):801–12. https://doi.org/10.1016/j.adolescence. 2006.09.008 PMID: 17113140
- 103. Glozah FN, Pevalin DJ. Social support, stress, health, and academic success in Ghanaian adolescents: A path analysis. J Adolesc [Internet]. 2014; 37(4):451–60. Available from: https://doi.org/10.1016/j.adolescence.2014.03.010 PMID: 24793393

- 104. Denda K, Kako Y, Kitagawa N, Koyama T. Assessment of depressive symptoms in Japanese school children and adolescents using the birleson depression self-rating scale. Int J Psychiatry Med. 2006; 36(2):231–41. https://doi.org/10.2190/3YCX-H0MT-49DK-C61Q PMID: 17154151
- 105. Ross A, Kelly Y, Sacker A. Time trends in mental well-being: The polarisation of young people's psychological distress. Vol. 52, Social Psychiatry and Psychiatric Epidemiology. Ross, Andy: Research Department of Epidemiology and Public Health, ESRC International Centre for Lifecourse Studies in Society and Health, University College London, 1–19 Torrington Place, London, United Kingdom; 2017. p. 1147–58. https://doi.org/10.1007/s00127-017-1419-4 PMID: 28698927
- 106. Heim E, Maercker A, Boer D. Value Orientations and Mental Health: A Theoretical Review. Transcult Psychiatry. 2019; 56(3):449–70. https://doi.org/10.1177/1363461519832472 PMID: 30924415
- 107. American Psychological Association. Report of the APA Task Force on the Sexualization of Girls. Report of the APA Task Force on the Sexualization of Girls. Retrieved from http://www.apa.org/pi/women/programs/girls/report-full.pdf. Washington; 2007.
- 108. Bayliss D, Olsen W, Walthery P. Well-being during recession in the UK. Vol. 12, Applied Research in Quality of Life. Springer; 2017. p. 369–87. https://doi.org/10.1007/s11482-016-9465-8 PMID: 28580036
- **109.** Oskrochi G, Bani-Mustafa A, Oskrochi Y. Factors affecting psychological well-being: Evidence from two nationally representative surveys. PLoS One. 2018; 13(6):1–15.
- 110. Taylor MP, Pevalin DJ, Todd J. The psychological costs of unsustainable housing commitments. Psychol Med [Internet]. 2007 Jul 16 [cited 2018 Apr 26]; 37(7):1027–36. Available from: http://www.journals.cambridge.org/abstract_S0033291706009767 https://doi.org/10.1017/S0033291706009767 PMID: 17224094
- 111. Thomas H, Weaver N, Patterson J, Jones P, Bell T, Playle R, et al. Mental health and quality of residential environment. Br J Psychiatry. 2007; 191(DEC.):500–5. https://doi.org/10.1192/bjp.bp.107.039438 PMID: 18055953
- 112. Belfer ML. Child and adolescent mental disorders: The magnitude of the problem across the globe. J Child Psychol Psychiatry Allied Discip. 2008; 49(3):226–36.
- World Health Organization. Strategic Guidance on Accelerating Actions for Adolescent Health in South-east Asia Region (2018–2022). 2018.