



# **COVID-19 Vaccine Uptake among Healthcare Workers: A** Systematic Review and Meta-Analysis

Petros Galanis <sup>1,\*</sup>, Irene Vraka <sup>2</sup>, Aglaia Katsiroumpa <sup>1</sup>, Olga Siskou <sup>3</sup>, Olympia Konstantakopoulou <sup>4</sup>, Theodoros Katsoulas <sup>5</sup>, Theodoros Mariolis-Sapsakos <sup>5</sup> and Daphne Kaitelidou <sup>4</sup>

- <sup>1</sup> Clinical Epidemiology Laboratory, Faculty of Nursing, National and Kapodistrian University of Athens, 11527 Athens, Greece
- <sup>2</sup> Department of Radiology, P. & A. Kyriakou Children's Hospital, 11527 Athens, Greece
- <sup>3</sup> Department of Tourism Studies, University of Piraeus, 18534 Piraeus, Greece
- <sup>4</sup> Center for Health Services Management and Evaluation, Faculty of Nursing, National and Kapodistrian University of Athens, 11527 Athens, Greece
- <sup>5</sup> Faculty of Nursing, National and Kapodistrian University of Athens, 11527 Athens, Greece
- \* Correspondence: pegalan@nurs.uoa.gr

**Abstract:** The vaccine-induced immunity of healthcare workers (HCWs) is crucial to controlling the COVID-19 pandemic. Therefore, we conducted a systematic review and meta-analysis to assess the COVID-19 vaccine uptake among HCWs worldwide and to identify predictors of vaccination. We searched Scopus, Web of Science, Medline, PubMed, ProQuest, CINAHL, and medRxiv up to 25 August 2022. We applied the Preferred Reporting Items for Systematic Reviews and Meta-Analysis guidelines. We found 25 studies including 491,624 vaccinated HCWs, while the full sample included 555,561 HCWs. The overall proportion of vaccinated HCWs was 77.3%. Vaccine uptake for studies that were conducted in North America (85.6%) was higher than the proportion for studies that were conducted in Asia (79.5%), Europe (72.8%), and Africa (65.6%). The overall prevalence of COVID-19 vaccine uptake was 83.6% and 77.4% for physicians and nurses, respectively. Older age, white race, physicians' profession, seasonal influenza vaccine, direct COVID-19 patient care, and confidence in COVID-19 vaccine safety and effectiveness were positive predictors of vaccine uptake, while history of SARS-CoV-2 infection was a negative predictor. Deep understanding of the factors that influence HCWs' decisions to receive a COVID-19 vaccine is critical to implementing tailored communication strategies for HCWs who are at risk for not getting vaccinated.

Keywords: COVID-19; vaccination; healthcare workers; predictors

### 1. Introduction

The emergence and spread of SARS-CoV-2 has caused significant morbidity and mortality across the globe. As of August 2022, the number of total worldwide confirmed COVID-19 cases is estimated to be over 600 million, and over 6.5 million COVID-19-related deaths have been recorded [1]. Moreover, the COVID-19 pandemic continuous to threaten public health since breakthrough infections and new contagious variants of SARS-CoV-2 affect even fully vaccinated individuals [2,3].

The impact of the pandemic on healthcare workers (HCWs) has been unprecedented; between 80,000 and 180,000 HCWs died from COVID-19 between January 2020 and May 2021 according to WHO data [4]. HCWs are at increased risk of COVID-19 and hospitalization due to close and long contact with COVID-19 patients and occupational exposure to SARS-CoV-2 [5]. "Front-door" and patient-facing HCWs are at higher risk for COVID-19-related outcomes [6,7]. According to a meta-analysis with 119,883 HCWs, 51.7% of HCWs became infected with SARS-CoV-2 [8], while another meta-analysis with 230,398 HCWs found that 5% of COVID-19 cases in HCWs had severe complications, and 0.5% of HCWs died [9].



Citation: Galanis, P.; Vraka, I.; Katsiroumpa, A.; Siskou, O.; Konstantakopoulou, O.; Katsoulas, T.; Mariolis-Sapsakos, T.; Kaitelidou, D. COVID-19 Vaccine Uptake among Healthcare Workers: A Systematic Review and Meta-Analysis. *Vaccines* 2022, *10*, 1637. https://doi.org/ 10.3390/vaccines10101637

Academic Editor: Giuseppe La Torre

Received: 7 September 2022 Accepted: 26 September 2022 Published: 29 September 2022

Publisher's Note: MDPI stays neutral with regard to jurisdictional claims in published maps and institutional affiliations.



**Copyright:** © 2022 by the authors. Licensee MDPI, Basel, Switzerland. This article is an open access article distributed under the terms and conditions of the Creative Commons Attribution (CC BY) license (https:// creativecommons.org/licenses/by/ 4.0/). Globally, HCWs were among the first groups to be offered the COVID-19 vaccines since they are a high-risk group during the pandemic. Although safety and effectiveness of COVID-19 vaccines are proven both in randomized clinical trials [10,11] and real-world studies [12,13], COVID-19 vaccination hesitancy in HCWs worldwide continues to be a challenge [14–16]. For instance, the average prevalence of COVID-19 vaccination hesitancy worldwide in a total sample of 76,471 HCWs from 21 countries was 22.51%, ranging from 4.3 to 72% [14]. Sociodemographic factors (female gender, younger age, nurse profession, absence of history of influenza vaccination), concerns about vaccine safety and effectiveness, fear of adverse events, lack of information about vaccination, and mistrust of government and institutions are associated with COVID-19 vaccination hesitancy [14,17,18].

COVID-19 vaccination of healthcare workers is important both for protection of the individuals from SARS-CoV-2 and as an infection control practice to reduce nosocomial transmission of the virus since a significant proportion of COVID-19 inpatients acquire their infection in hospital [19,20]. A great number of studies have already investigated the intention of HCWs to accept a COVID-19 vaccine, finding low pooled acceptance rates: 63.5% in a meta-analysis with 50,940 HCWs worldwide [21] and 78% in a meta-analysis with 45,760 HCWs in China [22].

Several systematic reviews and meta-analyses investigated intention of HCWs to accept a COVID-19 vaccine [21–25]. Evidence shows that the main predictors for COVID-19 vaccine acceptance among HCWs are male gender, older age, and previous influenza vaccination. On the other hand, concerns about vaccine safety, efficacy, and effectiveness and limited information are the main barriers for vaccine acceptance. Moreover, several studies investigated COVID-19 vaccine uptake among HCWs. These studies were conducted mainly in the USA, Europe, and Africa. However, until now, no systematic review and meta-analysis have been published on this subject. Therefore, the aim of our study was to synthesize the available evidence about the COVID-19 vaccination uptake of HCWs. We conducted a systematic review and meta-analysis to assess the overall COVID-19 vaccine uptake among HCWs and to identify predictors of vaccination.

### 2. Materials and Methods

### 2.1. Data Sources and Strategy

We applied the Preferred Reporting Items for Systematic Reviews and Meta-Analysis (PRISMA) guidelines to perform this systematic review and meta-analysis [26]. We searched Scopus, Web of Science, Medline, PubMed, ProQuest, CINAHL, and medRxiv from inception to 25 August 2022. We used the following strategy in all fields: ((("healthcare worker \*" OR "health care worker \*" OR HCW OR HCWs OR "healthcare professional \*" OR "health care professional \*" OR HCPs OR "health care personnel" OR "healthcare personnel" OR "health personnel" OR HCP OR staff OR doctor \* OR physician \* OR clinician \* OR nurs \* OR "nursing staff" OR midwives OR midwife \* OR paramedic \* OR worker \* OR professional \* OR employee \* OR personnel OR hospital \* OR practitioner \*) AND (vaccin \*)) AND (uptake)) AND (COVID-19 OR COVID19 OR COVID OR SARS-CoV \* OR "Severe Acute Respiratory Syndrome Coronavirus \*" OR coronavirus \*).

### 2.2. Selection and Eligibility Criteria

Two independent researchers performed the systematic literature search, and a third senior researcher resolved the differences. First, we removed duplicates and then we screened titles, abstracts, and full texts excluding articles which did not meet our inclusion criteria. Inclusion criteria for our review and meta-analysis were (a) quantitative studies reporting HCWs who received at least one dose of a COVID-19 vaccine, (b) studies including HCWs who have been providing healthcare during the COVID-19 pandemic, (c) individual studies with original data, and (d) studies published in English. Exclusion criteria were (a) studies reporting COVID-19 vaccine uptake on populations other than HCWs (e.g., the general population, students, and other occupations); (b) studies that did not separate vaccinated HCWs from HCWs intended to be vaccinated; and (c) reviews,

qualitative studies, clinical cases, study protocols, conferential proceedings, commentaries, letters to the Editor, expert opinions, and editorials.

### 2.3. Data Extraction

Three researchers independently extracted the following data from the studies: first author and year of publication, country, data collection time, sample size, gender (percentage of females), age, study design, sampling method, recruitment method, response rate, type of publication (journal or pre-print service), and predictors of COVID-19 vaccine uptake among HCWs.

### 2.4. Risk of Bias (Quality) Assessment

We used the Joanna Briggs Institute critical appraisal tool to assess the risk of bias [27]. There are eight domains of bias and four possible answers: "Yes" when the criteria are clearly identifiable through the article; "No" when the criteria are not identifiable; "Unclear" when the criteria are not clearly identified in the article; and "Not applicable" when the criteria do not apply to the study. We used the "Yes" responses to rank the risk of bias as "low", "moderate", or "high".

### 2.5. Statistical Analysis

We measured the overall COVID-19 vaccine uptake among HCWs in our meta-analysis. For each study, we divided the number of vaccinated HCWs by the total number of HCWs to calculate the proportion of HCWs that received at least one dose of a COVID-19 vaccine. In a similar way, we calculated the proportion of physicians and nurses that took a COVID-19 vaccine since the majority of studies reported detailed data (number of vaccinated physicians/nurses and total number of physicians/nurses) only for physicians and nurses. Then, we used the Freeman–Tukey double arcsine method to transform the above proportions and to calculate the overall COVID-19 vaccination proportion among HCWs, physicians, and nurses [28]. We calculated the 95% confidence intervals (CIs) for the proportions.

Heterogeneity among studies was assessed using the I2 index (with an I2 > 75% representing high heterogeneity) and the Hedges Q statistic (with a *p*-value < 0.1 indicating statistically significant heterogeneity) [29]. Since the heterogeneity between results in our meta-analysis was very high, we applied random effects models [29]. In order to identify sources of heterogeneity, we considered performing subgroup analysis for continent of the study, study design, sampling method, recruitment method, type of publication, and quality of studies. However, we could not perform subgroup analysis for the sampling method and quality of studies due to the limited variability of these variables. Moreover, we used data collection time (giving the number 1 for studies that were conducted in January 2021, the number 2 for studies that were conducted in February 2021, etc.), sample size, gender (percentage of females), age (mean value), and response rate as independent variables in meta-regression models. We conducted a leave-one-out sensitivity analysis to assess the impact of each study on the overall COVID-19 vaccine uptake among HCWs.

We inspected funnel plots and assessed Egger's test (with a *p*-value < 0.05 representing publication bias) to assess publication bias [30].

There was a high heterogeneity in the way that authors investigated the predictors of COVID-19 vaccine uptake among HCWs. For example, authors used different cut-off points for continuous variables such as age. Therefore, we did not conduct a meta-analysis, but we presented the impact of predictors by measuring the percentage of studies finding positive, negative, or no significant relationships (*p*-value < 0.05). We performed a quantitative analysis between predictors and COVID-19 vaccine uptake among HCWs. In that case, we presented measures of effect (e.g., odds ratios) and measures of precision (e.g., confidence intervals) that quantify the association between predictors and COVID-19 uptake in order to provide more information.

All analyses were conducted using OpenMeta [Analyst] (Brown University, Rhode Island, USA) [31].

### 3. Results

3.1. Identification and Selection of Studies

The initial search yielded 12,123 records after removal of duplicates. We assessed the full texts of 36 articles, and we excluded 11 applying our inclusion and exclusion criteria. Finally, we included 25 studies in our systematic review and meta-analysis [32–56]. The flow diagram according to PRISMA guidelines is shown in Figure 1.

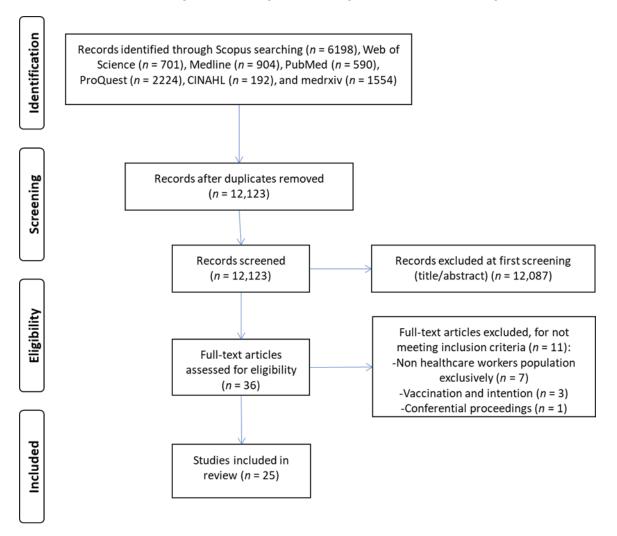


Figure 1. Flowchart of the literature search according to the PRISMA guidelines.

### 3.2. Characteristics of the Studies

Main characteristics of the studies included in our review are presented in Table S1. We found 25 studies including 491,624 vaccinated HCWs, while the full sample included 555,561 HCWs, ranging from 172 to 356,053 [32–56]. The mean percentage of females was 67.3% (standard deviation = 19.9), and the mean age of the full sample was 39.2 years (standard deviation = 6.2). Studies included HCWs from 17 countries in five continents: eight (32%) from North America, six (24%) from Europe, six (24%) from Africa, four (16%) from Asia and one (4%) from South America. Authors collected data from January 2021 to February 2022 using online surveys (n = 12, 48%), paper surveys (n = 9, 36%), or administrative/registry data (n = 4, 16%). All studies were cross-sectional. Twenty-one studies (84%) were published in journals and four studies (16%) in pre-print services.

### 3.3. Risk of Bias (Quality) Assessment

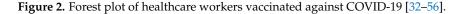
Risk of bias was low in 24 studies and moderate in one study [42]. Detailed scores for each individual study are shown in Table S2.

## 3.4. COVID-19 Vaccine Uptake

### 3.4.1. All Healthcare Workers

COVID-19 vaccine uptake among all HCWs was reported in 25 studies, including a total sample of 555,561 HCWs. Detailed results of COVID-19 vaccine uptake among healthcare workers are displayed in Table S3. The overall proportion of vaccinated HCWs was 77.3% (95% CI: 72.7–81.7%) (Figure 2). COVID-19 vaccination prevalence varied substantially from 17.9% [35] to 96.0% [33]. The heterogeneity was very high (I2 = 99.9%, p-value for the Hedges Q statistic < 0.001). Leave-one-out sensitivity analysis revealed that no single study showed a disproportionate impact on the uptake prevalence, which varied between 76.3% (95% CI: 71.5-80.9%) and 79.6% (95% CI: 75.3-83.5%) (Figure S1). Publication bias was not probable according to Egger's test (>0.05) and the funnel plot (Figure S2).

Studies Estimate (95% C.I.) No. of vaccinated/No. of HCWs Choi et al., USA, 2022 0.828 (0.806, 0.849) 980/1183 Halbrook et al., USA, 2022 0.960 (0.938, 0.977) 384/400 Laivemo et al., USA, 2022 0.770 (0.717, 0.818) 207/269 Lucaccioni et al., Georgia, 2022 0.179 (0.160, 0.198) 274/1533 Dahie et al., Somalia, 2022 0.486 (0.459, 0.514) 623/1281 Zdravkovic et al., Serbia, 2022 0.666 (0.627, 0.704) 383/575 Agha et al., Nigeria, 2021 0.331 (0.290, 0.373 164/496 Baniak et al., USA, 2021 0.833 (0.787, 230/276 0.875) Xu et al., China, 2021 0.862 (0.841, 0.882) 906/1051 Martin et al., United Kingdom, 2021 0.645 (0.638, 12278/19044 0.652) Narayan et al., India, 2022 0.899 (0.894, 0.904) 13335/14837 0.786 (0.783, 0.789) 51320/65270 Farah et al., USA, 2022 Alya et al., State of Palestine, 2022 0.665 (0.636, 0.694) 677/1018 Galanis et al., Greece, 2022 0.915 (0.896, 810/885 0.933) Doran et al., Azerbaijan, 2022 0.719 (0.697, 0.741) 1133/1575 Dubov et al., USA, 2022 0.840 (0.818, 950/1131 Rikitu Terefa et al., Ethiopia, 2021 0.621 (0.579, 0.662) 324/522 Oliver et al., USA, 2022 0.918 (0.906, 0.930) 1775/1933 Bedston et al., Wales, 2022 0.898 (0.896, 0.900) 74489/82959 Moucheraud et al., Malawi, 2022 0.825 (0.786, 330/400 0.861 0.860 (0.841, 0.878) 1136/1321 Schrading et al., USA, 2021 Kraft et al., Norway, 2021 0.920 (0.919, 0.921) 327569/356053 0.900 (0.879, 0.920) 714/793 Abubakar et al., Nigeria, 2022 Gopaul et al., Trinidad and Tobago, 2022 0.880 (0.852, 0.905) 514/584 Akech et al., Uganda, 2022 0.692 (0.621, 0.759) 119/172 491624/555561 Overall (I^2=99.9 % , p< 0.001) 0.773 (0.727, 0.817) 0.2 Freeman-Tukey Double Arcsine Prop



Vaccine uptake for studies that were conducted in North America (85.6% (95% CI: 80.5-90.0%), I2 = 98.49) was higher than the proportion for studies that were conducted in Asia (79.5% (95% CI: 66.2–90.2%), I2 = 99.5), Europe (72.8% (95% CI: 62.2–82.2%), I2 = 99.9), and Africa (65.6% (95% CI: 45.6–83.0%), I2 = 99.3) (Figure 3). We did not find other substantial differences according to the other subgroup analyses. Meta-regression analysis did not find statistically significant differences regarding data collection time (p = 0.064), sample size (p = 0.391), percentage of females (p = 0.394), or mean age (p = 0.419).

Studies	Estin	mate (95	% C.I.)	No. of vaccinated/No. of physici	ans						
Laiyemo et al., USA, 2022	0.935	(0.862,	0.983)	58/62							
Lucaccioni et al., Georgia, 2022	0.414	(0.360,	0.469)	130/314							
Zdravkovic et al., Serbia, 2022	0.738	(0.660,	0.810)	96/130					•		
Agha et al., Nigeria, 2021	0.506	(0.397,	0.616)	40/79		•					
Xu et al., China, 2021	0.869	(0.842,	0.893)	582/670							
Martin et al., United Kingdom, 2021	0.573	(0.556,	0.591)	1721/3001							
Farah et al., USA, 2022	0.958	(0.953,	0.963)	6351/6628						=	4
Alya et al., State of Palestine, 2022	0.737	(0.695,	0.778)	323/438					· · ·		
Galanis et al., Greece, 2022	0.941	(0.906,	0.968)	207/220							-
Doran et al., Azerbaijan, 2022	0.674	(0.628,	0.719)	275/408							
Rikitu Terefa et al., Ethiopia, 2021	0.900	(0.770,	0.980)	27/30							
Oliver et al., USA, 2022	0.948	(0.918,	0.971)	254/268							-
Schrading et al., USA, 2021	0.945	(0.927,	0.961)	637/674							28
Kraft et al., Norway, 2021	0.970	(0.968,	0.972)	21759/22432							
Gopaul et al., Trinidad and Tobago, 2022	0.970	(0.947,	0.987)	262/270						_	-
Overall (I^2=99.66 % , <i>p</i> < 0.001)	0.836	(0.741,	0.912)	32722/35624							
								1			_
					0.36	0.52	Arcsine o	0.67 f Square Root	0.8 Proportion	33	0.99

Figure 3. Forest plot of physicians vaccinated against COVID-19 [34,35,37,38,40,41,43-46,48,49,52,53,55].

### 3.4.2. Physicians

COVID-19 vaccine uptake among physicians was reported in 15 studies, including a total sample of 35,624 physicians. Vaccination prevalence among physicians was 83.6% (95% CI: 74.1–91.2%), ranging from 41.4% [35] to 97.0% [53,55] (Figure 3). We found a very high heterogeneity between results (I2 = 99.7%, *p*-value for the Hedges Q statistic < 0.001). According to leave-one-out sensitivity analysis, no single study showed a disproportionate impact on the uptake prevalence, which varied between 82.2% (95% CI: 69.9–91.9%) and 85.9% (95% CI: 77.1–92.9%) (Figure S4). Publication bias was probable according to Egger's test (<0.05) and the funnel plot (Figure S5).

Vaccine uptake for studies that were conducted in North America (95.5% (95% CI: 94.9–96.2%), I2 = 10.2) was higher than the proportion for studies that were conducted in Asia (76.6% (95% CI: 63.4–87.6%), I2 = 96.9), Europe (76.3% (95% CI: 45.0–96.8%), I2 = 99.9), and Africa (72.1% (95% CI: 28.8–98.8%), I2 = 94.5) (Figure S6). We did not find other substantial differences according to the other subgroup analyses. Meta-regression analysis did not find statistically significant differences regarding data collection time (p = 0.719), sample size (p = 0.636), percentage of females (p = 0.850), or mean age (p = 0.407).

### 3.4.3. Nurses

COVID-19 vaccine uptake among nurses was reported in 11 studies, including a total sample of 77,955 nurses. COVID-19 vaccination prevalence among nurses was 77.4% (95% CI: 69.3–84.5%) (Figure 4). The overall proportion of vaccinated nurses varied substantially from 54.0% [48] to 93.0% [53]. The heterogeneity was very high (I2 = 99.6%, *p*-value for the Hedges Q statistic < 0.001). Leave-one-out sensitivity analysis revealed that no single study showed a disproportionate impact on the uptake prevalence, which varied between 75.5% (95% CI: 66.8–83.3%) and 79.3% (95% CI: 71.2–86.4%) (Figure S7). Egger's test (<0.05) and the funnel plot revealed a probable publication bias (Figure S8).

Vaccine uptake for studies that were conducted in Europe (84.5% (95% CI: 67.1–96.1%), I2 = 98.9) was higher than the proportion for studies that were conducted in North America (78.8% (95% CI: 75.8–81.6%), I2 = 77.8) (Figure S9). Further subgroup analyses did not find any other substantial differences. Moreover, meta-regression analysis did not find statistically significant differences regarding data collection time (p = 0.569), sample size (p = 0.703), percentage of females (p = 0.103), or mean age (p = 0.069).

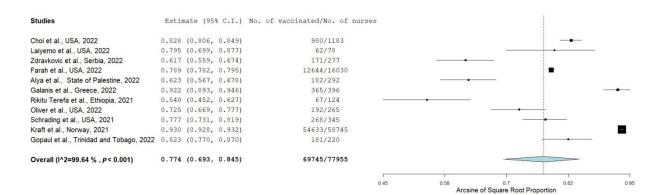


Figure 4. Forest plot of nurses vaccinated against COVID-19 [32,34,37,43-45,48,49,52,53,55].

### 3.5. Predictors of COVID-19 Vaccine Uptake among Healthcare Workers

Twenty-one studies investigated predictors of COVID-19 vaccine uptake among HCWs [32,34–41,43–51,54–56]. Detailed results of the predictors are presented in Tables 1 and 2. Authors investigated sociodemographic characteristics of the HCWs, COVID-19-related variables, and COVID-19 vaccine-related variables as possible predictors of vaccine uptake among HCWs. In particular, older age, white race, physicians' profession, and seasonal influenza vaccine were positive predictors in 12/18, 4/7, 8/16, and 4/4 studies, respectively. Moreover, direct COVID-19 patient care (4/7 studies) and confidence in COVID-19 vaccine safety (6/6 studies) were associated with increased vaccine uptake, while history of SARS-CoV-2 infection (6/9 studies) was associated with decreased vaccine uptake. Gender, marital status, educational level, income, work experience, chronic condition, severity perception of COVID-19, self-rated health status, and knowledge and information about COVID-19 vaccines were not predictors of vaccine uptake (10/17, 3/4, 3/6, 2/3, 3/3, 7/7, 2/3, 2/3, 2/2, and 2/2 studies, respectively, found no relationship). Moreover, we quantified the relationship between predictors and COVID-19 vaccine uptake among HCWs presenting statistically significant odds ratios (Table S4). There was a wide range in values of odds ratios among studies. For instance, HCWs that trust COVID-19 vaccines were 1.43 to 7.48 times more likely to take a vaccine. The odds of physicians versus the odds of other HCWs to receive a vaccine ranged from 1.80 to 11.11.

Reference	Older Age	Males	Married	Higher Educational Level	White Race	Higher Income	Physicians	Work Experience	Chronic Condition
Choi et al. [32]	-	-	-	-	$\downarrow$	-	-	-	-
Laiyemo et al. [34]	$\uparrow$	NS	NS	<b>†</b>	NS	-	NS	-	-
Lucaccioni et al. [35]	$\uparrow$	NS	-	-	-	-	1	-	NS
Dahie et al. [36]	$\uparrow$	↑	-	$\uparrow$	-	-	1	-	NS
Zdravkovic et al. [37]	$\uparrow$	$\downarrow$	-	-	-	-	<b>†</b>	NS	-
Agha et al. [38]	-	-	-	$\uparrow$	-	-	1	-	-
Baniak et al. [39]	NS	NS	NS	-	NS	-	-	NS	-
Xu et al. [40]	NS	NS	-	NS	-	-	NS	-	-
Martin et al. [41]	$\uparrow$	↑	-	-	↑	-	$\downarrow$	-	-
Farah et al. [43]	$\uparrow$	↑	-	-	$\uparrow$	-	$\uparrow$	-	-
Alya et al. [44]	-	↑	$\downarrow$	-	-	↑	-	-	-
Galanis et al. [45]	NS	$\downarrow$	NS	NS	-	NS	NS	NS	NS
Doran et al. [46]	$\uparrow$	NS	-	-	-	-	NS	-	NS
Dubov et al. [47]	$\downarrow$	-	-	-	-	-	-	-	-
Rikitu Terefa et al. [48]	$\uparrow$	↑	-	NS	-	NS	NS	-	NS
Oliver et al. [49]	NS	NS	-	-	$\uparrow$	-	$\uparrow$	-	-
Bedston et al. [50]	$\uparrow$	NS	-	-	$\uparrow$	-	$\uparrow$	-	-
Moucheraud et al. [51]	NS	NS	-	-	-	-	NS	-	NS
Abubakar et al. [54]	$\uparrow$	NS	-	-	-	-	-	-	-
Gopaul et al. [55]	$\uparrow$	NS	-	-	-	-	$\uparrow$	-	-
Akech et al. [56]	$\uparrow$	-	-	-	-	-	NS	-	NS
Positive association <sup>a</sup>	12/18	5/17	0/4	3/6	4/7	1/3	8/16	0/3	0/7
Negative association <sup>b</sup>	1/18	2/17	1/4	0/6	1/7	0/3	1/16	0/3	0/7
No association <sup>c</sup>	5/18	10/17	3/4	3/6	2/7	2/3	7/16	3/3	7/7

Table 1. Predictors of C	OVID-19 vaccine	uptake among	healthcare workers.

<sup>a</sup> number of studies with a positive significant association (*p*-value < 0.05) between the predictor and COVID-19 vaccine uptake/total number of studies examining the predictor.

<sup>b</sup> number of studies with a negative significant association (*p*-value < 0.05) between the predictor and COVID-19 vaccine uptake/total number of studies examining the predictor. <sup>c</sup> number of studies without a significant association (*p*-value  $\geq$  0.05) between the predictor and COVID-19 vaccine uptake/total number of studies examining the predictor. NS: non-significant.  $\uparrow$  more likely to accept.  $\downarrow$  less likely to accept.  $\downarrow$  less likely to accept.  $\downarrow$  not investigated.

Reference	History of SARS-CoV-2 Infection	Higher Severity Perception of COVID-19	Direct COVID-19 Patient Care	Self-Rated Health Status	Influenza Vaccine	Confidence in COVID-19 Vaccine Effectiveness	Confidence in COVID-19 Vaccine Safety	Knowledge of COVID-19 Vaccines	Information about COVID-19 Vaccines
Lucaccioni et al. [35]	$\downarrow$	-	NS	NS	$\uparrow$	$\uparrow$	-	-	NS
Dahie et al. [36]	-	-	<u>↑</u>	-	-	-	-	-	-
Zdravkovic et al. [37]	NS	-	-	-	-	-	-	-	-
Baniak et al. [39]	-	-	-	-	-	NS	1	NS	NS
Xu et al. [40]	-	-	-	-	-	-	1	-	-
Martin et al. [41]	$\downarrow$	-	-	-	-	-	-	-	-
Farah et al. [43]	$\downarrow$	-	↑	-	-	-	-	-	-
Alya et al. [44]	$\downarrow$	-	-	-	-	-	1	-	-
Galanis et al. [45]	NS	NS	NS	-	1	<b>†</b>	<b>†</b>	-	-
Doran et al. [46]	$\downarrow$	NS	1	↑	1	NS	<b>†</b>	NS	-
Dubov et al. [47]	$\downarrow$	-	-	-	-	-	-	-	-
Rikitu Terefa et al. [48]	-	-	1	NS	-	-	-	-	-
Oliver et al. [49]	-	-	-	-	1	-	<b>†</b>	-	-
Abubakar et al. [54]	NS	-	-	-	-	-	-	-	-
Gopaul et al. [55]	-	-	-	-	-	NS	-	-	-
Akech et al. [56]	-	↑	NS	-	-	-	-	-	-
Positive association <sup>a</sup>	0/9	1/3	4/7	1/3	4/4	2/5	6/6	0/2	0/2
Negative association <sup>b</sup>	6/9	0/3	0/7	0/3	0/4	0/5	0/6	0/2	0/2
No association <sup>c</sup>	3/9	2/3	3/7	2/3	0/4	3/5	0/6	2/2	2/2

Table 2. Predictors of COVID-19 vaccine uptake among healthcare workers.
--

<sup>a</sup> number of studies with a positive significant association (*p*-value < 0.05) between the predictor and COVID-19 vaccine uptake/total number of studies examining the predictor.

<sup>b</sup> number of studies with a negative significant association (*p*-value < 0.05) between the predictor and COVID-19 vaccine uptake/total number of studies examining the predictor.

<sup>c</sup> number of studies without a significant association (*p*-value  $\geq$  0.05) between the predictor and COVID-19 vaccine uptake/total number of studies examining the predictor. NS: non-significant.  $\uparrow$  more likely to accept.  $\downarrow$  less likely to accept.  $\neg$  not investigated.

### 4. Discussion

This meta-analysis identified, for the first time, the prevalence of COVID-19 vaccine uptake among HCWs based on data from 555,561 HCWs worldwide. Moreover, we found several predictors of HCWs' decisions to receive a COVID-19 vaccine. Specifically, we found that older HCWs, white HCWs, physicians, those who had received the seasonal influenza vaccine, HCWs who provide care to COVID-19 patients, and those who trust COVID-19 vaccines are more likely to have been vaccinated. On the other hand, prior SARS-CoV-2 was associated with a decrease in vaccine uptake.

### 4.1. COVID-19 Vaccine Uptake

The overall prevalence of COVID-19 vaccine uptake among HCWs in our metaanalysis, 77.3%, is higher than that detected in the general population, 67.6% [57]. This finding is confirmed by the literature since HCWs are more likely than the general population to accept a COVID-19 vaccine [58,59]. Lack of scientific knowledge and low understanding of COVID-19 vaccines among non-healthcare workers could explain the higher acceptance rate of healthcare workers.

Although our study showed a high COVID-19 vaccine uptake rate among HCWs, not all of them received a COVID-19 vaccine. In particular, an important percentage (22.7%) of the HCWs in our study refused vaccination despite availability and accessibility showing that HCWs are not immune to vaccine hesitancy. Indeed, the WHO defines vaccine hesitancy as 1 of the 10 most important threats to global health in 2019 [60]. It is necessary to increase the uptake of COVID-19 vaccination by HCWs since they provide care to COVID-19 patients, and high infection rate among HCWs could result in a significant reduction in this essential workforce. Moreover, vaccinated and well-informed HCWs are an important source of COVID-19 vaccine information and are more likely to recommend COVID-19 vaccination to families, colleagues, and their patients [61]. HCWs should inform individuals and especially patients about the safety and effectiveness of COVID-19 vaccination since their vaccine hesitancy may exacerbate patient hesitancy [62]. HCWs are trusted professionals and could serve as a role model of healthy behavior of the general population, improving vaccine coverage [63].

Our findings demonstrate the highest prevalence of COVID-19 vaccine uptake among HCWs in North America (85.6%) and the lowest prevalence among those in Africa (65.6%). A similar trend is observed in the vaccination of the general population worldwide since the percentage of population to have received at least one dose of a COVID-19 vaccine is 80% in North America and Asia, 69% in Europe, and 27% in Africa [57]. The majority of the countries in Africa missed the WHO targets: 40% of a country's population should have been vaccinated by end December 2021, and 70% by mid-2022 [64]. Inconsistent supply of COVID-19 vaccines to Africa, low country-level preparedness against a pandemic, vaccine hesitancy, and distrust are the main reasons for the low vaccination uptake in Africa [64]. Africa's low vaccination rate is a threat to global effectiveness of COVID-19 vaccines since new variants could emerge from populations with low vaccine coverage. Therefore, positive attitudes of HCWs in Africa towards COVID-19 vaccination is paramount since they are a professional trusted source of information, and their opinion could improve vaccination coverage [65].

### 4.2. Predictors of COVID-19 Vaccine Uptake

We found variation in vaccine uptake across races since white HCWs are more likely to receive a COVID-19 vaccine. Several studies in the general population confirm that COVID-19 vaccination uptake is higher among white individuals than ethnic minority groups and especially black individuals [66–68]. Reduced vaccine uptake in ethnic minority groups is not unique to COVID-19 since this phenomenon was also observed for the H1N1 flu pandemic in 2009 [69,70]. Ethnicity is interrelated with other barriers to COVID-19 vaccine uptake, such as lower educational level and socioeconomic status, religion, belief in conspiracy theories, and lack of trust in the government, healthcare systems, and

employers [71–73]. These findings give significant cause for concern, since SARS-CoV-2 infection rate and COVID-19-related adverse outcomes are higher in these groups [6,74–76]. Thus, there is an urgent to implement targeted interventions in order to overcome barriers to COVID-19 vaccination in ethnic minority groups [72,73,77].

Our review identified that physicians were more likely to be vaccinated than other staff groups. Moreover, the overall prevalence of COVID-19 vaccine uptake among physicians in our meta-analysis, 83.6%, is higher than that detected for nurses, 77.4%. Concerns about the safety, effectiveness, and side effects of COVID-19 vaccines and lack of perceived need for vaccination are the main reasons for vaccine hesitancy among nurses [78,79]. Nurses' unwillingness to accept a COVID-19 vaccine is concerning since they are among the most trusted HCWs, and their attitudes towards vaccination can influence patient vaccination decisions [80,81]. Moreover, nurses are the frontline HCWs that provide direct care to COVID-19 patients, and thus nurses' occupational risk of exposure to SARS-CoV-2 is very high [82–85]. The situation is worse for the nurses in ethnic minority groups since they have already been disproportionately affected by the pandemic. For instance, Filipino nurses comprise 25% of COVID-19-related deaths among nurses in the USA, although they make up 4% of the nursing workforce in the country [86].

Confidence in COVID-19 vaccine safety and effectiveness was found to be a positive predictor of COVID-19 vaccine uptake in our systematic review. Negative attitudes towards COVID-19 vaccination, concerns for side effects and future effects, and lack of confidence in safety and effectiveness are more common among unvaccinated HCWs [44,87,88]. The novelty and the rapid production of COVID-19 vaccines worldwide could explain mistrust of HCWs [89]. It is reasonable that some HCWs may have delayed vaccination until new data emerged. Therefore, additional and updated information about safety and effectiveness of vaccines may increase vaccine acceptance among HCWs. Detailed data on safety and surveillance regarding the COVID-19 vaccines could help HCWs to overcome their fear and hesitancy.

We found that seasonal influenza vaccination is a positive predictor of COVID-19 vaccine uptake. Flu vaccination denotes a positive attitude of HCWs towards vaccines, and promotion of annual influenza vaccination may have a positive effect in future COVID-19 vaccine acceptance. A systematic review has already shown that influenza vaccination positively affects HWCs' intention to receive a COVID-19 vaccine [21]. However, since the flu vaccination rate among HCWs is low [90,91], investment and promotion of seasonal influenza vaccination is crucial.

According to our systematic review, direct care for COVID-19 patients was associated with vaccine uptake among HCWs. The literature supports this finding since a scoping review of 35 studies with 16,158 HCWs found that HCWs that provide care to COVID-19 patients are more likely to accept COVID-19 vaccines [14]. Direct patient care may be associated with higher severity perception of COVID-19, which drives nurses to be vaccinated more often [56].

It is not surprising that older age was a positive predictor of COVID-19 vaccine uptake among HCWs in our study. Early studies in the general population of the USA confirm this finding since vaccination coverage is lower and increased more slowly over time among younger adults [67,92]. Older age is a well-known significant predictor of COVID-19 mortality [93,94]. Thus, older adults may feel more vulnerable to COVID-19, which probably encourages them to take a COVID-19 vaccine considering health benefits. On the other hand, younger adults may perceive a lower personal risk of COVID-19-related outcomes.

Finally, we found that a prior SARS-CoV-2 infection is associated with a decrease in COVID-19 vaccine uptake. This finding can be explained by the fact that HCWs with a confirmed SARS-CoV-2 infection may believe that they have acquired sufficient immuno-logical protection [41]. However, waning humoral immunity to SARS-CoV-2 in those who have had confirmed COVID-19 [95] and new variants of SARS-CoV-2 [2] threaten people's immunization and increase risk of infection over time.

#### 4.3. Limitations

Our systematic review and meta-analysis have several limitations. First, heterogeneity in the results of the meta-analysis was very high. We performed subgroup analysis and meta-regression analysis for several variables to overcome this bias, but it is impossible to address all possible sources of heterogeneity. Moreover, data for certain variables were limited. For example, some authors have not presented the mean age of the samples, but they have used different cut-off points to create age groups. Therefore, age data for these studies cannot be included in the meta-regression analysis. Second, authors mainly investigated the sociodemographic characteristics of HCWs as possible predictors of vaccine uptake. Thus, further studies should be conducted in order to investigate in-depth the predictors of vaccine uptake, e.g., psychological factors and social media factors. Third, studies were conducted mainly in the USA, Europe, and Africa, and thus we cannot generalize the results. However, we conducted a subgroup analysis in order to define the vaccine uptake in the different continents. Fourth, studies were conducted from January 2021 to February 2022. Since knowledge of COVID-19 vaccines and new variants of SARS-CoV-2 is increasing significantly on an ongoing basis, further studies should be conducted in order to capture the attitudes of HCWs in the future. Fifth, all studies in our review were cross-sectional, and thus causal relationships between predictors and vaccine uptake cannot arise. Moreover, cohort studies reporting changes in HCWs' attitudes over time should add valuable evidence. Finally, only 2 out of 25 studies in our review used nationally representative samples, and thus a selection bias is probable in our review.

### 5. Conclusions

This systematic review and meta-analysis of HCWs' decisions to take a COVID-19 vaccine found that 77.3% out of 555,561 HCWs worldwide have received at least one dose of a COVID-19 vaccine. The overall prevalence of COVID-19 vaccine uptake was 83.6% and 77.4% for physicians and nurses, respectively. Being older, white, or a physician; receiving the seasonal influenza vaccine; providing care to COVID-19 patients; and trusting COVID-19 vaccines were enabling factors for the COVID-19 vaccine uptake. Deep understanding of the factors that influence HCWs' decisions to receive a COVID-19 vaccine is critical to implementing tailored communication strategies for HCWs who are at risk for not getting vaccinated, e.g., HCWs who belong to ethnic minority groups.

Since 22.7% of the HCWs in our full sample refused to receive a COVID-19 vaccine, education and policy-based interventions are needed in order to improve the vaccination coverage among HCWs. In particular, transparency of data on the safety and efficacy of vaccines is seen as key to improving vaccine uptake. HCWs should play a pivotal role in the acceptance of COVID-19 vaccination by the general population. Low compliance for COVID-19 vaccination among HCWs is an enormous risk for healthcare systems and public health. HCWs are frontline workers against COVID-19 experiencing high levels of burnout and mental health issues during the pandemic. Thus, vaccination of HCWs is an ethical duty of healthcare systems. Since COVID-19 vaccine policymaking is a complex and unique issue, multi-component interventions (e.g., tailored messages, incentives, educational material, on-site vaccination, minimization of inequities, financial and social support) seem to be an effective strategy to improve vaccination coverage among HCWs.

**Supplementary Materials:** The following supporting information can be downloaded at: https:// www.mdpi.com/article/10.3390/vaccines10101637/s1, Figure S1: Leave-one-out sensitivity analysis for healthcare workers vaccinated against COVID-19; Figure S2: Funnel plot of healthcare workers vaccinated against COVID-19; Figure S3: Forest plot of healthcare workers vaccinated against COVID-19 according to the continent that studies were conducted; Figure S4: Leave-one-out sensitivity analysis for physicians vaccinated against COVID-19; Figure S5: Funnel plot of physicians vaccinated against COVID-19; Figure S6: Forest plot of physicians vaccinated against COVID-19 according to the continent that studies were conducted; Figure S7: Leave-one-out sensitivity analysis for nurses vaccinated against COVID-19; Figure S8: Funnel plot of nurses vaccinated against COVID-19; Figure S9: Forest plot of nurses vaccinated against COVID-19 according to the continent that studies were conducted; Table S1: Overview of the studies included in systematic review. Table S2: Quality of studies included in this systematic review; Table S3: COVID-19 vaccine uptake among healthcare workers. Table S4: Measures of effect and precision between predictors and COVID-19 vaccine uptake among healthcare workers. Table S5: Measures of effect and precision between predictors and COVID-19 vaccine uptake among healthcare workers [32–56].

Author Contributions: Conceptualization, P.G., I.V. and A.K.; methodology, P.G., I.V., A.K., O.S., O.K., T.K. and T.M.-S.; software, P.G. and A.K.; validation, I.V. and O.S.; formal analysis, P.G. and A.K.; investigation, P.G., I.V. and O.K.; resources, T.K. and T.M.-S.; data curation, O.K., A.K., T.K. and D.K.; writing—original draft preparation, P.G., I.V., A.K. and D.K.; writing—review and editing, P.G., I.V., A.K., O.S., O.K., T.K., T.M.-S. and D.K.; visualization, P.G.; supervision, P.G.; project administration, P.G. All authors have read and agreed to the published version of the manuscript.

Funding: This research received no external funding.

Institutional Review Board Statement: Not applicable.

Informed Consent Statement: Not applicable.

**Data Availability Statement:** The data presented in this study are available on request from the corresponding author.

Conflicts of Interest: The authors declare no conflict of interest.

### References

- 1. Worldometer COVID-19 Coronavirus Pandemic. 2022. Available online: https://www.worldometers.info/coronavirus/ (accessed on 28 August 2022).
- Chung, H.-Y.; Jian, M.-J.; Chang, C.-K.; Lin, J.-C.; Yeh, K.-M.; Chen, C.-W.; Hsieh, S.-S.; Hung, K.-S.; Tang, S.-H.; Perng, C.-L.; et al. Emergency SARS-CoV-2 Variants of Concern: Novel Multiplex Real-Time RT-PCR Assay for Rapid Detection and Surveillance. *Microbiol. Spectr.* 2022, 10, e02513-21. [CrossRef] [PubMed]
- Haque, A.; Pant, A.B. Mitigating COVID-19 in the Face of Emerging Virus Variants, Breakthrough Infections and Vaccine Hesitancy. J. Autoimmun. 2022, 127, 102792. [CrossRef] [PubMed]
- World Health Organization. The Impact of COVID-19 on Health and Care Workers: A Closer Look at Deaths; World Health Organization: Geneva, Switzerland, 2021; Available online: https://apps.who.int/iris/bitstream/handle/10665/345300/WHO-HWF-WorkingPaper-2021.1-eng.pdf (accessed on 28 August 2022).
- Ferland, L.; Carvalho, C.; Gomes Dias, J.; Lamb, F.; Adlhoch, C.; Suetens, C.; Beauté, J.; Kinross, P.; Plachouras, D.; Hannila-Handelberg, T.; et al. Risk of Hospitalization and Death for Healthcare Workers with COVID-19 in Nine European Countries, January 2020–January 2021. J. Hosp. Infect. 2022, 119, 170–174. [CrossRef] [PubMed]
- Martin, C.A.; Patel, P.; Goss, C.; Jenkins, D.R.; Price, A.; Barton, L.; Gupta, P.; Zaccardi, F.; Jerina, H.; Duraisingham, S.; et al. Demographic and Occupational Determinants of Anti-SARS-CoV-2 IgG Seropositivity in Hospital Staff. J. Public Health 2022, 44, 234–245. [CrossRef] [PubMed]
- Shah, A.S.V.; Wood, R.; Gribben, C.; Caldwell, D.; Bishop, J.; Weir, A.; Kennedy, S.; Reid, M.; Smith-Palmer, A.; Goldberg, D.; et al. Risk of Hospital Admission with Coronavirus Disease 2019 in Healthcare Workers and Their Households: Nationwide Linkage Cohort Study. *BMJ* 2020, 371, m3582. [CrossRef]
- 8. Gholami, M.; Fawad, I.; Shadan, S.; Rowaiee, R.; Ghanem, H.; Hassan Khamis, A.; Ho, S.B. COVID-19 and Healthcare Workers: A Systematic Review and Meta-Analysis. *Int. J. Infect. Dis.* **2021**, *104*, 335–346. [CrossRef]
- Gómez-Ochoa, S.A.; Franco, O.H.; Rojas, L.Z.; Raguindin, P.F.; Roa-Díaz, Z.M.; Wyssmann, B.M.; Guevara, S.L.R.; Echeverría, L.E.; Glisic, M.; Muka, T. COVID-19 in Health-Care Workers: A Living Systematic Review and Meta-Analysis of Prevalence, Risk Factors, Clinical Characteristics, and Outcomes. *Am. J. Epidemiol.* 2021, 190, 161–175. [CrossRef]
- 10. Anand, P.; Stahel, V.P. Review the Safety of COVID-19 MRNA Vaccines: A Review. Patient Saf. Surg. 2021, 15, 20. [CrossRef]
- 11. Pormohammad, A.; Zarei, M.; Ghorbani, S.; Mohammadi, M.; Razizadeh, M.H.; Turner, D.L.; Turner, R.J. Efficacy and Safety of COVID-19 Vaccines: A Systematic Review and Meta-Analysis of Randomized Clinical Trials. *Vaccines* **2021**, *9*, 467. [CrossRef]
- 12. Liu, Q.; Qin, C.; Liu, M.; Liu, J. Effectiveness and Safety of SARS-CoV-2 Vaccine in Real-World Studies: A Systematic Review and Meta-Analysis. *Infect. Dis. Poverty* **2021**, *10*, 132. [CrossRef]
- 13. Ma, Y.; Deng, J.; Liu, Q.; Du, M.; Liu, M.; Liu, J. Effectiveness and Safety of COVID-19 Vaccine among Pregnant Women in Real-World Studies: A Systematic Review and Meta-Analysis. *Vaccines* **2022**, *10*, 246. [CrossRef] [PubMed]
- 14. Biswas, N.; Mustapha, T.; Khubchandani, J.; Price, J.H. The Nature and Extent of COVID-19 Vaccination Hesitancy in Healthcare Workers. *J. Community Health* **2021**, *46*, 1244–1251. [CrossRef]
- de Albuquerque Veloso Machado, M.; Roberts, B.; Wong, B.L.H.; van Kessel, R.; Mossialos, E. The Relationship between the COVID-19 Pandemic and Vaccine Hesitancy: A Scoping Review of Literature until August 2021. *Front. Public Health* 2021, 9,747787. [CrossRef] [PubMed]

- Heyerdahl, L.W.; Dielen, S.; Nguyen, T.; Van Riet, C.; Kattumana, T.; Simas, C.; Vandaele, N.; Vandamme, A.-M.; Vandermeulen, C.; Giles-Vernick, T.; et al. Doubt at the Core: Unspoken Vaccine Hesitancy among Healthcare Workers. *Lancet Reg. Health Eur.* 2022, 12, 100289. [CrossRef] [PubMed]
- 17. Bianchi, F.P.; Stefanizzi, P.; Brescia, N.; Lattanzio, S.; Martinelli, A.; Tafuri, S. COVID-19 Vaccination Hesitancy in Italian Healthcare Workers: A Systematic Review and Meta-Analysis. *Expert Rev. Vaccines* **2022**, *21*, 1289–1300. [CrossRef]
- Peterson, C.J.; Lee, B.; Nugent, K. COVID-19 Vaccination Hesitancy among Healthcare Workers—A Review. *Vaccines* 2022, 10, 948. [CrossRef]
- Carter, B.; Collins, J.T.; Barlow-Pay, F.; Rickard, F.; Bruce, E.; Verduri, A.; Quinn, T.J.; Mitchell, E.; Price, A.; Vilches-Moraga, A.; et al. Nosocomial COVID-19 Infection: Examining the Risk of Mortality. The COPE-Nosocomial Study (COVID in Older PEople). *J. Hosp. Infect.* 2020, 106, 376–384. [CrossRef]
- Moynan, D.; Cagney, M.; Dhuthaigh, A.N.; Foley, M.; Salter, A.; Reidy, N.; Reidy, P.; de Barra, E.; Fitzpatrick, F. The Role of Healthcare Staff COVID-19 Screening in Infection Prevention & Control. J. Infect. 2020, 81, e53–e54. [CrossRef]
- Galanis, P.; Vraka, I.; Fragkou, D.; Bilali, A.; Kaitelidou, D. Intention of Healthcare Workers to Accept COVID-19 Vaccination and Related Factors: A Systematic Review and Meta-Analysis. *Asian Pac. J. Trop. Med.* 2021, 14, 543. [CrossRef]
- 22. Shui, X.; Wang, F.; Li, L.; Liang, Q. COVID-19 Vaccine Acceptance among Healthcare Workers in China: A Systematic Review and Meta-Analysis. *PLoS ONE* **2022**, *17*, e0273112. [CrossRef]
- Luo, C.; Yang, Y.; Liu, Y.; Zheng, D.; Shao, L.; Jin, J.; He, Q. Intention to COVID-19 Vaccination and Associated Factors among Health Care Workers: A Systematic Review and Meta-Analysis of Cross-Sectional Studies. *Am. J. Infect. Control* 2021, 49, 1295–1304. [CrossRef] [PubMed]
- Ackah, M.; Ameyaw, L.; Gazali Salifu, M.; Afi Asubonteng, D.P.; Osei Yeboah, C.; Narkotey Annor, E.; Abena Kwartemaa Ankapong, E.; Boakye, H. COVID-19 Vaccine Acceptance among Health Care Workers in Africa: A Systematic Review and Meta-Analysis. *PLoS ONE* 2022, 17, e0268711. [CrossRef]
- 25. Desye, B. Prevalence and Determinants of COVID-19 Vaccine Acceptance Among Healthcare Workers: A Systematic Review. *Front. Public Health* **2022**, *10*, 941206. [CrossRef] [PubMed]
- Moher, D.; Liberati, A.; Tetzlaff, J.; Altman, D.G. The PRISMA Group Preferred Reporting Items for Systematic Reviews and Meta-Analyses: The PRISMA Statement. *PLoS Med.* 2009, 6, e1000097. [CrossRef]
- Santos, W.M.; Secoli, S.R.; Püschel, V.A. The Joanna Briggs Institute Approach for Systematic Reviews. *Rev. Latino-Am. Enferm.* 2018, 26, e3074. [CrossRef]
- Barendregt, J.J.; Doi, S.A.; Lee, Y.Y.; Norman, R.E.; Vos, T. Meta-Analysis of Prevalence. J. Epidemiol. Community Health 2013, 67, 974–978. [CrossRef]
- 29. Higgins, J.P.T. Measuring Inconsistency in Meta-Analyses. BMJ 2003, 327, 557–560. [CrossRef]
- 30. Egger, M.; Smith, G.D.; Schneider, M.; Minder, C. Bias in Meta-Analysis Detected by a Simple, Graphical Test. *BMJ* **1997**, *315*, 629–634. [CrossRef]
- 31. Wallace, B.C.; Schmid, C.H.; Lau, J.; Trikalinos, T.A. Meta-Analyst: Software for Meta-Analysis of Binary, Continuous and Diagnostic Data. *BMC Med. Res. Methodol.* 2009, *9*, 80. [CrossRef]
- Choi, K.; Rondinelli, J.; Cuenca, E.; Lewin, B.; Chang, J.; Luo, Y.X.; Bronstein, D.; Bruxvoort, K. Race/Ethnicity Differences in COVID-19 Vaccine Uptake Among Nurses. J. Transcult. Nurs. 2022, 33, 134–140. [CrossRef]
- Halbrook, M.; Gadoth, A.; Martin-Blais, R.; Gray, A.N.; Kashani, S.; Kazan, C.; Kane, B.; Tobin, N.H.; Ferbas, K.G.; Aldrovandi, G.M.; et al. Longitudinal Assessment of Coronavirus Disease 2019 Vaccine Acceptance and Uptake Among Frontline Medical Workers in Los Angeles, California. *Clin. Infect. Dis.* 2022, 74, 1166–1173. [CrossRef] [PubMed]
- Laiyemo, A.O.; Asemota, J.; Deonarine, A.; Aduli, F.; McDonald-Pinkett, S. Minority Healthcare Workers' Perception of Safety and COVID-19 Vaccination Uptake. J. Gen. Intern. Med. 2022, 37, 1006–1007. [CrossRef] [PubMed]
- Lucaccioni, H.; Chakhunashvili, G.; McKnight, C.J.; Zardiashvili, T.; Jorgensen, P.; Pebody, R.; Kissling, E.; Katz, M.A.; Sanodze, L. Sociodemographic and Occupational Factors Associated with Low Early Uptake of COVID-19 Vaccine in Hospital-Based Healthcare Workers, Georgia, March–July 2021. Vaccines 2022, 10, 1197. [CrossRef] [PubMed]
- Dahie, H.A.; Mohamoud, J.H.; Adam, M.H.; Garba, B.; Dirie, N.I.; Sh. Nur, M.A.; Mohamed, F.Y. COVID-19 Vaccine Coverage and Potential Drivers of Vaccine Uptake among Healthcare Workers in SOMALIA: A Cross-Sectional Study. *Vaccines* 2022, 10, 1116. [CrossRef]
- Zdravkovic, M.; Popadic, V.; Nikolic, V.; Klasnja, S.; Brajkovic, M.; Manojlovic, A.; Nikolic, N.; Markovic-Denic, L. COVID-19 Vaccination Willingness and Vaccine Uptake among Healthcare Workers: A Single-Center Experience. *Vaccines* 2022, *10*, 500. [CrossRef]
- 38. Agha, S.; Chine, A.; Lalika, M.; Pandey, S.; Seth, A.; Wiyeh, A.; Seng, A.; Rao, N.; Badshah, A. Drivers of COVID-19 Vaccine Uptake amongst Healthcare Workers (HCWs) in Nigeria. *Vaccines* **2021**, *9*, 1162. [CrossRef]
- Baniak, L.M.; Luyster, F.S.; Raible, C.A.; McCray, E.E.; Strollo, P.J. COVID-19 Vaccine Hesitancy and Uptake among Nursing Staff during an Active Vaccine Rollout. *Vaccines* 2021, 9, 858. [CrossRef]
- 40. Xu, B.; Gao, X.; Zhang, X.; Hu, Y.; Yang, H.; Zhou, Y.-H. Real-World Acceptance of COVID-19 Vaccines among Healthcare Workers in Perinatal Medicine in China. *Vaccines* **2021**, *9*, 704. [CrossRef]

- Martin, C.A.; Marshall, C.; Patel, P.; Goss, C.; Jenkins, D.R.; Ellwood, C.; Barton, L.; Price, A.; Brunskill, N.J.; Khunti, K.; et al. SARS-CoV-2 Vaccine Uptake in a Multi-Ethnic UK Healthcare Workforce: A Cross-Sectional Study. *PLoS Med.* 2021, 18, e1003823. [CrossRef]
- 42. Narayan, P.; Ts, S.K.; Bv, M.M.; Ghorai, P.A.; Rupert, E.; Shetty, D.P. Uptake and Impact of Vaccination against COVID-19 among Healthcare Workers-Evidence from a Multicentre Study. *Am. J. Infect. Control.* **2022**, *50*, 361–363. [CrossRef]
- 43. Farah, W.; Breeher, L.; Shah, V.; Hainy, C.; Tommaso, C.P.; Swift, M.D. Disparities in COVID-19 Vaccine Uptake among Health Care Workers. *Vaccine* 2022, 40, 2749–2754. [CrossRef] [PubMed]
- 44. Alya, W.A.; Maraqa, B.; Nazzal, Z.; Odeh, M.; Makhalfa, R.; Nassif, A.; Aabed, M. COVID-19 Vaccine Uptake and Its Associated Factors among Palestinian Healthcare Workers: Expectations Beaten by Reality. *Vaccine* **2022**, *40*, 3713–3719. [CrossRef] [PubMed]
- Galanis, P.; Moisoglou, I.; Vraka, I.; Siskou, O.; Konstantakopoulou, O.; Katsiroumpa, A.; Kaitelidou, D. Predictors of COVID-19 Vaccine Uptake in Healthcare Workers: A Cross-Sectional Study in Greece. J. Occup. Environ. Med. 2022, 64, e191–e196. [CrossRef] [PubMed]
- Doran, J.; Seyidov, N.; Mehdiyev, S.; Gon, G.; Kissling, E.; Herdman, T.; Suleymanova, J.; Rehse, A.P.C.; Pebody, R.; Katz, M.A.; et al. Factors Associated with Early Uptake of COVID-19 Vaccination among Healthcare Workers in Azerbaijan, 2021. *Influenza Resp. Viruses* 2022, *16*, 626–631. [CrossRef]
- Dubov, A.; Distelberg, B.J.; Abdul-Mutakabbir, J.C.; Peteet, B.; Roberts, L.; Montgomery, S.B.; Rockwood, N.; Patel, P.; Shoptaw, S.; Chrissian, A.A. Racial/Ethnic Variances in COVID-19 Inoculation among Southern California Healthcare Workers. *Vaccines* 2022, 10, 1331. [CrossRef]
- 48. Rikitu Terefa, D.; Shama, A.T.; Feyisa, B.R.; Ewunetu Desisa, A.; Geta, E.T.; Chego Cheme, M.; Tamiru Edosa, A. COVID-19 Vaccine Uptake and Associated Factors Among Health Professionals in Ethiopia. *Infect. Drug Resist.* **2021**, *14*, 5531–5541. [CrossRef]
- Oliver, K.; Raut, A.; Pierre, S.; Silvera, L.; Boulos, A.; Gale, A.; Baum, A.; Chory, A.; Davis, N.J.; D'Souza, D.; et al. Factors Associated with COVID-19 Vaccine Receipt at Two Integrated Healthcare Systems in New York City: A Cross-Sectional Study of Healthcare Workers. *BMJ Open* 2022, *12*, e053641. [CrossRef]
- Bedston, S.; Akbari, A.; Jarvis, C.I.; Lowthian, E.; Torabi, F.; North, L.; Lyons, J.; Perry, M.; Griffiths, L.J.; Owen, R.K.; et al. COVID-19 Vaccine Uptake, Effectiveness, and Waning in 82,959 Health Care Workers: A National Prospective Cohort Study in Wales. *Vaccine* 2022, 40, 1180–1189. [CrossRef]
- 51. Moucheraud, C.; Phiri, K.; Whitehead, H.S.; Songo, J.; Lungu, E.; Chikuse, E.; Phiri, S.; van Oosterhout, J.J.; Hoffman, R.M. Uptake of the COVID-19 Vaccine among Healthcare Workers in Malawi. *Int. Health* **2022**, ihac007. [CrossRef]
- 52. Schrading, W.A.; Trent, S.A.; Paxton, J.H.; Rodriguez, R.M.; Swanson, M.B.; Mohr, N.M.; Talan, D.A.; Project COVERED Emergency Department Network; Bahamon, M. Vaccination Rates and Acceptance of SARS-CoV-2 Vaccination among U.S. Emergency Department Health Care Personnel. *Acad. Emerg. Med.* **2021**, *28*, 455–458. [CrossRef]
- 53. Kraft, K.B.; Elgersma, I.; Lyngstad, T.M.; Elstrøm, P.; Telle, K. COVID-19 Vaccination Rates among Health Care Workers by Immigrant Background. A Nation-Wide Registry Study from Norway; Public and Global Health: New York, NY, USA, 2021.
- 54. Abubakar, A.T.; Suleiman, K.; Ahmad, S.I.; Suleiman, S.Y.; Ibrahim, U.B.; Suleiman, B.A.; Haladu, S.A.; Al-Mustapha, A.I.; Abubakar, M.I. *Acceptance of COVID-19 Vaccine among Healthcare Workers in Katsina State, Northwest Nigeria*; Public and Global Health: New York, NY, USA, 2022.
- 55. Gopaul, C.D.; Ventour, D.; Thomas, D. COVID-19 Vaccine Acceptance and Uptake Among Healthcare Workers in Trinidad & Tobago; Public and Global Health: New York, NY, USA, 2022.
- 56. Akech, G.M.; Kanyike, A.M.; Nassozi, A.G.; Aguti, B.; Nakawuki, A.W.; Kimbugwe, D.; Kiggundu, J.; Maiteki, R.; Mukyala, D.; Bongomin, F.; et al. COVID-19 Vaccination Uptake and Self-Reported Side Effects among Healthcare Workers in Mbale City Eastern Uganda. *medRxiv* 2022. [CrossRef]
- 57. Our World in Data Coronavirus (COVID-19) Vaccinations. Available online: https://ourworldindata.org/covid-vaccinations (accessed on 28 August 2022).
- 58. Al-Metwali, B.Z.; Al-Jumaili, A.A.; Al-Alag, Z.A.; Sorofman, B. Exploring the Acceptance of COVID-19 Vaccine among Healthcare Workers and General Population Using Health Belief Model. *J. Eval. Clin. Pract.* **2021**, 27, 1112–1122. [CrossRef] [PubMed]
- Wang, M.-W.; Wen, W.; Wang, N.; Zhou, M.-Y.; Wang, C.; Ni, J.; Jiang, J.; Zhang, X.; Feng, Z.-H.; Cheng, Y.-R. COVID-19 Vaccination Acceptance Among Healthcare Workers and Non-Healthcare Workers in China: A Survey. *Front. Public Health* 2021, 9,709056. [CrossRef] [PubMed]
- 60. World Health Organization. *Ten Threats to Global Health in 2019;* World Health Organization: Geneva, Switzerland, 2020; Available online: https://www.who.int/news-room/spotlight/ten-threats-to-global-health-in-2019 (accessed on 28 August 2022).
- Wang, K.; Wong, E.L.Y.; Ho, K.F.; Cheung, A.W.L.; Chan, E.Y.Y.; Yeoh, E.K.; Wong, S.Y.S. Intention of Nurses to Accept Coronavirus Disease 2019 Vaccination and Change of Intention to Accept Seasonal Influenza Vaccination during the Coronavirus Disease 2019 Pandemic: A Cross-Sectional Survey. *Vaccine* 2020, *38*, 7049–7056. [CrossRef] [PubMed]
- 62. Bogart, L.M.; Dong, L.; Gandhi, P.; Klein, D.J.; Smith, T.L.; Ryan, S.; Ojikutu, B.O. COVID-19 Vaccine Intentions and Mistrust in a National Sample of Black Americans. *J. Natl. Med. Assoc.* **2022**, *113*, 599–611. [CrossRef]
- 63. Paterson, P.; Meurice, F.; Stanberry, L.R.; Glismann, S.; Rosenthal, S.L.; Larson, H.J. Vaccine Hesitancy and Healthcare Providers. *Vaccine* **2016**, *34*, 6700–6706. [CrossRef]
- 64. Bwire, G.; Ario, A.R.; Eyu, P.; Ocom, F.; Wamala, J.F.; Kusi, K.A.; Ndeketa, L.; Jambo, K.C.; Wanyenze, R.K.; Talisuna, A.O. The COVID-19 Pandemic in the African Continent. *BMC Med.* **2022**, *20*, 167. [CrossRef]

- 65. Lin, C.; Mullen, J.; Smith, D.; Kotarba, M.; Kaplan, S.J.; Tu, P. Healthcare Providers' Vaccine Perceptions, Hesitancy, and Recommendation to Patients: A Systematic Review. *Vaccines* **2021**, *9*, 713. [CrossRef]
- Glampson, B.; Brittain, J.; Kaura, A.; Mulla, A.; Mercuri, L.; Brett, S.; Aylin, P.; Sandall, T.; Goodman, I.; Redhead, J.; et al. North West London COVID-19 Vaccination Programme: Real-World Evidence for Vaccine Uptake and Effectiveness. *medRxiv* 2021. [CrossRef]
- 67. McCabe, S.D.; Hammershaimb, E.A.; Cheng, D.; Shi, A.; Shyr, D.; Shen, S.; Cole, L.D.; Cataldi, J.R.; Allen, W.; Probasco, R.; et al. Unraveling Attributes of COVID-19 Vaccine Hesitancy and Uptake in the U.S.: A Large Nationwide Study. *medRxiv* 2021. [CrossRef]
- 68. Nguyen, L.H.; Joshi, A.D.; Drew, D.A.; Merino, J.; Ma, W.; Lo, C.-H.; Kwon, S.; Wang, K.; Graham, M.S.; Polidori, L.; et al. Racial and Ethnic Differences in COVID-19 Vaccine Hesitancy and Uptake. *medRxiv* 2021. [CrossRef]
- Ayers, C.K.; Kondo, K.K.; Williams, B.E.; Kansagara, D.; Advani, S.M.; Smith, M.; Young, S.; Saha, S. Disparities in H1N1 Vaccination Rates: A Systematic Review and Evidence Synthesis to Inform COVID-19 Vaccination Efforts. *J. Gen. Intern. Med.* 2021, 36, 1734–1745. [CrossRef]
- 70. Burger, A.E.; Reither, E.N.; Mamelund, S.-E.; Lim, S. Black-White Disparities in 2009 H1N1 Vaccination among Adults in the United States: A Cautionary Tale for the COVID-19 Pandemic. *Vaccine* **2021**, *39*, 943–951. [CrossRef] [PubMed]
- 71. Mills, M.; Rahal, C. COVID-19 Vaccine Deployment: Behaviour, Ethics, Misinformation and Policy Strategies.; Royal Society: London, UK, 2020.
- 72. Scientific Advisory Group for Emergencies. Factors Influencing COVID-19 Vaccine Uptake among Minority Ethnic Groups, 17 December 2020; Scientific Advisory Group for Emergencies: London, UK, 2021; Available online: https://assets.publishing.service. gov.uk/government/uploads/system/uploads/attachment\_data/file/952716/s0979-factors-influencing-vaccine-uptakeminority-ethnic-groups.pdf (accessed on 28 August 2022).
- 73. Woolf, K.; McManus, I.C.; Martin, C.A.; Nellums, L.B.; Guyatt, A.L.; Melbourne, C.; Bryant, L.; Gogoi, M.; Wobi, F.; Al-Oraibi, A.; et al. Ethnic Differences in SARS-CoV-2 Vaccine Hesitancy in United Kingdom Healthcare Workers: Results from the UK-REACH Prospective Nationwide Cohort Study. *Lancet Reg. Health Eur.* 2021, *9*, 100180. [CrossRef] [PubMed]
- 74. Martin, C.A.; Jenkins, D.R.; Minhas, J.S.; Gray, L.J.; Tang, J.; Williams, C.; Sze, S.; Pan, D.; Jones, W.; Verma, R.; et al. Socio-Demographic Heterogeneity in the Prevalence of COVID-19 during Lockdown Is Associated with Ethnicity and Household Size: Results from an Observational Cohort Study. *EClinicalMedicine* 2020, 25, 100466. [CrossRef] [PubMed]
- 75. Sze, S.; Pan, D.; Nevill, C.R.; Gray, L.J.; Martin, C.A.; Nazareth, J.; Minhas, J.S.; Divall, P.; Khunti, K.; Abrams, K.R.; et al. Ethnicity and Clinical Outcomes in COVID-19: A Systematic Review and Meta-Analysis. *EClinicalMedicine* 2020, 29–30, 100630. [CrossRef] [PubMed]
- 76. Voysey, M.; Clemens, S.A.C.; Madhi, S.A.; Weckx, L.Y.; Folegatti, P.M.; Aley, P.K.; Angus, B.; Baillie, V.L.; Barnabas, S.L.; Bhorat, Q.E.; et al. Safety and Efficacy of the ChAdOx1 NCoV-19 Vaccine (AZD1222) against SARS-CoV-2: An Interim Analysis of Four Randomised Controlled Trials in Brazil, South Africa, and the UK. *Lancet* 2021, 397, 99–111. [CrossRef]
- 77. Razai, M.S.; Osama, T.; McKechnie, D.G.J.; Majeed, A. COVID-19 Vaccine Hesitancy among Ethnic Minority Groups. *BMJ* 2021, 372, n513. [CrossRef]
- American Nurses Association COVID Vaccine Facts for Nurses Survey. Available online: https://covidvaccinefacts4nurses.org/ covid-19-survey (accessed on 28 August 2022).
- Gadoth, A.; Halbrook, M.; Martin-Blais, R.; Gray, A.; Tobin, N.H.; Ferbas, K.G.; Aldrovandi, G.M.; Rimoin, A.W. Cross-Sectional Assessment of COVID-19 Vaccine Acceptance Among Health Care Workers in Los Angeles. *Ann. Intern. Med.* 2021, 174, 882–885. [CrossRef]
- 80. Ylitalo, K.R.; Lee, H.; Mehta, N.K. Health Care Provider Recommendation, Human Papillomavirus Vaccination, and Race/Ethnicity in the US National Immunization Survey. *Am. J. Public Health* **2013**, *103*, 164–169. [CrossRef]
- Zhang, J.; While, A.E.; Norman, I.J. Knowledge and Attitudes Regarding Influenza Vaccination among Nurses: A Research Review. Vaccine 2010, 28, 7207–7214. [CrossRef]
- Harrison, J.; Berry, S.; Mor, V.; Gifford, D. "Somebody Like Me": Understanding COVID-19 Vaccine Hesitancy among Staff in Skilled Nursing Facilities. J. Am. Med. Dir. Assoc. 2021, 22, 1133–1137. [CrossRef] [PubMed]
- 83. Kwok, K.O.; Li, K.-K.; Wei, W.I.; Tang, A.; Wong, S.Y.S.; Lee, S.S. Influenza Vaccine Uptake, COVID-19 Vaccination Intention and Vaccine Hesitancy among Nurses: A Survey. *Int. J. Nurs. Stud.* **2021**, *114*, 103854. [CrossRef]
- Lau, L.H.W.; Lee, S.S.; Wong, N.S. The Continuum of Influenza Vaccine Hesitancy among Nursing Professionals in Hong Kong. Vaccine 2020, 38, 6785–6793. [CrossRef] [PubMed]
- Wilson, A.M.; Abney, S.E.; King, M.-F.; Weir, M.H.; López-García, M.; Sexton, J.D.; Dancer, S.J.; Proctor, J.; Noakes, C.J.; Reynolds, K.A. COVID-19 and Use of Non-Traditional Masks: How Do Various Materials Compare in Reducing the Risk of Infection for Mask Wearers? J. Hosp. Infect. 2020, 105, 640–642. [CrossRef]
- 86. Nazareno, J.; Yoshioka, E.; Adia, A.C.; Restar, A.; Operario, D.; Choy, C.C. From Imperialism to Inpatient Care: Work Differences of Filipino and White Registered Nurses in the United States and Implications for COVID-19 through an Intersectional Lens. *Gender Work Organ.* **2021**, *28*, 1426–1446. [CrossRef]
- Di Gennaro, F.; Murri, R.; Segala, F.V.; Cerruti, L.; Abdulle, A.; Saracino, A.; Bavaro, D.F.; Fantoni, M. Attitudes towards Anti-SARS-CoV2 Vaccination among Healthcare Workers: Results from a National Survey in Italy. *Viruses* 2021, 13, 371. [CrossRef] [PubMed]

- Shaw, J.; Stewart, T.; Anderson, K.B.; Hanley, S.; Thomas, S.J.; Salmon, D.A.; Morley, C. Assessment of US Healthcare Personnel Attitudes Towards Coronavirus Disease 2019 (COVID-19) Vaccination in a Large University Healthcare System. *Clin. Infect. Dis.* 2021, 73, 1776–1783. [CrossRef]
- Viswanath, K.; Bekalu, M.; Dhawan, D.; Pinnamaneni, R.; Lang, J.; McLoud, R. Individual and Social Determinants of COVID-19 Vaccine Uptake. BMC Public Health 2021, 21, 818. [CrossRef]
- 90. Sheldenkar, A.; Lim, F.; Yung, C.F.; Lwin, M.O. Acceptance and Uptake of Influenza Vaccines in Asia: A Systematic Review. *Vaccine* **2019**, *37*, 4896–4905. [CrossRef]
- Wang, Q.; Yue, N.; Zheng, M.; Wang, D.; Duan, C.; Yu, X.; Zhang, X.; Bao, C.; Jin, H. Influenza Vaccination Coverage of Population and the Factors Influencing Influenza Vaccination in Mainland China: A Meta-Analysis. *Vaccine* 2018, 36, 7262–7269. [CrossRef] [PubMed]
- Diesel, J.; Sterrett, N.; Dasgupta, S.; Kriss, J.L.; Barry, V.; Vanden Esschert, K.; Whiteman, A.; Cadwell, B.L.; Weller, D.; Qualters, J.R.; et al. COVID-19 Vaccination Coverage Among Adults—United States, 14 December 2020–22 May 2021. MMWR Morb. Mortal. Wkly. Rep. 2021, 70, 922–927. [CrossRef] [PubMed]
- Mehraeen, E.; Karimi, A.; Barzegary, A.; Vahedi, F.; Afsahi, A.M.; Dadras, O.; Moradmand-Badie, B.; Seyed Alinaghi, S.A.; Jahanfar, S. Predictors of Mortality in Patients with COVID-19, A Systematic Review. *Eur. J. Integr. Med.* 2020, 40, 101226. [CrossRef]
- 94. Sepandi, M.; Taghdir, M.; Alimohamadi, Y.; Afrashteh, S.; Hosamirudsari, H. Factors Associated with Mortality in COVID-19 Patients: A Systematic Review and Meta-Analysis. *Iran. J. Public Health* **2020**, *49*, 1211. [CrossRef]
- Anderson, R.M.; Vegvari, C.; Truscott, J.; Collyer, B.S. Challenges in Creating Herd Immunity to SARS-CoV-2 Infection by Mass Vaccination. *Lancet* 2020, 396, 1614–1616. [CrossRef]