

Modular versus monoblock stem in revision total hip arthroplasty: a systematic review and meta-analysis

Biagio Zampogna^{1,2}, Giuseppe Francesco Papalia^{1,2}^, Francesco Rosario Parisi^{1,2}, Claudia Luciano³, Andrea Zampoli^{1,2}, Ferruccio Vorini^{1,2}, Giuseppe Marongiu⁴, Andrea Marinozzi^{1,2}, Pasquale Farsetti³, Rocco Papalia^{1,2}

¹Department of Orthopaedics and Trauma Surgery, Università Campus Bio-Medico di Roma, Rome, Italy; ²Research Unit of Orthopaedic and Trauma Surgery, Fondazione Policlinico Universitario Campus Bio-Medico, Rome, Italy; ³Section of Orthopaedics and Traumatology, Department of Clinical Science and Translational Medicine, the University of Rome "Tor Vergata", Rome, Italy; ⁴Orthopaedic Unit, Department of Surgical Sciences, University of Cagliari, Cagliari, Italy

Contributions: (I) Conception and design: B Zampogna, P Farsetti, R Papalia; (II) Administrative support: G Marongiu, A Marinozzi, P Farsetti, R Papalia; (III) Provision of study materials or patients: GF Papalia, FR Parisi, C Luciano, A Zampoli; (IV) Collection and assembly of data: FR Parisi, C Luciano, A Zampoli, F Vorini; (V) Data analysis and interpretation: B Zampogna, GF Papalia, FR Parisi, C Luciano, A Zampoli; (VI) Manuscript writing: All authors; (VII) Final approval of manuscript: All authors.

Correspondence to: Giuseppe Francesco Papalia, MD. Department of Orthopaedics and Trauma Surgery, Università Campus Bio-Medico di Roma, Rome, Italy; Research Unit of Orthopaedic and Trauma Surgery, Fondazione Policlinico Universitario Campus Bio-Medico, Via Alvaro del Portillo, 200, Rome 00128, Italy. Email: g.papalia@policlinicocampus.it.

Background: Total hip arthroplasty (THA) is estimated to grow in the following decades with a consequent increase of THA revisions (rTHA). This systematic review and meta-analysis aims to compare modular and monoblock stem in rTHA surgery, focusing on clinical and radiological outcomes and complication rates.

Methods: A literature search was performed using the following search strategy: ((Modular stem) OR (monolithic stem)) AND (hip review) on PubMed, Scopus, and Cochrane. Randomized controlled trials (RCTs) and observational studies (OS) compared clinical and radiological outcomes, and complication rates for monoblock and modular revision femoral stem were included. The risk of bias was assessed through the Methodological Index for Non-Randomized Studies (MINORS) score. The Review Manager (RevMan) software was used for the meta-analysis. The rate of complications was assessed using odds ratio (OR) with 95% confidence intervals (CIs).

Results: The authors included 11 OS and one RCT with 3,671 participants (mean age: 68.4 years old). The mean follow-up was 46.9 months. There was no prevalence of subsidence for one type of stem. Mean subsidence was from 0.92 to 10 mm for modular stem and from 1 to 15 mm for monoblock stem. Postoperative Harris Hip Score (HHS) showed better results with modular stems without statistical significance [mean difference (MD) =1.32; 95% CI: -1.62 to 4.27; P=0.38]. No statistically significant difference was found for dislocations (OR =2.48; 95% CI: 0.67 to 9.14; P=0.17), infections (OR =1.07; 95% CI: 0.51 to 2.23; P=0.86), intraoperative fractures (OR =1.62; 95% CI: 0.42 to 6.21; P=0.48), and postoperative fractures (OR =1.60; 95% CI: 0.55 to 4.64; P=0.39).

Conclusions: Modular and monoblock stems show comparable and satisfactory clinical and radiological outcomes for rTHA. Both stems are valid and effective options for managing femoral bone deficit in hip revision surgery. The main limitation of this study is the small number and low quality of enclosed studies that compared the two stems. Moreover, the modular stem is usually used for more complex cases with lower quality femoral bone stock.

[^] ORCID: 0000-0002-4140-738X.

Page 2 of 12 Annals of Joint, 2023

Keywords: Modular stem; monoblock stem; revision total hip arthroplasty (rTHA); complication rates; metaanalysis

Received: 08 April 2023; Accepted: 31 August 2023; Published online: 20 September 2023. doi: 10.21037/aoj-23-33

View this article at: https://dx.doi.org/10.21037/aoj-23-33

Introduction

Background

The number of total hip arthroplasty (THA) is evergrowing (1). Over the decades, several studies investigated the durability of primary implants and follow-ups of up to 25 years with cementless-coated implants (2). It is estimated that THA surgeries will increase by 174% in 2030 with a consequent increase in THA revisions (rTHA), and that volume will double by 2026 (3). The main reasons for rTHA are represented by aseptic loosening (a most significant percentage of 23.19%), followed by instability (22.43%) and infection (22.13%) (4). One of the most critical problems of revision surgery is bone loss in the femoral site (5). The femur metaphyseal bone loss makes implanting a primary proximal fitting stem impracticable because of the need to achieve stability and restore the correct biomechanical parameters (offset, limb length, femoral version) (6). Revision stems are designed

Highlight box

Key findings

• No statistically significant difference was found for postoperative Harris Hip Score (P=0.38), dislocations (P=0.17), infections (P=0.86), intraoperative fractures (P=0.48) and postoperative fractures (P=0.39) between the two types of stems.

What is known and what is new?

- Nowadays, revision rate after total hip arthroplasty (THA) is increasing for different reasons (aseptic loosening, infection, instability). Due to bone loss, revision stems with diaphyseal press fit should be used in revision surgery. The most used stems are monolithic (tapered fluted) or modular (distal fixation plus proximal segment).
- This systematic review and meta-analysis compare modular and monoblock stems in revision THA (rTHA), focusing on clinical and radiological outcomes and complication rates.

What is the implication, and what should change now?

 Both modular and monoblock stems can be used in rTHA as they show similar and satisfactory clinical and radiological outcomes. to overcome bone loss and restore hip function. One of the most popular was designed by Wagner in the 1980s (Figure 1). Its tapered, fluted titanium (TFT) stem wedges into the distal femur, allowing good stability. The tapered shape allows axial stability, and rotational stability is achieved by longitudinal splines along the stem (7). Wagner-type stems obtained success, also presenting some problems (8). The main drawbacks have been: subsidence and dislocation of up to 20% in some cases (9-13). Moreover, fully porous coated stems reach stability both with the overall dimensions and with the osseointegration of their particular coating. Several modular stems (Figure 2) were developed to overcome these problems and give intraoperative versatility (14). With this type of implant, the surgeon can perform immediate, reliable, distal fixation and then put a proximal segment to restore leg length, offset, anteversion, and hip biomechanics (15,16).

Rationale and knowledge gap

The rationale of the study is to compare the outcomes of modular and monoblock stems, in the lack of studies in the literature that have carried out a statistical analysis between the two types of stems. In fact, in presence of a previously published systematic review (17), this study represents the first meta-analysis that analyzes comparative studies between modular and monoblock stems evaluating clinical and radiological outcomes and perioperative complications.

Objective

This systematic review and meta-analysis aims to analyze only studies that compared modular and monoblock stems in rTHA surgery, focusing on clinical and radiological outcomes and complication rates. We present this article in accordance with the PRISMA reporting checklist (available at https://aoj.amegroups.com/article/view/10.21037/aoj-23-33/rc).

Methods

This systematic review and meta-analysis collected data

Annals of Joint, 2023 Page 3 of 12



Figure 1 Monoblock stem.



Figure 2 Modular stem.

from studies focused on adult patients undergoing revision total hip replacement with a modular or monoblock stem. A literature search according to Cochrane methodology was performed by two independent reviewers (Parisi FR and Luciano C) that extracted the following data: authors, year of publication, type of study, level of evidence (LOE), number of participants, age, gender, body mass index (BMI) for both groups, follow-up, and results. A flowchart was reported according to Preferred Reporting Items for Systematic Review and Meta-Analyses (PRISMA) guidelines. The systematic research literature was performed on 28th February 2023 using the following

search strategy: ((Modular stem) OR (monolithic stem)) AND (hip review) on PubMed, Scopus, and Cochrane. No restrictions were applied to the period of the studies. After finding the articles, we manually searched the reference list of those articles to find additional documents. We included randomized controlled trials (RCTs) and observational retrospective or prospective studies in English, which compared clinical and radiological outcomes and complication rates after rTHA. We excluded trials that did not compare two different stem types (modular and monoblock) or with very short follow-up (less than 6 months), studies without clinical and radiological outcomes, and studies focused on primary THA. The comparison analysis between the two types of stems regarded the evaluation of clinical scores, radiological outcomes, dislocation rate, infection rate, and intraoperative and postoperative periprosthetic fractures. Two independent reviewers (Parisi FR and Luciano C) assessed the risk of bias for included studies using the Methodological Index for Non-Randomized Studies (MINORS) score (18). When inconsistencies occurred in the data extraction and the risk of bias assessment between the two independent reviewers, a third investigator (Zampogna B) resolved them. The Review Manager (RevMan) software version 5.4 was used to conduct a meta-analysis. Harris Hip Score (HHS) (19) was evaluated as a continuous outcome using mean difference (MD) with 95% confidence intervals (CIs). The rate of complications was assessed as dichotomous outcomes using an odds ratio (OR) with 95% CIs. We used a fixed-effect model for heterogeneity lower than 55% or random-effect in the case of $I^2 > 55\%$ (20). The statistical significance of the results was fixed at P<0.05.

Results

Results of the search

The literature research identified 1,334 articles. After duplicate removal, 949 articles were screened on title and abstract. The full text of 48 articles was read, and 36 were excluded for the reasons: not comparative studies between types of stems (n=14); primary THA (n=8); not requested outcomes (n=9); non-adequate follow-up (n=5). The articles included in this review were 12 (*Figure 3*).

Included studies

We included 11 retrospective observational studies (ROS) and one RCT. The studies compared clinical and/or

Page 4 of 12 Annals of Joint, 2023

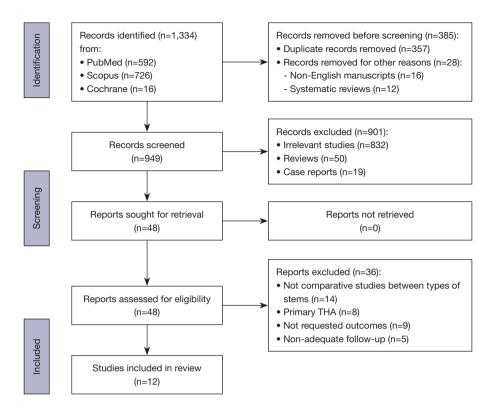


Figure 3 PRISMA 2020 flow diagram. THA, total hip arthroplasty; PRISMA, Preferred Reporting Items for Systematic Review and Meta-Analyses.

radiographic outcomes and complications between two groups of patients who underwent revision THA with a modular or monoblock stem.

Demographic data

The study included a total number of participants of 3,671 patients (*Table 1*). The mean age of the patients involved was 68.4 years old (from 27 to 93 years of age). The BMI ranged from 23.3 to 39.8 kg/m², averaging 28.55 kg/m². The mean follow-up was 46.9 months (from 193 days to 101.5 months). Stem manufacturer and brand of each study are reported in *Table 2*. MINORS score was calculated for non-randomized studies. The mean value was 17, ranging from 15 to 19 (*Table 3*).

Radiological outcomes

Most of the studies in the review analyzed the subsidence of the prosthetic revision stem on follow-up radiographic exams (*Table 4*). Among the studies, there was no prevalence

of subsidence for one type of stem. Mean subsidence was from 0.92 to 10 mm for the modular stem and from 1 to 15 mm for the monoblock stem. Only two of the studies included showed a statistically significant difference in subsidence between the two types of stems: Clair *et al.* (21) reported that subsidence was higher for modular stems than non-modular (P<0.001), while Feng *et al.* (23) reported lower subsidence for modular stem than monoblock (P<0.05).

Effect of intervention

The meta-analysis compared clinical outcomes and perioperative complications between modular and monobloc stem in revision THA. Postoperative HHS showed better results with modular stems but without statistical significance (MD =1.32; 95% CI: -1.62 to 4.27; P=0.38; I^2 =76%) (*Figure 4*). The rate of dislocations was lower for revisions with monoblock stems. However, no statistical difference was observed between the groups (OR =2.48; 95% CI: 0.67 to 9.14; P=0.17; I^2 =50%) (*Figure 5*).

Annals of Joint, 2023 Page 5 of 12

Table 1 Characteristics of the included studies

					Modular	ar				Monoblock	Š		
Author [year]	Type of study	LOE	z	Age (years), range/mean	Sex	BMI (kg/m²), mean ± SD	Paprosky	z	Age (years), range/mean/ mean ± SD	Sex	BMI (kg/m³), mean ± SD	Paprosky	Follow-up
Clair <i>et al.</i> [2020] (21)	ROS	≡	106	21–93	M: 47.2%; F: 52.8%	z g	I =30; II =45; IIIA =18; IIIB =13; IV =0	80	21–93	M: 46.25%; F: 53.75%	z g	1=3; =28; A =34; B =11; V =4	14 months
Pomeroy <i>et al.</i> [2022] (22)	ROS	≡	27	52-90	M: 66.7%; F: 33.3%	z g	I =0; II =5; IIIA =19; IIIB =3; IV =0	37	46–93	M: 45.9%; F: 54.1%	z g	1=0; =12; A =24; B =1; V =0	193 days
Feng e <i>t al.</i> [2020] (23)	ROS	≡	108	49-82	M: 55.6%; F: 44.4%	26.1±2.8	I =18; II =54; IIIA =24; IIIB =12; IV =0	110	50–83	M: 54.5%; F: 45.5%	25.9±2.5	I =20; II =60; IIIA =25; IIIB =5; IV =0	101.5 months
Huang <i>et al.</i> [2017] (15)	ROS	≡	160	29-80	M: 48.7%; F: 51.3%	27.3±5.1	1=2; =13; =75; =55; V =15	129	23–84	M: 42.6%; F: 57.4%	26.5±4.3	=1; =12; A =66; B =41; V =9	6.3 years
Li <i>et al.</i> [2016] (24)	RCT	_	32	26–77	M: 43.8%; F: 56.2%	z g	I=3; II=10; IIIA=11; IIIB=8; IV=0	33	55–76	M: 48.5%; F: 51.5%	z g	1=2; =12; A =10; B =9; V =0	12 months
Weiss <i>et al.</i> [2011] (10)	ROS	≡	812	26–96	M: 55%; F: 45%	Ä.	ĸ ĸ	1,073	27–101	M: 51%; F: 49%	ĸ. ĸ.	Ä.	3.4 years
Wang e <i>t al.</i> [2013] (25)	ROS	≡	23	35–76	M: 70%; F: 30%	Ä.	I = 4; II = 19; IIIA = 0; IIIB = 0; IV = 0	28	46–89	M: 46%; F: 54%	ĸ. ĸ.	1=7; =21; A =0; B =0; V =0	5.5 years
Yacovelli e <i>t al.</i> [2021] (12)	ROS	≡	225	53–78	M: 47.1%; F: 52.9%	28.7±5.83	I =0; II =57; IIIA =105; IIIB =45; IV =11	63	62.6±14.2	M: 39.7%; F: 60.3%	29.7±5.87	I =6; II =20; IIIA =24; IIIB =10; IV =3	39 months
Richards <i>et al.</i> [2010] (26)	ROS	≣	103	70.2	M: 45.6%; F: 54.4%	Ä.	I =4; II =5; IIIA =29; IIIB =58; IV =7	4	68.3	M: 48.2%; F: 51.8%	ĸ. ĸ.	=1; =15; =60; =31; V =4	49 months
Cohn <i>et al.</i> [2020] (27)	ROS	≡	29	54-80	M: 44.8%; F: 55.2%	31.1±7.1	=11; =14; A =26; B =9; V =5	78	48–78	M: 48.7%; F: 51.3%	33.1±6.7	1=2; II =25; IIIA =41; IIIB =5; IV =0	6.3 years
Moreta <i>et al.</i> [2019] (13)	ROS	≡	24	68-82	M: 45%; F: 55%	Z. R.	Ä.	19	85–71	M: 50%; F: 50%	Z. G.	х ж	5 years
Garbuz <i>et al.</i> [2006] (28)	Cohort	≡	31	70.5	N.R.	z Z	Ä.	189	20	S. S.	Z G	N.R.	709 days

LOE, levels of evidence; N, number of participants; BMI, body mass index; SD, standard deviation; ROS, retrospective observational study; M, male; F, female; N.R., not reported; RCT, randomized clinical trial.

Page 6 of 12 Annals of Joint, 2023

Table 2 Description of the stem manufacturer and brand

Study	Modular	Monoblock		
Clair (21)	Restoration Modular (Stryker, Kalamazoo, MI, USA); ZMR (Zimmer, Warsaw, IN, USA); Arcos (Biomet, Warsaw, IN, USA)	Redapt (Smith & Nephew, Watford, UK)		
Pomeroy (22)	The Redapt stem (Smith & Nephew, London, UK)	Restoration Modular (Stryker, Mahwah, NJ, USA)		
Feng (23)	Link MP modular stem and AK-MR modular stem	Wagner SL stem and AK-SL stem		
Huang (15)	MP (Waldemar Link, Hamburg, Germany)	Wagner SL (Zimmer, Warsaw, IN, USA)		
Li (24)	S-ROM (DePuy, Johnson & Johnson, Warsaw, IN, USA)	SLR-PLUS uncemented stem plus produced by Preuss Company		
Weiss (10)	Lubinus, Exeter, and Spectron	Lubinus (length 170–350 mm; Waldemar Link, Hamburg, Germany), the Spectron revision hip system (165–225 mm; Smith & Nephew Inc., Memphis, TN, USA) and the Exeter long stem (200–300 mm; Stryker, Mahwah, NJ, USA)		
Wang (25)	Link MP prosthesis is a tapered, fluted, cementless, modular, titanium stem	Lubinus SP II is a wide collar, double curved, cemented, cobalt chromium alloy stem		
Yacovelli (12)	Restoration Modular (Stryker, Kalamazoo MI, USA), or Arcos Modular (Zimmer Biomet, Warsaw, IN, USA)	63 monoblock TFT (Wagner SL; Zimmer Biomet, Warsaw, IN, USA), and 47 FPCC (Arcos One-piece or Solution Stem; DePuy, Warsaw, IN, USA)		
Richards (26)	Tapered, fluted, modular, titanium femoral components	Cylindrical, nonmodular, cobalt chromium stems		
Cohn (27)	ZMR (Zimmer, Warsaw, IN, USA); Restoration Modular (Stryker, Mahwah, NJ, USA); Arcos (Biomet, Warsaw, IN, USA); Reclaim (DePuy, Warsaw, IN, USA)	Wagner SL (Zimmer, Warsaw, IN, USA)		
Moreta (13)	Modular tapered rectangular titanium stem (Modular-Plus®, Smith & Nephew Orthopaedics, Rotkreuz, Switzerland)	Monoblock tapered titanium stem (Wagner®, Sulzer Orthopedics Ltd., Winterthur, Switzerland)		
Garbuz (28)	ZMR (ZMR Hip System TM , Zimmer, Warsaw, IN, USA) is a tapered, fluted, modular, titanium stem	The Solution component (Solution System TM , DePuy, Warsaw, IN, USA) is a cylindrical, cobalt chromium alloy revision stem		

TFT, tapered, fluted titanium; FPCC, fully porous-coated cylindrical.

The infection rate was similar among the two groups (OR =1.07; 95% CI: 0.51 to 2.23; P=0.86; I^2 =0%) (*Figure 6*). The rate of intraoperative fracture was lower in the monoblock stem group than in the modular stem group but with no statistical significance (OR =1.62; 95% CI: 0.42 to 6.21; P=0.48; I^2 =87%) (*Figure 7*). The rate of postoperative periprosthetic fracture was lower with monoblock stems compared with modular stems, but no statistical difference was reported (OR =1.60; 95% CI: 0.55 to 4.64; P=0.39; I^2 =0%) (*Figure 8*).

Discussion

Key findings

Periprosthetic femoral bone loss recognizes several causes as osteolysis, stress shielding, periprosthetic infections and fractures, aseptic loosening, metastases, or iatrogenic bone defects after component removal (29-31). Femoral stem loosening due to femoral bone loss account for a complication rate ranging from 58% to 84% in hip revision surgery (32,33). In 1987, the first monoblock, tapered, fluted, coated revision stem was developed in Europe with quick diffusion in the USA (7). In recent decades, new modular stems have been designed to restore biomechanical parameters like offset and limb length without sacrificing implant stability (34). The principal differences between the use of modular and monoblock stem have been evaluated in several studies (35). Modular stems reported a higher chance of intraoperative periprosthetic fracture than monoblock, which reported a higher subsidence risk (17). Compared to a similar systematic review (17), our study analyzed only studies that compared monoblock and modular stems in hip revision surgery. We analyzed

Annals of Joint, 2023 Page 7 of 12

score
S
)RS
0
ラ
~
3
0
7
ra.

THE COLOR SCOLE		2											
Study	Stated	stated Inclusion Collection aim of patients of data	Collection of data	Stated Inclusion Collection Endpoints aim of patients of data to the aim	Unbiased assessment of the study endpoint	Follow-up	Loss to follow Prospective up less than calculation of 5% the study size	Loss to follow Prospective Follow-up up less than calculation of 5% the study size		Control Contemporary group groups	Baseline equivalence of groups	Statistical analyses	Total
Clair [2020] (21)	2	5	5	5	0	-	0	-	0	2	2	-	15
Pomeroy [2022] (22)	0	2	2	2	0	-	0	-	0	2	7	2	18
Feng [2020] (23)	2	-	2	2	0	2	0	2	0	2	7	2	19
Huang [2017] (15)	0	2	2	2	0	2	0	2	0	2	Ø	2	18
Li [2016] (24)	2	2	2	2	0	-	-	2	0	2	2	2	18
Weiss [2011] (10)	-	-	2	-	0	2	0	2	-	2	Ø	-	15
Wang [2013] (25)	N	2	-	2	0	2	Ø	2	0	2	Ø	7	19
Yacovelli [2021] (12)	0	2	2	2	0	2	Ø	-	-	2	7	-	19
Richards [2010] (26)	N	7	-	2	0	2	-	-	0	2	Ø	-	16
Cohn [2020] (27)	N	-	2	2	0	2	0	2	0	-	Ø	7	16
Moreta [2019] (13)	α	7	7	2	-	2	0	-	0	-	7	7	17
Garbuz [2006] (28)	7	2	-	2	0	-	2	-	0	2	2	-	16

MINORS, Methodological Index for Non-Randomized Studies.

Page 8 of 12 Annals of Joint, 2023

Table 4 Radiological outcomes

Ctudy	Subside	nce (mm)	Subsider	nce >5 mm	Subsiden	ce >10 mm
Study	Modular	Monoblock	Modular	Monoblock	Modular	Monoblock
Clair (21)	10±6	15±9	31	9	_	-
Pomeroy (22)	3.15	2.13	-	-	1	1
Feng (23)	0.92	2.20	-	-	1	3
Huang (15)	0.95±2	1.93±3	5	11	1	2
Wang (25)	1.4	2	1	2	-	_
Yacovelli (12)	3.55±6	2.44±3.3	50	9	-	_
Cohn (27)	2.17±2	3.13±5.6	7	10	-	_
Moreta (13)	1.75±3.44	1±2.6	-	_	-	_

Data are presented as mean \pm SD, mean or n. SD, standard deviation.

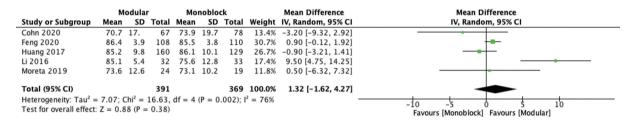


Figure 4 Harris Hip Score. SD, standard deviation; IV, inverse variance; CI, confidence interval.

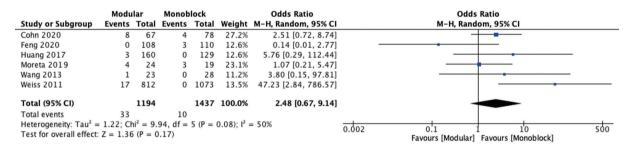


Figure 5 Dislocation. M-H, Mantel-Haenszel; CI, confidence interval.

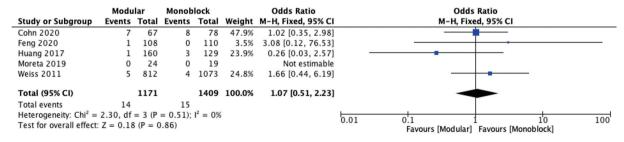


Figure 6 Infection. M-H, Mantel-Haenszel; CI, confidence interval.

Annals of Joint, 2023 Page 9 of 12

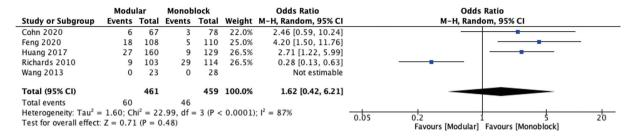


Figure 7 Intraoperative fracture. M-H, Mantel-Haenszel; CI, confidence interval.

	Modu	lar	Monob	lock		Odds Ratio	Odds Ratio
Study or Subgroup	Events	Total	Events	Total	Weight	M-H, Fixed, 95% CI	M-H, Fixed, 95% CI
Cohn 2020	2	67	1	78	16.4%	2.37 [0.21, 26.73]	
Feng 2020	2	108	2	110	35.6%	1.02 [0.14, 7.37]	
Huang 2017	2	160	2	129	40.1%	0.80 [0.11, 5.79]	
Weiss 2011	2	812	0	1073	7.9%	6.62 [0.32, 138.13]	-
Total (95% CI)		1147		1390	100.0%	1.60 [0.55, 4.64]	
Total events	8		5				
Heterogeneity: Chi ² =	1.61, df	= 3 (P)	= 0.66);	$I^2 = 0\%$			0.01 0.1 1 10 100
Test for overall effect:	Z = 0.86	P = 0).39)				Favours [Modular] Favours [Monoblock]

Figure 8 Postoperative periprosthetic fracture. M-H, Mantel-Haenszel; CI, confidence interval.

12 articles with a total population of 3,671 patients. A metaanalysis was conducted on the clinical outcomes (HHS) and intraoperative and postoperative complications. The results did not show statistically significant differences between the two stems. In particular, analyzing the results obtained with HHS, Feng et al. (23), Li et al. (24), and Moreta et al. (13) showed better results for modular stems, although Huang et al. (15) and Cohn et al. (27) reported higher values in favor of the monoblock ones. No statistically significant differences existed between the monoblock and modular stem dislocation rate. According to studies by Huang et al. (15), Cohn et al. (27), Moreta et al. (13), Wang et al. (25), and Weiss et al. (10), the monoblock stems had a reduced dislocation rate. Only one study, published by Feng et al. (23), showed dislocation results in supporting modular stems. Data regarding infection rate resulted similar between the two groups without a clear prevalence. There was no statistically significant difference between modular and monoblock stems in intra and postoperative fractures rate. Once more, data analysis reveals that monoblock stems had a lower but not significant rate of intraoperative fractures than modular stems. Especially, studies conducted by Feng et al. (23), Huang et al. (15), and Cohn et al. (27) demonstrated a decreased incidence of intraoperative fractures with the monoblock stems, while Richards et al. (26) showed a lower risk of intraoperative

fractures with the modular ones. According to current results of postoperative fractures, Cohn et al. (27) and Weiss et al. (10) showed a higher risk with modular stems. Radiological results showed that monoblock stems had subsidence (measured in millimeters) more frequently than modular stems, according to Clair et al. (21), Feng et al. (23), Huang et al. (15), Wang et al. (25), and Cohn et al. (27). Possible reasons are due to surgeon inexperience, wrong sizing, misdiagnosed intraoperative fractures (36). Studies comparing implant survival with 5-year follow-up reported comparable data. Li et al. (24) reported the modular stem at 92.31% and the monoblock stems at 85.71%, while Wang et al. (25) reported a rate of 91.3% and 88.2%, respectively. The literature analysis has highlighted many data without significant differences in clinical and postoperative outcomes using modular and monoblock stems in revision total hip replacement. An important factor is highlighted by Clair et al. (37) about the cost of implants: nonmodular stems are significantly less expensive than modular implants. This analysis should be considered, because all hospitals have a budget cap today.

Strengths and limitations

To our knowledge, our systematic review and meta-analysis is the first that analyzes only comparative studies between

Page 10 of 12 Annals of Joint, 2023

modular and monoblock stems evaluating clinical and radiological outcomes and perioperative complications. The main limitation of this study is the small number and low quality of enclosed studies that compared the two stems. Moreover, the modular stem is usually used for more complex cases with lower quality femoral bone stock, even if many authors did not analyze the femoral bone stock with radiographic scores. In addition, differences in surgeon experience and surgical skill may differ as well and influence the preference of implant.

Comparison with similar research

A paper published by Koutalos *et al.* (17) analyzed 46 non-comparative studies reporting the outcome of modular or monoblock stems. This review analyzed clinical and perioperative outcomes demonstrating that monoblock stems had a lower intraoperative fracture rate but a greater risk of failure with statistically significant data. Moreover, their data reported a statistically significant HHS favoring the modular stems.

Explanations of findings

In clinical practice, the significance of the given data should be helpful in the planning and decision-making process for the revision of total hip replacement with femoral deficiency. In the literature, few reviews analyze modular and monoblock stems in hip revision surgery. Both modular and monoblock stems can be used in rTHA as they show similar and satisfactory clinical and radiological outcomes.

Implications and actions needed

Further research must consider a more homogeneous evaluation of clinical parameters: the return to activity and daily living, the assessment of bone mineral density over time, the influence of BMI on the onset of stress shielding, and revision implant failure, in addition to clinical scores. Moreover, there is a lack of data stratification according to the surgical approach used, the type of bone damage, and the number of hip procedures the patient underwent.

Conclusions

The modular and monoblock stems present satisfactory and comparable clinical and postoperative outcomes. Both revision stems are a valid and effective option for managing femoral bone deficit in hip revision surgery.

Acknowledgments

Funding: None.

Footnote

Provenance and Peer Review: This article was commissioned by the editorial office, Annals of Joint for the series "Modular Implants for Revision Arthroplasty in Orthopedics". The article has undergone external peer review.

Reporting Checklist: The authors have completed the PRISMA reporting checklist. Available at https://aoj.amegroups.com/article/view/10.21037/aoj-23-33/rc

Peer Review File: Available at https://aoj.amegroups.com/article/view/10.21037/aoj-23-33/prf

Conflicts of Interest: All authors have completed the ICMJE uniform disclosure form (available at https://aoj. amegroups.com/article/view/10.21037/aoj-23-33/coif). The series "Modular Implants for Revision Arthroplasty in Orthopedics" was commissioned by the editorial office without any funding or sponsorship. GM served as the unpaid Guest Editor of the special series. RP serves as an unpaid editorial board member of Annals of Joint from June 2016 to November 2024. The authors have no other conflicts of interest to declare.

Ethical Statement: The authors are accountable for all aspects of the work in ensuring that questions related to the accuracy or integrity of any part of the work are appropriately investigated and resolved.

Open Access Statement: This is an Open Access article distributed in accordance with the Creative Commons Attribution-NonCommercial-NoDerivs 4.0 International License (CC BY-NC-ND 4.0), which permits the noncommercial replication and distribution of the article with the strict proviso that no changes or edits are made and the original work is properly cited (including links to both the formal publication through the relevant DOI and the license). See: https://creativecommons.org/licenses/by-nc-nd/4.0/.

Annals of Joint, 2023 Page 11 of 12

References

- Valtanen RS, Hwang KL, Amanatullah DF, et al. Revision Hip Arthroplasty Using a Modular, Cementless Femoral Stem: Long-Term Follow-Up. J Arthroplasty 2023;38:903-8.
- Kheir MM, Drayer NJ, Chen AF. An Update on Cementless Femoral Fixation in Total Hip Arthroplasty. J Bone Joint Surg Am 2020;102:1646-61.
- Kurtz S, Ong K, Lau E, et al. Projections of primary and revision hip and knee arthroplasty in the United States from 2005 to 2030. J Bone Joint Surg Am 2007;89:780-5.
- Kenney C, Dick S, Lea J, et al. A systematic review of the causes of failure of Revision Total Hip Arthroplasty. J Orthop 2019;16:393-5.
- Jayasinghe G, Buckle C, Maling LC, et al. Medium Term Radiographic and Clinical Outcomes Using a Modular Tapered Hip Revision Implant. Arthroplast Today 2021;8:181-7.
- Papalia R, Di Martino A, Caldaria A, et al. Outcomes of neck modularity in total hip arthroplasty: an Italian perspective. Musculoskelet Surg 2019;103:215-20.
- 7. Wagner H. A revision prosthesis for the hip joint. Orthopade 1989;18:438-53.
- 8. Baktır A, Karaaslan F, Gencer K, et al. Femoral Revision Using the Wagner SL Revision Stem: A Single-Surgeon Experience Featuring 11-19 Years of Follow-Up. J Arthroplasty 2015;30:827-34.
- Munro JT, Garbuz DS, Masri BA, et al. Role and results of tapered fluted modular titanium stems in revision total hip arthroplasty. J Bone Joint Surg Br 2012;94:58-60.
- Weiss RJ, Stark A, Kärrholm J. A modular cementless stem vs. cemented long-stem prostheses in revision surgery of the hip: a population-based study from the Swedish Hip Arthroplasty Register. Acta Orthop 2011;82:136-42.
- Regis D, Sandri A, Bartolozzi P. Stem modularity alone is not effective in reducing dislocation rate in hip revision surgery. J Orthop Traumatol 2009;10:167-71.
- 12. Yacovelli S, Ottaway J, Banerjee S, et al. Modern Revision Femoral Stem Designs Have No Difference in Rates of Subsidence. J Arthroplasty 2021;36:268-73.
- 13. Moreta J, Uriarte I, Ormaza A, et al. Outcomes of Vancouver B2 and B3 periprosthetic femoral fractures after total hip arthroplasty in elderly patients. Hip Int 2019;29:184-90.
- 14. Mertl P, Dehl M. Femoral stem modularity. Orthop Traumatol Surg Res 2020;106:S35-42.
- 15. Huang Y, Zhou Y, Shao H, et al. What Is the Difference

- Between Modular and Nonmodular Tapered Fluted Titanium Stems in Revision Total Hip Arthroplasty. J Arthroplasty 2017;32:3108-13.
- 16. Flecher X, Ollivier M, Argenson JN. Lower limb length and offset in total hip arthroplasty. Orthop Traumatol Surg Res 2016;102:S9-20.
- 17. Koutalos AA, Varitimidis S, Malizos KN, et al. Clinical, functional and radiographic outcomes after revision total hip arthroplasty with tapered fluted modular or non-modular stems: a systematic review. Hip Int 2022;32:475-87.
- Slim K, Nini E, Forestier D, et al. Methodological index for non-randomized studies (minors): development and validation of a new instrument. ANZ J Surg 2003;73:712-6.
- 19. Nilsdotter A, Bremander A. Measures of hip function and symptoms: Harris Hip Score (HHS), Hip Disability and Osteoarthritis Outcome Score (HOOS), Oxford Hip Score (OHS), Lequesne Index of Severity for Osteoarthritis of the Hip (LISOH), and American Academy of Orthopedic Surgeons (AAOS) Hip and Knee Questionnaire. Arthritis Care Res (Hoboken) 2011;63 Suppl 11:S200-7.
- Deeks JJ, Higgins JPT, Altman DG. Chapter 10: Analysing data and undertaking meta-analyses. In: Higgins JPT, Thomas J. editors. Cochrane Handbook for Systematic Reviews of Interventions version 6.3. Cochrane; 2022.
- Clair AJ, Gabor JA, Patel KS, et al. Subsidence Following Revision Total Hip Arthroplasty Using Modular and Monolithic Components. J Arthroplasty 2020;35:S299-303.
- Pomeroy E, Flynn SO, Grigoras M, et al. Subsidence of monoblock and modular titanium fluted tapered stems in revision hip arthroplasty: A retrospective multicentre comparison study. J Clin Orthop Trauma 2022;34:102021.
- 23. Feng S, Zhang Y, Bao YH, et al. Comparison of modular and nonmodular tapered fluted titanium stems in femoral revision hip arthroplasty: a minimum 6-year follow-up study. Sci Rep 2020;10:13692.
- 24. Li H, Chen F, Wang Z, et al. Comparison of Clinical Efficacy Between Modular Cementless Stem Prostheses and Coated Cementless Long-Stem Prostheses on Bone Defect in Hip Revision Arthroplasty. Med Sci Monit 2016;22:670-7.
- 25. Wang L, Lei P, Xie J, et al. Medium-term outcomes of cemented prostheses and cementless modular prostheses in revision total hip arthroplasty. Sci Rep 2013;3:2796.
- 26. Richards CJ, Duncan CP, Masri BA, et al. Femoral revision hip arthroplasty: a comparison of two stem designs. Clin

Page 12 of 12 Annals of Joint, 2023

- Orthop Relat Res 2010;468:491-6.
- 27. Cohn MR, Tetreault MW, Li J, et al. Is There a Benefit to Modularity for Femoral Revisions When Using a Splined, Tapered Titanium Stem? J Arthroplasty 2020;35:S278-83.
- 28. Garbuz DS, Toms A, Masri BA, et al. Improved outcome in femoral revision arthroplasty with tapered fluted modular titanium stems. Clin Orthop Relat Res 2006;453:199-202.
- 29. Clohisy JC, Calvert G, Tull F, et al. Reasons for revision hip surgery: a retrospective review. Clin Orthop Relat Res 2004;(429):188-92.
- 30. Dobzyniak M, Fehring TK, Odum S. Early failure in total hip arthroplasty. Clin Orthop Relat Res 2006;447:76-8.
- 31. Paprosky WG, Greidanus NV, Antoniou J. Minimum 10-year-results of extensively porous-coated stems in revision hip arthroplasty. Clin Orthop Relat Res 1999;(369):230-42.
- 32. de Steiger RN, Hatton A, Peng Y, et al. What Is the Risk of THA Revision for ARMD in Patients with Non-metal-on-metal Bearings? A Study from the Australian National

doi: 10.21037/aoj-23-33

Cite this article as: Zampogna B, Papalia GF, Parisi FR, Luciano C, Zampoli A, Vorini F, Marongiu G, Marinozzi A, Farsetti P, Papalia R. Modular versus monoblock stem in revision total hip arthroplasty: a systematic review and meta-analysis. Ann Joint 2023;8:32.

- Joint Replacement Registry. Clin Orthop Relat Res 2020;478:1244-53.
- 33. Kärrholm J. The Swedish Hip Arthroplasty Register (www. shpr.se). Acta Orthop 2010;81:3-4.
- 34. Srinivasan A, Jung E, Levine BR. Modularity of the femoral component in total hip arthroplasty. J Am Acad Orthop Surg 2012;20:214-22.
- 35. Konan S, Garbuz DS, Masri BA, et al. Modular tapered titanium stems in revision arthroplasty of the hip: The Risk and Causes of Stem Fracture. Bone Joint J 2016;98-B:50-3.
- 36. Konan S, Garbuz DS, Masri BA, et al. Non-modular tapered fluted titanium stems in hip revision surgery: gaining attention. Bone Joint J 2014;96-B:56-9.
- Clair AJ, Cizmic Z, Vigdorchik JM, et al. Nonmodular Stems Are a Viable Alternative to Modular Stems in Revision Total Hip Arthroplasty. J Arthroplasty 2019;34:S292-6.