



Computational Simulation of the Electronic State Transition in the Ternary Hexagonal Compound BaAgBi

Yu Chang¹, Xin Wang²*, Sanggyun Na²* and Weiwei Zhang²

¹Tonghua Normal University, Tonghua, China, ²Wonkwang University, Iksan, South Korea

Topological properties in metals or semimetals have sparked tremendous scientific interest in quantum chemistry because of their exotic surface state behavior. The current research focus is still on discovering ideal topological metal material candidates. We propose a ternary compound with a hexagonal crystal structure, BaAgBi, which was discovered to exhibit two Weyl nodal ring states around the Fermi energy level without the spin–orbit coupling (SOC) effect using theoretical calculations. When the SOC effect is considered, the topological phases transform into two Dirac nodal line states, and their locations also shift from the Weyl nodal rings. The surface states of both the Weyl nodal ring and Dirac nodal lines were calculated on the (001) surface projection using a tight-binding Hamiltonian, and clear drumhead states were observed, with large spatial distribution areas and wide energy variation ranges. These topological features in BaAgBi can be very beneficial for experimental detection, inspiring further experimental investigation.

Keywords: first-principles calculation, electronic band structure, topological nodal line, DFT, ternary hexagonal compound

INTRODUCTION

Since the discovery of topological insulators, the study of topological properties in materials has sparked extremely large research attention in material science, particularly in solid-state physics and chemistry (Bradlyn et al., 2017; Yan and Felser, 2017; Schoop et al., 2018). With the ongoing development, the current research into topological materials has been expanded into metals or semimetals (Burkov, 2016; Yan and Felser, 2017; Yu et al., 2017; Zhang et al., 2019a; Gao et al., 2019). Contrary to that in conventional topological insulators, the topological states in metals are characterized by linear band crossings in the low-energy region around the Fermi level, and they are protected by structural symmetry and nontrivial band topology. Topological states in metals can be classified into different types based on different band crossing conditions and intertwining shapes. For example, nodal point (Zhang et al., 2017a; Cano et al., 2019; He et al., 2019; Li et al., 2020; Li and Xia, 2020), nodal line (Chang et al., 2016a; Hosen et al., 2018; Kim et al., 2018; Takane et al., 2018; Zheng et al., 2019; Wang et al., 2020a; Wang et al., 2020b; He et al., 2020; Jin et al., 2020; Wang et al., 2021a; He et al., 2021; Zhou et al., 2021), and nodal surface (Fu et al., 2019; Yang et al., 2019; Yang et al., 2020; Yang and Zhang, 2020) can be differentiated by their band crossing dimensionality: Weyl (Huang et al., 2015; Soluyanov et al., 2015; Chang et al., 2016; Jia et al., 2016; Wang et al., 2018a), triple (Jin et al., 2019a; Bhattacharya et al., 2021), Dirac (Galanakis and Mavropoulos, 2007; Heikkilä and Volovik, 2011; He et al., 2016; Zhang et al., 2017b; Zhang et al.,

OPEN ACCESS

Edited by:

Junjie He, Charles University, Czechia

Reviewed by:

Xiaoming Zhang, Hebei University of Technology, China Tie Yang, Southwest University, China

*Correspondence:

Xin Wang dlcrystal622@wku.ac.kr Sanggyun Na nsghy@wku.ac.kr

Specialty section:

This article was submitted to Theoretical and Computational Chemistry, a section of the journal Frontiers in Chemistry

Received: 16 October 2021 Accepted: 26 October 2021 Published: 11 November 2021

Citation:

Chang Y, Wang X, Na S and Zhang W (2021) Computational Simulation of the Electronic State Transition in the Ternary Hexagonal Compound BaAgBi. Front. Chem. 9:796323. doi: 10.3389/fchem.2021.796323

1

2018a; Wang et al., 2018b; Wang et al., 2019), sextuple, and octuple topological states (Bradlyn et al., 2016), which can also be distinguished by their band crossing degeneracy. Some other classifications can also be defined based on their band dispersion rates or band crossing shapes (Bzdušek et al., 2016; Chen et al., 2017; Wang et al., 2017; Zhang et al., 2018b).

For topological nodal points or nodal lines, their linear band crossings are often associated with protected surface states (Zhang et al., 2017a; Zhang et al., 2017b; Chen et al., 2017; Sheng et al., 2017; Jin et al., 2019b; Zhang et al., 2019b; He et al., 2019; Liu et al., 2019; Wang et al., 2020c; Wang et al., 2020d; Wang et al., 2020e; Meng et al., 2020; Yang et al., 2021), i.e., Fermi arc states connecting the nodal points and drumhead surface states concatenating the nodal lines. The nodal line can be regarded as a link between innumerous nodal points, and the corresponding drumhead surface state is a union of infinite Fermi arc states. In this regard, studying nodal line metals or even employing them for future applications is advantageous simply because it could provide more possibilities and varieties. The current research focus is on discovering nodal line metals with clean band structures, and more topological metal materials are being discovered and even designed as the theoretical calculation tools and computation power improve. Some of them have also been successfully verified through experimental characterizations (Jia et al., 2016; Du et al., 2017; Wang et al., 2017; Hosen et al., 2018; Kim et al., 2018; Takane et al., 2018; Fu et al., 2019; Wang et al., 2021a). However, the number of ideal topological metals is still very limited even with high-throughput computation methods.

Herein, we present BaAgBi, a ternary compound with a hexagonal structure. When the spin-orbit coupling (SOC) effect is not considered, its metallic band structures exhibit multiple band crossing points near the Fermi level, which correspond to two Weyl nodal ring states, according to the first-principles calculations. The detailed energy variation and spatial distribution of the nodal rings are examined using a threedimensional band dispersion scan. When the SOC effect is considered, the original Weyl nodal rings are gapped out, and new Dirac nodal line states emerge, with their locations shifted as well. The corresponding surface states for both the Weyl nodal rings and Dirac nodal lines were calculated by constructing a tight-binding Hamiltonian and a surface slab model, and clear drumhead states were discovered along the (001) surface projection spectrum. This BaAgBi material can serve as an ideal nodal line metal for studying the related exotic physical properties since these surface states with large energy variations and wide spatial distributions can be very useful for experimental detection.

COMPUTATIONAL METHODOLOGY

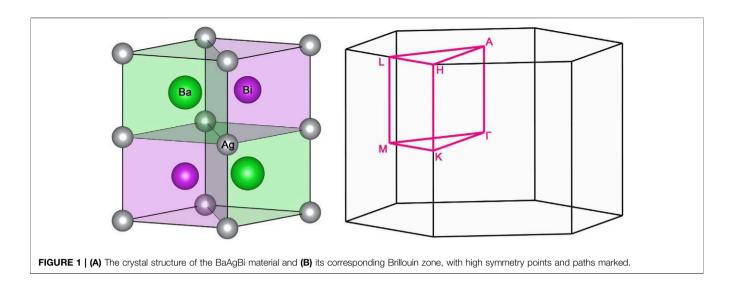
We used the Vienna ab initio simulation package (VASP) (Hafner, 2008) to perform the first-principles calculations to examine the electronic band structures of the BaAgBi material. Under the density functional theory (Payne et al., 1992), the generalized gradient approximation (Perdew et al., 1996) of the

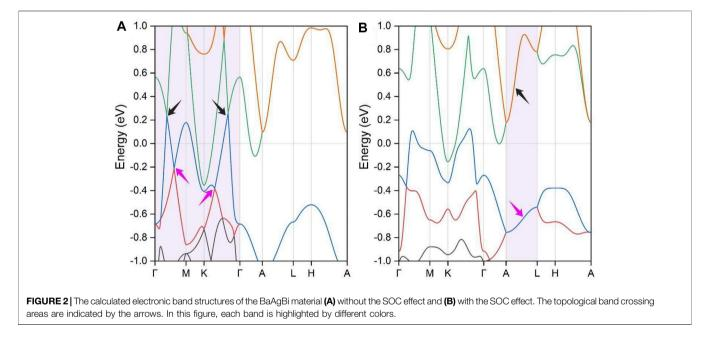
Perdew–Burke–Ernzerhof (PBE) functional (Ernzerhof and Scuseria, 1999) was used to determine the correlation exchange potential. A cutoff energy of 500 eV was selected for the plane wave set, and a Monkhorst–Pack k-mesh of $9 \times 9 \times 5$ was used for the first Brillouin zone sampling. The structure was fully relaxed when the total force per atom was less than 1×10^{-3} eV/Å, and the energy convergence was reached when the total energy difference per atom was smaller than 5×10^{-6} eV. The open-source VASPKIT package (Wang et al., 2021b) was used to extract the calculation data. Maximally localized Wannier functions were constructed with the Wannier90 (Mostofi et al., 2008; Mostofi et al., 2014) code to investigate the topological properties, and based on them, the surface states were calculated using the WANNIERTOOLS package (Wu et al., 2018).

RESULTS AND DISCUSSIONS

The ternary compound, BaAgBi, has a hexagonal structure with space group P6₃/mmc (No. 194). As shown in **Figure 1A**, the unit cell of BaAgBi contains two Ag atoms at the 2a Wyckoff sites (0, 0, 0), two Ba atoms at the 2c Wyckoff sites (1/3, 2/3, 1/4), and two Bi atoms at the 2d Wyckoff sites (1/3, 2/3, 3/4). The calculated lattice constants are a = b = 5.823 Å and c = 7.040 Å, which are used in the electronic band structure analysis. Before we proceed, it is necessary to note that the current crystal has two symmetry operations: spatial inversion symmetry Ψ and time-reversal symmetry T, which are very important for the investigation of its topological properties.

The electronic band structures of BaAgBi were calculated, and the results are shown in Figure 2A. Notably, the Fermi energy level is shifted to 0 eV in the figure, and only the bands near the Fermi level are shown. The SeeK-path tool was used to select the k paths, and their location in the first Brillouin zone is shown in Figure 1B. There are several bands across the Fermi energy, indicating that the BaAgBi compound has a metallic feature. Furthermore, these bands exhibit multiple crossing points around the Fermi level, as labeled in the figure. A closer examination reveals that these band crossings belong to two pairs formed from three bands that are red, green, and blue. Overall, these band crossings points are located along two high symmetry paths, Γ-M and K-Γ. As shown in Figure 1B, these two paths belong to the same plane of $k_z = 0$ at the Γ point. Since the BaAgBi crystal has both spatial inversion symmetry and time-reversal symmetry, these crossing points should not be isolated but should belong to the nodal rings. A precise band dispersion scan was performed along the whole plane of $k_z = 0$, and the results are reported in the supplementary materials. According to the results, these three bands did form two nodal rings, which are centered at the Γ point. Figure 3A shows the location and distribution of the two Weyl nodal rings. The big red nodal ring has a rounded hexagram shape, whereas the small blue nodal ring has a circle shape. The bigger nodal ring has a much larger energy variation than the smaller one. They are both classified as Type-I because of the reverse band dispersion rates around them.

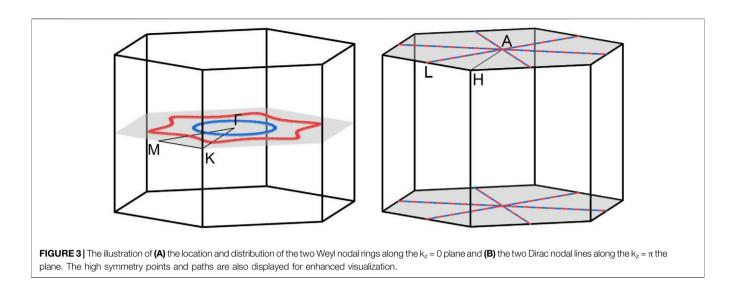


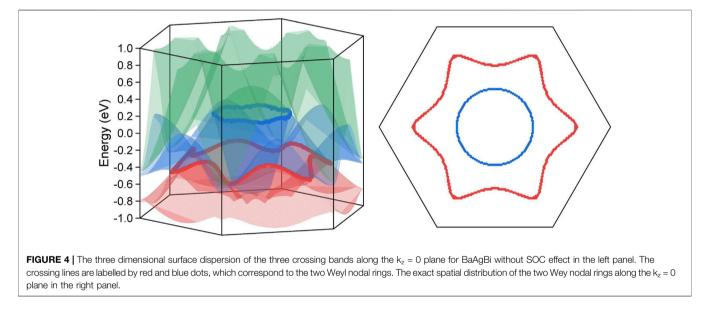


Since the BaAgBi material contains heavy metal elements, the SOC effect should be considered. Thus, we calculated the band structures under the SOC effect, and the results are displayed in Figure 2B. Note that every band in Figure 2 is doubly degenerate. When the SOC effect is neglected, it can be observed that the original nodal ring band crossing states along the Γ -M and K- Γ paths are completed destroyed. The inclusion of the SOC effect is well known to gap out topological band crossings, and this behavior is particularly noticeable in the current material because of the presence of all three heavy metal elements. However, as indicated by the arrows in the figure, two new band crossing lines emerge, forming two Dirac nodal lines along the A-L path in the $k_z = \pi$ plane. Based on the rotation symmetry of the BaAgBi compound, there should be two more pairs of the same Dirac nodal lines in the same plane, all of which are

symmetrically equivalent. A precise band dispersion scan was also performed, and the results are reported in the supplementary materials, from which these Dirac nodal lines can be clearly observed. Under the SOC effect, the two Weyl nodal ring states transform into two Dirac nodal line states, and their locations also shift from the $k_z = 0$ plane to the $k_z = \pi$ plane. **Figure 3B** shows a schematic illustration of the location and distribution of the two Dirac nodal lines, which have hexagonal star lines.

The three dimensional band dispersion has been scanned along the $k_z = 0$ plane for the two Weyl nodal rings and along the $k_z = \pi$ plane for the Dirac nodal lines, and the calculation results are reported in **Figures 4**, **5**, respectively. The crossing lines are marked by the red and blue dot in the figure and their exact spatial location are shown in the right panel of each figure.

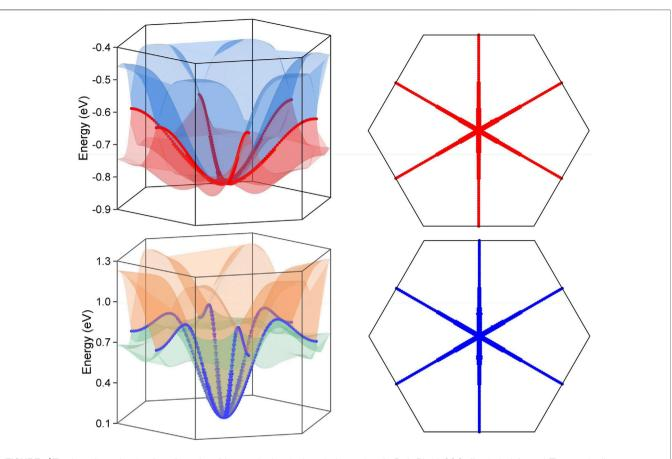


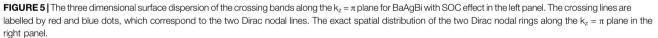


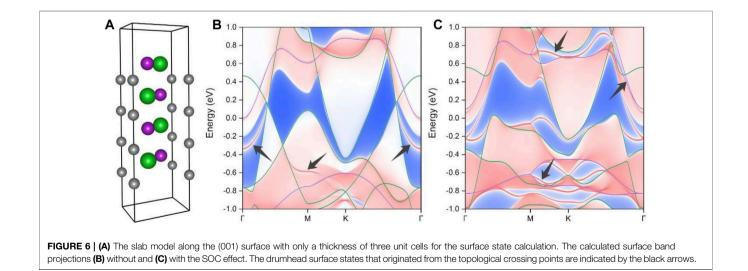
In general, topological nodal ring or line states are characterized by drumhead surface states, which can be located either outside or inside the projected nodal ring or line. To examine the surface states associated with the Weyl nodal rings and the Dirac nodal lines in the BaAgBi material, we constructed a tight-binding Hamiltonian by projecting the Bloch states to atomic orbitals with maximally localized Wannier functions, as employed in the Wannier90 code. We built a slab model along the (001) surface and then calculated the corresponding surface states because the location of the nodal rings and lines are all parallel to this surface (**Figure 3**). **Figure 6A** illustrates the (001) surface slab model with only a thickness of three unit cells, but 20 layers were used for the calculations.

Figures 6B,C show the calculated topological surface states along the (001) surface projection for both the two Weyl nodal rings and the two Dirac nodal lines, respectively. It is worth

noting that the bulk band structures are also overlayed on the surface projection, and they exhibit very good correspondence, particularly in the topological band crossing areas. As indicated by the black arrows in the figure, multiple drumhead surface states can be clearly observed, and they are all emitted from the nodal ring or nodal line crossing points. The surface states of the smaller Weyl nodal ring are well separated from the bulk band projection, while those of the larger ones are buried within the bulk states. The band projection with the SOC effect in Figure 6C is substantially more complicated than the clean band spectrum without the SOC effect in Figure 6B. However, the drumhead states are still noticeable. These surface states have a relatively large energy variation range and a relatively wide spatial distribution area, both of which are beneficial for further experimental detection. We highly encourage that ARPES experiments be performed to detect its surface states in the future.







CONCLUSION

In this work, we used first-principles calculations to systematically study the topological properties of the ternary compound, BaAgBi. The calculated electronic band structures revealed the metallic feature of BaAgBi. Additionally, multiple topological band crossing points were discovered near the Fermi energy level. When the SOC effect was neglected, two Weyl nodal ring states were observed along the $k_z = 0$ plane. However, the topological states transformed into two Dirac nodal lines under the SOC effect, and their spatial distribution also shifted into the $k_r = \pi$ plane. The surface projected states of BaAgBi along the (001) plane were calculated on a 20-layer surface slab model using a tight-binding Hamiltonian constructed from maximally localized Wannier functions. The Weyl nodal rings and the Dirac nodal lines both had a clear drumhead surface spectrum. Their spatial distributions and energy variations are very large, which can be beneficial for further experimental investigation.

REFERENCES

- Bhattacharya, A., Bhardwaj, V., Mani, B. K., Dutt, J. K., and Chatterjee, R. (2021). Strain-tunable Triple point Fermions in Diamagnetic Rare-Earth Half-Heusler Alloys. Sci. Rep. 11 (1), 12029. doi:10.1038/s41598-021-90850-y
- Bradlyn, B., Cano, J., Wang, Z., Vergniory, M. G., Felser, C., Cava, R. J., et al. (2016). Beyond Dirac and Weyl Fermions: Unconventional Quasiparticles in Conventional Crystals. *Science* 353 (6299), aaf5037. doi:10.1126/ science.aaf5037
- Bradlyn, B., Elcoro, L., Cano, J., Vergniory, M. G., Wang, Z., Felser, C., et al. (2017). Topological Quantum Chemistry. *Nature* 547 (7663), 298–305. doi:10.1038/ nature23268
- Burkov, A. A. (2016). Topological Semimetals. Nat. Mater 15 (11), 1145–1148. doi:10.1038/nmat4788
- Bzdušek, T., Wu, Q., Rüegg, A., Sigrist, M., and Soluyanov, A. A. (2016). Nodal-chain Metals. *Nature* 538 (7623), 75-78. doi:10.1038/ nature19099
- Cano, J., Bradlyn, B., and Vergniory, M. G. (2019). Multifold Nodal Points in Magnetic Materials. *Apl Mater.* 7 (10), 101125. doi:10.1063/ 1.5124314
- Chang, G., Xu, S.-Y., Zheng, H., Singh, B., Hsu, C.-H., Bian, G., et al. (2016a). Room-temperature Magnetic Topological Weyl Fermion and Nodal Line Semimetal States in Half-Metallic Heusler Co2TiX (X=Si, Ge, or Sn). Sci. Rep. 6 (1), 38839. doi:10.1038/srep38839
- Chang, T.-R., Xu, S.-Y., Chang, G., Lee, C.-C., Huang, S.-M., Wang, B., et al. (2016b). Prediction of an Arc-Tunable Weyl Fermion Metallic State in MoxW1–xTe2. *Nat. Commun.* 7 (1), 10639. doi:10.1038/ncomms10639
- Chen, C., Su, Z., Zhang, X., Chen, Z., and Sheng, X.-L. (2017). From Multiple Nodal Chain to Dirac/Weyl Semimetal and Topological Insulator in Ternary Hexagonal Materials. J. Phys. Chem. C 121 (51), 28587–28593. doi:10.1021/ acs.jpcc.7b11075
- Du, Y., Tang, F., Wang, D., Sheng, L., Kan, E.-j., Duan, C.-G., et al. (2017). CaTe: a New Topological Node-Line and Dirac Semimetal. Npj Quant Mater. 2 (1), 3. doi:10.1038/s41535-016-0005-4
- Ernzerhof, M., and Scuseria, G. E. (1999). Assessment of the Perdew-Burke-Ernzerhof Exchange-Correlation Functional. J. Chem. Phys. 110 (11), 5029–5036. doi:10.1063/1.478401
- Fu, B.-B., Yi, C.-J., Zhang, T.-T., Caputo, M., Ma, J.-Z., Gao, X., et al. (2019). Dirac Nodal Surfaces and Nodal Lines in ZrSiS. Sci. Adv. 5 (5), eaau6459. doi:10.1126/ sciadv.aau6459

DATA AVAILABILITY STATEMENT

The original contributions presented in the study are included in the article/supplementary material, further inquiries can be directed to the corresponding author.

AUTHOR CONTRIBUTIONS

YC: Software, methodology, and writing. SN, XW, and WZ: Reviewing and editing. All authors contributed to the article and approved the submitted version.

FUNDING

This research was funded by Jilin Province Department of Education grant number "JJKH2021561SK" and funded by Jilin Province Education and Science plan project grant number "GH20304." This research was supported by Wonkwang University in 2021.

- Galanakis, I., and Mavropoulos, P. (2007). Spin-polarization and Electronic Properties of Half-Metallic Heusler Alloys Calculated from First Principles. J. Phys. Condens. Matter 19 (31), 315213. doi:10.1088/0953-8984/19/31/315213
- Gao, H., Venderbos, J. W. F., Kim, Y., and Rappe, A. M. (2019). Topological Semimetals from First Principles. Annu. Rev. Mater. Res. 49 (1), 153–183. doi:10.1146/annurev-matsci-070218-010049
- Hafner, J. (2008). Ab-initiosimulations of Materials Using VASP: Density-Functional Theory and beyond. J. Comput. Chem. 29 (13), 2044–2078. doi:10.1002/jcc.21057
- He, J., Ma, S., Lyu, P., and Nachtigall, P. (2016). Unusual Dirac Half-Metallicity with Intrinsic Ferromagnetism in Vanadium Trihalide Monolayers. J. Mater. Chem. C 4 (13), 2518–2526. doi:10.1039/C6TC00409A
- He, T. L., Zhang, X. M., Liu, Y., Dai, X. F., and Liu, G. D. (2020). *Phys. Rev. B* 102, 075133. doi:10.1103/physrevb.102.075133
- He, T., Zhang, X., Meng, W., Jin, L., Dai, X., and Liu, G. (2019). Topological Nodal Lines and Nodal Points in the Antiferromagnetic Material β-Fe2PO5. J. Mater. Chem. C 7 (40), 12657–12663. doi:10.1039/C9TC04046C
- He, T., Zhang, X., Wang, L., Liu, Y., Dai, X., Wang, L., et al. (2021). Ideal Fully Spin-Polarized Type-II Nodal Line State in Half-Metals X2YZ4 (X=K, Cs, Rb, Y Cr, Cu, Z=Cl, F). *Mater. Today Phys.* 17, 100360. doi:10.1016/ j.mtphys.2021.100360
- Heikkilä, T. T., and Volovik, G. E. (2011). Dimensional Crossover in Topological Matter: Evolution of the Multiple Dirac point in the Layered System to the Flat Band on the Surface. *Jetp Lett.* 93 (2), 59–65. doi:10.1134/ s002136401102007x
- Hosen, M. M., Dhakal, G., Dimitri, K., Maldonado, P., Aperis, A., Kabir, F., et al. (2018). Discovery of Topological Nodal-Line Fermionic Phase in a Magnetic Material GdSbTe. *Sci. Rep.* 8 (1), 13283. doi:10.1038/s41598-018-31296-7
- Huang, S.-M., Xu, S.-Y., Belopolski, I., Lee, C.-C., Chang, G., Wang, B., et al. (2015). A Weyl Fermion Semimetal with Surface Fermi Arcs in the Transition Metal Monopnictide TaAs Class. *Nat. Commun.* 6, 7373. doi:10.1038/ncomms8373
- Jia, S., Xu, S.-Y., and Hasan, M. Z. (2016). Weyl Semimetals, Fermi Arcs and Chiral Anomalies. *Nat. Mater* 15 (11), 1140–1144. doi:10.1038/nmat4787
- Jin, L., Zhang, X., Dai, X., Liu, H., Chen, G., and Liu, G. (2019a). Centrosymmetric Li2NaN: a superior Topological Electronic Material with Critical-type Triply Degenerate Nodal Points. J. Mater. Chem. C 7 (5), 1316–1320. doi:10.1039/ C8TC05930F
- Jin, L., Zhang, X., He, T., Meng, W., Dai, X., and Liu, G. (2019b). Topological Nodal Line State in Superconducting NaAlSi Compound. J. Mater. Chem. C 7 (34), 10694–10699. doi:10.1039/C9TC03464A

- Jin, L., Zhang, X., Liu, Y., Dai, X., Shen, X., Wang, L., et al. (2020). Twodimensional Weyl Nodal-Line Semimetal in a D0 Ferromagnetic K2N Monolayer with a High Curie Temperature. *Phys. Rev. B* 102, 125118. doi:10.1103/physrevb.102.125118
- Kim, K., Seo, J., Lee, E., Ko, K.-T., Kim, B. S., Jang, B. G., et al. (2018). Large anomalous Hall current induced by topological nodal lines in a ferromagnetic van der Waals semimetal. *Nat. Mater* 17 (9), 794–799. doi:10.1038/s41563-018-0132-3
- Li, Y., and Xia, J. (2020). Cubic Hafnium Nitride: A Novel Topological Semimetal Hosting a 0-Dimensional (0-D) Nodal Point and a 1-D Topological Nodal Ring. *Front. Chem.* 8, 727. doi:10.3389/fchem.2020.00727
- Li, Y., Xia, J., and Srivastava, V. (2020). The Tetragonal Monoxide of Platinum: A New Platform for Investigating Nodal-Line and Nodal-Point Semimetallic Behavior. *Front. Chem.* 8, 704. doi:10.3389/fchem.2020.00704
- Liu, Q.-B., Fu, H.-H., Xu, G., Yu, R., and Wu, R. (2019). Categories of Phononic Topological Weyl Open Nodal Lines and a Potential Material Candidate: Rb2Sn2O3. J. Phys. Chem. Lett. 10 (14), 4045–4050. doi:10.1021/ acs.jpclett.9b01159
- Meng, W., Zhang, X., He, T., Jin, L., Dai, X., Liu, Y., et al. (2020). Ternary Compound HfCuP: An Excellent Weyl Semimetal with the Coexistence of Type-I and Type-II Weyl Nodes. J. Adv. Res. 24, 523–528. doi:10.1016/ j.jare.2020.05.026
- Mostofi, A. A., Yates, J. R., Lee, Y.-S., Souza, I., Vanderbilt, D., and Marzari, N. (2008). wannier90: A Tool for Obtaining Maximally-Localised Wannier Functions. *Computer Phys. Commun.* 178 (9), 685–699. doi:10.1016/ j.cpc.2007.11.016
- Mostofi, A. A., Yates, J. R., Pizzi, G., Lee, Y.-S., Souza, I., Vanderbilt, D., et al. (2014). An Updated Version of Wannier90: A Tool for Obtaining Maximally-Localised Wannier Functions. *Computer Phys. Commun.* 185 (8), 2309–2310. doi:10.1016/j.cpc.2014.05.003
- Payne, M. C., Teter, M. P., Allan, D. C., Arias, T. A., and Joannopoulos, J. D. (1992). Iterative Minimization Techniques Forab Initiototal-Energy Calculations: Molecular Dynamics and Conjugate Gradients. *Rev. Mod. Phys.* 64 (4), 1045–1097. doi:10.1103/RevModPhys.64.1045
- Perdew, J. P., Burke, K., and Ernzerhof, M. (1996). Generalized Gradient Approximation Made Simple. *Phys. Rev. Lett.* 77 (18), 3865–3868. doi:10.1103/PhysRevLett.77.3865
- Schoop, L. M., Pielnhofer, F., and Lotsch, B. V. (2018). Chemical Principles of Topological Semimetals. *Chem. Mater.* 30 (10), 3155–3176. doi:10.1021/ acs.chemmater.7b05133
- Sheng, X.-L., Yu, Z.-M., Yu, R., Weng, H., and Yang, S. A. (2017). d Orbital Topological Insulator and Semimetal in the Antifluorite Cu2S Family: Contrasting Spin Helicities, Nodal Box, and Hybrid Surface States. J. Phys. Chem. Lett. 8 (15), 3506–3511. doi:10.1021/acs.jpclett.7b01390
- Soluyanov, A. A., Gresch, D., Wang, Z., Wu, Q., Troyer, M., Dai, X., et al. (2015). Type-II Weyl Semimetals. *Nature* 527 (7579), 495–498. doi:10.1038/ nature15768
- Takane, D., Nakayama, K., Souma, S., Wada, T., Okamoto, Y., Takenaka, K., et al. (2018). Observation of Dirac-like Energy Band and Ring-Torus Fermi Surface Associated with the Nodal Line in Topological Insulator CaAgAs. Npj Quant Mater. 3, 3. doi:10.1038/s41535-017-0074-z
- Wang, L. R., Jin, L., Liu, G. D., Liu, Y., Dai, X. F., and Zhang, X. M. (2021a). Appl. Mater. Today 23, 10105. doi:10.1038/ncomms10556
- Wang, Q., Xu, Y., Lou, R., Liu, Z., Li, M., Huang, Y., et al. (2018a). Large Intrinsic Anomalous Hall Effect in Half-Metallic Ferromagnet Co3Sn2S2 with Magnetic Weyl Fermions. *Nat. Commun.* 9 (1), 3681. doi:10.1038/s41467-018-06088-2
- Wang, S.-S., Liu, Y., Yu, Z.-M., Sheng, X.-L., and Yang, S. A. (2017). Hourglass Dirac Chain Metal in Rhenium Dioxide. *Nat. Commun.* 8 (1), 1844. doi:10.1038/s41467-017-01986-3
- Wang, V., Xu, N., Liu, J.-C., Tang, G., and Geng, W.-T. (2021b). VASPKIT: A User-Friendly Interface Facilitating High-Throughput Computing and Analysis Using VASP Code. Computer Phys. Commun. 267, 108033. doi:10.1016/ j.cpc.2021.108033
- Wang, X., Cheng, Z., Zhang, G., Kuang, M., Wang, X.-L., and Chen, H. (2020b). Strain Tuning of Closed Topological Nodal Lines and Opposite Pockets in Quasi-Two-Dimensional α-phase FeSi2. *Phys. Chem. Chem. Phys.* 22 (24), 13650–13658. doi:10.1039/D0CP02334E

- Wang, X., Ding, G., Cheng, Z., Surucu, G., Wang, X.-L., and Yang, T. (2020c). Novel Topological Nodal Lines and Exotic Drum-head-like Surface States in Synthesized CsCl-type Binary alloy TiOs. J. Adv. Res. 22, 137–144. doi:10.1016/ j.jare.2019.12.001
- Wang, X., Ding, G., Cheng, Z., Surucu, G., Wang, X.-L., and Yang, T. (2020d). Rich Topological Nodal Line Bulk States Together with Drum-head-like Surface States in NaAlGe with Anti-PbFCl Type Structure. J. Adv. Res. 23, 95–100. doi:10.1016/j.jare.2020.01.017
- Wang, X., Ding, G., Cheng, Z., Wang, X.-L., Zhang, G., and Yang, T. (2020e). Intersecting Nodal Rings in Orthorhombic-type BaLi2Sn Compound. J. Mater. Chem. C 8 (16), 5461–5466. doi:10.1039/D0TC00504E
- Wang, X., Ding, G., Khandy, S. A., Cheng, Z., Zhang, G., Wang, X.-L., et al. (2020a). Unique Topological Nodal Line States and Associated Exceptional Thermoelectric Power Factor Platform in Nb3GeTe6 Monolayer and Bulk. *Nanoscale* 12 (32), 16910–16916. doi:10.1039/D0NR03704D
- Wang, Y.-p., Li, S.-s., Zhang, C.-w., Zhang, S.-f., Ji, W.-x., Li, P., et al. (2018b). High-temperature Dirac Half-Metal PdCl3: a Promising Candidate for Realizing Quantum Anomalous Hall Effect. J. Mater. Chem. C 6 (38), 10284–10291. doi:10.1039/C8TC02500B
- Wu, Q., Zhang, S., Song, H.-F., Troyer, M., and Soluyanov, A. A. (2018). WannierTools: An Open-Source Software Package for Novel Topological Materials. *Computer Phys. Commun.* 224, 405–416. doi:10.1016/ j.cpc.2017.09.033
- Wang, X., Ding, G., Cheng, Z., Yuan, H., Wang, X.-L., Yang, T., et al. (2019).
 R3c-type LnNiO3(Ln = La, Ce, Nd, Pm, Gd, Tb, Dy, Ho, Er, Lu) Half-Metals with Multiple Dirac Cones: a Potential Class of Advanced Spintronic Materials. *Int. Union Crystallogr. J.* 6(6), 990–995. doi:10.1107/S2052252519012570
- Yan, B., and Felser, C. (2017). Topological Materials: Weyl Semimetals. Annu. Rev. Condens. Matter Phys. 8 (1), 337–354. doi:10.1146/annurev-conmatphys-031016-025458
- Yang, T., Cheng, Z., Wang, X., and Wang, X.-L. (2021). Nodal Ring Spin Gapless Semiconductor: New Member of Spintronic Materials. J. Adv. Res. 28, 43–49. doi:10.1016/j.jare.2020.06.016
- Yang, T., Ding, G., Cheng, Z., Wang, X., and Zhang, G. (2020). Diverse Topological States in a Ternary NdAsPd Compound. J. Mater. Chem. C 8 (23), 7741–7748. doi:10.1039/D0TC02024A
- Yang, T., and Zhang, X. (2020). Nearly Flat Nodal Surface States in Pseudo-onedimensional Molybdenum Monochalcogenides X(MoS)3 (X = K, Rb, and Cs). J. Mater. Chem. C 8 (26), 9046–9054. doi:10.1039/D0TC01978J
- Yang, Y., Xia, J.-p., Sun, H.-x., Ge, Y., Jia, D., Yuan, S.-Q., et al. (2019). Observation of a Topological Nodal Surface and its Surface-State Arcs in an Artificial Acoustic crystal. *Nat. Commun.* 10 (1), 5185. doi:10.1038/ s41467-019-13258-3
- Yu, R., Fang, Z., Dai, X., and Weng, H. (2017). Topological Nodal Line Semimetals Predicted from First-Principles Calculations. *Front. Phys.* 12 (3). doi:10.1007/ s11467-016-0630-1
- Zhang, C., Jiao, Y., Kou, L., Liao, T., and Du, A. (2018a). Predicting Multiple Dirac-Cones and Ultrahigh Fermi Velocity in perovskiteR3cphase LaCuO3. J. Mater. Chem. C 6 (23), 6132–6137. doi:10.1039/C8TC00872H
- Zhang, T.-T., Yu, Z.-M., Guo, W., Shi, D., Zhang, G., and Yao, Y. (2017a). From Type-II Triply Degenerate Nodal Points and Three-Band Nodal Rings to Type-II Dirac Points in Centrosymmetric Zirconium Oxide. *J. Phys. Chem. Lett.* 8 (23), 5792–5797. doi:10.1021/acs.jpclett.7b02642
- Zhang, T., Jiang, Y., Song, Z., Huang, H., He, Y., Fang, Z., et al. (2019a). Catalogue of Topological Electronic Materials. *Nature* 566 (7745), 475–479. doi:10.1038/ s41586-019-0944-6
- Zhang, X., Fu, B., Jin, L., Dai, X., Liu, G., and Yao, Y. (2019b). Topological Nodal Line Electrides: Realization of an Ideal Nodal Line State Nearly Immune from Spin-Orbit Coupling. J. Phys. Chem. C 123 (42), 25871–25876. doi:10.1021/ acs.jpcc.9b08446
- Zhang, X., Jin, L., Dai, X., Chen, G., and Liu, G. (2018b). Ideal Inner Nodal Chain Semimetals in Li2XY (X = Ca, Ba; Y = Si, Ge) Materials. J. Phys. Chem. Lett. 9 (18), 5358–5363. doi:10.1021/acs.jpclett.8b02204
- Zhang, X., Jin, L., Dai, X., and Liu, G. (2017b). Topological Type-II Nodal Line Semimetal and Dirac Semimetal State in Stable Kagome Compound Mg3Bi2. J. Phys. Chem. Lett. 8 (19), 4814–4819. doi:10.1021/acs.jpclett.7b02129

Zheng, B., Xia, B., Wang, R., Zhao, J., Chen, Z., Zhao, Y., et al. (2019). Tunable Ferromagnetic Weyl Fermions from a Hybrid Nodal Ring. *Npj Comput. Mater.* 5 (1), 74. doi:10.1038/s41524-019-0214-z

Zhou, F., Liu, Y., Kuang, M., Wang, P., Wang, J., Yang, T., et al. (2021). Time-reversal-breaking Weyl Nodal Lines in Two-Dimensional A3C2 (A = Ti, Zr, and Hf) Intrinsically Ferromagnetic Materials with High Curie Temperature. *Nanoscale* 13 (17), 8235–8241. doi:10.1039/ D1NR00139F

Conflict of Interest: The authors declare that the research was conducted in the absence of any commercial or financial relationships that could be construed as a potential conflict of interest.

Publisher's Note: All claims expressed in this article are solely those of the authors and do not necessarily represent those of their affiliated organizations, or those of the publisher, the editors, and the reviewers. Any product that may be evaluated in this article or claim that may be made by its manufacturer is not guaranteed or endorsed by the publisher.

Copyright © 2021 Chang, Wang, Na and Zhang. This is an open-access article distributed under the terms of the Creative Commons Attribution License (CC BY). The use, distribution or reproduction in other forums is permitted, provided the original author(s) and the copyright owner(s) are credited and that the original publication in this journal is cited, in accordance with accepted academic practice. No use, distribution or reproduction is permitted which does not comply with these terms.