#### REVIEW

105

## Investigation of HIV/AIDS prevalence and associated risk factors among female sex workers from 2010 to 2017: a meta-analysis study

This article was published in the following Dove Press journal: HIV/AIDS - Research and Palliative Care

#### Owrang Eilami<sup>1</sup> Ali Nazari<sup>2</sup> Majid Dousti<sup>3</sup> Fatemeh Sayehmiri<sup>4</sup> Maryam Ghasemi<sup>5</sup>

<sup>1</sup>Infectious Disease, Faculty of Medicine, Yasuj University of Medical Sciences, Yasuj, Iran; <sup>2</sup>Faculty of Medicine, Ilam University of Medical Sciences, Ilam, Iran; <sup>3</sup>Department of Parasitology, Faculty of Medicine, Shiraz University of Medical Sciences, Fars, Iran; <sup>4</sup>Student Research Committee, Proteomics Research Center, Shahid Beheshti University of Medical Sciences, Tehran, Iran; <sup>5</sup>Faculty of Medicine, Shahid Beheshti University of Medical Sciences, Tehran, Iran

Correspondence: Ali Nazari Department of Infectious Disease, School of Medicine, Ilam University of Medical Sciences, Pajohesh Street, Ilam 6939177143, Iran Email nazari-a@medilam.ac.ir



**Objectives:** Female sex workers (FSW) are highly at risk of HIV, and can potentially transmit the human immunodeficiency virus (HIV) in different societies.

**Study design:** The aims of the present study were to investigate the prevalence of HIV/ AIDS and associated risk factors among FSW between 2010 and 2017 using a systematic literature review and meta-analysis approach.

**Methods:** International databases were searched, including ISI Web of Science, Embase, PubMed, and Scopus. Using the appropriate keywords, relevant studies published on the HIV/AIDS prevalence among FSW between 2010 and 2017 were identified. Afterwards, the information was extracted and analyzed by STATA version 14.

**Results:** Thirty-seven studies were found eligible for inclusion in this research, encompassing a total of 46,657 subjects. The results revealed that the global prevalence of HIV/AIDS among FSW was 2.17 (95% CI=1.37–3.14).

**Conclusion:** These findings demonstrated the high prevalence of HIV/AIDS among FSWs worldwide. Accordingly, strict educational and interventional programs should be implemented globally to reduce HIV/AIDS prevalence among this group, as well as to prevent probable HIV transmission.

Keywords: prevalence, HIV/AIDS, risk factors, immunodeficiency, female sex workers

#### Introduction

The number of individuals infected with human immunodeficiency virus (HIV-1) continues to increase worldwide. Based on the latest statistics, there are nearly 40 million HIV-positive people in the world, while the developing countries contain 95% of them.<sup>1</sup> It is estimated that 14 thousand individuals are being infected with the HIV each day worldwide and more than 30 million people have lost their lives because of the AIDS, since the first HIV positive patient was identified. Many studies suggested that the most common mode of HIV transmission is associated with sexual affairs and relationships in the US; while, in Eastern Europe, especially Ukraine and Central Asia, intravenous drug use has been reported as the main mode of transmission.<sup>2,3</sup> Moreover, more than half of the HIV-positive individuals were identified to be female. Intravenous illegal drug use and unprotected sex contribute as the main risk factors for HIV transmission among this group.<sup>4,5</sup> However, various social, economic, and political factors can also further affect the prevalence of HIV/AIDS.<sup>6</sup> For instance; the main source of HIV infection in developed countries such as the UK and the US is homosexuality, while high-risk sexual

© 2019 Eilami et al. This work is published and licensed by Dove Medical Press Limited. The full terms of this license are available at https://www.dovepress.com/terms. work you hereby accept the Terms. Non-commercial uses of the work are permitted without any further permission from Dove Medical Press Limited, provided the work is properly attributed. For permission for commercial use of this work, is see aparagraphs 4.2 and 5 of our Terms (http://www.dovepress.com/terms.php).

HIV/AIDS - Research and Palliative Care 2019:11 105-117

Authors	Year of publication	Country	Sample size	Age (years)	HIV prevalence in FSWs (%)	Condom use (%)	Used illicit drugs (%)
Abdelrahim <sup>30</sup>	2010	Sudan	321	28	0.9	66.3	
Mahfoud et al <sup>17</sup>	2010	Lebanon	135		0	39	
Todd et al <sup>31</sup>	2010	Afghanistan	520	23.3	0.19	38.2	6.9
Strathdee et al <sup>32</sup>	2011	Mexico	620	33	5.3	30	33
Braunstein et al <sup>33</sup>	2011	Rwanda	397	24	3.5	18	
Vandepitte et al <sup>16</sup>	2011	Uganda	482		38	33.9	
Xu et al <sup>34</sup>	2011	China	1,642		1.8		
Ramesh et al <sup>35</sup>	2012	India	2,042	<30	2.7		
Vuylsteke et al <sup>24</sup>	2012	Co^ te d'Ivoire	1,110		26.6	26.4	
Goldenberg et al <sup>36</sup>	2014	Canada	508		11.22	21.24	1.6
Schwartz et al <sup>37</sup>	2015	Co^te d'Ivoire	466		0.97	19	
Deuba et al <sup>38</sup>	2016	Nepal	610		1	78	94.8
Afzal et al <sup>25</sup>	2017	South Africa	97	36	32.9		
Pando et al <sup>39</sup>	2013	Argentina	1,255	33.5	2	17.6	
Qyra et al <sup>40</sup>	2011	Albania	90	28	1.08	35	
Argento et al <sup>41</sup>	2017	Canada	455	36	2.69		2.93
Corneli et al <sup>42</sup>	2016	Kenya	172	29	18	33.9	
Decker et al <sup>43</sup>	2012	Russia	147	17-40	4.8	78.9	
Decker et al <sup>44</sup>	2016	Cameroon	1,817	≥18	5.1	59.2	
Fan et al <sup>45</sup>	2015	China	622	>16	1.1	66.2	2.1
Forbi et al <sup>26</sup>	2011	Nigeria	900	18–35	37.2	46.7	
Couture et al <sup>46</sup>	2011	Cambodia	160	<29	23	85.7	
Le et al <sup>47</sup>	2015	Vietnam	5,298	≥18	1.76		
Dias et al <sup>48</sup>	2015	Portugal	853	≥18	7.4		18.1
Magnani et al <sup>49</sup>	2010	Indonesia	5,947	28	10.5		
Medhi et al <sup>50</sup>	2012	India	426	≥18	11.6		36.7
Wirtz et al <sup>51</sup>	2015	Russia	754		6.7		11
Silitonga et al <sup>52</sup>	2011	Indonesia	3,086		1.4		
Wang et al <sup>53</sup>	2011	China	751		4.9		8.8
Wayal et al <sup>54</sup>	2011	India	326		26		
Kang et al <sup>18</sup>	2013	China	3,326		0		
Platt et al <sup>55</sup>	2011	UK	268		1.1		
Chen et al <sup>56</sup>	2012	China	5,322	>16	0.54		
Zhu et al <sup>57</sup>	2017	China	589	>16	2.74		
Lu et al <sup>58</sup>	2017	Tibet China	2,000		5.81		
Okafor et al <sup>59</sup>	2017	Nigeria	1,050	15–24	15.5		
Kakchapati et al <sup>60</sup>	2016	Nepal	2,093		1.8		

Table	I Demographic	characteristics of	of studies	involved in	n meta-analysis
-------	---------------	--------------------	------------	-------------	-----------------

relationships (including polygamy, having intercourse with sex workers, and unprotected sexual relationships) in African countries and intravenous drug use in Eastern and Southeastern countries mainly contributed to the transmission of HIV.<sup>7–10</sup> Several studies have indicated high levels of HIV prevalence among female sex workers (FSW) who earn money in exchange for providing sexual services to their clients.<sup>11</sup> Compared with the general population, it seems that FSW are more susceptible to ADIS due to the different factors of unprotected sexual

intercourse, sex with multiple partners, and other probable high risk sexual relationships.<sup>12</sup>

Moreover, as is expected, FSW can extremely transmit HIV/AIDS. Thus, providing and implementing educational and interventional policies as well as preventive programs targeting this group could greatly reduce the prevalence of HIV/AIDS within different societies.<sup>12</sup>

Over the past two decades remarkable successes have been achieved in reducing the risk of contamination with HIV, as well as the associated morbidity, mortality, and

Table 2 The initial data on the prevalence of AIDS based on risk factors in the articles entered in the meta-analysis	initial d	ata on th	e prevale	snce of A	IDS based	on risk	factors ir	n the art	icles ent	ered in th	ne meta-ar	nalysis							
Authors	Year	Preva- lence in BD	HBV HBV	HC V	Prev in female	Prev male	Prev. Pris- oner-	Prev. Thal- asse- mia	Prev. He- hillia	Total preva- lence	Sexual high risk	Inject- ion drug users (IDUs)	Men who have sex with men (MSM)	FSWs	<25 years	26- 30 years	31– 35 years	36–40 years	>40 years
Scheibe	2015				8	13				4				34		2.1			
Emeka-	2014				4.31	2.91				3.69	46			53					
Nwabunnia																			
Girardi	2011	_	4	10.3		15.2		-		15.2									
Forbi	2011	_								37.2				37.2					
Behzanpour	2012	_								75.5	62.8	88.4							
Moradi	2012									4.2		4.2			0	3.8	15	5.6	0
Haghdoost	2011				29.1	69.3				15.95		11.04		9.04					
Mmbaga	2013	_			6.3	7.7				7									
Mmbaga	2013	_			4.7	6.8				5.7									
Shahbazi	2014	_					2.7			2.7									
Ghafouri	2010	0								0									
Kolivand	2010									0.05									
Bani Aghil	2010	0.0015								0.0015									
Acar	2010									0.008									
Feng	2012	_					13.54			13.54	13.1								
Puglia	2015									87.7		52.8							
Carnicer-	2015									0.14									
Pont																			
Grinberg	2015				4.6	12.1				7.62									
Haghgoo	2015										4.II	59.3							
Chipeta					3.3	10.2				80.	2.4				5.9	2.6	9.2	1.7	4.4
Wang	2015									2.9									
Ghasemian	2011									18.2		18.2							
Sorouri	2013	0								0									
Zanjani																			
Maokhtarifar	2014		0	0.9															
Forbi	2012									5.4				37.2	12.2				
Fayemiwo	2014									25.6				25.6	6.2	35.6	18.8	3.1	9.I
Li	2014									2.1				2.1					
Couture	2010									23.13				23.13	13.3	28.9			
																		(Col	(Continued)

Year	reva- lence	Prev. in	Prev. in	Prev in female	Prev in	Prev. in	Prev. in	Prev. in	Total preva-	Sexual high	Inject- ion	Men who	FSWs	<25 years	26- 30	31- 35	36–40 years	>40 years
	in BD	HBV	НС		male	pris-	Thal-	Не Н	lence	risk	drug	have			years	years		
						oner- s	asse- mia	mop- hilia			users (IDUs)	sex with men						
												(MSM)						
2013									9.2				9.2					
2011									5.6				5.6					
2014				0	21.4						Ξ							
2015									0.6									
								4.	4.									
2015							0		0									
2010				3.6	6.5				4.8	4.3		24.8		2.6	6.4	6.4	6.4	4.8
2012				0	0	0			0									
2013									80	31	33							
2010									24.4	25.4	24.4	30.4		10.8	24.7	24.7	27.1	36.4
2012										35	56	10.9	8.3					
2014				0.9	I.85				I.46					1.22	1.72		I.45	I.43
	1.05				1.05				0.003									
2013				6.1	2.1	2.1			2.1	2.7	8.1	3.7		2.3	2.3	<u>8</u> .	8.	8. I
						0.29			0.29									
2015									0		0							
2012									14.72		14.72							
2013								0.31	0.31									
2010				0.5	2.4	2.7	0	0		12.5	9.9					3.2	3.2	
2012	m				1000				m.					_				
	_			t-0.0	cn:n										c/0.0	c/0.0	240.0	07.0
7 1 07	_													cc.0	0.0	c.0	c.0	cc.0
2012				0.0014	0.004													
2013				0.02	0.02									0.01	0.01	0.02	0.02	0.03
Nwokeukwu 2014	0.3			0	0.3													
2010										26.4	24.4	31.8	25.7	8.6	24.4	24.4	26.9	36.6
	0.007								0.007									
201																		

Table 2 (Continued).	ontinuec	<del>.</del> ).																	
Authors	Year	Year Preva-	Prev.	Prev.	Prev in	Prev	Prev.	Prev.	Prev.	Total	Sexual	Inject-	Men	FSWs	<25	26-	- E	36-40	>40
		lence	<b>.</b> <u></u>	. <u>e</u>	female	. <u>e</u>	<b>.</b> <u></u>	. <u>e</u>	. <u>e</u>	preva-	high	ion	who		years	30	35	years	years
		in BD	НВV	НС		male	pris-	Thal-	Ļ	lence	risk	drug	have			years	years		
							oner-	asse-	-dom			users	sex						
							s	mia	hilia			(snai)	with						
													men (MSM)						
Khedmat	2009	0.2								0.2									
Karimi	2001								0.36										
Dayan	2013	0.0004																	
Noubiap	2013	4.1			3.1	4.1									0	4.2	3.5	3.5	9.9
Nagalo	2011	2.21			2	2.28									1.95	2.38	81.1	81.1	3.7
Mohamadali	2014	5.4																	
Fadhil	2011							0											
Rahman																			
Rahimi	2010		15.3	25.4	10.5	10.7						10.7							
Movaghar																			
Abbreviations: BD, blood donor; FSW, female sex workers; HBV, Hepatitis B Viruses; HCV, Hepatitis C Viruses; IUDs, Injection drug users; MSM, men who have sex with men; Prev, Prevalence.	BD, blood	I donor; FSV	V, female se	x workers;	HBV, Hepati	tis B Viruse	s; HCV, H	epatitis C /	Viruses; IUI	Ds, Injection	i drug users; i	MSM, men w	vho have sex	with men;	Prev, Preva	llence.			

Eilami et al

stigma, and indisputable improvements have been made in the quality-of-life of people living with HIV.<sup>13</sup> In this regard, the Joint United Nations has also developed a Program on HIV/AIDS (UNAIDS) with the approach to diagnose 90% of all HIV-positive individuals, provide antiretroviral treatments (ART) for 90% of diagnosed persons, and to attain viral suppression for 90% of treated individuals by 2020. It is believed that this could result in viral suppression in at least 73% of infected people, which is a necessary step in order to end the AIDS epidemic by 2030.<sup>2</sup> However, according to the recent reports by the national HIV program, it is indicated that the 90–90–90 targets agenda is unrealistic for 2020.<sup>14</sup> About 2.1 million new HIV-positive cases were diagnosed in 2015, and such a high rate of incidence can further fuel the epidemics of this disease.

Since the treatment course of the disease and providing supportive care are difficult, highly costed, and complicated, the most important and feasible strategy could be the implementation of preventative measures such as education, counseling, and changing behavioral patterns.<sup>15</sup> To achieve this goal, knowledge about the modes of disease transmission and awareness of target groups who are more vulnerable to AIDS or the groups who are mostly involved in the disease prevalence and other risk factors is needed. Thus, in the present study we aimed to determine HIV/ AIDS prevalence rates in FSW, as well as to study the related risk factors from 2010 to 2017 by a systematic review of literature and meta-analysis approach.

### Research method

#### Data sources and search strategy

The international databases of ISI Web of Science, Embase, PubMed, and Scopus were searched carefully to find English language studies which reported the HIV/AIDS prevalence and its associated risk factors among FSW between the years of 2010 and 2017. The searches were done using the appropriate keywords of HIV/AIDS, immunodeficiency, risk factors, sex workers, and female sex workers (FSW), along with all possible word combinations. Moreover, additional manual searches were performed using reference lists of relevant articles to find further papers which may be missed in the electronic searching process.

# Study selection (inclusion and exclusion criteria)

All cross-sectional and descriptive or group studies investigating the relationship between each or a group

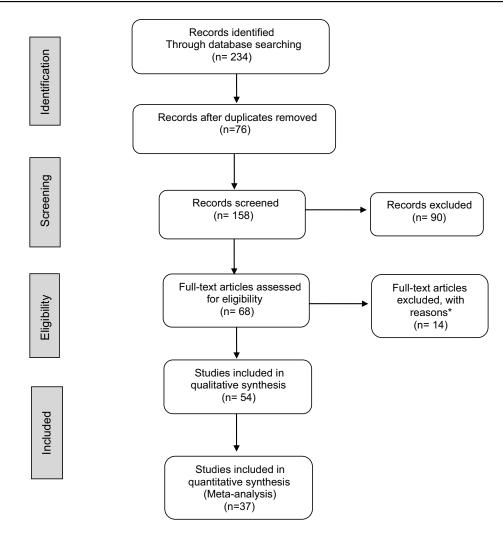


Figure I Prisma flow diagram illustrating selection of articles. Note: 14 articles were omitted due to the inaccessibility of their full text.

of risk factors and HIV/AIDS prevalence were considered in order to review their full texts. We examined the selected articles for relevance in three phases of title, abstract, and full text review. The main inclusion criterion for this study was relevance for "HIV/AIDS prevalence and associated risk factors among FSWs". Also, the studies with inadequate information, investigations other than descriptive research, review studies, abstracts published in congresses, non-English language published articles, systematic studies, meta-analyzes, and repeated investigations (duplications) were excluded from data analysis (Table 2). For all of the selected research articles, the data were extracted on name of the first author, the year of publication, study context, sample size, continent and the country of origin, and HIV/AIDS prevalence based on each of the risk factors (Table 1). Two of the authors searched for all the relevant articles and then provided a list of abstracts upon completion of the search. At this stage, 234 potentially relevant articles on the HIV/AIDS prevalence and its associated risk factors among FSW were entered into the initial list. Afterwards, all the research articles were individually reviewed; and 76 of them were excluded because of being duplicates. Another 90 papers were also excluded because they were published before 2010. Moreover, 14 articles were omitted due to the inaccessibility of their full text, and 17 studies were excluded because they were found to be meta-analyses and review articles rather than original publications. Finally, 37 research articles were selected to be eligible to enter into this meta-analysis (Figure 1).

#### Data extraction

The 37 articles were selected as most relevant and highquality studies for this meta-analysis. Then, a checklist of necessary information was provided for all the

Study	ES	(95% CI)	% Weigh
MS Abdelrahim (2010)	0.9	3 (0.19, 2.71)	3.81
Z Mahfoud (2010)	0.0	0 (0.00, 2.70)	3.23
CS Todd (2010)	0.1	9 (0.00, 1.07)	4.01
SA Strathdee (2011)	<b>——•</b> 5.3	2 (3.69, 7.39)	4.06
SL Braunstein (2011)	• 3.5	3 (1.94, 5.85)	3.91
S Ramesh (2012)	- 2.6	9 (2.04, 3.49)	4.28
S Schwartz (2015)	1.0	7 (0.35, 2.49)	3.97
K Deuba (2016)	0.9	8 (0.36, 2.13)	4.06
MA Pando (2013)	1.9	9 (1.29, 2.93)	4.22
S Qyra (2011)	1.1	1 (0.03, 6.04)	2.86
E Argento (2017)	2.6	4 (1.37, 4.56)	3.96
MR Decker (2012)	• 4.7	6 (1.94, 9.57)	3.30
MR Decker (2016)	<b>——●</b> 5.1	2 (4.15, 6.23)	4.27
YG Fan (2015)	1.1	3 (0.45, 2.30)	4.06
LVN Le (2015)	1.7	6 (1.42, 2.15)	4.34
S Dias (2015)	7.3	9 (5.72, 9.35)	4.15
AL Wirtz (2015)	<b>•</b> 6.7	6 (5.08, 8.80)	4.12
N Silitonga (2011)	1.3	9 (1.01, 1.87)	4.31
H Wang (2011)	4.9	3 (3.49, 6.73)	4.12
D Kang (2013)	0.0	0 (0.00, 0.11)	4.32
L Platt (2011)	1.1	2 (0.23, 3.24)	3.71
XS Chen (2012) 🛨	0.5	4 (0.37, 0.78)	4.34
J Zhu (2017)	2.7	2 (1.56, 4.37)	4.05
S Lu (2017)	5.8	0 (4.82, 6.92)	4.28
S Kakchapati (2016)	1.8	2 (1.29, 2.48)	4.28
Overall (I <sup>2</sup> = 96.40%, <i>P</i> = 0.00)	2.1	7 (1.37, 3.14)	100.00

Figure 2 The prevalence of HIV among sex workers based on the random effects model. The midpoint of each section estimates the prevalence and length of the line, the 95% confidence interval in each study, and the diamond shows the prevalence of HIV among sex workers in this study.

studies. The checklist contained information on the different items needed for the study (the name of the first author, year of the publication, study context, sample size, a variety of risk factors, HIV/AIDS prevalence rate, etc.).

#### Statistical analysis

In order to calculate the variance of each study and the combination of HIV/AIDS prevalence and its risk factors in FSWs, binomial distribution and weighted mean were used, respectively. Thus, each study was weighted in accordance with its variance. Given the large differences in the HIV prevalence within the different studies (the heterogeneity of research articles) and significance of the heterogeneity

index ( $I^2$ ), a random effects model was employed in this meta-analysis. We used metaprop command in STATA to perform random effects meta-analysis (meta-analysis of proportions) and calculate the pooled estimate of proportions with the corresponding 95% confident intervals. Moreover, the Freeman-Tukey Double Arcsine Transformation (Freeman, M. F., and Tukey, J. W. 1950) was used to stabilize the variances when the proportions were close to 0 or 1. Metaprop requires two variables in the format {n, N} such that *P*=n/N to be declared.

#### Findings

In this meta-analysis, we examined 37 eligible original articles on HIV/AIDS prevalence among FSWs

Study							%
ID						ES (95% CI)	Weight
MS Abdelrahim (2010)			-	•		0.63 (0.58, 0.69)	5.55
Z Mahfoud (2010)			-			0.39 (0.31, 0.47)	5.48
CS Todd (2010)		-	ų.			0.38 (0.34, 0.42)	5.57
SA Strathdee (2011)		+	1			0.30 (0.26, 0.34)	5.57
SL Braunstein (2011)	٠					0.03 (0.01, 0.05)	5.59
J Vandepitte (2011)			1			0.34 (0.30, 0.38)	5.57
S Qyra (2011)			+			0.35 (0.25, 0.45)	5.43
JC Forbi (2011)			*			0.47 (0.43, 0.50)	5.58
MC Couture (2011)			1	1		0.86 (0.80, 0.91)	5.55
B Vuylsteke (2012)		*	1			0.26 (0.24, 0.29)	5.59
MR Decker (2012)			1		-	0.79 (0.72, 0.85)	5.52
MA Pando (2013)		*	1			0.18 (0.15, 0.20)	5.59
SM Goldenberg (2014)		-	1			0.21 (0.18, 0.25)	5.58
S Schwartz (2015)	•		1			0.01 (-0.00, 0.02)	5.60
YG Fan (2015)				+		0.66 (0.62, 0.70)	5.57
K Deuba (2016)			1	-	÷	0.78 (0.75, 0.81)	5.58
A Comeli (2016)			-			0.34 (0.27, 0.41)	5.51
MR Decker (2016)				-		0.59 (0.57, 0.61)	5.59
Overall (I-squared = 99.8%, p= 0.000)		<	$\Rightarrow$			0.42 (0.29, 0.55)	100.00
NOTE: Weights are from random effects analysis							
-911	0				.91	1	

Figure 3 The prevalence of condom use in sex with clients by sex workers based on the random effects model. The midpoint of every line estimates the prevalence in each study, and the diamond shows the overall prevalence for all study.

published from 2010 to 2017, encompassing a total number of 46,657 FSWs. The overall findings showed that HIV/AIDS prevalence among FSWs was equal to 8%. But, after sensitivity analysis and deletion of outlier studies, the prevalence rate of HIV among FSWs was found to be 2.17 (95% CI=1.37-3.14) (Figure 2).

Herein, the prevalence of condom use among FSWs was obtained to be 0.42% (95% CI=0.29-0.55) (Figure 3). Moreover, the intravenous drug use prevalence in FSW was 0.07% (95% CI=0.01-0.14) (Figure 4).

#### Publication bias

The Begg's funnel plot was used to assess the presence of publication bias in the studies. To this end, the studies were sorted from the most precise to the least precise (according to standard error), and then a cumulative random effect meta-analysis was run to realize if there was any trivial change in effect size (Figure 5). Trim and fill analysis was done as well to check the effects of missing studies on the overall results and adjust the final pooled effect size.

#### Discussion

FSW have been considered as the most important group for HIV/AIDS transmission and propagation within societies; however, associated risk factors and the prevalence of HIV among this population have not been systematically evaluated in the past decade. In the present study, the overall HIV/AIDS prevalence among FSWs between 2010 and 2017 was obtained to be 2.17 (95% CI=1.37-3.14). The highest rate of HIV/AIDS prevalence among FSWs was reported as 38% by Vandepitte et al<sup>16</sup> in Uganda. However, no HIV-positive individual was identified among FSW in the studies conducted by Mahfoud et al<sup>17</sup> in Lebanon and Kang et al<sup>18</sup> in China; the lowest HIV/AIDS prevalence among this group. Recently, antiretroviral therapy (ART) has been shown to be able to induce a high remission rate among HIV positive individuals. In this regard, it has been strongly confirmed that ART could result in desirable outcomes both in treatment and prevention of HIV by; 1) improving the health condition of individuals who already diagnosed with HIV and 2) preventing the

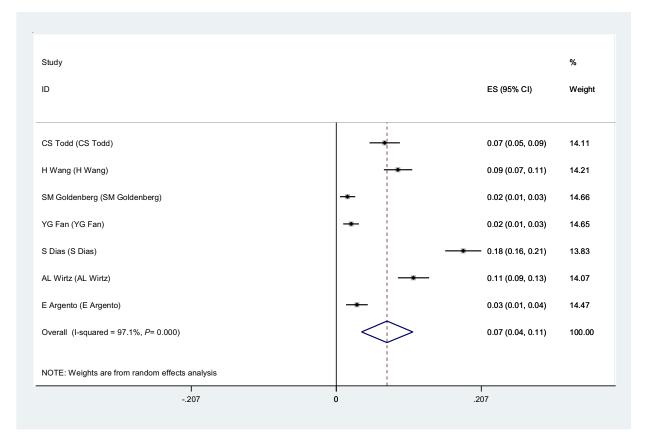


Figure 4 The prevalence of injecting drug use in sex workers based on the random effects model. The midpoint of each section of the line estimated prevalence in each study, and the diamond indicates the prevalence of injecting drug use for all studies.

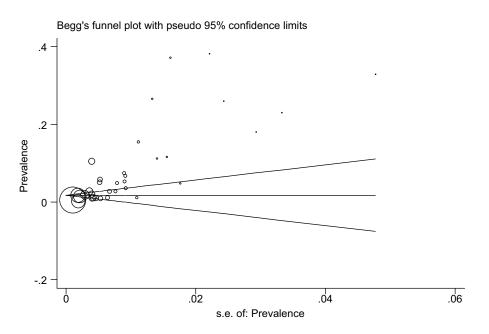


Figure 5 Begg's funnel plot for publication bias.

ongoing HIV transmissions.<sup>20,21</sup> In accordance, universal coverage of ART was recommended for all HIV positive patients by WHO. However, our results showed a different pattern of HIV prevalence among FSW within different countries. According to these findings, we assumed that the preventive measures and treatment procedures should be applied context-specific and in compliance with national approaches to combat with HIV.<sup>19</sup>

Due to the criminal nature of sex work, a limited number of researches have developed on this subject and no special services are provided for FSW. To address this issue, the South African National AIDS Council, in 2013, launched the strategy of the National Strategic Plan for HIV Prevention, Care, and Treatment for Sex Workers, and it was updated in 2016 to provide more comprehensive coverage and access to anti-HIV treatments.<sup>22,23</sup>

In recent years, the HIV/AIDS new cases were most widely found among FSW in Africa.<sup>16,24–26</sup> Also, the same results were obtained in the meta-analysis study conducted by Baral et al,<sup>27</sup> who investigated the incidence of HIV/AIDS among FSWs in low-income countries. They found that the prevalence rate of the HIV/AIDS among FSWs in 50 low-income countries was equal to 11.8%, which was higher than the prevalence rate obtained in the present study. The discrepancy between these results may be explained by higher exposure to HIV/AIDS, as well as the poor educational and preventive measures implemented to combat HIV in low-income nations.

Previously, Zhang et al<sup>28</sup> investigated the prevalence of HIV/AIDS among FSWs across the six regions in China during 2000–2011 using meta-analysis. Their findings revealed that the prevalence of HIV/AIDS among FSWs has declined from 0.74% in 2000 to 0.40% with 95% confidence interval in 2011. Zhang et al<sup>28</sup> assumed that this declining trend may potentially be associated with interventional efforts and HIV prevention programs implemented in the country. According to the results of the present study and the study conducted by Zhang et al,<sup>28</sup> it is obvious that the HIV/AIDS prevalence among FSW of Asian countries is relatively low.

Moreover, a study conducted by Chow et al,<sup>29</sup> showed that comprehensive behavioral interventions were more effective, rather than health education only programs, to improve condom use and HIV testing uptake among FSW in China. According to their result, behavioral interventions improved condom use among FSW by 2.3–5.0times compared with the pre-intervention period. Also, they found that behavioral intervention has resulted in a 4.6-fold HIV testing uptake among FSW in the past 12 months. Such a comprehensive intervention program has also raised the awareness of FSW on the HIV transmission modes, as well preventive measures they should take to avoid probable HIV exposure. Our results indicate the high rate of intravenous drug use among FSW (0.07%) as an important risk factor for HIV transmission. Besides, infrequent use of condoms during their sexual intercourse with clients was also recognized as another important risk factor which makes them vulnerable to be infected with HIV.

#### Conclusion

The present study showed the high prevalence rate of HIV infection among FSWs. We assumed that FSW could act as a core group in HIV/AIDS transmission and propagation due to the high frequency as well as daily sexual relationships with different partners. Moreover, two important risk factors of infrequent condom use and prevalence of intravenous drug use among FSW highlights their role in HIV/AIDS transmission more than ever. Hence, comprehensive and global interventional programs need to be implemented to reduce the prevalence of HIV/AIDS among FSW and to prevent HIV propagation in societies.

One of the important limitations in this domain was the lack of access to some relevant studies, and some studies were not published in English. Unfortunately, it seems that the prevalence rate of HIV among FSW may be higher than that reported in the present study and in other studies, because the criminal nature of sex work in some countries as well as the Taboo make the results somehow unrealistic.

#### **Ethical approval**

Ethical approval was not required for this study; because this study is a meta-analysis.

#### **Acknowledgments**

The authors extend their gratitude to the Student Research Committee of Shahid Beheshti University of Medical Science for their kind support. No benefits in any form have been or will be received from a commercial party related directly or indirectly to the subject of this article.

#### Disclosure

The authors report no conflicts of interest in this work.

#### References

- 1. Adler MW. Development of the epidemic. *BMJ*. 2001;322 (7296):1226–1229.
- Granich R, Gupta S, Hersh B, et al. Trends in AIDS deaths, new infections and ART coverage in the top 30 countries with the highest AIDS mortality burden; 1990–2013. *PLoS One.* 2015;10(7): e0131353. doi:10.1371/journal.pone.0131353
- Jenness SM, Neaigus A, Hagan H, Murrill CS, Wendel T. Heterosexual HIV and sexual partnerships between injection drug users and noninjection drug users. *AIDS Patient Care STDS*. 2010;24(3):175–181. doi:10.1089/apc.2009.0227
- Poundstone KE, Strathdee SA, Celentano DD. The social epidemiology of human immunodeficiency virus/acquired immunodeficiency syndrome. *Epidemiol Rev.* 2004;26(1):22–35. doi:10.1093/epirev/mxh005
- 5. Buchbinder SP. HIV epidemiology and breakthroughs in prevention 30 years into the AIDS epidemic. *Top Antivir Med.* 2011;19(2):38.
- Wood E, Montaner JS, Chan K, et al. Socioeconomic status, access to triple therapy, and survival from HIV-disease since 1996. *Aids*. 2002;16(15):2065–2072.
- Farr AC, Wilson DP. An HIV epidemic is ready to emerge in the Philippines. J Int AIDS Soc. 2010;13(1):16. doi:10.1186/1758-2652-13-16
- Weniger B, Limpakarnjanarat K, Ungchusak K, et al. The Epidemiology of HIV-Infection and Aids in Thailand (AIDS, VOL 5, PG S 71, 1991). Rapid Science Publishers 2–6 Boundary Row, London, England SE1 8NH; 1993. p. 149.
- Bozicevic I, Voncina L, Zigrovic L, Munz M, Lazarus J. HIV epidemics among men who have sex with men in central and eastern Europe. Sex Transm Infect. 2009;85(5):336–342. doi:10.1136/ sti.2008.035436
- Delpech V, Yin Z, Abernethy J, et al. The impact in the UK of the Central and Eastern European HIV epidemics. *Epidemiol Infect*. 2009;137(9):1266–1271. doi:10.1017/S0950268809002155
- Reeves A, Steele S, Stuckler D, McKee M, Amato-Gauci A, Semenza JC. National sex work policy and HIV prevalence among sex workers: an ecological regression analysis of 27 European countries. *Lancet HIV.* 2017;4(3):e134–e40. doi:10.1016/S2352-3018(16) 30217-X
- Shannon K, Strathdee SA, Goldenberg SM, et al. Global epidemiology of HIV among female sex workers: influence of structural determinants. *Lancet.* 2015;385(9962):55–71. doi:10.1016/S0140-6736 (14)60931-4
- Maartens G, Celum C, Lewin SR. HIV infection: epidemiology, pathogenesis, treatment, and prevention. *Lancet*. 2014;384 (9939):258–271. doi:10.1016/S0140-6736(14)60164-1
- Levi J, Raymond A, Pozniak A, Vernazza P, Kohler P, Hill A. Can the UNAIDS 90- 90-90target be achieved? A systematic analysis of national HIV treatment cascades. *BMJ Global Health*. 2016;1(2): e000010. doi:10.1136/bmjgh-2015-000010
- Hariri S, McKenna MT. Epidemiology of human immunodeficiency virus in the United States. *Clin Microbiol Rev.* 2007;20(3):478–488. doi:10.1128/CMR.00006-07
- Vandepitte J, Bukenya J, Weiss HA, et al. HIV and other sexually transmitted infections in a cohort of women involved in high risk sexual behaviour in Kampala, Uganda. *Sex Transm Dis.* 2011;38 (4):316. doi:10.1097/OLQ.0b013e3182000e47
- Mahfoud Z, Afifi R, Ramia S, et al. HIV/AIDS among female sex workers, injecting drug users and men who have sex with men in Lebanon: results of the first biobehavioral surveys. *Aids*. 2010;24: S45–S54. doi:10.1097/01.aids.0000386733.02425.98
- Kang D, Tao X, Liao M, et al. An integrated individual, community, and structural intervention to reduce HIV/STI risks among female sex workers in China. *BMC Public Health*. 2013;13(1):717. doi:10.1186/ 1471-2458-13-717

- Mountain E, Pickles M, Mishra S, Vickerman P, Alary M, Boily MC. The HIV care cascade and antiretroviral therapy in female sex workers: implications for HIV prevention. *Expert Rev Anti Infect Ther.* 2014;12(10):1203–1219. doi:10.1586/14787210. 2014.948422
- 20. Group ISS. Initiation of antiretroviral therapy in early asymptomatic HIV infection. N Engl J Med. 2015;373(9):795–807. doi:10.1056/ NEJMoa1506816
- Cohen M, Chen Y, McCauley M, et al. Prevention of HIV-1 infection with early antiretroviral therapy. N Engl J Med. 2011. doi:10.1056/ NEJMoa1105243
- 22. South African National AIDS Council. *National Strategic Plan for HIV Prevention, Care and Treatment for Sex Workers*. South Africa: South African National AIDS Council Pretoria; 2013.
- South African National AIDS Council. *The South African National* Sex Worker HIV Plan, 2016–2019. South Africa: South African National AIDS Council Pretoria; 2016.
- 24. Vuylsteke B, Semdé G, Sika L, et al. HIV and STI prevalence among female sex workers in Cote d'Ivoire: why targeted prevention programs should be continued and strengthened. *PLoS One*. 2012;7(3): e32627. doi:10.1371/journal.pone.0032627
- Afzal O, Lieber M, Dottino P, Beddoe AM. Cervical cancer screening in rural South Africa among HIV-infected migrant farm workers and sex workers. *Gynecol Oncol Rep.* 2017;20:18–21. doi:10.1016/j. gore.2016.12.011
- 26. Forbi JC, Entonu PE, Mwangi LO, Agwale SM. Estimates of human immunodeficiency virus incidence among female sex workers in north central Nigeria: implications for HIV clinical trials. *Trans R Soc Trop Med Hyg.* 2011;105(11):655–660. doi:10.1016/j. trstmh.2011.08.001
- Baral S, Beyrer C, Muessig K, et al. Burden of HIV among female sex workers in low-income and middle-income countries: a systematic review and meta-analysis. *Lancet Infect Dis.* 2012;12(7):538–549. doi:10.1016/S1473-3099(12)70066-X
- 28. Zhang L, Chow EP, Su S, et al. A systematic review and metaanalysis of the prevalence, trends, and geographical distribution of HIV among Chinese female sex workers (2000–2011): implications for preventing sexually transmitted HIV. *Int J Infect Dis.* 2015;39:76– 86. doi:10.1016/j.ijid.2015.08.014
- 29. Chow EP, Tung K, Tucker JD, et al. Behavioral interventions improve condom use and HIV testing uptake among female sex workers in china: a systematic review and meta-analysis. *AIDS Patient Care STDS*. 2015;29(8):454–460. doi:10.1089/ apc.2015.0043
- Abdelrahim MS. HIV prevalence and risk behaviors of female sex workers in Khartoum, north Sudan. *Aids.* 2010;24:S55–S60. doi:10.1097/01.aids.0000386734.79553.9a
- 31. Todd CS, Nasir A, Stanekzai MR, et al. HIV, hepatitis B, and hepatitis C prevalence and associated risk behaviors among female sex workers in three Afghan cities. *Aids*. 2010;24(02):S69. doi:10.1097/01.aids.0000386736.25296.8d
- 32. Strathdee SA, Lozada R, Martinez G, et al. Social and structural factors associated with HIV infection among female sex workers who inject drugs in the Mexico-US border region. *PLoS One*. 2011;6(4):e19048. doi:10.1371/journal.pone.0019048
- Braunstein SL, Ingabire CM, Kestelyn E, et al. High human immunodeficiency virus incidence in a cohort of Rwandan female sex workers. *Sex Transm Dis.* 2011;38(5):385–394.
- 34. Xu J, Brown K, Ding G, et al. Factors associated with HIV testing history and HIV-test result follow-up among female sex workers in two cities in Yunnan, China. *Sex Transm Dis.* 2011;38(2):89. doi:10.1097/OLQ.0b013e3182000e47
- 35. Ramesh S, Ganju D, Mahapatra B, Mishra RM, Saggurti N. Relationship between mobility, violence and HIV/STI among female sex workers in Andhra Pradesh, India. *BMC Public Health*. 2012;12 (1):764. doi:10.1186/1471-2458-12-764

115

- 36. Goldenberg SM, Chettiar J, Annick S, et al. Early sex work initiation independently elevates odds of HIV infection and police arrest among adult sex workers in a Canadian setting. J Acquir Immune Defic Syndr. 2014;65(1):122. doi:10.1097/ QAI.0b013e3182a98ee6
- 37. Schwartz S, Papworth E, Thiam-Niangoin M, et al. An urgent need for integration of family planning services into HIV care: the high burden of unplanned pregnancy, termination of pregnancy, and limited contraception use among female sex workers in Côte d'Ivoire. J Acquir Immune Defic Syndr. 2015;68:S91–S8. doi:10.1097/ QAI.0000000000000448
- Deuba K, Anderson S, Ekström AM, et al. Micro-level social and structural factors act synergistically to increase HIV risk among Nepalese female sex workers. *Int J Infect Dis.* 2016;49:100–106. doi:10.1016/j.ijid.2016.06.007
- 39. Pando MA, Coloccini RS, Reynaga E, et al. Violence as a barrier for HIV prevention among female sex workers in Argentina. *PLoS One*. 2013;8(1):e54147. doi:10.1371/journal.pone.0054147
- 40. Qyra S, Basho M, Bani R, et al. Behavioral risk factors and prevalence of HIV and other STIs among female sex workers in Tirana, Albania. *New Microbiol.* 2011;34(1):105–108.
- 41. Argento E, Strathdee SA, Goldenberg S, Braschel M, Montaner J, Shannon K. Violence, trauma and living with HIV: longitudinal predictors of initiating crystal methamphetamine injection among sex workers. *Drug Alcohol Depend*. 2017;175:198–204. doi:10.1016/j.drugalcdep.2017.02.014
- 42. Corneli A, Lemons A, Otieno-Masaba R, et al. Contraceptive service delivery in Kenya: a qualitative study to identify barriers and preferences among female sex workers and health care providers. *Contraception*. 2016;94(1):34–39. doi:10.1016/j.contraception.2016.03.004
- 43. Decker MR, Wirtz AL, Baral SD, et al. Injection drug use, sexual risk, violence and STI/HIV among Moscow female sex workers. *Sex Transm Infect*. 2012;88(4):278–283. doi:10.1136/sextrans-2011-050171
- 44. Decker MR, Lyons C, Billong SC, et al. Gender-based violence against female sex workers in Cameroon: prevalence and associations with sexual HIV risk and access to health services and justice. *Sex Transm Infect.* 2016;92(8):599–604. doi:10.1136/sextrans-2015-052463
- 45. Fan YG, Liu JJ, Zhang YJ, Dai SY, Li MQ, Ye DQ. HIV, other sexually transmitted infections, and risk behaviors among female sex workers in Liuzhou, China. *Inter J Gynecology Obstetrics*. 2015;128 (1):18–22. doi:10.1016/j.ijgo.2014.07.024
- 46. Couture MC, Sansothy N, Sapphon V, et al. Young women engaged in sex work in Phnom Penh, Cambodia, have high incidence of HIV and sexually transmitted infections, and amphetamine-type stimulant use: new challenges to HIV prevention and risk. *Sex Transm Dis.* 2011;38(1):33. doi:10.1097/OLQ.0b013e3182000e47
- 47. Le LVN, Nguyen TA, Tran HV, et al. Correlates of HIV infection among female sex workers in Vietnam: injection drug use remains a key risk factor. *Drug Alcohol Depend*. 2015;150:46–53. doi:10.1016/ j.drugalcdep.2015.02.006
- 48. Dias S, Gama A, Fuertes R, Mendão L, Barros H. Risk-taking behaviours and HIV infection among sex workers in Portugal: results from a cross-sectional survey. *Sex Transm Infect.* 2015;91(5):346– 352. doi:10.1136/sextrans-2014-051697

- Magnani R, Riono P, Saputro E, et al. Sexual risk behaviours, HIV and other sexually transmitted infections among female sex workers in Indonesia. Sex Transm Infect. 2010;86(5):393–399. doi:10.1136/ sti.2009.038059
- Medhi GK, Mahanta J, Paranjape RS, Adhikary R, Laskar N, Ngully P. Factors associated with HIV among female sex workers in a high HIV prevalent state of India. *AIDS Care*. 2012;24(3):369–376. doi:10.1080/09540121.2011.608787
- 51. Wirtz AL, Peryshkina A, Mogilniy V, Beyrer C, Decker MR. Current and recent drug use intensifies sexual and structural HIV risk outcomes among female sex workers in the Russian federation. *Int J Drug Policy*. 2015;26(8):755–763. doi:10.1016/j. drugpo.2015.04.017
- 52. Silitonga N, Davies SC, Kaldor J, Wignall S, Okoseray M. Prevalence over time and risk factors for sexually transmissible infections among newly-arrived female sex workers in Timika, Indonesia. Sex Health. 2011;8(1):61–64. doi:10.1071/SH10038
- 53. Wang H, Brown KS, Wang G, et al. Knowledge of hiv seropositivity is a predictor for initiation of illicit drug use: incidence of drug use initiation among female sex workers in a high HIV-prevalence area of China. Drug Alcohol Depend. 2011;117(2–3):226–232. doi:10.1016/j. drugalcdep.2011.02.006
- 54. Wayal S, Cowan F, Warner P, Copas A, Mabey D, Shahmanesh M. Contraceptive practices, sexual and reproductive health needs of HIV-positive and negative female sex workers in Goa, India. Sex Transm Infect. 2011;87(1):58–64. doi:10.1136/sti.2010.043158
- 55. Platt L, Grenfell P, Bonell C, et al. Risk of sexually transmitted infections and violence among indoor-working female sex workers in London: the effect of migration from Eastern Europe. Sex Transm Infect. 2011;87(5):377–384. doi:10.1136/ sti.2011.049544
- 56. Chen XS, Liang GJ, Wang QQ, et al. HIV prevalence varies between female sex workers from different types of venues in southern China. *Sex Transm Dis.* 2012;39(11):868–870. doi:10.1097/OLQ.0b013e3 18264c3ba
- 57. Zhu J, Yuan R, Hu D, Zhu Z, Wang N, Wang B. HIV prevalence and correlated factors of female sex workers and male clients in a border region of Yunnan Province, China. *Int J STD AIDS*. 2018;29(5):424– 434. doi:10.1177/0956462417730258
- 58. Lu S, Cui Y, Guo W, Li D, Sun J. Epidemiological survey of prevalence of HIV infection, syphilis and hepatitis C in female sex workers and other 6 risk populations in tibet autonomous region. *Zhonghua liu xing bing xue za zhi*. 2017;38(7):921–925. doi:10.3760/cma.j.issn.0254-6450.2017.07.015
- 59. Okafor UO, Crutzen R, Ifeanyi O, Adebajo S, Borne H. HIV prevalence and high-risk behaviour of young brothel and non-brothel based female sex workers in Nigeria. *BMC Res Notes*. 2017;10 (1):380. doi:10.1186/s13104-017-2712-8
- 60. Kakchapati S, Paudel T, Maharjan M, Lim A. Systematic differences in HIV, syphilis and risk behaviors among street based and establishment based female sex workers in Kathmandu valley of Nepal. Nepal J Epidemiol. 2016;6(4):620. doi:10.3126/nje. v6i4.17256

#### HIV/AIDS - Research and Palliative Care

#### **Dove**press

Publish your work in this journal

HIV/AIDS - Research and Palliative Care is an international, peerreviewed open-access journal focusing on advances in research in HIV, its clinical progression and management options including antiviral treatment, palliative care and public healthcare policies to control viral spread. The manuscript management system is completely online and includes a very quick and fair peer-review system, which is all easy to use. Visit http://www.dovepress.com/testimonials.php to read real quotes from published authors.

Submit your manuscript here: https://www.dovepress.com/hivaids—research-and-palliative-care-journal