

International Journal of Epidemiology, 2016, 2089–2099 doi: 10.1093/ije/dyw242

Advance Access Publication Date: 6 November 2016 Original article



Interventions

Improving household air, drinking water and hygiene in rural Peru: a community-randomized-controlled trial of an integrated environmental home-based intervention package to improve child health

SM Hartinger^{1,2}, CF Lanata², J Hattendorf^{1,3}, H Verastegui², Al Gil², J Wolf^{1,3} and D Mäusezahl^{1,3,*}

¹Swiss Tropical and Public Health Institute, Basel, Switzerland, ²Instituto de Investigación Nutricional, Lima, Peru, ³University of Basel, Basel, Switzerland and

*Corresponding author. Department of Public Health and Epidemiology, Swiss Tropical and Public Health Institute, PO Box, CH-4002 Basel, Switzerland. E-mail: Daniel.Maeusezahl@unibas.ch

Accepted 3 August 2016

Abstract

Background: Diarrhoea and acute lower respiratory infections are leading causes of childhood morbidity and mortality, which can be prevented by simple low-cost interventions. Integrated strategies can provide additional benefits by addressing multiple health burdens simultaneously.

Methods: We conducted a community-randomized-controlled trial in 51 rural communities in Peru to evaluate whether an environmental home-based intervention package. consisting of improved solid-fuel stoves, kitchen sinks, solar disinfection of drinking water and hygiene promotion, reduces lower respiratory infections, diarrhoeal disease and improves growth in children younger than 36 months. The attention control group received an early child stimulation programme.

Results: We recorded 24 647 child-days of observation from 250 households in the intervention and 253 in the attention control group during 12-month follow-up. Mean diarrhoea incidence was 2.8 episodes per child-year in the intervention compared with 3.1 episodes in the control arm. This corresponds to a relative rate of 0.78 [95% confidence interval (CI): 0.58-1.05] for diarrhoea incidence and an odds ratio of 0.71 (95% CI: 0.47-1.06) for diarrhoea prevalence. No effects on acute lower respiratory infections or children's growth rates were observed.

Conclusions: Combined home-based environmental interventions slightly reduced childhood diarrhoea, but the confidence interval included unity. Effects on growth and respiratory outcomes were not observed, despite high user compliance of the interventions. The absent effect on respiratory health might be due to insufficient household air quality improvements of the improved stoves and additional time needed to achieve attitudinal and behaviour change when providing composite interventions.

Key words: Community-randomised trial, integrated interventions, household air pollution, household water treatment, improved cook stove, kitchen hygiene, hand-washing

Key Messages

- Combined kitchen-environmental interventions, including an improved solid-fuel stove, a kitchen sink, solar treatment of drinking water and hygiene promotion, are successfully implemented at the household level. Convenience gains from improved cooking stoves and kitchen sinks are highly valued by the beneficiaries.
- Integrated home-based interventions might have reduced childhood diarrhoea, but failed to impact respiratory infections and child growth.
- Reasons for the lack of an effect on respiratory health might be due to insufficient reduction of household air pollution of the improved stoves and duration of follow-up.

Introduction

Diarrhoea and acute lower respiratory infections (ALRI) remain leading causes of childhood morbidity and mortality. Unsafe drinking water, poor sanitation, lack of personal hygiene and poor household air quality are considered amongst the most important risk factors for those diseases. ^{2,3}

Interventions to improve drinking water, sanitation and hygiene have been shown consistently to reduce diarrhoeal disease. 4–7 Similarly, the odds for acute respiratory infections (ARI) were 3.5 times and for pneumonia 78% higher in children exposed to biomass fuels compared with nonexposed children. 8,9 A randomized–controlled trial providing improved solid-fuel stoves to rural households in Guatemala found a rate ratio of 0.84 [95% confidence interval (CI): 0.63, 1.13] for physician-diagnosed childhood pneumonia comparing households in the intervention to those in the control group which reduced to 0.67 (95% CI: 0.45, 0.98) after multiple imputation and limited to severe pneumonia. 10

Combining potentially synergistic interventions has been advocated before in the drinking-water and sanitation sector. ^{11,12} In the presented trial, we combine interventions to tackle various household-related risks simultaneously. The interventions for this study were developed using a participatory approach during a six-month pilot phase. ^{13,14} We identified and convened main stakeholders and beneficiaries to develop an intervention package that generates healthy household environments, addresses local beliefs and cultural views, and has potentially synergistic effects on household health and livelihoods. Additionally, the

attention control group received an early child stimulation intervention to reduce bias from the open, i.e. non-blinded, trial design, which was judged to be especially important in home-based interventions.^{4,15}

The main objective was to reduce respiratory infections and diarrhoea and to improve child growth in children less than 36 months, through an integrated environmental home-based intervention package (IHIP), comprising improved solid-fuel stoves, kitchen sinks, solar disinfection of drinking water and hygiene promotion.

Methods

Ethics

The study was approved by the ethical review board of the Nutritional Research Institute (Instituto de Investigación Nutricional, IIN), the cantonal ethical review board of Basel, Switzerland, Switzerland (Ethikkommission beider Basel, EKBB), the Cajamarca Regional Health Authority and the Peruvian National Institute of Health (Instituto Nacional de Salud, INS: 2-05-70-08-012). It was registered at a national (INS) and an international trial registry (ISRCTN: 'ISRCTN28191222'). Community leaders and local authorities signed an agreement with the IIN and Swiss Tropical and Public Health Institute (Swiss TPH) after screening for eligibility and before randomization. The principal caregiver of each study child gave written informed consent before study implementation. Sick study children were evaluated by the study physician or referred for treatment.

Site and population

The study was conducted from September 2008 to January 2010 in the San Marcos province, located 60 kilometres south-east of Cajamarca city, in northern Peru. We chose this area because of its well-separated and accessible communities and because, to our knowledge, no major health promotion programmes were currently implemented. The province is located between 2200 and 3900 metres above sea level. Most of the population are small-scale farmers. At the time of the study, most people were using an unventilated traditional stove or open fire for cooking and heating within their homes. About 80% of the population had a piped-water system with a faucet available in the household's yard.

Study design

We implemented a community-randomized-controlled field trial to evaluate the IHIP interventions on reducing acute diarrhoeal illness and ARI, and improving child growth over a 12-month surveillance period. Our primary sampling units were the communities. Sample size was calculated for cluster-randomized trials using the approach of Hayes and Bennett.¹⁴ The trial was powered to detect an incidence rate (IR) reduction of 22% with 80% power at a 5% level of significance, assuming five episodes of ARI and five episodes of diarrhoea per child-year of observation and a coefficient of variation of k = 0.2. Fiftysix communities were identified by a house-to-house screening. We included only 51 communities, as five communities were very small, with fewer than four children. Three of the five communities were joined to adjacent communities and the other two were excluded because of remoteness. Within the included communities, one child aged 6-35 months was randomly selected from each eligible household willing to participate. Eligibility criteria included use of solid fuels, no public sewage connection and no intention to move during the study period. Randomization was performed at the village level. The 51 communities were randomized using covariatebased constrained randomization—a procedure that can balance individual- and group-level covariates in the experimental units, here the communities, in a group-randomized study. 14,15 Randomization, enrolment and baseline data collection took place between September 2008 and January 2009 (Figure 1). Blinding of the interventions was not possible. To counteract potential unbalance of dropouts between study arms and non-blinding bias, an early child stimulation intervention, which seemed unlikely to have an impact on child diarrhoea and respiratory infections, was

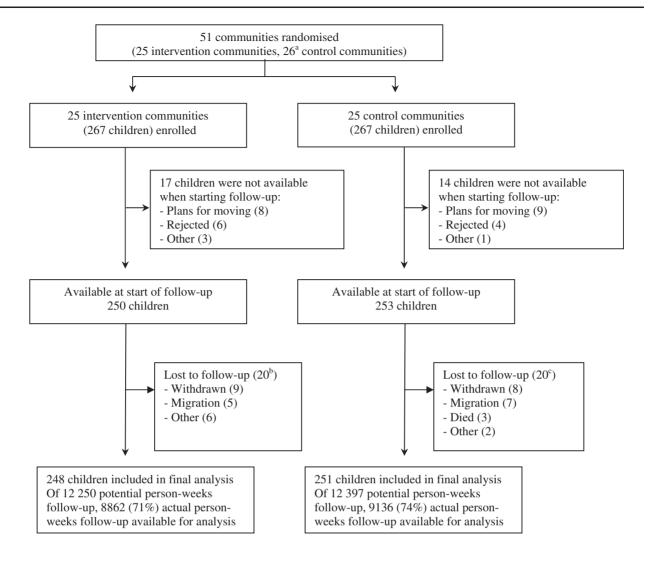
implemented as attention control. More details on study design can be found elsewhere. 16

Development of interventions

The components of the IHIP interventions were developed with a participatory approach during a six-month pilot phase in neighbouring communities not enrolled in the trial. 15,16 We identified and convened main stakeholders and beneficiaries to develop an intervention package that generates healthy household environments, addresses local beliefs and cultural views, and has potentially synergistic effects on household health and livelihoods. We investigated efficacy and acceptability of the interventions, i.e. providing the stoves, kitchen sinks and plastic bottles for solar water treatment, and hygiene education. With the community members' involvement, an improved solid-fuel stove called the 'OPTIMA-improved stove' and a kitchen sink providing piped water within the household's kitchen were developed. 17 The stoves were built with local materials to enable self-maintenance and repair. Nine months after installation, all stoves were revisited and repaired as needed by the original stove builders. Mothers/caretakers were also trained in solar drinking-water disinfection (SODIS) according to standard procedures. 18 Mothers were instructed to wash their own and children's hands with soap or detergent after defecation, after changing diapers, before food preparation and before eating. Additionally, mothers were instructed to separate animals and their excreta from the kitchen environment. The IHIP highlights include:

- components: an improved ventilated solid-fuel stove, a kitchen sink with in-kitchen water connection, a pointof-use water-quality intervention applying solar disinfection to drinking water and a hygiene intervention focusing on hand-washing with soap and kitchen hygiene;
- aims: to reduce childhood respiratory infections and diarrhoea via reduced household air pollution, increased quality and quantity of drinking water and water used for hygiene purposes, and improved personal and kitchen hygiene;
- development: community engagement in the design and development of the interventions (namely involvement of local and regional stakeholders to assure development-, health- and education-sector engagement in the design and post-intervention scale-up phases).

More information on stove performance, the microbiological efficacy of SODIS and the qualitative assessment of perceptions are described elsewhere. The intervention in the control communities was based on the National WawaWasi early child development (ECD)



^a One community (12 children) declined to participate during enrolment

Figure 1. Flow of participants.

programme, which provided psychomotor and cognitive stimulation in children under four years of age at day-care centres. Together with WawaWasi experts, we adapted the intervention to be applied at the household level and trained field staff. Mothers were trained in the use of the ECD toys and materials and instructed to play with their children for at least 30 minutes every day.

Training of field staff

Four teams, which received extensive specific training, were responsible for data collection. The field research team collected morbidity data and was trained in interviewing techniques, data recording, identification of signs and symptoms of child diarrhoea, and ALRI severity symptoms, as well as measuring respiratory rates. Additionally, the team collected

spot-check observations using a checklist on household hygiene and environmental health conditions (e.g. presence of SODIS bottles on the roof or kitchen). The health promoters locally hired elementary school teachers, implemented and promoted the interventions and collected monthly compliance data. The anthropometric team was trained in measuring child weight and height in a standardized way. The environmental team collected environmental samples to test for faecal contamination of mothers' hands, drinking water and kitchen cloths.

Implementation

The IHIP interventions (improved solid-fuel stoves and kitchen sinks) were installed between October 2008 and January 2009. Households without connection to piped

^b Two children without any follow-up data excluded from final analysis

^c Two children without any follow-up data excluded from final analysis

water were connected during sink installation. SODIS and personal, child and kitchen hygiene were reinforced monthly during 12-month follow-up. Each child in the control group received six sets of toys approximately every two months, depending on the child's progress and age. ^{16,17} The promotion of the interventions was done with the same intensity in both groups.

Data collection

Follow-up took place from February 2009 to January 2010. Field workers visited each household weekly and collected morbidity data from the mother/caretaker on daily signs and symptoms of child diarrhoea and respiratory illness. If diarrhoea was observed, additional information on severity was collected (sunken eyes, dry mouth, tongue and mucous membranes and thirstiness). If a child had cough or fever on the day of the household visit or the previous day, we looked for danger signs²² to assess the severity of the respiratory illness by recording noisy and/or fast breathing, rhonchus/wheezing, lower chest in-draw, malaise and lack of appetite. If any of the severity signs were present, the child was examined and treated by our study physician on the same day or referred to local healthcare services. Specific questions determined the child's health at the moment of the weekly home visit, including seeking outpatient care, hospitalization and type of medical treatment.

Height and weight were collected every two months. In deviation to the original protocol, height and weight measurements were done only once per visit instead of repeating the measurements three times. Environmental samples from the mother's hands, kitchen cloths and drinking water were collected at baseline, mid-term and end of the surveillance period.²³ However, we did not collect data on breastfeeding or child-feeding practices as potential confounders of diarrhoea and anthropometric outcomes.

Outcome measurements

Diarrhoea was defined as three or more liquid or semiliquid stools in a 24-hour period or one stool with blood and/or mucus.²⁴ An episode was defined to begin on the first day of diarrhoea and ended the last day of diarrhoea, followed with at least two consecutive non-diarrhoeal days.

ARI was defined as a child presenting cough and/or difficulty breathing. ALRI was defined as a child presenting cough or difficulty breathing, with a raised respiratory rate (>50 per min in children aged 6–11 months and >40 per min in children aged \geq 12 months) on two consecutive measurements. ^{22,25} An episode was defined to begin on the

first day of cough or difficulty breathing and ended with the last day of the same combination, followed by at least seven days without those symptoms.²⁵

Stunting, wasting and underweight as defined by the World Health Organization (WHO) were used to evaluate child nutritional status.²⁶

Statistical analysis

We applied an intention-to-treat analysis comparing incidence rate of diarrhoea and respiratory infection per childyear in intervention vs control communities. Longitudinal prevalence (LP) was calculated as the number of illness days per days under observation. All children with at least one day of follow-up were included in the analysis. Generalized estimating equation (GEE) models were fitted to adjust for correlation within villages.²⁷ The unadjusted model included only the design factors and the intervention effect. Further models adjusted for child's age and sex. No imputation of missing data has been performed.

The statistical models included the log link function for negative binomial (relative rate RR) and logit for binomial distributed data (odds ratio OR). The logarithm of days under observation was included as offset variable in the count models. The statistical analyses were performed using SAS software v9.3 (PROC GENMOD, SAS Institute Inc.). Data management, cleaning and descriptive analysis were done using R V3.0.0 (R development core team). The coefficient of variation (k) and the 95% credible interval were estimated via Bayesian generalized random effects models using WinBUGS 1.4.

Results

Of the 51 communities, 25 communities (267 households) were randomized to the intervention and 26 (267 households) to the control arm (Figure 1). One community in the control group declined to participate. Further details on participant flow before start of follow-up are described elsewhere. The final analysis included 248 children from intervention and 251 children from control communities. Information on morbidity was collected for about 18 000 person-weeks, representing 71% and 74% of the total possible observation time in intervention and control arms.

Baseline characteristics were balanced between study arms with the exception of access to piped water (Table 1). Both study groups were 'poor' according to national standards (Table 1).²⁸ Despite the high coverage of piped-water supply (80%), about 65% of drinking-water samples were contaminated with *Escherichia coli* and 10% of these were faecally contaminated with diarrhoeagenic *E. coli*.²³

Table 1. Demographics and socio-economic characteristics of 503 households in rural Peru

Characteristics	Inte	rvention arm	Control arm		
	Number	Mean (SD) or %	Number	Mean (SD) or %	
Demography					
Number of household members	226	5.0 (1.6)	234	4.6 (1.5)	
Age in years of enrolled children	250	2.1 (0.7)	253	2.1 (0.7)	
Female children	250	50%	253	50%	
National poverty indicators ^a					
1 unsatisfied basic need	224	17%	231	23%	
2 unsatisfied basic need	224	25%	231	28%	
3 unsatisfied basic need	224	40%	231	35%	
4 unsatisfied basic need	224	14%	231	10%	
Household characteristics					
Household with latrines	245	80%	239	84%	
Piped-water supply	245	74%	239	82%	
Microbiological indicators ^b					
Drinking water	88	68%	94	64%	
Kitchen wipes	56	34%	35	25%	
Mother's hands	95	27%	109	22%	
Anthropometrics					
Height-for-age Z-scores [median (IQR)]	196	-2.2(-2.7, -1.4)	194	-2.0 (-2.5, -1.4)	
Weight-for-age Z-scores [median (IQR)]	201	-0.8 (-1.2, -0.2)	202	-0.7 (-1.2, -0.1)	

^aThe National Poverty Indicators comprise five basic parameters: (i) inappropriate infrastructure; (ii) crowding; (iii) lack of access to basic sanitation; (iv) having at least one child of school age not attending school; and (v) family head with at least three dependents with incomplete primary-level education. A household is considered 'poor' if they have one unsatisfied basic need.²⁷

Further socio-demographic, household and environmental baseline context is also described elsewhere. 16

Diarrhoea morbidity

Children in the intervention arm reported a total of 301 diarrhoea episodes, which corresponds to a mean of 1.8 episodes per child-year. In the control arm, 375 episodes and a mean of 2.2 episodes per child-year occurred. The mean episode length of 2.8 days was shorter in the intervention arm compared with 3.1 days in the control arm (Table 2). The statistical analysis estimated that children in the intervention communities had 22% fewer diarrhoea episodes per year compared with children in control communities [RR: 0.78, 95% CI: 0.58–1.05, p = 0.10]. A similar result was found for the LP of diarrhoea, with an OR of 0.71 (95% CI: 0.47–1.06, p = 0.09) (Table 3). The clustering coefficient k was 0.39 (95% confidence interval: 0.25-0.57). The prevalence of child diarrhoea indicated no evident temporal effect throughout the follow-up period (Figure 2). To confirm that findings were not sensitive to the choice of covariates, we reanalysed including piped water and/or latrine ownership in the model. None of the models yielded major changes in the point estimates or confidence intervals.

Respiratory infections

The total number of ARI episodes was 831 in the intervention group and 877 in the control group (Table 2). Out of these, we achieved 68% and 63% of respiratory rate measurements in the intervention and control groups, respectively, corresponding to 554 and 563 ARI episodes with respiratory rate assessment. In about 50% of ARI episodes, the child had already received medical treatment before respiratory rate assessment. The total numbers of ALRI episodes were 25 in the intervention and 10 in the control group (Table 2). The RR for ARI episodes was 0.95 (0.39, 1.65; *p*-value 0.53) and 2.45 (95% CI: 0.82 to 7.39; *p*-value 0.11) for ALRI. The ORs associated with cough or difficulty breathing prevalence, and cough or difficulty breathing and fever prevalence were close to 1 (Table 3). Prevalences over time are illustrated in Figure 3.

Anthropometric measurements

At baseline, children of both study arms had similar frequencies of stunting (median of -2.2 and -2.0 z-scores below average WHO growth standards in intervention and control arm) and underweight (median -0.8 and -0.7). At the end of follow-up, no difference was observed between intervention and control children for height-for-age (-2.1 and -1.9 z-score, respectively) or weight-for-age (-0.6 and -0.7, respectively).

^bE. *coli*-positive samples.

Table 2. Descriptive statistics of main diarrhoeal and respiratory health outcomes and anthropometric measurements

Health conditions	Class or parameter	Intervention ($N = 248$)	Control (N = 251) 276 (235–297)	
Days under observation	Median (IQR)	265 (225–293)		
Days under observation	Total	62 031	63 952	
Diarrhoeal illness				
Number of episodes	Median (IQR)	1 (0-2)	1 (0-2)	
Days with diarrhoea	Median (IQR)	2 (0-4)	2 (0-6)	
Total number of days with diarrhoea	Total	827	1125	
Total number of episodes	Total	301	375	
Total number of persistent episodes (>14 days' duration)	Total	0	4	
Mean length of episode (days)		2.8	3.1	
Diarrhoea incidence (number of episodes/child-year)	Mean	1.8	2.2	
Diarrhoea prevalence (number of diarrhoeal days/child-year)	Mean	4.9	6.6	
Number of diarrhoeal episodes with blood	Total	17	24	
Number of diarrhoeal episodes with vomiting	Total	51	54	
Respiratory infections				
Days with cough or difficulties breathing	Median (IQR)	17 (8–25)	14 (8-26)	
Total number of days with cough or difficulties breathing	Total	4534	4635	
Total number of days with cough or difficulties breathing and fever	Total	951	1034	
Total number of ARI episodes	Total	831	877	
Percentage of ARI episodes seen with respiratory rate measurements	%	68% (554)	63% (563)	
Total number of ALRI episodes	Total	25/554 ^a	10/563 ^b	
Number of children with at least one ALRI episode	Total	17	10	
Anthropometrics				
Height-for-age Z-scores [median (IQR)]	Median (IQR)	-2.1 (-2.7/-1.3)	-1.9 (-2.5/-1.4)	
Weight-for-age Z-scores [median (IQR)]	Median (IQR)	-0.6 (-1.1/-0.2)	-0.7 (-1.2/-0.2)	

ARI, acute respiratory infections; ALRI, acute lower respiratory infections.

Table 3. Effect of the intervention on diarrhoea and acute respiratory infections

Outcome	Crude model ^a			Age sex model ^b		
(n = 499)	RR/OR	95% CI	p-value	RR/OR	95% CI	p-value
Number of diarrhoea episodes ^c (RR)	0.78	0.58, 1.05	0.10	0.79	0.60, 1.03	0.09
Diarrhoea prevalence (OR)	0.71	0.47, 1.06	0.09	0.72	0.49, 1.05	0.09
Episodes with blood (OR)	0.80	0.39, 1.65	0.55	0.80	0.39, 1.65	0.54
Number of ARI episodes (RR)	0.95	0.82, 1.10	0.53	0.95	0.82, 1.10	0.51
Number of ALRI episodes (RR)	2.45	0.82, 7.39	0.11	2.47	0.84, 7.29	0.10
Cough or difficulty breathing prevalence (OR)	0.97	0.79, 1.19	0.80	0.97	0.79, 1.19	0.79
Cough or difficulty breathing and fever prevalence (OR)	0.89	0.71, 1.12	0.33	0.89	0.71, 1.12	0.33

Number of episodes: number of episodes per child-year; prevalence: number of days ill per days under observation; ARI, acute respiratory infections; ALRI, acute lower respiratory infections.

Microbiological samples

A total of 1994 samples of drinking water, kitchen cloths and mothers' hands were collected throughout the study. We observed an *E. coli* geometric mean of CFU/100 ml of 9 (CI 95% 3.6–22.4) for drinking-

water samples at baseline, 6.1 (CI 95% 0.7–48.2) at mid-study and 2.9 (CI 95% 1.9–4.5) at end-of-study evaluations in the intervention households. A similar decline in the *E. coli* geometric mean was observed for control households.

^aIn 255/554 episodes, the mother started medical treatment before the field worker assessed the respiratory rate.

^bIn 218/563 episodes, the mother started medical treatment before the field worker assessed the respiratory rate.

^aAdjusted for design factor (intra-village correlation).

^bAdjusted for child's age and sex and design factor (intra-village correlation).

 $^{^{}c}$ Clustering coefficient k = 0.39.

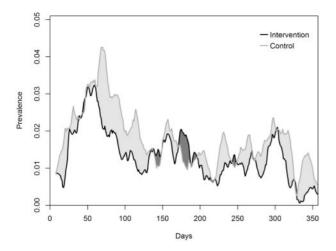


Figure 2. Diarrhoea prevalence over time. Presented are unweighted moving averages using a bandwidth of two weeks.

Compliance

Indicators and methods of measuring compliance in this trial are detailed in the Supplementary data, available at *IJE* online. Field workers that carried out weekly spotcheck observations of compliance observed an initial prevalence of SODIS use of 60% with a steady decline throughout follow-up. At study end, SODIS was only practised by 10% of the IHIP intervention group. Self-reported use by mothers was around 90%, with a slight decrease at study end. Compliance of the improved-stove and kitchensink use is based on monthly maternal reporting. Ninety per cent of all mothers reported using the improved stove daily and two-thirds reported using the kitchen sink for washing utensils and children's hands daily. Lack of continuous water flow (based on seasonal water availability) and interrupted water supply were two limitations for use.

Discussion

Our community-randomized–controlled trial in 51 rural Peruvian communities consisting of improved solid-fuel stoves, kitchen sinks, hygiene promotion and SODIS treatment might have reduced child diarrhoea episodes by 22% (RR 0.78, 95% CI: 0.49–1.05) and diarrhoea prevalence by 29% (OR 0.71, 95%, CI: 0.47, 1.06). Although the confidence intervals included unity, the observed effect is consistent with lower numbers of persistent diarrhoea, bloody stool episodes, shorter duration of illness (Table 2) and episodes requiring treatment in the intervention arm (data not shown). Objective environmental indicators such as faecal contamination of drinking water also corroborate the observed diarrhoea reduction. No effects on children's ARI, ALRI and growth were found.

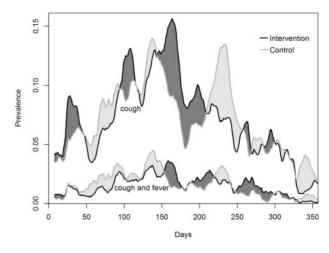


Figure 3. Cough or difficulty breathing prevalence and cough or difficulty breathing and fever prevalence over time. Presented are unweighted moving averages using a bandwidth of two weeks.

We combined different interventions that individually impact childhood diarrhoea: piped water delivered to the household's kitchen, household drinking-water treatment and hygiene education. A recent systematic review of drinking-water and sanitation improvements found diarrhoea risk reductions when basic piped water to the household or premise was introduced on a formerly improved community water source. Supplying reliable drinking water directly to the household's kitchen increases water availability and is thereby a prerequisite for hygienic practices. Water availability and distance to the water source were shown to be associated with reduced diarrhoea risk. One of the water source were shown to be associated with reduced diarrhoea risk.

The mentioned review found additional diarrhoea reductions for SODIS treatment on top of piped water to the household but there was no effect of this intervention on any baseline water source when results were adjusted for non-blinding.⁴ Different blinded household-level drinkingwater quality studies showed no effect on diarrhoeal disease reduction.^{33–35}

Also, the effect of hygiene promotion was thought to be susceptible to bias from unblinded designs. Non-blinding in intervention studies with subjective outcomes, like caregiver's report of diarrhoea, was associated with significant overestimation of the intervention effect. To counteract this bias, we implemented a different intervention in the control group. The baseline water source might further explain the different findings of previously published SODIS intervention studies that showed larger impacts of SODIS on diarrhoeal disease—they were all conducted on unimproved or improved community water sources Today whereas, in our intervention, 80% of study participants already received piped water within their premises or yards. Additionally, at the end of follow-up, only 10% of study

households were using SODIS. Low compliance in SODIS interventions has been described before despite extensive promotion campaigns. 45 Our interventions did not lead to the provision of high-quality drinking water that has been associated with larger diarrhoea reductions.⁴ Additionally, having focused even more on babies, hand-washing at key times and the creation of clean playing and feeding environments could have led to increased diarrhoea reduction.⁴⁶ Furthermore, the ECD intervention that we implemented in the attention control group is likely to have positively influenced playing and feeding environments and might therefore have attenuated the intervention effect. We nevertheless judged a control intervention to be highly important to prevent increased drop-out in the control group and reporting bias from the non-blinded design. Additionally, the area had received hand-washing promotion through local health centres before; therefore, there was a general understanding of appropriate hand-washing practices in both the intervention and the control groups. Finally, our study was sufficiently powered to detect a 22% reduction in diarrhoea episodes assuming five episodes per person-year of observation. However, we observed a mean of two diarrhoea episodes.

We did not observe a reduction in ARI and ALRI episodes. Potential reasons are: (i) insufficient power to detect reduction in ARI and especially ALRI, of which only a few cases were observed; (ii) the improved stove substantially lowered air pollution, ^{18,19,47} but not to levels recommended by the WHO (indoor air quality guidelines were not available at the time of the study) ⁴⁸; (c) limitations of timely respiratory rate assessment, as we examined children only once per week; and (d) limitations to clinically diagnose ALRI.

The RESPIRE study, the first randomized-controlled trial on improved solid-fuel stoves, suggested a mean CO exposure reduction of 50% to achieve impact on physician-diagnosed pneumonia. 10 In our study, we found only small reductions of CO and PM2.5 pollutants that were more pronounced in better-maintained stoves. We measured exposure data only once and seven months after stove implementation. 18,19,47 The best-functioning stoves achieved a 45% and 27% mean reduction of PM2.5 and CO, respectively, in mothers' personal exposure. 19 It is possible that, after the introduction of the stoves, study participants spent more time in the then less-smoky kitchens, which led to increased total exposure to air pollutants. Project-initiated repairs were carried out nine months after the stoves had been installed. At this point, 35% of our stoves needed minor repairs, e.g. re-plastering, and 1% needed major repairs, e.g. a broken chimney valve. Two years after the end of the study, an evaluation showed that around 85% of the Optima-improved cooking stoves

were still in use (defined as at least five times a week, twice a day).

A further limitation was the monitoring frequency for ARI and ALRI. Respiratory rate measurements were only available for about two-thirds of all reported ARI episodes. In addition, in 40% of the remaining ARI episodes, the child had already attended a health centre and/or received treatment at the time of the household visit. Therefore, the true ALRI incidence is likely higher, but this should be balanced between intervention and control communities. Hence, the observed 25 and 10 ALRI episodes in the intervention and control arm should be interpreted with caution considering also that, of the 25 observed episodes in the intervention arm, almost one-third were recorded in a single very sick child. Additionally, a more objective way of defining ALRI, e.g. through chest x-rays, could have produced more correct estimates²⁴ but would have added substantially to costs and training requirements, which was not feasible for this study.

We could not blind the application of our interventions. Open trial designs can, however, benefit from and harness the community dynamics generating interest and motivation for a demand-driven replication. Furthermore, we believe that the selection of a highly valued intervention in the control arm (early child stimulation) reduced non-blinding/reporting bias and drop-out rates. Additionally, we used standardized data-collection tools and independent morbidity data-collection teams to minimize social desirability bias.

In conclusion, our intervention is one of the first studies to focus on addressing several household burdens simultaneously. Improved drinking-water quality and quantity, personal and kitchen hygiene and indoor air quality provide a healthy household environment that can translate into many aspects of life, including better health and poverty reduction. Even though we found no strong evidence for health impacts, the IHIP could be successfully delivered and was highly accepted.

Funding

This work was supported by the UBS Optimus Foundation, Freiwillige Akademische Gesellschaft, Basel, Stiftung Emilia-Guggenheim-Schnurr, Basel. The funders of the study had no involvement in study design, data collection, analysis or interpretation of the data, nor were they involved in the writing of this paper or in the decision to submit the paper for publication.

Acknowledgements

The authors wish to express their appreciation and thank the study families for their kind participation and local authorities for their continuous support throughout the study. We would also like to express our gratitude to the field teams, especially to Mrs Selene

Flores, who was instrumental in logistic support provided for the study. Author contributions—the principal investigators: Mäusezahl, Lanata; study concept and design: Mäusezahl, Lanata; obtained funding: Mäusezahl, Lanata; acquisition of data: Hartinger, Lanata, Gil; data entry: Hartinger, Gil, analysis and interpretation of data: Hattendorf, Hartinger, Mäusezahl, Lanata; drafting of the manuscript: Hartinger, Hattendorf, Mäusezahl, Wolf; statistical analysis: Hattendorf, Hartinger; critical revision of the manuscript: Hattendorf, Lanata, Gil, Mäusezahl, Wolf. Trial registry: http://www.controlled-trials.com/ISRCTN28191222.

Conflict of interest: The authors have no conflicts of interest to declare.

References

- Walker CLF, Rudan I and Liu L et al. Global burden of childhood pneumonia and diarrhoea. Lancet 2013;381:1405–16.
- Prüss-Ustün A, Bartram J and Clasen T et al. Burden of disease from inadequate water, sanitation and hygiene in low- and middle-income settings: a retrospective analysis of data from 145 countries. Trop Med Int Health 2014;19:894–905.
- 3. IHME. GBD 2013, *GBD Compare*. http://vizhub.healthdata.org/gbd-compare/ (13 January 2016, date last accessed).
- Wolf J, Prüss-Ustün A and Cumming O et al. Assessing the impact of drinking-water and sanitation on diarrhoeal disease in low-and middle-income settings: a systematic review and metaregression. Trop Med Int Health 2014;19:928–42.
- Freeman MC, Stocks ME and Cumming O et al. Hygiene and health: systematic review of handwashing practices worldwide and update of health effects. Trop Med Int Health 2014;19: 906–16.
- Clasen TF, Bostoen K and Schmidt WP et al. Interventions to improve disposal of human excreta for preventing diarrhoea.
 Cochrane Database Syst Rev. http://onlinelibrary.wiley.com/doi/10.1002/14651858.CD007180.pub2/pdf/standard (30 January 2013, date last accessed).
- Cairncross S, Hunt C and Boisson S et al. Water, sanitation and hygiene for the prevention of diarrhoea. Int J Epidemiol 2010;39(Suppl 1):i193–205.
- 8. Dherani M, Pope D and Mascarenhas M *et al.* Indoor air pollution from unprocessed solid fuel use and pneumonia risk in children aged under five years: a systematic review and meta-analysis. *Bull World Health Organ* 2008;86:390–8C.
- Po JY, FitzGerald JM and Carlsten C. Respiratory disease associated with solid biomass fuel exposure in rural women and children: systematic review and meta-analysis. *Thorax* 2011;66: 232–9.
- Smith KR, McCracken JP and Weber MW et al. Effect of reduction in household air pollution on childhood pneumonia in Guatemala (RESPIRE): a randomised controlled trial. Lancet 2011;378:1717–26.
- Eisenberg JNS, Scott JC and Porco T. Integrating disease control strategies: balancing water sanitation and hygiene interventions to reduce diarrheal disease burden. *Am J Public Health* 2007; 97:846.
- 12. VanDerslice J and Briscoe J. Environmental interventions in developing countries: interactions and their implications. *Am J Epidemiol* 1995;141:135–44.

- 13. Hayes RJ and Bennett S. Simple sample size calculation for cluster-randomized trials. *Int J Epidemiol* 1999;28:319–26.
- Moulton LH. Covariate-based constrained randomization of group-randomized trials. Clin Trials 2004;1:297–305.
- 15. Hartinger SM, Lanata CF and Hattendorf J et al. A community randomised controlled trial evaluating a home-based environmental intervention package of improved stoves, solar water disinfection and kitchen sinks in rural Peru: rationale, trial design and baseline findings. Contemp Clin Trials 2011;32:864–73.
- 16. Hartinger SM, Lanata CF and Gil AI et al. Combining interventions: improved chimney stoves, kitchen sinks and solar disinfection of drinking water and kitchen clothes to improve home hygiene in rural Peru. Field Actions Science Reports: The Journal of Field Actions, Special Issue 6. http://factsreports.revues.org/1627 (3 May 2013, date last accessed).
- SODIS: Willkommen bei SODIS. http://www.sodis.ch/index (1 April 2015, date last accessed).
- Commodore AA, Hartinger SM and Lanata CF et al. Carbon monoxide exposures and kitchen concentrations from cookstove-related woodsmoke in San Marcos, Peru. Int J Occup Environ Health 2013;19:43–54.
- Hartinger SM, Commodore AA and Hattendorf J et al. Chimney stoves modestly improved Indoor Air Quality measurements compared with traditional open fire stoves: results from a smallscale intervention study in rural Peru. Indoor Air 2013;23: 342–52.
- 20. Cueto S, Guerrero G and Leon J et al. Promoting early childhood development through a public programme: Wawa Wasi in Peru. Report No. 51, University of Oxford, Department of International Development, Young Lives, 2009. http://www.grade.org.pe/en/publicaciones/859-promoting-early-childhood-development-through-a-public-programme-wawa-wasi-in-peru/ (9 September 2016, date last accessed).
- World Health Organization. Integrated Management of Childhood Illness, Chart Booklet. March 2014. http://whqlib doc.who.int/publications/2008/9789241597289_eng.pdf (9 September 2016, date last accessed).
- 22. Gil AI, Lanata CF and Hartinger SM *et al*. Fecal contamination of food, water, hands, and kitchen utensils at the household level in rural areas of Peru. *J Environ Health* 2014;76:102–8.
- World Health Organization. The Treatment of Diarrhoea: A Manual for Physicians and Other Senior Health Workers, 4th edn. WHO, 2005. http://www.who.int/maternal_child_adoles cent/documents/9241593180/en/ (9 September 2016, date last accessed).
- 24. Lanata CF, Rudan I and Boschi-Pinto C *et al.* Methodological and quality issues in epidemiological studies of acute lower respiratory infections in children in developing countries. *Int J Epidemiol* 2004;33:1362–72.
- 25. World Health Organization. *The WHO Child Growth Standards*. http://www.who.int/childgrowth/en/ (1 April 2015, date last accessed).
- 26. Durán Pacheco G, Hattendorf J and Colford JM et al. Performance of analytical methods for overdispersed counts in cluster randomized trials: sample size, degree of clustering and imbalance. Stat Med 2009;28:2989–3011.
- 27. Instituto Nacional de Estadística e Informática (INEI) 2007. https://www.inei.gob.pe/ (19 January 2016, date last accessed).

- Evans BE, Bartram J and Hunter P et al. Public Health and Social Benefits of At-House Water Supplies. University of Leeds, 2013. http://r4d.dfid.gov.uk/pdf/outputs/water/61005-DFID_ HH_water_supplies_final_report.pdf (1 April 2014, date last accessed).
- Wang X and Hunter PR. A systematic review and meta-analysis
 of the association between self-reported diarrheal disease and
 distance from home to water source. Am J Trop Med Hyg
 2010;83:582–4.
- Pickering AJ and Davis J. Freshwater availability and water fetching distance affect child health in sub-Saharan Africa. Environ Sci Technol 2012;46:2391–7.
- 31. Royal Scientific Society Amman-Jordan (RSS). Review Evidence on Minimum Household Water Security Requirements for Health Protection. Research Division, Royal Scientific Society Amman-Jordon, 2011. http://www.mdgfund.org/sites/default/files/ENV_STUDY_Jordan_Minimum%20hosehole%20wa ter%20security.pdf (9 September 2016, date last accessed).
- Boisson S, Stevenson M and Shapiro L et al. Effect of householdbased drinking water chlorination on diarrhoea among children under five in Orissa, India: a double-blind randomised placebocontrolled trial. PLoS Med 2013;10:e1001497.
- 33. Kirchhoff LV, McClelland KE and Pinho MDC *et al.* Feasibility and efficacy of in-home water chlorination in rural Northeastern Brazil. *Journal of Hygiene* 1985;94:173–80.
- 34. Jain S, Sahanoon OK, Blanton E and Schmitz A *et al.* Sodium dichloroisocyanurate tablets for routine treatment of household drinking water in Periurban Ghana: a randomized controlled trial. *Am J Trop Med Hyg* 2010;82:16–22.
- 35. Savović J, Jones HE and Altman DG *et al*. Influence of reported study design characteristics on intervention effect estimates from randomized, controlled trials. *Ann Intern Med* 2012;157: 429–38.
- 36. Wood L, Egger M and Gluud LL *et al*. Empirical evidence of bias in treatment effect estimates in controlled trials with different interventions and outcomes: meta-epidemiological study. *BMJ* 2008;336:601.
- 37. Conroy RM, Elmore-Meegan M and Joyce T *et al*. Solar disinfection of drinking water and diarrhoea in Maasai children: a controlled field trial. *Lancet* 1996;348:1695–7.

- 38. Conroy RM, Meegan ME and Joyce T *et al.* Solar disinfection of water reduces diarrhoeal disease: an update. *Arch Dis Child* 1999;81:337–8.
- 39. Conroy RM, Meegan ME and Joyce T *et al*. Solar disinfection of drinking water protects against cholera in children under 6 years of age. *Arch Dis Child* 2001;85:293–5.
- du Preez M, Conroy RM and Ligondo S et al. Randomized intervention study of solar disinfection of drinking water in the prevention of dysentery in Kenyan children aged under 5 years. *Environ Sci Technol* 2011;45:9315–23.
- 41. McGuigan KG, Samaiyar P and du Preez M *et al.* High compliance randomized controlled field trial of solar disinfection of drinking water and its impact on childhood diarrhea in rural Cambodia. *Environ Sci Technol* 2011;45:7862–7.
- 42. Rai BB, Pal R and Kar S *et al*. Solar disinfection improves drinking water quality to prevent diarrhea in under-five children in Sikkim, India. *J Glob Infect Dis* 2010;2:221.
- 43. Rose A, Roy S and Abraham V *et al.* Solar disinfection of water for diarrhoeal prevention in southern India. *Arch Dis Child* 2006;91:139–41.
- 44. Graf J, Togouet SZ and Kemka N *et al.* Health gains from solar water disinfection (SODIS): evaluation of a water quality intervention in Yaounde, Cameroon. *J Water Health* 2010;8:779–96.
- 45. Mäusezahl D, Christen A and Pacheco GD *et al.* Solar drinking water disinfection (SODIS) to reduce childhood diarrhoea in rural Bolivia: a cluster-randomized, controlled trial. *PLoS Med* 2009;6:e1000125.
- Ngure FM, Reid BM and Humphrey JH et al. Water, sanitation, and hygiene (WASH), environmental enteropathy, nutrition, and early child development: making the links. Ann NY Acad Sci 2014;1308:118–28.
- 47. Commodore AA, Zhang JJ and Chang Y *et al*. Concentrations of urinary 8-hydroxy-2'-deoxyguanosine and 8-isoprostane in women exposed to woodsmoke in a cookstove intervention study in San Marcos, Peru. *Environ Int* 2013;60:112–22.
- 48. World Health Organization. *Indoor Air Quality Guidelines:* Household Fuel Combustion. World Health Organization, 2014. http://www.who.int/indoorair/publications/household-fuel-combustion/en/ (30 November 2015, date last accessed).