Check for updates

OPEN ACCESS

EDITED BY Ko-Lin Kuo, Taipei Tzu Chi Hospital, Taiwan

REVIEWED BY Ping-Hsun Wu, Kaohsiung Medical University Hospital, Taiwan Chia-Lin Wu, Changhua Christian Hospital, Taiwan

*CORRESPONDENCE Chihung Lin, lin303@cgmh.org.tw Kuan-Hsing Chen, guanhsing3795@gmail.com

SPECIALTY SECTION This article was submitted to Renal Pharmacology, a section of the journal Frontiers in Pharmacology

RECEIVED 17 July 2022 ACCEPTED 14 September 2022 PUBLISHED 30 September 2022

CITATION

Hsiao C-C, Yeh J-K, Li Y-R, Sun W-C, Fan P-Y, Yen C-L, Chen J-S, Lin C and Chen K-H (2022), Statin uses in adults with non-dialysis advanced chronic kidney disease: Focus on clinical outcomes of infectious and cardiovascular diseases. *Front. Pharmacol.* 13:996237. doi: 10.3389/fphar.2022.996237

COPYRIGHT

© 2022 Hsiao, Yeh, Li, Sun, Fan, Yen, Chen, Lin and Chen. This is an openaccess article distributed under the terms of the Creative Commons Attribution License (CC BY). The use, distribution or reproduction in other forums is permitted, provided the original author(s) and the copyright owner(s) are credited and that the original publication in this journal is cited, in accordance with accepted academic practice. No use, distribution or reproduction is permitted which does not comply with these terms.

Statin uses in adults with non-dialysis advanced chronic kidney disease: Focus on clinical outcomes of infectious and cardiovascular diseases

Ching-Chung Hsiao^{1,2}, Jih-Kai Yeh³, Yan-Rong Li⁴, Wei-Chiao Sun^{1,2}, Pei-Yi Fan^{1,2}, Chieh-Li Yen^{2,5}, Jung-Sheng Chen⁶, Chihung Lin⁶* and Kuan-Hsing Chen^{2,5}*

¹Department of Nephrology, New Taipei Municipal TuCheng Hospital, New Taipei City, Taiwan, ²College of Medicine, Chang Gung University, Taoyuan, Taiwan, ³Division of Cardiology, Department of Internal Medicine, Linkou Chang Gung Memorial Hospital, Taoyuan, Taiwan, ⁴Division of Endocrinology and Metabolism, Department of Internal Medicine, Linkou Chang Gung Memorial Hospital, Taoyuan, Taiwan, ⁵Kidney Research Center and Department of Nephrology, Chang Gung Memorial Hospital, Linkou Branch, Taoyuan, Taiwan, ⁶Center for Artificial Intelligence in Medicine, Chang Gung Memorial Hospital at Linkou, Taoyuan, Taiwan

Background: Statins are commonly used for cardiovascular disease (CVD) prevention. Observational studies reported the effects on sepsis prevention and mortality improvement. Patients with chronic kidney disease (CKD) are at high risk for CVD and infectious diseases. Limited information is available for statin use in patients with non-dialysis CKD stage V.

Method: The retrospective observational study included patients with nondialysis CKD stage V, with either *de novo* statin use or none. Patients who were prior statin users and had prior cardiovascular events were excluded. The key outcomes were infection-related hospitalization, major adverse cardiovascular events (MACE) (non-fatal myocardial infarction, hospitalization for heart failure, or non-fatal stroke), and all-cause mortality. The data were retrieved from the Chang Gung Research Database (CGRD) from January 2001 to December 2019. Analyses were conducted with Cox proportional hazard regression models in the propensity score matching (PSM) cohort.

Result: A total of 20,352 patients with CKD stage V were included (1,431 patients were defined as *de novo* statin users). After PSM, 1,318 statin users were compared with 1,318 statin non-users. The infection-related hospitalization (IRH) rate was 79.3 versus 94.3 per 1,000 person-years in statin users and statin non-users, respectively [hazard ratio (HR) 0.83, 95% confidence interval (CI) 0.74–0.93, p = 0.002]. The incidence of MACE was 38.9 versus 55.9 per 1,000 person-years in statin users and non-users, respectively (HR, 0.72; 95% CI 0.62–0.83, p < 0.001). The all-cause mortality did not differ between statin users and non-users, but statin users had lower infection-related mortality than non-users (HR, 0.59; 95% CI 0.38–0.92, p = 0.019).

Conclusion: *De novo* use of statin in patients with non-dialysis CKD stage V reduced the incidence of cardiovascular events, hospitalization, and mortality for infectious disease. The study results reinforced the benefits of statin in a wide range of patients with renal impairment before maintenance dialysis.

KEYWORDS

statin, non-dialysis chronic kidney disease, infection, infection-related mortality, allcause mortality

Background

Chronic kidney disease (CKD) is associated with increased risk of death, cardiovascular (CV) events, and hospitalization (Go et al., 2004). Cardiovascular disease (CVD) is the leading cause of death and hospitalization of patients with CKD (Saran et al., 2017). CV mortality accounts for 40%–50% of deaths in patients with advanced CKD (stage V not receiving dialysis) compared with 26% individuals with normal kidney functions (Foley et al., 1998; Thompson et al., 2015; Jankowski et al., 2021).

Statins, hydroxymethylglutaryl coenzyme A (HMG CoA) reductase inhibitors, have proven to extend life and reduce the atherosclerotic CV events in general population. Among patients with CKD, a meta-analysis showed statin reduced CV events by 24% and mortality by 22% (Palmer et al., 2012). However, randomized control trials failed to show benefits of statin treatment in patients undergoing maintenance hemodialysis (Wanner et al., 2005a; Fellstrom et al., 2009; Baigent et al., 2011a). The contradictory results of statin effects in patients with dialysis-dependent CKD or not raise the concern of decreasing statin effectiveness with progression of CKD.

Furthermore, infection is second leading cause of death and morbidity in patients with CKD. An independent graded relationship is observed between a reduced estimated glomerular filtration rate (GFR) and the risks of death or hospitalization for infectious diseases (Dalrymple et al., 2012; Ishigami et al., 2017; Saran et al., 2017). Statin's pleiotropic effects of anti-inflammatory and anti-microbial properties in experiments may protect patients from severe infection or sepsis. In observational studies, statin use associated with a reduction in the risk of hospitalization for sepsis or pneumonia in patients with CKD (Schurr et al., 2016).

Limited evidence of protective effects from CV and infection diseases is available in advanced CKD patients with *de novo* statin administration. Thus, the study aimed to evaluate the association of *de novo* uses of statin with risks of infection, major CV events, and mortality in patients with advanced CKD (stage V) before maintenance dialysis.

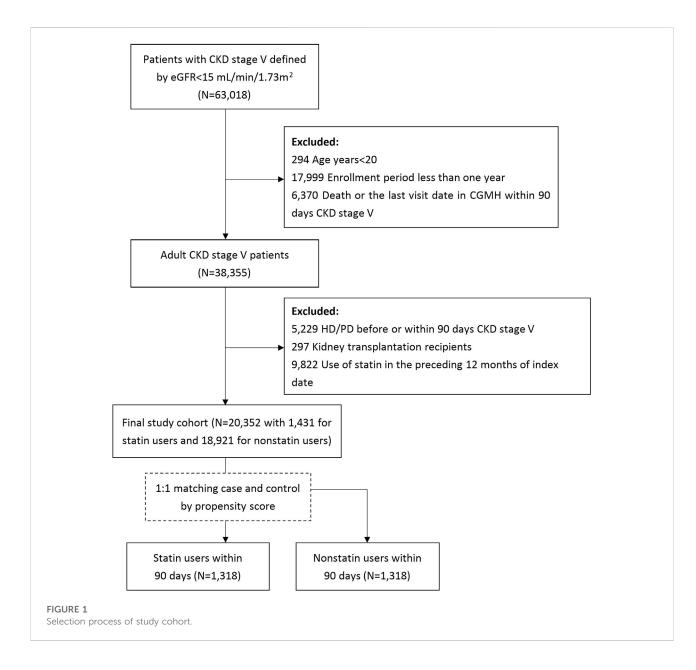
Materials and methods

Data source

We conducted a retrospective cohort study with longitudinal data from the Chang Gung Research Database (CGRD). Patient data were obtained from the largest healthcare provider in Taiwan, Chang Gung Memorial Hospital System, comprising three major teaching hospitals and four tertiary-care medical centers, with a total of 10,050 beds and approximately 280,000 admissions per year (Shao et al., 2019). The requirement to obtain informed consent was waived because data in the CGRD that could identify specific patients are scrambled and encrypted before being released to researchers. The study protocol was approved by the Institutional Review Board, Chang Gung Medical Foundation, Taiwan (IRB No. 202101556B0).

Patient selection and study design

Figure 1 demonstrates the process used for selecting the participants in the study cohorts. By searching electronic medical records from the Chang Gung Research Database (CGRD) between 1 January 2001 and 31 December 2019, we retrieved patients with the diagnosis of CKD. The diagnosis of CKD stage V was defined as patients with CKD diagnosis and estimated GFR less than 15 ml/ min/1.73 m (Saran et al., 2017) using the CKD-EPI equation (Levey and Stevens, 2010). The index date was defined when patients were diagnosed with CKD stage V. We excluded patients' age <20 (N = 294), enrollment period less than 1 year (N = 17,999), and death within 90 days of CKD stage V (N = 6,370). Dialysis and kidney transplantation change the risk of infection and major CV events in patients with CKD stage V. Thus, we exclude patients receiving hemodialysis or peritoneal dialysis within 90 days of CKD stage V (N = 5,229) and kidney transplant recipients (N = 297). Patients who used statin in the preceding 12 months of index date (N = 9,822) and patients who had history of CV events (N = 2,655) were also excluded. Finally, 20,352 patients with CKD stage V were enrolled in the study cohort. Statin exposure was defined as CKD V patients who had received the first prescription for statin within 90 days of index date. Among 20,352 patients, 1,431 patients were statin users while 18,921 were statin non-users.



Covariates and study outcomes

Diseases were detected using International Classification of Diseases, Ninth Revision, Clinical Modification (ICD-9-CM) codes before 2016 or ICD-10-CM codes thereafter. Covariates included age, sex, Charlson Comorbidity Index (CCI), comorbidity, medications, laboratory values, and follow-up years. Comorbidities were identified when reported for more than two outpatient visits or one inpatient stay within the previous year of index date. Most diagnostic codes used for these comorbidities have been validated in previous national database studies (Wu et al., 2014; Hsieh et al., 2015). Medications were identified by the filling of a prescription at least twice or refilling a prescription for a chronic illness at least once 2 years before the index date. The outcomes of primary interest were infection-related hospitalization (IRH), MACE which were identified based on the principal diagnosis of hospitalization, emergency room visit, and all-cause mortality. MACE was defined by the three components including non-fatal myocardial infarction, hospitalization for heart failure, and non-fatal stroke. The secondary outcomes were CV related mortality and infectionrelated mortality. CV related mortality and infectionrelated mortality. CV related mortality and infectionrelated mortality are ascertained by the main diagnosis in the discharge records for inpatient hospital deaths. All-cause mortality was linked to national death registry. All participants were followed from the index date until the first occurrence of IRH, MACE, death, or the end of the follow-up period (31 December 2019), whichever came first. TABLE 1 Demographic characteristics of study population before and after propensity score matching.

	Before PS matching			After PS matching		
	Statin users (<i>n</i> = 1,431)	Statin non-users (<i>n</i> = 18,921)	ASMD	Statin users (<i>n</i> = 1,318)	Statin non-users (<i>n</i> = 1,318)	ASMD
Male, n (%)	684 (47.8)	9,460 (50.0)	0.04	636 (48.3)	626 (47.5)	0.02
Age years, mean ± SD	64.1 ± 13.1	66±14.6	0.14	64.2 ± 13.2	64.3 ± 13.5	0.01
Age groups, n (%)						
<44	110 (7.7)	1,566 (8.3)	0.19	100 (7.6)	104 (7.9)	0.03
45-64	581 (40.6)	6,532 (34.5)		529 (40.1)	529 (40.1)	
65–74	405 (28.3)	4,893 (25.9)		373 (28.3)	385 (29.2)	
75+	335 (23.4)	5,930 (31.3)		316 (24.0)	300 (22.8)	
CCI scores, mean ± SD	3.3 ± 2.5	3.1 ± 2.9	0.07	3.4 ± 2.6	3.7 ± 2.8	0.11
0	180 (12.6)	3,414 (18.0)	0.15	163 (12.4)	154 (11.7)	0.03
1	217 (15.2)	3,119 (16.5)		188 (14.3)	196 (14.9)	
2+	1,034(72.3)	12,388 (65.5)		967 (73.4)	968 (73.4)	
Follow-up years, mean ± SD	3.9 ± 3.4	4.2 ± 3.8	0.08	4.1 ± 3.5	4.3 ± 3.4	0.05
Comorbidities, n (%)						
Diabetic mellitus	943 (65.9)	8,052 (42.6)	0.48	860 (65.3)	863 (65.5)	< 0.01
Hypertension	1,170 (81.8)	13,042 (68.9)	0.30	1,086 (82.4)	1,104 (83.8)	0.04
Hyperlipidemia	531 (37.1)	2,811 (14.9)	0.52	476 (36.1)	515 (39.1)	0.06
Coronary artery disease	411 (28.7)	3,106 (16.4)	0.30	395 (30.0)	391 (29.7)	0.01
Peripheral artery disease	154 (10.8)	1,540 (8.1)	0.09	148 (11.2)	160 (12.1)	0.03
Atrial fibrillation	96 (6.7)	1,284 (6.8)	0.00	93 (7.1)	91 (6.9)	0.01
Liver cirrhosis	141 (9.9)	3,070 (16.2)	0.19	137 (10.4)	130 (9.9)	0.02
COPD	177 (12.4)	2,796 (14.8)	0.07	173 (13.1)	171 (13.0)	< 0.01
HBV	24 (1.7)	354 (1.9)	0.01	23 (1.7)	19 (1.4)	0.02
HCV	73 (5.1)	1,137 (6.0)	0.04	72 (5.5)	82 (6.2)	0.03
Dementia	66 (4.6)	1,150 (6.1)	0.07	63 (4.8)	73 (5.5)	0.03
Medications, n (%)						
Aspirin/clopidogrel	880 (61.5)	7,684 (40.6)	0.43	822 (62.4)	832 (63.1)	0.02
ACEI/ARB	1,147 (80.2)	12,210 (64.5)	0.35	1,077 (81.7)	1,074 (81.5)	0.01
Beta-blocker	1,115 (77.9)	11,393 (60.2)	0.39	1,034 (78.5)	1,045 (79.3)	0.02
Calcium channel blocker	1,237 (86.4)	13,956 (73.8)	0.32	1,137 (86.3)	1,147 (87.0)	0.02
K-sparing diuretics	172 (12.0)	2,126 (11.2)	0.02	159 (12.1)	152 (11.5)	0.02
Thiazide	140 (9.8)	1,407 (7.4)	0.08	132 (10.0)	123 (9.3)	0.02
Loop diuretics	1,102 (77.0)	12,419 (65.6)	0.25	1,023 (77.6)	1,034 (78.5)	0.02
Glucose-lowering drugs	827 (57.8)	6,197 (32.8)	0.52	752 (57.1)	770 (58.4)	0.03
Insulin	902 (63.0)	9,284 (49.1)	0.28	841 (63.8)	845 (64.1)	0.01
Statin	1,271 (88.8)	2,640 (14.0)	2.26	1,158 (87.9)	1,157 (87.8)	< 0.01
Ketosteril	243 (17.0)	2,168 (11.5)	0.16	214 (16.2)	237 (18.0)	0.05
Lab (baseline)						
eGFR, ml/min/1.732 (Saran et al. (2017)	10.1 ± 3.4	9.8 ± 3.7	0.08	10.1 ± 3.4	10.2 ± 3.6	0.03
Hemoglobin, g/dL	9.9 ± 1.6	9.8 ± 1.7	0.05	9.9 ± 1.6	9.9 ± 1.6	0.03
K	4.4 ± 0.7	4.3 ± 0.8	0.01	4.4 ± 0.7	4.4 ± 0.7	< 0.01
Р	4.7 ± 1.4	4.5 ± 1.3	0.16	4.7 ± 1.3	4.7 ± 1.3	0.01
Ca	8.7 ± 0.8	8.7 ± 0.8	0.10	8.7 ± 0.8	8.7 ± 0.8	0.03
Albumin	3.6 ± 0.6	3.6 ± 0.6	0.04	3.6 ± 0.6	3.6 ± 0.6	0.04
BUN	60.9 ± 27.5	58.1 ± 28.7	0.10	60.4 ± 27.3	60.1 ± 28.0	0.01
LDL	131.5 ± 30.6	99.8 ±25.7	0.12	130.9 ± 29.8	130.5 ± 29.5	0.02

ASMD, absolute value of standardized mean difference; DM, diabetic mellitus; COPD, chronic obstructive pulmonary disease; HBV, hepatitis B virus; HCV, hepatitis C virus.

TABLE 2 Event numbers and hazard ratios of the primary outcomes between statin users and statin non-users.

Outcomes	Statin users			Statin non-users			Hazard ratio (95% CI) ^b	p value
	No. even	of ts (%)	Incidence rate (95% CI) ^a	No. even	of ts (%)	Incidence rate (95% CI) ^a		
Infection-related hospitalization (IRH)	355	(26.9)	79.3 (71.0-87.5)	429	(32.5)	94.3 (85.3–103.2)	0.83 (0.74-0.93)	0.002
Sepsis	120	(9.1)	23.0 (18.9–27.1)	164	(12.4)	30.7 (26.0-35.4)	0.73 (0.61-0.89)	0.001
Lung infection	127	(9.6)	24.5 (20.3-28.8)	149	(11.3)	27.8 (23.3–32.2)	0.87 (0.72-1.04)	0.130
Urinary tract infection	91	(6.9)	17.5 (13.9–21.1)	115	(8.7)	21.4 (17.5-25.3)	0.81 (0.66-1.00)	0.049
Soft tissue infection	74	(5.6)	14.1 (10.9–17.3)	77	(5.8)	14.1 (10.9–17.2)	1.07 (0.83-1.37)	0.612
Catheter related infection	84	(6.4)	16.2 (12.7–19.7)	88	(6.7)	16.5 (13.0–19.9)	0.92 (0.74–1.16)	0.489
Major adverse cardiac event	195	(14.8)	38.9 (33.4-44.4)	286	(21.7)	55.9 (49.5-62.4)	0.72 (0.62-0.83)	< 0.001
Myocardial infarction	85	(6.5)	16.1 (12.7–19.5)	159	(12.1)	29.5 (24.9-34.1)	0.54 (0.44-0.67)	< 0.001
Heart failure	46	(3.5)	8.6 (6.1–11.1)	55	(4.1)	9.9 (7.2–12.5)	0.89 (0.67-1.20)	0.455
Stroke	88	(6.7)	16.7 (13.2–20.2)	107	(8.1)	19.7 (16.0-23.4)	0.90 (0.72-1.11)	0.323
All-cause mortality	569	(43.1)	104.1 (95.6-112.7)	670	(50.8)	118.2 (109.3-127.2)	0.89 (0.76-1.03)	0.123
Infection-related mortality	174	(13.5)	10.8 (8.0-13.6)	282	(21.3)	16.6 (13.2–19.9)	0.59 (0.38-0.92)	0.019
Cardio-related mortality	351	(26.4)	21.4 (17.5–25.3)	387	(29.4)	22.8 (18.9–26.7)	0.84 (0.59–1.19)	0.326

^aEvent numbers per 1,000 person-years.

^bThe competing risk analysis was performed for the incidence of interested outcomes except mortality.

Statistical analysis

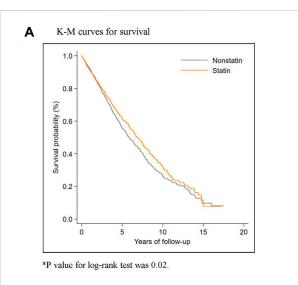
Propensity score matching (PSM) was used to reduce the selection bias due to the baseline differences between the statin users and statin non-users. The patient characteristics, comorbidities, medications, and laboratory values between the statin users and non-users groups were compared using the absolute value of standardized mean differences before and after propensity scores matching. The values of standardized differences less than 0.2 were indicating adequate balance between groups. Cumulative probability of IRH during observation period was drawn by statin exposure status. Hazard ratios (HRs) and 95% CIs of major clinical outcomes were compared between groups which used stratified Cox proportional hazard regression models using the matched sets as strata to account for the matching. Since there is a high risk of death in advanced CKD patients, we performed competing risk analysis using the Fine and Gray sub-distributional hazards model to estimate the outcome of IRH, MACE, CV related mortality, and infectionrelated mortality. Non-CV related mortality was considered a competing event for CV related mortality and non-infectionrelated mortality was considered a competing event for infection-related mortality. In subgroup analyses, the estimation for risk of IRH and MACE were performed by age, gender, sex, CCI, comorbidities, and statin intensity. The high-statin intensity was defined as patients prescribed of 40-80 mg for atorvastatin or 20-40 mg for rosuvastatin, otherwise was defined as low to moderate intensity. All significance tests were 2-sided, and results were deemed

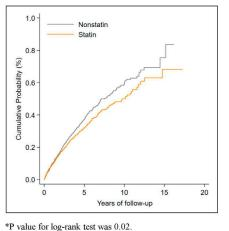
statistically significant if the 95% CI did not overlap 1. The analyses were performed using the SAS Version 9.4 (SAS Institute, Cary, NC).

Results

Subject characteristics

Table 1 presents the baseline characteristics of the statin users when compared with the statin non-users. Before PSM, 20,352 patients with CKD stage V met the inclusion criteria and were categorized by their statin exposure status into statin user (n = 1,431), and statin non-user (n = 18,921)groups. The mean age (years) was 64.1 ± 13.1 in the statin users and 66 ± 14.6 in the statin non-users, respectively. In general, the statin users had higher proportion of CV comorbidities including diabetes mellitus, hypertension, stroke, heart failure, coronary artery disease, myocardial infarction, stroke, and peripheral artery disease. The CCI score was also higher in statin users. Statin users are more likely to receive medications including aspirin/clopidogrel, angiotensin-converting enzyme inhibitors (ACEI)/ angiotensin receptor blockers (ARB), beta-blocker, calcium channel blocker, and glucose lowering agents including insulin than statin non-users. After PSM, 1,318 statin users were compared with 1,318 statin non-users as controls. Age, gender proportion, CCI, duration of follow-up, comorbidities, major medications, and laboratory data were similar between the two groups.

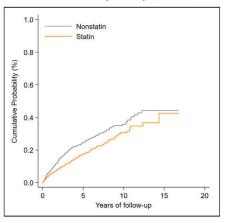




B Cumulative incidence probability for infection admissions



C Cumulative incidence probability for MACE



*P value for log-rank test was <.01

FIGURE 2

Cumulative probability curves for primary outcomes by statin exposure status.

Effect of statin on infection risks in patients with advanced chronic kidney disease

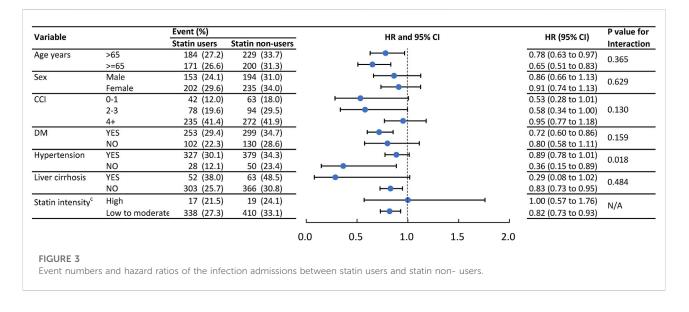
Table 2 presents the risk of IRH, MACE, and mortality in statin users compared with statin non-users. The infection-related hospitalization (IRH) rate was 79.3 (71.0–87.5) per 1,000 person-years in statin users and 94.3 (85.3–103.2) per 1,000 person-years in statin non-users. The Cox proportional hazards model with competing risk analysis revealed statin users had lower risk of IRH with a hazard ratio (HR) [HR, 0.83; 95% confidence interval (CI) 0.74–0.93, p = 0.002] compared with statin non-users. Regarding different causes of IRH, statin users had lower risk of sepsis (HR, 0.73; 95% CI 0.61–0.89, p = 0.001) and urinary tract infection (HR, 0.81; 95% CI 0.66–1.00, p = 0.049) compared to statin non-users. A trend toward decreased risk though not reaching statistical significance was observed in pneumonia (HR, 0.87; 95% CI 0.72–1.04, p = 0.13) and catheter related infection (HR, 0.92; 95% CI 0.74–1.16, p = 0.489).

Effect of statin on major adverse cardiovascular events in patients with advanced chronic kidney disease

The incidence rate of MACE was 38.9 (33.4–44.4) per 1,000 person-years in statin users and 55.9 (49.5–62.4) per 1,000 person-years in statin non-users. The Cox proportional hazards model with competing risk analysis revealed statin users had lower risk of MACE (HR, 0.72; 95% CI 0.62–0.83, p < 0.001) compared to statin non-users. Statin user had lower risk of non-fatal myocardial infarction (HR, 0.54; 95% CI 0.44–0.67, p < 0.001) and a trend toward decreased risk of hospitalization for heart failure (HR, 0.89; 95% CI 0.67–1.20, p = 0.455) and non-fatal stroke (HR, 0.90; 95% CI 0.72–1.11, p = 0.323) compared with statin non-users.

Effect of statin on mortality in patients with advanced chronic kidney disease

The incidence rate of all-cause mortality was 104.1 (95.6–112.7) per 1,000 person-years in statin users and 118.2 (109.3–127.2) per 1,000 person-years in statin non-users. There was no significant mortality difference between statin users and statin non-users (HR, 0.89; 95% CI 0.76–1.03, p = 0.123). Regarding infection-related mortality, statin users had significant lower risk (HR, 0.59; 95% CI 0.38–0.92, p = 0.019) compared with statin non-users. Regarding cardiovascular related mortality, there was no significant difference between statin users and statin users and statin non-users [HR, 0.84; 95% CI 0.59–1.19),



p = 0.326]. The cumulative survival curves for infection-related admissions, MACE, and mortality are shown in Figure 2.

Subgroup analysis

Figure 3 presents the result of subgroup analysis of IRH and Figure 4 presents the result of subgroup analysis of MACE. To further verify consistent effects of statin among different clinical populations, we performed pre-specified subgroup analyses of age \geq 55 or <55, gender, CCI score 0, 1, or 2+, CV comorbidity or not, with high-intensity statin or not, in outcomes of IRH and MACE. The *p* for interaction was not significantly different between groups except for hypertension in IRH and gender in MACE. Patients without hypertension benefit more from the protective effect of statin in IRH (*p* for interaction, 0.018). Male patients benefit more from the protective effect of statin in MACE (*p* for interaction, 0.004).

Discussion

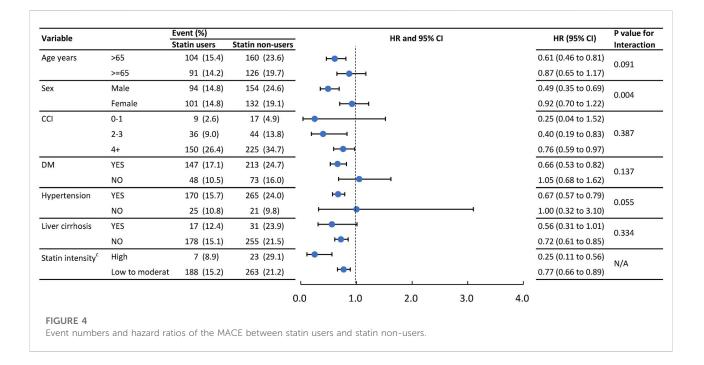
This is a multi-institutional observational study to evaluate the clinical effects of *de novo* statin use in patients with advanced CKD (stage V) before chronic dialysis. The key information is: 1) *de novo* statin use in patients with advanced CKD is associated with 17% lower risks of hospitalization for infection diseases (HR, 0.83; 95% CI 0.74–0.93, p = 0.002) and infection-related mortality (HR, 0.59; 95% CI 0.38–0.92, p = 0.019); 2) compared with statin non-users, patients with advanced CKD under statin treatment have lower-MACE rate during clinical follow-up (HR, 0.72; 95% CI 0.62–0.83, p < 0.001), mainly in reducing the event of myocardial infarction; and 3) nevertheless, statin treatment still does

not extend survival duration in patients with advanced CKD. No difference of all-cause mortality was noted between statin users and statin non-users.

Statin effects on infectious diseases and sepsis

Statins have been found to reduce CV events regardless of the baseline LDL cholesterol level and their protective effects are independently associated with the reduction of inflammatory factors, such as C-reactive protein (Ridker et al., 2005; Ridker et al., 2008). Several pleiotropic effects of statins, including normalized vasomotor response, antioxidant effects, immunomodulation properties, and stabilization of atherosclerotic plaques, are proposed. Antiinflammatory and anti-bacterial properties in experimental studies indicated that statins may prevent development of sepsis, attenuate the severity of sepsis, and then improve survival in individuals at risk (Merx et al., 2004; Masadeh et al., 2012). Recently, Omar et al. reported that statin users had 12% lower risk of in-hospital death than statin non-users in patients admitted for severe coronavirus disease 2019 (COVID-19) (Saeed et al., 2020). A meta-analysis of 28 observational studies also concluded the use of statins among individuals with COVID-19 were significantly decreasing the need for invasive mechanical ventilator and all-cause mortality (Wu et al., 2021).

Patients with CKD are at high risk for sepsis and sepsisrelated morbidity and mortality. Studies from observational cohorts demonstrated a graded risk for sepsis with decreasing estimated GFR levels (James et al., 2008). Patients with CKD stage 4 or 5 had 3.5-fold higher risk of sepsis than those with estimated GFRs > 60 ml/min/1.73 m². For statin effects on



sepsis among patients with advanced CKD, conducted a national prospective cohort study and reported the use of statins independently associated with a reduction of hospitalization for sepsis in 1,041 incident dialysis patients (Gupta et al., 2007). In a national-wide observational study, uses of simvastatin or atorvastatin were associated with 28% or 22% lower 30-day mortality in patients with sepsis (Lee et al., 2018). Our results demonstrated a consistent result that initiating statin in patients with CKD stage V reduced 17% risks of hospitalization for infection diseases. Furthermore, death from infection diseases was significantly less in statin users than statin non-users in our study cohort. Nevertheless, other studies have shown conflicting results regarding the effect of prior statin therapy on hospitalized patients with pneumonia or sepsis in general population (van den Hoek et al., 2011; Wan et al., 2014; Ghayda et al., 2021). Different study design, patient population, definitions of infectious diseases, statistical methods, and interest outcomes among these observational studies make controversial results. There is no doubt that the benefits of statin on outcomes of sepsis or specific infectious diseases should be justified and validated in randomized controlled trials. In our study cohort, there were vulnerable CKD stage V patients with very high risks for sepsis or infectious diseases, compared with general or heterogenous population in other observational studies. Statin beneficial effects on sepsis prevention and survival improvement may tend to be disclosed among patients at the heightened risk for sepsis and sepsis-related mortality. This hypothesis should be confirmed in a further large scaled cohort study analyzing outcomes of sepsis in patients with risk stratification.

Statin treatment in chronic kidney disease

Patients with CKD have a substantially increased risk of CVD. Risk of coronary events in patients with CKD stage 3 or 4 is equivalent or higher than those with diabetes (Tonelli et al., 2012). Statin has been proven to reduce the risk of CV mortality and atherosclerotic events, even among patients with CKD not undergoing dialysis (Baigent et al., 2011b; Upadhyay et al., 2012; Palmer et al., 2014). Current concepts for lipid management suggest starting statin treatment depends on the individual risk of atherosclerotic CVD, rather than a specific low-density lipoprotein (LDL) cholesterol level. Therefore, the Kidney Disease Improving Global Outcomes (KDIGO) foundation recommends that universal statin treatment for individuals \geq 50 years of age with CKD (Wanner et al., 2014). The American College of Cardiology/American Heart Association (ACC/AHA) guidelines do not specifically address CKD and endorses statins for adults with atherosclerotic CVD, LDL cholesterol ≥190 mg/dl, diabetes, or a 10-year predicted risk for atherosclerotic CVD \geq 7.5% (Goff et al., 2014). Even through different criteria for statin use, these guidelines have high concordance for identifying adults indicated for appropriate use of statin. Although patients with CKD are known as the highest risk group for CV events, these patients are usually undertreated and only half of them are taking statins (Colantonio et al., 2015). Physicians did not prescribe statin in this population probably because of side effects, polypharmacy, multiple comorbidities, lack of awareness, and uncertain benefit in advanced diseases. Randomized control trials including 4D (Die Deutsche Diabetes Dialysis), AURORA (A

Study to Evaluate the Use of Rosuvastatin in Subjects on Regular Hemodialysis) (Wanner et al., 2005b), and subgroup analysis of SHARP (Study of Heart and Renal Protection) (Baigent et al., 2011b) all reported statins did not reduced events of CVD death, myocardial infarction, or stroke in patients with chronic hemodialysis. Generally, the presence of competing risks for sudden death or non-CV events explains the reasons for lack of statin benefit in patients with chronic hemodialysis. These results may not conclude statin effects in preventing or halting the progression of atherosclerosis that do not exist in this population.

Patients with CKD stage V have less or similar status of cardiovascular morbidities and competing risks with chronic hemodialysis. Limited evidence is available for benefits of statin use in this specific population. We focused on patients with CKD stage V in our study. Our results demonstrated initiating statins in patients with CKD stage V that reduced 28% risk of MACE than those without statin use. The difference was mainly from the rate of myocardial infarction, which assure statin effects on atherosclerotic CVD prevention in advanced CKD. Nevertheless, all-cause mortality was not different between statin users and statin non-users in the cohort. Competing risks for death from fatal complications of renal failure and cardiovascular morbidity, such as electrolyte imbalance or lifethreatening cardiac arrhythmias may omit the survival benefit of statin in patients with CKD stage V. We did not interpret these results as lacking benefit of statin, but more comprehensive and multidiscipline care was needed to settle with multiple complex medical issues for survival improvement in these patients. Furthermore, some patients with advanced CKD confronted with a difficult decision-making of life with chronic dialysis or passive palliative care because of economic issues, supporting systems, or personal perspective issues. Individuals with palliative treatment also attenuated the differences between statin users or statin non-users.

Our results added a piece of puzzle in clinical evidence of statin treatment in patients with CKD. Statin use is never too late in patients with CKD stage V in term of atherosclerotic CVD prevention. Increasing appropriate use of statins in CKD patients should be emphasized and implement further in clinical practice.

Our study has certain limitations. This was a retrospective and observational cohort study. First, the observational studies of specific drugs are limited to confounding by indication for treatment. Statins are commonly used in primary or secondary prevention of atherosclerotic diseases. People who take statins have engaged in the systemic health care and acquired a comprehensive disease treatment and surveillance plan. Otherwise, people who do not take statins may not afford cost of medical care or not behave a healthy lifestyle to prevent disease development. To deal with this important confounder, we included patients who are subjected to tract longitudinally in programmed CKD care and had at least 1 year health care records into the study analyses. Patients with documented atherosclerotic CVD before index date were excluded. We compared the primary or secondary outcomes in a propensity-matched cohort who had similar likelihoods of being prescribed a statin to control many potential confounders. Second, though CGRD is the largest multi-institutional electronic medical records database in Taiwan, identifying subjects receiving statin treatment or presenting the interested outcome in other hospitals is challenging, which may bias the results. Third, to evaluate the statin effects in particular population (CKD stage V), we defined statin exposure as patients had the prescription of a certain stain within 90 days of the date of a diagnosis of CKD stage V. Patients with prior statin use in earlier CKD course were excluded. We did not deal with the confounder of alternations of drug dosage or regimen during the study period. We did not have complete prescription and refill information for analyses because patients are not obliged to take medications in our health care facilities. The information of drug compliance in the study, which patients who are prescribed and take them regularly, could not be obtained. After controlling for confounding through aforementioned methods, we find a statistically association between statin use and the risk of death or hospitalization for infection diseases. Furthermore, we provided clinical evidence of the MACE reduction of statin use in patients with CKD V. Nevertheless, the unmeasured confounders still exist and might affect our results. A further large scaled prospective or randomized trials may need to confirm our results.

Conclusion

Anti-inflammatory properties of statin are observed in experiments and many clinical trials. Studies on statin effects of prevention and survival improvement in sepsis or infectious diseases in general population yielded conflicting results. Patients with CKD have increased risk for sepsis, with graded risk as estimated GFR decreasing. Our study showed initiating statins in patients with CKD stage V, one of the most susceptible groups, reduce rates of hospitalization and mortality for sepsis and infectious diseases. Further research or clinical trials are needed to confirm our observations and hypothesis.

For patients with impair or moderate renal impairment, the role of statins in prevention of CVD has been confirmed in meta-analyses or randomized trials. Nonetheless, parallel benefits of statins did not show among individuals with dialysis-dependent CKD. A doubt of cost-effectiveness of statins in individuals with advanced CKD before chronic dialysis is aroused. Our study provided valuable evidence of benefits of statins on MACE reduction, particularly on myocardial infarction, in CKD stage V patients. Apart from dialysis dependent CKD, the statin use should be based on individual risk of atherosclerotic CKD, regardless of severity of renal impairment. Underuse of statins is common in CKD population and how to overcome the barrier to widespread application in statin beneficial individuals will be the next crucial task.

Data availability statement

The raw data supporting the conclusion of this article will be made available by the authors, without undue reservation.

Ethics statement

The studies involving human participants were reviewed and approved by the Institutional Review Board, Chang Gung Medical Foundation, Taiwan. Written informed consent for participation was not required for this study in accordance with the national legislation and the institutional requirements.

Author contributions

Research idea and study design: C-CH, K-HC, and J-KY; data acquisition: W-CS, P-YF, and Y-RL; statistical analysis: J-SC and CL; data interpretation: C-CH, C-LY, P-YF, and K-HC; writing: C-CH, K-HC, and J-KY, and supervision/mentorship: K-HC and CL. All authors read and approved the final manuscript.

Acknowledgments

The authors thank all the clinicians and patients enrolled in this study. The authors acknowledge the statistical assistance and wish to acknowledge the support of the Maintenance Project of

References

Baigent, C., Landray, M. J., Reith, C., Emberson, J., Wheeler, D. C., Tomson, C., et al. (2011). The effects of lowering LDL cholesterol with simvastatin plus ezetimibe in patients with chronic kidney disease (study of heart and renal protection): A randomised placebo-controlled trial. *Lancet* 377, 2181–2192. doi:10.1016/S0140-6736(11)60739-3

Baigent, C., Landray, M. J., Reith, C., Emberson, J., Wheeler, D. C., Tomson, C., et al. (2011). The effects of lowering LDL cholesterol with simvastatin plus ezetimibe in patients with chronic kidney disease (study of heart and renal protection): A randomised placebo-controlled trial. *Lancet* 377, 2181–2192. doi:10.1016/S0140-6736(11)60739-3

Colantonio, L. D., Baber, U., Banach, M., Tanner, R. M., Warnock, D. G., Gutierrez, O. M., et al. (2015). Contrasting cholesterol management guidelines for adults with CKD. *J. Am. Soc. Nephrol.* 26, 1173–1180. doi:10.1681/ASN. 2014040400

Dalrymple, L. S., Katz, R., Kestenbaum, B., de Boer, I. H., Fried, L., Sarnak, M. J., et al. (2012). The risk of infection-related hospitalization with decreased kidney function. *Am. J. Kidney Dis.* 59, 356–363. doi:10.1053/j.ajkd.2011.07.012

Fellstrom, B. C., Jardine, A. G., Schmieder, R. E., Holdaas, H., Bannister, K., Beutler, J., et al. (2009). Rosuvastatin and cardiovascular events in patients undergoing hemodialysis. *N. Engl. J. Med.* 360, 1395–1407. doi:10.1056/NEJMoa0810177

Foley, R. N., Parfrey, P. S., and Sarnak, M. J. (1998). Clinical epidemiology of cardiovascular disease in chronic renal disease. *Am. J. Kidney Dis.* 32, S112–S119. doi:10.1053/ajkd.1998.v32.pm9820470

Ghayda, R. A., Han, C. H., Lee, K. H., Kim, J. S., Kim, S. E., Hong, S. H., et al. (2021). The effect of statins on mortality among patients with infection: Umbrella review of meta-analyses. *Eur. Rev. Med. Pharmacol. Sci.* 25, 2685–2695. doi:10. 26355/eurrev_202103_25432

the Center for Artificial Intelligence in Medicine (Grants CORPG3K0201 and CORPG3L0181) at Chang Gung Memorial Hospital for study design and monitor, data analysis, and data interpretation.

Conflict of interest

The authors declare that the research was conducted in the absence of any commercial or financial relationships that could be construed as a potential conflict of interest.

Publisher's note

All claims expressed in this article are solely those of the authors and do not necessarily represent those of their affiliated organizations, or those of the publisher, the editors, and the reviewers. Any product that may be evaluated in this article, or claim that may be made by its manufacturer, is not guaranteed or endorsed by the publisher.

Supplementary material

The Supplementary Material for this article can be found online at: https://www.frontiersin.org/articles/10.3389/fphar. 2022.996237/full#supplementary-material

Go, A. S., Chertow, G. M., Fan, D., McCulloch, C. E., and Hsu, C. Y. (2004). Chronic kidney disease and the risks of death, cardiovascular events, and hospitalization. *N. Engl. J. Med.* 351, 1296–1305. doi:10.1056/ NEJMoa041031

Goff, D., Jr, Lloyd-Jones, D. M., Bennett, G., Coady, S., D'Agostino, R. B., Gibbons, R., et al. (2014). 2013 ACC/AHA guideline on the assessment of cardiovascular risk: A report of the American College of Cardiology/American heart association task force on practice guidelines. *Circulation* 129, S49–S73. doi:10. 1161/01.cir.0000437741.48606.98

Gupta, R., Plantinga, L. C., Fink, N. E., Melamed, M. L., Coresh, J., Fox, C. S., et al. (2007). Statin use and sepsis events [corrected] in patients with chronic kidney disease. *JAMA* 297, 1455–1464. doi:10.1001/jama.297.13.1455

Hsieh, C. Y., Chen, C. H., Li, C. Y., and Lai, M. L. (2015). Validating the diagnosis of acute ischemic stroke in a National Health Insurance claims database. *J. Formos. Med. Assoc.* 114, 254–259. doi:10.1016/j.jfma.2013.09.009

Ishigami, J., Grams, M. E., Chang, A. R., Carrero, J. J., Coresh, J., and Matsushita, K. (2017). CKD and risk for hospitalization with infection: The atherosclerosis risk in communities (ARIC) study. Am. J. Kidney Dis. 69, 752–761. doi:10.1053/j.ajkd. 2016.09.018

James, M. T., Laupland, K. B., Tonelli, M., Manns, B. J., Culleton, B. F., Hemmelgarn, B. R., et al. (2008). Risk of bloodstream infection in patients with chronic kidney disease not treated with dialysis. *Arch. Intern. Med.* 168, 2333–2339. doi:10.1001/archinte.168.21.2333

Jankowski, J., Floege, J., Fliser, D., Bohm, M., and Marx, N. (2021). Cardiovascular disease in chronic kidney disease: Pathophysiological insights and therapeutic options. *Circulation* 143, 1157–1172. doi:10.1161/CIRCULATIONAHA.120. 050686

Lee, C. C., Lee, M. T. G., Hsu, T. C., Porta, L., Chang, S. S., Yo, C. H., et al. (2018). A population-based cohort study on the drug-specific effect of statins on sepsis outcome. *Chest* 153, 805–815. doi:10.1016/j.chest.2017.09.024

Levey, A. S., and Stevens, L. A. (2010). Estimating GFR using the CKD epidemiology collaboration (CKD-EPI) creatinine equation: More accurate GFR estimates, lower CKD prevalence estimates, and better risk predictions. *Am. J. Kidney Dis.* 55, 622–627. doi:10.1053/j.ajkd.2010.02.337

Masadeh, M., Mhaidat, N., Alzoubi, K., Al-Azzam, S., and Alnasser, Z. (2012). Antibacterial activity of statins: A comparative study of atorvastatin, simvastatin, and rosuvastatin. *Ann. Clin. Microbiol. Antimicrob.* 11, 13–15. doi:10.1186/1476-0711-11-13

Merx, M. W., Liehn, E. A., Janssens, U., Lutticken, R., Schrader, J., Hanrath, P., et al. (2004). HMG-CoA reductase inhibitor simvastatin profoundly improves survival in a murine model of sepsis. *Circulation* 109, 2560–2565. doi:10.1161/01.CIR.0000129774.09737.5B

Palmer, S. C., Craig, J. C., Navaneethan, S. D., Tonelli, M., Pellegrini, F., and Strippoli, G. F. M. (2012). Benefits and harms of statin therapy for persons with chronic kidney disease: A systematic review and meta-analysis. *Ann. Intern. Med.* 157, 263–275. doi:10.7326/0003-4819-157-4-201208210-00007

Palmer, S. C., Navaneethan, S. D., Craig, J. C., Johnson, D. W., Perkovic, V., Hegbrant, J., et al. (007784201). HMG CoA reductase inhibitors (statins) for people with chronic kidney disease not requiring dialysis. *Cochrane Database Syst. Rev.*, CD007784. doi:10.1002/14651858.CD007784.pub2

Ridker, P. M., Cannon, C. P., Morrow, D., Rifai, N., Rose, L. M., McCabe, C. H., et al. (2005). C-reactive protein levels and outcomes after statin therapy. *N. Engl. J. Med.* 352, 20–28. doi:10.1056/NEJMoa042378

Ridker, P. M., Danielson, E., Fonseca, F. A. H., Genest, J., Gotto, A. M., Kastelein, J. J. P., et al. (2008). Rosuvastatin to prevent vascular events in men and women with elevated C-reactive protein. *N. Engl. J. Med.* 359, 2195–2207. doi:10.1056/NEJMoa0807646

Saeed, O., Castagna, F., Agalliu, I., Xue, X., Patel, S. R., Rochlani, Y., et al. (2020). Statin use and in-hospital mortality in patients with diabetes mellitus and COVID-19. *J. Am. Heart Assoc.* 9, e018475. doi:10.1161/jaha.120.018475

Saran, R., Robinson, B., Abbott, K. C., Agodoa, L. Y. C., Albertus, P., Ayanian, J., et al. (2017). US renal data system 2016 annual data report: Epidemiology of kidney disease in the United States. *Am. J. Kidney Dis.* 69, A7–A8. doi:10.1053/j.ajkd.2016.12.004

Schurr, J. W., Wu, W., Smith-Hannah, A., Smith, C. J., and Barrera, R. (2016). Incidence of sepsis and mortality with prior exposure of HMG-COA reductase inhibitors in a surgical intensive care population. *Shock* 45, 10–15. doi:10.1097/ SHK.000000000000484 Shao, S. C., Chan, Y. Y., Kao Yang, Y. H., Lin, S. J., Hung, M. J., Chien, R. N., et al. (2019). The Chang Gung Research Database-A multi-institutional electronic medical records database for real-world epidemiological studies in Taiwan. *Pharmacoepidemiol. Drug Saf.* 28, 593–600. doi:10.1002/pds.4713

Thompson, S., James, M., Wiebe, N., Hemmelgarn, B., Manns, B., Klarenbach, S., et al. (2015). Cause of death in patients with reduced kidney function. *J. Am. Soc. Nephrol.* 26, 2504–2511. doi:10.1681/ASN.2014070714

Tonelli, M., Muntner, P., Lloyd, A., Manns, B. J., Klarenbach, S., Pannu, N., et al. (2012). Risk of coronary events in people with chronic kidney disease compared with those with diabetes: A population-level cohort study. *Lancet* 380, 807–814. doi:10.1016/S0140-6736(12)60572-8

Upadhyay, A., Earley, A., Lamont, J. L., Haynes, S., Wanner, C., and Balk, E. M. (2012). Lipid-lowering therapy in persons with chronic kidney disease: A systematic review and meta-analysis. *Ann. Intern. Med.* 157, 251–262. doi:10.7326/0003-4819-157-4-201208210-00005

van den Hoek, H. L., Bos, W. J., de Boer, A., and van de Garde, E. M. (2011). Statins and prevention of infections: Systematic review and meta-analysis of data from large randomised placebo controlled trials. *BMJ* 343, d7281. doi:10.1136/bmj. d7281

Wan, Y. D., Sun, T. W., Kan, Q. C., Guan, F. X., and Zhang, S. G. (2014). Effect of statin therapy on mortality from infection and sepsis: A meta-analysis of randomized and observational studies. *Crit. Care* 18, R71. doi:10.1186/cc13828

Wanner, C., Krane, V., Marz, W., Olschewski, M., Mann, J. F. E., Ruf, G., et al. (2005). Atorvastatin in patients with type 2 diabetes mellitus undergoing hemodialysis. *N. Engl. J. Med.* 353, 238–248. doi:10.1056/NEJMoa043545

Wanner, C., Krane, V., Marz, W., Olschewski, M., Mann, J. F. E., Ruf, G., et al. (2005). Atorvastatin in patients with type 2 diabetes mellitus undergoing hemodialysis. *N. Engl. J. Med.* 353, 238–248. doi:10.1056/NEJMoa043545

Wanner, C., Tonelli, M., and Cass, A. (2014). KDIGO clinical practice guideline for lipid management in CKD: Summary of recommendation statements and clinical approach to the patient. *Kidney Int.* 85, 1303–1309. doi:10.1038/ki.2014.31

Wu, C. S., Lai, M. S., Gau, S. S., Wang, S. C., and Tsai, H. J. (2014). Concordance between patient self-reports and claims data on clinical diagnoses, medication use, and health system utilization in Taiwan. *PLoS One* 9, e112257. doi:10.1371/journal. pone.0112257

Wu, K. S., Lin, P. C., Chen, Y. S., Pan, T. C., and Tang, P. L. (2021). The use of statins was associated with reduced COVID-19 mortality: A systematic review and meta-analysis. *Ann. Med.* 53, 874–884. doi:10.1080/07853890.2021. 1933165