
Check for updates

SYSTEMATIC REVIEW



Baseline results of a living systematic review for COVID-19

clinical trial registrations [version 1; peer review: 2 approved]

Brittany J. Maguire 1,2, Alistair R.D. McLean^{1,2}, Sumayyah Rashan 1,2, Emilia Sitsofe Antonio², Jayshree Bagaria¹, Zineb Bentounsi³, Matthew Brack^{1,2}, Fiona Caldwell¹, Verena Ilona Carrara^{2,4,5}, Barbara Wanjiru Citarella^{1,2}, Prabin Dahal^{1,2}, Vitalis Fambombi Feteh^{6,7}, Marius H.B. Guérin¹, Kalynn Kennon^{1,2}, Kathinka Bilton Lahaut⁸, Gerald Jamberi Makuka⁹, Roland Ngu^{1,2}, Sopuruchukwu Obiesie¹², Caitlin Richmond^{1,2}, Sauman Singh-Phulgenda^{1,2}, Samantha Strudwick^{1,2}, Carina S.B. Tyrrell^{10,11}, Austin Schwinn¹², David King¹², Paul N. Newton^{1,2,13}, Ric N. Price^{2,14,15}, Laura Merson^{1,2,16}, Kasia Stepniewska^{1,2}, Philippe J. Guérin^{1,2}

¹Infectious Diseases Data Observatory (IDDO), Oxford, UK

²Centre for Tropical Medicine and Global Health, Nuffield Department of Medicine, University of Oxford, Oxford, UK

³Nuffield Department of Orthopaedics, Rheumatology and Musculoskeletal Sciences, University of Oxford, Oxford, UK

⁴Shoklo Malaria Research Unit, Mahidol-Oxford University Research Unit, Mahidol University, Mae Sot, Tak, Thailand

⁵Institute of Global Health, Faculty of Medicine, University of Geneva, Geneva, Switzerland

⁶Nuffield Department of Medicine, Big Data Institute, University of Oxford, Oxford, UK

⁷Health and Human Development (2HD) Research Network, Douala, Cameroon

⁸Faculty of Medicine, University of Oslo, Oslo, Norway

⁹Muhimbili University of Health and Allied Sciences, Dar es Salaam, Tanzania

¹⁰Public Health England, London, UK

¹¹MRC Epidemiology Unit, University of Cambridge, Cambridge, UK

¹²Exaptive, Inc., Oklahoma City, Oklahoma, USA

¹³Lao-Oxford-Mahosot Hospital-Wellcome Research Unit (LOMWRU), Microbiology Laboratory, Mahosot Hospital, Vientiane, Lao People's Democratic Republic

¹⁴Global and Tropical Health Division, Menzies School of Health Research, Charles Darwin University, Darwin, NT, Australia ¹⁵Mahidol-Oxford Tropical Medicine Research Unit, Faculty of Tropical Medicine, Mahidol University, Bangkok, Thailand

¹⁶International Severe Acute Respiratory and Emerging Infection Consortium (ISARIC), Oxford, UK

v1	First published: 02 Jun 2020, 5:116 https://doi.org/10.12688/wellcomeopenres.15933.1	Open Peer Review					
	Latest published: 02 Jun 2020, 5:116 https://doi.org/10.12688/wellcomeopenres.15933.1	Reviewer Status 🗹 🗸					
	tract	Invited Reviewers					
was	kground: Since the coronavirus disease 2019 (COVID-19) outbreak first reported in December 2019, many independent trials have	1 2					

been planned that aim to answer similar questions. Tools allowing researchers to review studies already underway can facilitate collaboration, cooperation and harmonisation. The Infectious Diseases Data Observatory (IDDO) has undertaken a living systematic review (LSR) to provide an open, accessible and frequently updated resource summarising characteristics of COVID-19 study registrations.



Methods: Review of all eligible trial records identified by systematic searches as of 3 April 2020 and initial synthesis of clinical study characteristics were conducted. In partnership with Exaptive, an open access, cloud-based knowledge graph has been created using the results.

Results: There were 728 study registrations which met eligibility criteria and were still active. Median (25th, 75th percentile) sample size was 130 (60, 400) for all studies and 134 (70, 300) for RCTs. Eight lower middle and low income countries were represented among the planned recruitment sites. Overall 109 pharmacological interventions or advanced therapy medicinal products covering 23 drug categories were studied. Majority (57%, 62/109) of them were planned only in one study arm, either alone or in combination with other interventions. There were 49 distinct combinations studied with 90% (44/49) of them administered in only one or two study arms. The data and interactive platform are available at https://iddo.cognitive.city/. **Conclusions:** Baseline review highlighted that the majority of investigations in the first three months of the outbreak were small studies with unique treatment arms, likely to be unpowered to provide solid evidence. The continued work of this LSR will allow a more dependable overview of interventions tested, predict the likely strength of evidence generated, allow fast and informative filtering of relevant trials for specific user groups and provide the rapid guidance needed by investigators and funders to avoid duplication of efforts.

Keywords

Living systematic review, COVID-19, SARS2-CoV2, coronavirus, clinical trials, emerging infections



This article is included in the Coronavirus

(COVID-19) collection.

- 1. Julia C. Cutts ^(D), Burnet Institute, Melbourne, Australia
- 2. Arnav Agarwal (10), University of Toronto, Toronto, Canada

Any reports and responses or comments on the article can be found at the end of the article.

Corresponding author: Philippe J. Guérin (philippe.guerin@iddo.org)

Author roles: Maguire BJ: Data Curation, Investigation, Methodology, Project Administration, Supervision, Writing – Original Draft Preparation, Writing - Review & Editing; McLean ARD: Data Curation, Formal Analysis, Investigation, Validation, Visualization, Writing -Original Draft Preparation, Writing - Review & Editing; Rashan S: Data Curation, Investigation, Project Administration, Writing - Review & Editing: Antonio ES: Investigation. Writing - Review & Editing: Bagaria I: Investigation. Writing - Review & Editing: Bentounsi Z: Investigation, Writing - Review & Editing; Brack M: Investigation, Writing - Review & Editing; Caldwell F: Investigation, Writing - Review & Editing; Carrara VI: Investigation, Writing - Review & Editing; Citarella BW: Investigation, Writing - Review & Editing; Dahal P: Formal Analysis, Visualization, Writing - Original Draft Preparation, Writing - Review & Editing; Feteh VF: Investigation, Writing - Review & Editing; H.B. Guérin M: Investigation, Writing – Review & Editing; Kennon K: Data Curation, Software, Writing – Review & Editing; Bilton Lahaut K: Investigation, Writing - Review & Editing; Makuka GJ: Investigation, Writing - Review & Editing; Ngu R: Investigation, Writing - Review & Editing; Obiesie S: Investigation, Writing - Review & Editing; Richmond C: Investigation, Writing - Review & Editing; Singh-Phulgenda S: Investigation, Writing – Review & Editing; Strudwick S: Data Curation, Software, Writing – Review & Editing; Tyrrell CSB: Investigation, Writing – Review & Editing; Schwinn A: Software, Visualization, Writing – Review & Editing; King D: Software, Visualization, Writing - Review & Editing; Newton PN: Writing - Original Draft Preparation, Writing - Review & Editing; Price RN: Writing - Review & Editing; Merson L: Writing – Review & Editing; Stepniewska K: Formal Analysis, Validation, Visualization, Writing – Original Draft Preparation, Writing - Review & Editing; Guérin PJ: Conceptualization, Funding Acquisition, Writing - Original Draft Preparation, Writing - Review & Editing

Competing interests: No competing interests were disclosed.

Grant information: This work was supported by the Wellcome Trust through a Discretionary Award to PJG [203794] and by funding from the Bill and Melinda Gates Foundation (BMGF).

The funders had no role in study design, data collection and analysis, decision to publish, or preparation of the manuscript.

Copyright: © 2020 Maguire BJ *et al*. This is an open access article distributed under the terms of the Creative Commons Attribution License, which permits unrestricted use, distribution, and reproduction in any medium, provided the original work is properly cited.

How to cite this article: Maguire BJ, McLean ARD, Rashan S *et al.* **Baseline results of a living systematic review for COVID-19 clinical trial registrations [version 1; peer review: 2 approved]** Wellcome Open Research 2020, **5**:116 https://doi.org/10.12688/wellcomeopenres.15933.1

First published: 02 Jun 2020, 5:116 https://doi.org/10.12688/wellcomeopenres.15933.1

Introduction

The urgent need for immediate solutions to tackle public health emergencies of international concern undermines effective coordination and collaboration between researchers^{1,2}. Since the coronavirus disease 2019 (COVID-19) outbreak was reported in December 2019, a huge number of clinical studies have been initiated, firstly in China, South Korea, then subsequently in Europe, Japan, North America and Australia. The number of trials recorded in clinical trial registries is proliferating exponentially, with many independent research efforts designed to answer similar questions. Whilst multicentred trials can potentially improve generalisability of study results across widely divergent endemic settings, this requires comparable study designs and comparators. Conversely, independent trials with small sample sizes and underrepresentation of some patient populations limit the acquisition of substantive evidence to assess the effects and applicability of the many diagnostic methods, therapeutic and prophylactic strategies targeted to address the COVID-19 pandemic³. As the research landscape becomes increasingly saturated, better coordination in study design, dosing strategies and pooling data for subsequent metanalyses, are needed to ensure definitive answers can be translated into clinical practice as rapidly as possible. Tools that allow researchers to review the diversity of interventions already underway are critical in facilitating collaboration, harmonisation, partnerships and open access research.

Methods to distil the current research environment can help identify studies likely to be adequately powered to answer research questions, key research gaps that still need to be addressed, as well as duplication of efforts. Furthermore, as results accrue it becomes clear which scientific questions can only be addressed by pooling and standardising individual patient-level data across different trials. Since early 2000 there has been progressive demand from scientific journals and funders for investigators to register trials to monitor health research conducted on humans; over 21 registries are now available^{4–8}. Although trial registries do not capture all research conducted for a specific theme, they provide an accepted source and proxy of the volume of research either proposed or underway^{9,10}. To support these efforts and to provide clarity regarding study design, including objective measures of quality and power to generate reliable evidence of the safety, efficacy, and utility of interventions, a living systematic review permitting regular and maintained search updates of registered COVID-19 clinical trials is underway¹¹.

The primary objective of this living systematic review is to provide an open, accessible and frequently updated resource summarising the characteristics of COVID-19 clinical study registrations. Herein, we present the results of the baseline review of all eligible trial records identified by the systematic searches as of 3 April 2020 and initial synthesis of clinical study characteristics.

Methods

Protocol

details of the methodology and rationale for use of the living method.

Eligibility criteria

All clinical trial registrations either being planned, or currently underway to diagnose, treat or prevent COVID-19 were eligible for inclusion in the baseline results of this review. This included patients known to be infected with COVID-19 as well as healthy volunteers, healthcare workers or other patient populations where health related outcomes were assessed in the context of COVID-19. The review was not limited by outcome, language or intervention given the desire to capture all clinical trial registrations planning to or currently evaluating any COVID-19 diagnostic, prevention or treatment modality. Eligibility was not restricted to clinical trials only; no limitations on study design were applied so that all research and observational studies would be incorporated, including retrospective studies. All trial registry records included in the review are hereafter referred to as clinical 'study' registrations.

Information sources and search strategy

Formal searches for clinical trial registrations were conducted as detailed in the protocol publication¹² up until 23 March 2020. Due to heavy traffic on the World Health Organization (WHO) International Clinical Trials Registry Platform (ICTRP) which aggregates records from 17 country and regional trial registries⁴, on 24 March 2020 this central information source was no longer accessible to anyone outside of the WHO. A download of all COVID-19 trials from the ICTRP database was made available to us on 1 April 2020, and the latest export publicly available for download on 3 April which was derived using the search terms ((COVID-19) OR (novel coronavirus) OR (2019-ncov)) is the last search update used for inclusion in the baseline results of this review. The source registry records which supplemented all included studies identified through the WHO ICTRP, were accessed live on the dates of data extraction for each record and not from an archived version.

Search and update schedule

This article presents the baseline results of the systematic review. Searches for this living systematic review are performed weekly and updates to the review following data extraction of newly identified and included records will be made available via the IDDO COVID-19 Living Systematic Review Website as completed¹³. Searches and updates will continue for the foreseeable future during 2020. This article will be updated every 6 months. The rationale for the search schedule is provided in the study protocol¹².

Study records, data items and outcomes

The process for study selection and data for all eligible trial records were identified and extracted as per the published protocol in a standardised, pre-piloted REDCap database^{12,14,15}. This included automated imports of WHO ICTRP data using Trifacta® Wrangler (Trifacta Inc. USA), blinded screening of trial records for eligibility by at least two reviewers [BM, SR], and data entry of additional manual variables completed by one reviewer with each variable cross-checked for quality control

The living systematic review protocol was prospectively designed and published elsewhere¹², containing extensive

by a second reviewer. No records were excluded at the title level, each record was reviewed in its entirety either as reported in WHO ICTRP or the source registry before assessment of eligibility. All data items including their classifications, assumptions, rules and definitions for extraction are presented in the variable and data dictionaries available as extended data¹³. These data, along with all of the results data, analysis scripts and supplementary tables and figures have been deposited and are available from an open access repository or from the IDDO COVID-19 Living Systematic Review Website¹³.

Definitions of the study designs manually assigned to records in this review were as per the Cochrane Consumers & Communication Review Group Study Design Guide¹⁶. Interventional studies were categorised as 'randomised control trials (RCT)'; 'quasi-randomised trials'; or 'non-randomised interventional studies'. For observational and epidemiological research one of the following study designs were selected: 'cohort-study'; 'case report'; 'case series'; 'case-control'; 'cross-sectional'; or 'prognostic'. For any other study designs, including health services research, behavioural and social science studies, the category of 'other' was attributed. A final study design of 'diagnostic test accuracy' was assigned where the primary outcome was assessment of diagnostic methods. The World Bank list of economies (June 2019) was used for income classification of countries¹⁷.

The taxonomy of interventions was adapted from the initial categories designed by The CEBM Oxford COVID-19 Evidence Service¹⁸ and extended for any new treatments identified. At the highest level, interventions within each study arm were categorised as: "Pharmacological interventions"; "Traditional Chinese Medicine"; "Vaccine prevention"; "Vaccine treatment"; "Advanced therapy medicinal products (ATMP)" [defined as a gene therapy medicinal product; a somatic cell therapy medicinal product; or a tissue engineered product¹⁹]"; "Behavioural intervention" [including social science studies], "Placebo", "No Intervention" [where explicitly reported or zero details provided], "Standard of care " [where standard of care, routine treatment/therapy, best supportive care, general treatment, conventional treatment, standard treatment or related synonyms were explicitly reported], "Diagnostic intervention"; or "Others " [including nutritional supplements and enteral feeds; physiotherapy and exercise; physical therapies, such as renal replacement therapy; psychotherapies]. Pharmacological interventions and ATMP categories were further sub-classified in alignment with the CEBM taxonomy (see variable dictionary for further details)^{13,18}. Without available expertise and a lack of standards in the reporting, further examination of "Traditional Chinese Medicine" interventions was not undertaken.

The baseline data for this analysis were not supplemented by further details from the investigators regarding ambiguous registration details or unreported trial features.

Synthesis of results

Descriptive statistics were used to present the extracted data. Categorical variables were summarised with proportions and frequencies; continuous variables were summarised with totals, means, quartiles, minimums and maximums. Summary statistics and figures were produced using Stata 14.2 (StataCorp, College Station, TX, USA) and R software (version 3.6.3, The R Foundation for Statistical Computing, Vienna, Austria).

In partnership with Exaptive, an open access, cloud-based knowledge graph has been created using the baseline systematic review results^{20,21}. Leveraging Exaptive's virtual collaboration platform, the "Cognitive City", built upon a graph-based architecture at its core, uses the REDCap database from the living systematic review to allow stakeholders to query the data generated. Ongoing search updates are scheduled to be incorporated into this open, online, searchable tool as they become available.

Risk of bias

The living systematic review of registered trials does not address specific clinical questions. Baseline results are limited to the initial data extraction, descriptive analysis of trial characteristics and visualisation of clinical trial registry records. Accordingly, assessment of meta-biases or the strength of the body of evidence represented by included records are not relevant. In a first effort to distil the hierarchy of evidence being generated for COVID-19 interventions, registration details have been used to make a preliminary assessment of the strength and potential bias in relation to the design and intended execution within individual studies using the Oxford Centre for Evidence-Based Medicine 2011 Levels of Evidence²².

Results

Study selection

A total of 819 unique trial registry records were screened and assessed by at least two independent reviewers against the prespecified eligibility criteria. The PRISMA flow diagram and summary of the literature screening is provided in Figure 1. Of the 819 unique records, 29 records were excluded because they did not include COVID-19 patients, and were not conducted in the context of COVID-19. Of the 790 records that met eligibility, 62 clinical trials were cancelled after registration and therefore excluded from further analysis.

Study characteristics

The most common registered study design identified was randomised control trial (RCT), with 294 studies identified (Figure 2A). Other study designs frequently identified were: case series (N=109), non-randomised interventional studies (N=105), and cohort studies (N=98). There were relatively few studies classified as diagnostic test accuracy (N=26), case-control (N=23), cross-sectional (N=21), prognostic (N=17) or quasi-randomised (N=5). In total 29 (4%) studies did not contain sufficient information in the registry to determine the study design. A total of 435 studies involved a treatment intervention, 56 involved a diagnostic intervention and 38 involved a preventative intervention.

Most studies identified had proposed relatively small sample sizes; the median (25th, 75th percentile) sample size for all studies was 130 (60, 400). Reported sample sizes were generally low across all study designs, with median (25th, 75th percentile) sample sizes of 134 (70, 300) for RCTs and 60 (24, 120) for

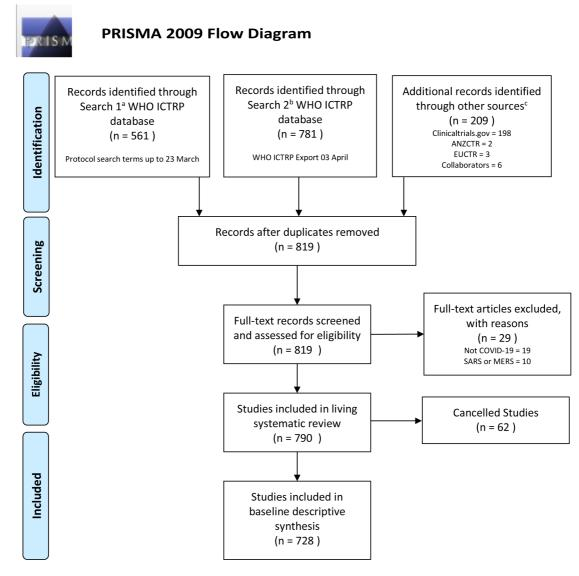


Figure 1. PRISMA Flow Diagram Living Systematic Review Registry Searches for Baseline Results at 3 April 2020. All de-duplicated records screened, assessment of eligibility, list of included records available as supplementary materials, see Data Availability. **a** Per protocol search terms of ((COVID-19) OR (coronav*) OR (*CoV-2) OR (nCoV*)) **b** Search terms as per only publicly available WHO ICTRP registry export of COVID-19 trials, compiled by WHO ICTRP using the terms ((COVID-19) OR (novel coronavirus) OR (2019-ncov)) **c** Other sources last searched as per protocol up to 31st March 2020. Abbreviations: WHO ICTRP, World Health Organization International Clinical Trials Registry Platform; ANZCTR, Australia New Zealand Clinical Trials Registry; EUCTR, European Clinical Trials Registry. The latest and previous versions of this figure are available as extended data¹³.

non-randomised interventional studies (Figure 2B). Cohort studies tended to have larger sample sizes with median (25th, 75th percentile) 245 (100, 800). Of the 728 included studies, 207 plan to assess a pharmacological intervention, 132 plan to assess a traditional Chinese medicine, 48 plan to assess an advanced therapy medicinal product; 39 plan to assess a diagnostic intervention and 28 trials plan to assess a behavioural intervention. There were six studies identified in this search planning to assess a vaccine treatment. Reviewers considered 317 (44%)

of studies to be level 2 on the Oxford CEBM levels of evidence scale, 188 (26%) level 3; 216 (30%) level 4 and 7 (1%) level 5. At the time of data extraction, 54% (392) of identified studies were registered as currently recruiting participants.

Planned location of studies. The majority of registered studies (74%, 527/728) involved a single study site with only 25% (185/728) of studies planning to recruit participants from multiple sites in the same country and 2% (16/728) of studies planning to recruit participants from multiple countries.

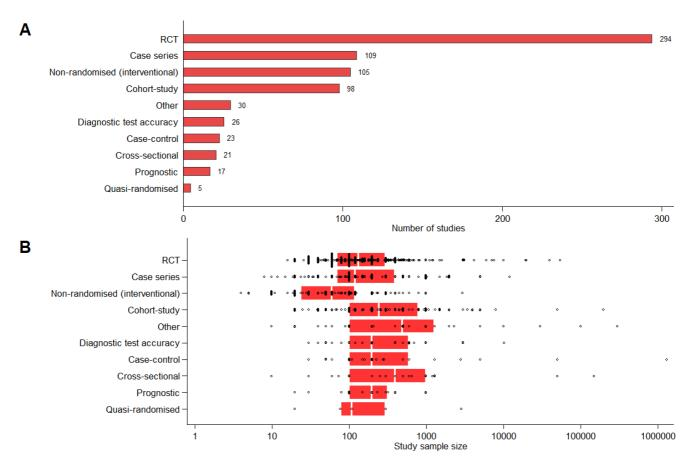


Figure 2. (**A**) Number of studies and (**B**) planned sample size by design type. Planned sample size was unknown for two non-randomised (interventional) studies and 1 other study. Each black circle denotes one trial; red box denotes 25th and 75th percentiles; vertical white line indicates the median. The latest and previous versions of this figure are available as extended data¹³.

The vast majority of registered studies (80%, 581/728) planned to recruit participants from China (Figure 3). Only four studies included in the review included sites located in low income or lower middle income countries, with only 17% (8/47) of lower middle income countries. Conversely, 35% (28/80) of high income countries and 30% (14/47) of upper middleincome countries were represented by proposed recruitment sites.

Eligible populations. Discerning whether at-risk populations were eligible for inclusion in the study was not always possible from the registry information (Supplementary Table 1 – see extended data¹³). Of the risk groups investigated, 365 (50%) studies explicitly reported planned exclusion of pregnant women, 9 (1.2%) studies planned inclusion of pregnant women, and for the remaining 354 (49%) studies there was insufficient information to classify the study. A total of 110 (15%) studies planned to include children (<18 years), in 491 (67%) studies there was insufficient information and in 127 (17%) studies there was insufficient information on age eligibility. Most study registrations contained insufficient information

to classify the eligibility of patients with: diabetes mellitus (94% unknown); HIV (84% unknown); immunocompromised condition (82%); chronic lung disease or moderate to severe asthma (82%); hypertension (96%); serious heart conditions (77%); severe obesity (99%).

Study arms and planned sample size by type of Intervention. In total there were 389 study arms assessing a pharmacological intervention or ATMP, with the majority coming from RCTs (297, 76%). Among RCTs, quasi-randomised, cohort/non-randomised, case series and case-control studies (385 arms), the most common types of pharmacological interventions were antivirals (164 arms, 43%), antimalarials (76 arms, 20%), ATMPs (60 arms, 16%), and monoclonal antibodies (31 arms, 8%). For full list see Table 1.

Number of patients planned to be enrolled were available for 63% of study arms (244/385) with median (IQR, Range) of 40 (20–80, 4 – 10000) participants with highest sample sizes planned in RCTs. Irrespective of study design the most commonly reported intervention was antivirals, while the largest sample size was planned for antimalarials (Figure 4).

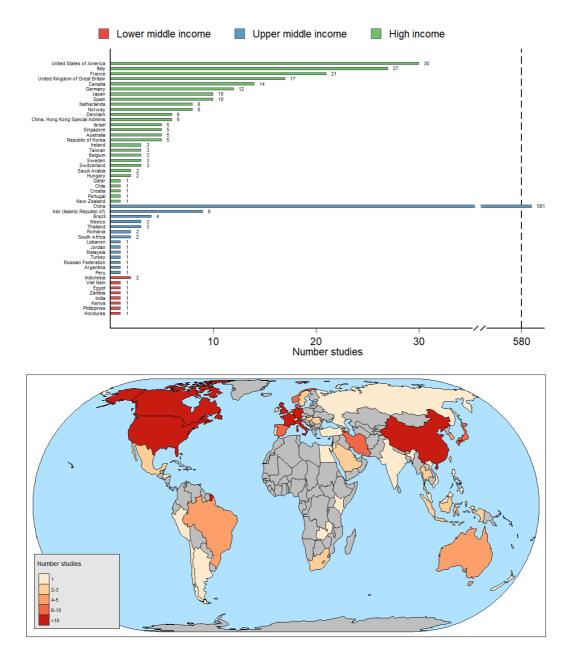


Figure 3. Number of registered studies planning to recruit participants in each country. Note the break in the x axis between 40 and 580. The latest and previous versions of this figure are available as extended data¹³.

Pharmacological and ATMP Interventions assessed in RCTs

Of the 178 randomised control trials, there were a total of 293 arms assessing 80 pharmacological and ATMP interventions (Table 1). Among RCTs, the most commonly used drug categories were antivirals (134 arms in 70 trials), antimalarials (64 arms in 44 trials), ATMP (Advanced Therapy Medicinal Products) (38 arms in 29 trials) and monoclonal antibodies (22 arms in 16 trials). Among antivirals assessed in RCTs, ritonavir featured in the most arms (56 arms in 33 trials with an overall

planned sample size of at least 2,905 patients) followed by lopinavir (50 arms in 32 trials with an overall planned sample size of at least 3,130 patients) and interferons (36 arms in 24 trials, with an overall planned sample size of at least 2,142 patients). The two antimalarials assessed were hydroxychloroquine (46 arms in 33 trials, planned sample size of 13,549 patients) and chloroquine (19 arms in 17 trials, planned sample size of 11,216 patients). Of the ATMPs assessed in RCTs, the most frequently assessed were convalescent plasma treatment (7 arms in 7 trials, planned sample size of 345),

 Table 1. Summary of pharmacological and ATMP interventions studied in case series, case-control, cohort/non-randomised, quasi-randomised and randomised studies. The latest and previous versions of this table are available as extended data¹³.

Drug Name	Number of studies	Number of arms	Number of arms with Sample Size	Sample Size Total	Median	IQR	Range	Number of arms with combination therapy
Case Series								
ALL	4	4	4	110	25	20 - 35	20 - 40	
ATMP	2	2	2	70	35	30 - 40	30 - 40	
Mesenchymal Stem Cells	1	1	1	30	30			
Aerosol inhalation of vMIP: viral macrophage inflammatory protein	1	1	1	40	40			
Non-malarial antiparasitic	1	1	1	20	20			
Suramin sodium	1	1	1	20	20			
Protease Inhibitor	1	1	1	20	20			
Ulinastatin	1	1	1	20	20			
Case-Cotrol Studies								
ALL	2	3						
Angiotensin receptor modulator	1	1						
ACE inhibitor	1	1						
Monoclonal antibodies	1	2						
Siltuximab	1	2						
Cohort / Non-randomised Studies								
ALL	57	78	62	3330	25	10 - 59	4 - 500	
АТМР	16	19	17	634	10	10 - 30	5 - 300	
Mesenchymal Stem Cells	5	6	6	150	17	10 - 30	10 - 66	
Covalescent plasma treatment	4	4	4	99	20	10 - 39.5	10 - 49	
Immunoglobulin from cured patients	2	3	1	5	5			
CAStem cells	1	1	1	20	20			
Umbilical Cord Mesenchymal Stem Cells	1	1	1	10	10			
Umbilical cord Wharton Jelly derived mesenchymal stem cells	1	1	1	5	5			
Interferon a1b	1	1	1	300	300			
gamma-Globulin	1	1	1	5	5	5		
Mechanical preventive anticoagulation	1	1	1	40	40			
Antibiotic	1	1						1
Ceftriaxone	1	1						1
Anticoagulant	1	1	1	80	80			
Heparin	1	1	1	80	80			
Antifungal	1	1	1	80	80			
Prophylactic antifungal therapy	1	1	1	130	130			
Antimalarial	9	11	10	397	38	14 - 59	10 - 100	4
Chloroquine	4	6	6	252	37	10 - 59	10 - 100	1
Hydroxychloroquine	5	5	4	145	38	22.5 - 50	20 - 50	3
Antioxidant	1	1	1	500	500			

Drug Name	Number of studies	Number of arms	Number of arms with Sample Size	Sample Size Total	Median	IQR	Range	Number of arms with combination therapy
Vitamin C	1	1	1	500	500			
Antiviral	21	30	25	914	20	10 - 50	4 - 196	19
Ritonavir	13	18	16	740	46	17 - 59.5	10 - 196	18
Lopinavir	10	15	13	709	50	20 - 60	14 - 196	15
Interferons	6	9	7	348	20	10 - 60	10 - 196	6
Azvudine	3	3	3	80	30	10 - 40	10 - 40	
Danoprevir	3	3	3	31	10	10 - 11	10 - 11	3
Oseltamivir	2	2	2	70	35	20 - 50	20 - 50	2
Tenofovir	1	1	1	60	60			1
LL-37 antiviral peptide	1	1	1	10	10			
Umifenovir	1	1	1	196	196			1
Favipiravir	1	1	1	50	50			
Azatanavir	1	1	1	50	50			1
Novaferon	1	1	1	10	10			
Fludase	1	1	1	4	4			
Emtricitabine	1	1	1	60	60			1
Remdesivir	1	1						
Corticosteroids	3	3	3	122	50	20 - 52	20 - 52	1
Corticosteroid_not specified	2	2	2	72	36	20 - 52	20 - 52	1
Glucocorticoid	1	1	1	50	50			
Immunostimulatory	1	1						1
Thymosin	1	1						1
Immunosuppressive	1	1						
Fingolimod	1	1						
Monoclonal antibodies	7	7	4	500	40	20 - 230	20 - 400	2
Tocilizumab	3	3	2	460	230	60 - 400	60 - 400	
Bevacizumab	1	1	1	20	20			
Eculizumab	1	1						1
Sarilumab	1	1						
Mepolizumab	1	1	1	20	20			1
Non-specific anti-inflammatory or immunosuppressive	4	5	1	16	16			1
Baricitinib	2	2						1
Escin	1	1						
Jacketinib hydrochloride	1	1	1	16	16			
Sodium Escinate	1	1						
Pulmonary arterial hypertension agent	1	1	1	10	10			
Sildenafil citrate	1	1	1	10	10			
Sigma receptor modulator	1	1						
Noscapine	1	1						
Unable to classify	2	3	3	226	48	48 - 130	48 - 130	
drug intervention	1	2	2	96	48	48 - 48	48 - 48	

Drug Name	Number of studies	Number of arms	Number of arms with Sample Size	Sample Size Total	Median	IQR	Range	Number of arms with combination therapy
diagnostic antifungal therapy	1	1	1	130	130			
Quasi-randomised Stuides								
ALL	2	2	2	204	102	54 - 150	54 - 150	
АТМР	1	1	1	150	150			
Micro-ecological preparation	1	1	1	150	150			
Antimalarial	1	1	1	54	54			
Hydroxychloroquine	1	1	1	54	54			
Randomised Controlled Trials								
ALL	178	293	173	38445	50	30 - 90	10 - 10000	
АТМР	29	38	29	1072	30	16 - 50	10 - 100	2
NK Cells	3	7	1	10	10	10 - 10	10 - 10	
Umbilical Cord Mesenchymal Stem Cells	6	7	6	151	30	16 - 30	15 - 30	1
Covalescent plasma treatment	7	7	7	345	50	25 - 75	15 - 100	
Mesenchymal Stem Cells	5	5	5	178	35	13 - 60	10 - 60	1
Standard Plasma	3	3	3	155	50	30 - 75	30 - 75	
Human menstrual blood-derived stem cells	1	2	2	28	14	10 - 18	10 - 18	
Umbilical cord blood mononuclear cells	1	1	1	15	15			
Immunoglobulin from cured patients	1	1						
Cell exosomes	1	1	1	30	30			1
rhG-CSF	1	1	1	100	100			
Interleukin-2	1	1	1	40	40			
Inactivated Mycobacterium vaccine	1	1	1	30	30			
Umbilical cord Wharton Jelly derived mesenchymal stem cells	1	1	1	20	20			
Stem Cell Educator	1	1						
Angiotensin receptor modulator	2	2	2	390	195	100 - 290	100 - 290	
Losartan	2	2	2	390	195	100 - 290	100 - 290	
Anti-gout	2	2	1	3000	3000			
Colchicine	2	2	1	3000	3000			
Antiallergic	2	2	2	80	40	30 - 50	30 - 50	1
Tranilast	1	1	1	30	30			
Ebastine	1	1	1	50	50			1
Antibiotic	5	5	1	260	260			4
Azithromycin	4	4		0				4
Carriomycin	1	1	1	260	260			
Anticoagulant	2	2	2	60	30	30 - 30	30 - 30	
Enoxaparin Sodium	2	2	2	60	30	30 - 30	30 - 30	
Antifungal	1	1						
Itraconazole	1	1						
Antimalarial	44	64	29	24765	56	50 - 180	40 - 10000	19

Drug Name	Number of studies	Number of arms	Number of arms with Sample Size	Sample Size Total	Median	IQR	Range	Number of arms with combination therapy
Hydroxychloroquine			13549	100	50 - 558 40 - 1000		15	
Chloroquine	17	19	14	11216	50	40 - 150	40 - 10000	5
Antioxidant	6	6	4	601	116	32 - 268.5	30 - 340	1
Vitamin C	4	4	2	370	185	30 - 340	30 - 340	1
Alpha-lipoic acid	2	2	2	231	116	34 - 197	34 - 197	
Antiviral	70	134	75	6950	50	30 - 116	10 - 620	74
Ritonavir	33	56	29	2905	42	30 - 80	10 - 620	54
Lopinavir	32	50	28	3130	50	30 - 82	10 - 620	49
Interferons	24	36	20	2142	63	36 - 134.5	10 - 620	27
Favipiravir	11	19	15	655	30	20 - 50	10 - 120	6
Umifenovir	13	18	9	1005	80	50 - 190	15 - 260	7
Remdesivir	10	15	2	906	453	286 - 620	286 - 620	
Oseltamivir	3	9						7
Darunavir	3	5	1	40	40			5
Ribavirin	3	5	5	186	36	15 - 36	15 - 84	5
Novaferon	2	4	4	300	55	30 - 120	30 - 160	1
ASC09	3	3	1	80	80			3
Baloxavir marboxil	2	2	2	20	10	10 - 10	10 - 10	
Sofosbuvir	2	2	1	35	35			2
Cobicistat	1	1						1
Daclastavir	1	1	1	35	35			1
Danoprevir	1	1	1	30	30			1
Triazavirin	1	1	1	120	120			
Azvudine	1	1	1	10	10			
Ledispavir	1	1						1
Corticosteroids	8	11	4	224	63	37 - 75	24 - 75	2
Corticosteroid_not specified	7	10	4	224	63	37 - 75	24 - 75	2
Dexamethasone	1	1						
Herbal Syrup	1	1	1	75	75			1
Corostop	1	1	1	75	75			1
Coroguard	1	1	1	75	75			1
Immunostimulatory	5	8	5	160	40	20 - 40	20 - 40	2
Thymosin	3	5	4	140	40	30 - 40	20 - 40	2
Leukine	1	2						
Polyinosinic-polycytidylic acid	1	1	1	20	20			
Immunosuppressive	2	2						1
Thalidomide	2	2						1
Kinase inhibitor	1	1	1	35	35			1
Ruxolitinib	1	1	1	35	35			1
Monoclonal antibodies	16	22	10	472	30	30 - 90	18 - 94	3
Tocilizumab	6	9	5	334	90	30 - 90	30 - 94	2
Sarilumab	5	6						

Drug Name	Number of studies	Number of arms	Number of arms with Sample Size	Sample Size Total	Median	IQR	Range	Number of arms with combination therapy
Tozumab	1	1	1	30	30			1
Bevacizumab	1	1						
PD-1 blocking antibody	1	1						
Emapalumab	1	1	1	18	18			
Adalimumab	1	1	1	30	30			
Adamumab(Qletli)	1	1	1	30	30			1
Camrelizumab	1	1	1	40	40			
Ixekizumab	1	1	1	20	20			
Mucolytic agent	3	4	3	166	68	30 - 68	30 - 68	1
Acetylcysteine	2	3	3	166	68	30 - 68	30 - 68	
Bromhexine hydrochloride	1	1						1
NSAIDs	1	1						
Nonsteroidal anti-inflammatory drug	1	1						
Non-specific anti-inflammatory or immunosuppressive	9	10	9	390	20	18 - 30	10 - 147	1
Pirfenidone	3	3	3	187	20	20 - 147	20 - 147	
Sodium Escinate	1	2	2	40	20	10 - 30	10 - 30	
Anakinra	2	2	1	18	18			
Diammonium glycyrrhizinate	1	1	1	30	30			1
Macrophages suppression therapy	1	1	1	15	15			
Leflunomile	1	1	1	100	100			
Protease Inhibitor	1	1	1	50	50			
Ulinastatin	1	1	1	50	50			
Unable to classify	5	5	4	430	95	15 - 200	10 - 230	
Hydrogen peroxide	1	1	1	20	20			
Bismuth potassium citrate	1	1	1	170	170			
Dipyridamole	1	1	1	230	230			
Aviptadil	1	1		0				
Hormone	1	1	1	10	10			

Table includes 230 therapeutic studies with 354 study arms and 13 prevention studies with 26 arms. Four interventions with inhaled gases and one palliative care intervention (Dexmedetomidine) are excluded.

umbilical cord mesenchymal stem cells (7 arms in 6 trials, planned sample size of 151), and mesenchymal stem cells (5 arms in 5 trials, planned sample size of 178). In total, 83 treatment arms in 52 studies included 38 different combinations of pharmacological or ATMP interventions (Table 2). The most frequent combination of treatments to appear in RCT study arms was lopinavir/ritonavir (20 arms in 19 trials, planned sample size of at least 1,618 patients) alone; or combined with interferons (12 arms in 7 trials, planned sample size of at least 826 patients) or Hydroxychloroquine

(4 arms in 4 trials, unknown sample size); or Hydroxychloroquine/Azithromycin (3 arms in 3 trials, unknown sample size). All other drug combinations were studied only in 2 (10 combinations, 26%) or 1 (24 combinations, 63%) study arm(s).

Reducing the fragmentation of results via graph-based data structures

Robust extraction of the results described above was hindered by the incompatible and inconsistent data fields, categorisation, and naming conventions across the many source trial

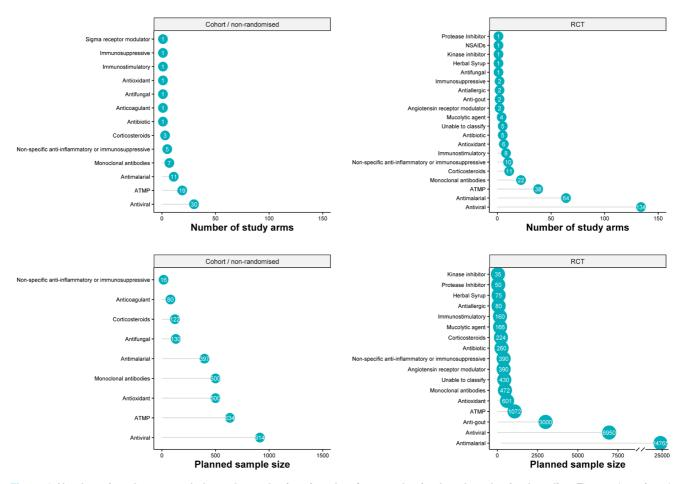


Figure 4. Number of study arms and planned sample sizes in cohort/non-randomised, and randomised studies. The number of study arms assessing each of the drug interventions is presented in upper panels. Planned sample size is presented in lower panels. The x-axis ranges are different for bottom panels with discontinuous x-axis at 8,000 for the bottom right panel. The number inside the dots present the number of arms (upper panels) and planned sample size (lower panels). Abbreviations: ATMP = Advanced Therapy Medical Products; RCT = Randomised controlled trial. The latest and previous versions of this figure are available as extended data¹³.

registries. This lack of harmonisation limits the fidelity of results pooled across these sources. To overcome this and ensure reliable results, we implemented manual review of source registry records, further data extraction, and data harmonisation. This process of harmonisation has further enabled mapping of the results to a graph-based data structure that links data across key variables.

Data have been linked to support structured comparison of data, making results easier to visualise and interpret. Using the example of drug naming conventions, Figure 5a shows the highly fragmented outputs of raw drug names extracted from WHO ICTRP, compared to the harmonised network enabled by the standardised categorisation of the IDDO COVID systematic review data in Figures 5b and 5c.

Multiple interactive dashboards are built on top of the graph database to provide a simple interface to query the repository of clinical study data. More advanced interactive network visualizations allow for ad-hoc exploration of the underlying data. Data can be searched and filtered to exploit patterns based on the open meta-data generated by the systematic review, including type of interventions, treatment arms, study design, sample size, country, registry source, and strength of evidence, to find relevant trials that fit their specific criteria. The data and interactive platform are available at https://iddo.cognitive.city/²¹.

Discussion

The COVID-19 clinical trial landscape is highly dynamic, changing on a daily basis. We present a comprehensive review of all registered trials up until 3 April 2020. The results highlight an unprecedented amount of research planned in a remarkably short period of time. While the mobilisation of the scientific community is admirable, this review illustrates a lack of coordination and duplication of effort that will ultimately delay

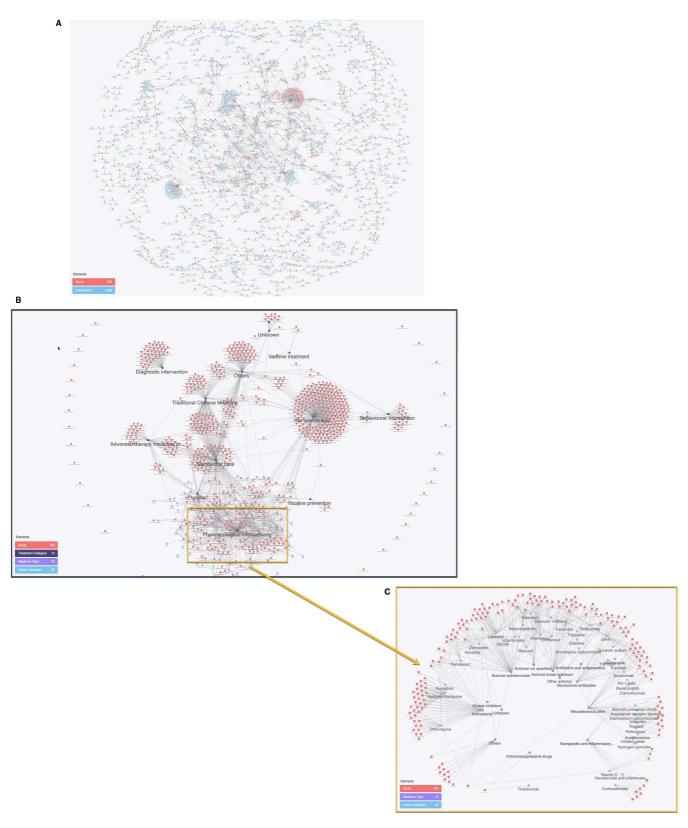


Figure 5. (**A**) Cognitive City showing graph network of intervention and trial from raw WHO ICTRP data. The network is highly disconnected due to the high number of redundant interventions that result from an uncontrolled vocabulary. (**B**) Cognitive City showing graph network of intervention and trial using standardised IDDO COVID living systematic review data and (**C**) Cognitive City sub-graph of 5b with intervention and trial using standardised data, for any trial with at least 1 pharmacological intervention arm. The network is highly connected due to the controlled intervention vocabulary and ontology. The latest and previous versions of this figure are available as extended data¹³.

Table 2. Summary of drug combinations studied in case series, case-control, cohort/non-randomised, quasi-randomised and randomised studies. The latest and previous versions of this table are available as extended data¹³.

			Number of arms	Sample Size			
Drug Name	Number of studies	Number of arms	with sample size	Total	Median	IQR	Range
Cohort / Non-randomised Studies						1	
Antivirals	9	13					
Lopinavir/Ritonavir	4	6	5	173	20	20 - 59	14 - 60
Danoprevir/Ritonavir	2	2	2	20	10	10 - 10	10 - 10
Interferons/Lopinavir/Ritonavir	2	2	2	101	51	41 - 60	41 - 60
Danoprevir/Interferons/Ritonavir	1	1	1	11	11		
Emtricitabine/Lopinavir/Ritonavir/Tenofovir	1	1	1	60	60		
Interferons/Lopinavir/Ritonavir/Umifenovir	1	1	1	196	196		
Antiviral/Antimalarial	4	4					
Azatanavir/Lopinavir/Ritonavir/Hydroxychloroquine	1	1	1	50	50		
Interferons/Lopinavir/Oseltamivir/Hydroxychloroquine	1	1	1	20	20		
Lopinavir/Oseltamivir/Ritonavir/Hydroxychloroquine	1	1	1	50	50		
Lopinavir/Ritonavir/Chloroquine	1	1	1	59	59		
Antiviral/Immunostimulatory	1	1					
Interferons/Thymosin	1	1					
Antiviral/Non-specific anti-inflammatory or immunosuppressive	1	1					
Lopinavir/Ritonavir/Baricitinib	1	1					
Monoclonal antibodies/Antibiotic	1	11					
Ceftriaxone/Eculizumab	1	1					
Mepolizumap/Corticosteroid_not specified	1	1	1	20	20		
Randomised Controlled Trials							
Antivirals	34	53					
Lopinavir/Ritonavir	19	20	14	1618	50	30 - 80	10 - 620
Interferons/Lopinavir/Ritonavir	7	12	6	826	56	10 - 75	10 - 620
ASC09/Ritonavir	2	2	1	80	80		
Interferons/Lopinavir	2	2	2	282	141	50 - 232	50 - 232
Interferons/Lopinavir/Ribavirin/Ritonavir	2	2	2	120	60	36 - 84	36 - 84
Interferons/Ribavirin	2	2	2	51	26	15 - 36	15 - 36
Interferons/Umifenovir	2	2					
Lopinavir/Oseltamivir/Ritonavir	1	2					
ASC09/Oseltamivir	1	1					
Cobicistat/Darunavir	1	1					
Daclastavir/Sofosbuvir	1	1	1	35			
Danoprevir/Ritonavir	1	1	1	30			
Favipiravir/Lopinavir/Ritonavir	1	1					
Interferons/Ritonavir	1	1	1	116			
Lopinavir/Novaferon/Ritonavir	1	1	1	30			
Oseltamivir/Ritonavir	1	1					

			Number of arms	Sample Size			
Drug Name	Number of studies	Number of arms	with sample size	Total	Median	IQR	Range
Ribavirin/Umifenovir	1	1	1	15			
Antiviral/Antimalarial	7	13					
Lopinavir/Ritonavir/Hydroxychloroquine	4	4					
Darunavir/Oseltamivir/Ritonavir/Hydroxychloroquine	1	2					
Favipiravir/Chloroquine	2	2	2	100	50	50 - 50	50 - 50
Interferons/Lopinavir/Ritonavir/Hydroxychloroquine	2	2					
Darunavir/Favipiravir/Ritonavir/Hydroxychloroquine	1	1					
Ledispavir/Lopinavir/Ritonavir/Hydroxychloroquine	1	1					
Oseltamivir/Hydroxychloroquine	1	1					
Antiviral/Immunostimulatory	1	2					
Darunavir/Thymosin	1	1	1	40	40		
Lopinavir/Ritonavir/Thymosin	1	1	1	40	40		
Antiviral/Monoclonal antibodies	2	2					
Favipiravir/Tocilizumab	2	2	2	180	90	90 - 90	90 - 90
Antiviral/Antiallergic	1	1					
Ebastine/Interferons/Lopinavir	1	1	1	50	50		
Antiviral/Corticosteroids	1	1					
Interferons/Umifenovir/Corticosteroid_not specified	1	1					
Antiviral/Mucolytic agent	1	1					
Interferons/Umifenovir/Bromhexine hydrochloride	1	1					
Antiviral/Corticosteroids/Immunosuppressive	1	1					
Interferons/Umifenovir/Corticosteroid_ns/Thalidomide	1	1					
Antimalarial/Antibiotic	1	4					
Hydroxychloroquine/Azithromycin	3	3					
Chloroquine/Azithromycin	1	1					
ATMPs	4	1					
Cell exosomes/Umbilical Cord Mesenchymal Stem Cells	1	1	1	30	30		
ATMP/Kinase inhibitor	1	1					
Mesenchymal Stem Cells/Ruxolitinib	1	1	1	35	35		
Monoclonal antibodies	1	1					
Adamumab(Qletli)/Tozumab	1	1	1	30	30		
Antioxidant/Non-specific anti-inflammatory or immunosuppressive	1	1					
Vitamin C/Diammonium glycyrrhizinate	1	1	1	30	30		
Herbal Syrup	1	1					
Coroguard/Corostop	1	1	1	75	75		

Table includes 66 therapeutic studies with 102 study arms and 2 prevention studies with 2 arms. No combinations were reported in case series, case-control or quasi-randomised studies.

Planned numbers of patients to be enrolled in treatment arms were small across the majority of studies, even in RCTs (median = 134; 25^{th} , 75^{th} percentile = 70, 300). It is difficult to comment on any individual studies in the review as they varied with respect to objectives and patient populations but small trials may not achieve sufficient power to detect clinically relevant treatment effects. For example, detection of 25% reduction in mortality with 80% power would require 2005, 906, 540, 356 or 247 patients in each arm assuming 10, 20, 30, 40, 50% mortality rate in the control arm, respectively. Similarly large sample sizes are needed for the assessment of improvement on the 7-level COVID Ordinal Outcomes Scale. It has been estimated that, 1128, 342, 160, 117 patients per arm are needed to ensure 80% power to detect an odds ratio of 1.25, 1.5, 1.75, 2.0 for improvement on the outcome on COVID Ordinal Outcomes Scale by day 15²³. These estimates were derived based on the distribution of outcomes in the population studied and will not apply to all settings but sample sizes of similar magnitude may be expected. A significant reduction in the sample size needed may be achieved through the adaptive approach to study design²⁴, appropriate covariate adjustment^{25,26} and the use of an ordinal rather than binary outcome²⁷ and a number of studies with such designs have been recently planned/started.

While many studies are testing pharmacological treatment (n=204/728), a large number of trials (n=132/728) are testing traditional medicines, especially in China. A limited number of studies are testing diagnostic tools or are observing social parameters affected by the pandemic. Expectedly at this early stage of the research, very few vaccine trials were reported. The vast majority of studies are planning to recruit participants from high income and upper middle income countries, with only four studies planning to recruit participants from lower middle income and low middle income countries. This observed imbalance may reflect both challenges in funding mobilisation and the epidemiological pattern of the diseases of these regions. However, interpretation of this finding is nuanced as the number of trials from resource limited settings has increased over recent weeks. Similarly, focus areas and interventions for research are expected to change as research priorities evolve. This comprehensive analysis of data reported in trial registrations could help to identify research gaps and duplication, as well as guide funding priorities.

As with research on other novel interventions, vulnerable populations such as pregnant women, children or patients with co-morbidities are often excluded from trials and thus are under or unrepresented. Only nine studies indicated that pregnant women were eligible for inclusion. Reliable assessment of the inclusion of vulnerable populations among registered studies was hampered by the limited information included in study registries. The eligibility of pregnant women was unknown in roughly half of studies and the eligibility of the other at-risk groups was unable to be ascertained from the study registry in over 75% of registered studies.

Medical product quality

These data provide vital evidence for understanding the rapidly changing landscape for what efficacious medical products will hopefully soon be available for the management of COVID-19 infection. As such evidence accrues, without global planning for production, distribution logistics, post-market surveillance, and actively detecting and acting on the inevitable substandard and falsified products, we risk a global crisis in access to and quality of anti-COVID medicines. Up to 7.8 billion people will be in dire need of a limited supply²⁸. There has already been a deluge of public health problems from quackery to substandard and falsified products, such as chloroquine, masks, diagnostic tests, 'vaccines' and hand sanitiser (see IDDO Medicine Quality Monitoring Globe)^{28,29}. A 'living' system will help identify the most promising medical product interventions to prompt crucial pro-active planning for coordinated production and logistics for equitable access, optimal and appropriate prevent, detect and respond monitoring of product quality³⁰ and trials of portable devices for empowering post-market surveillance³¹.

Limitations and challenges

Although two individuals (at least one of whom was a medical doctor) reviewed each included trial record, extraction of manual variables was not blinded. Any changes made during extraction to the reported values such as study design categorisation were made on review of the totality of information provided within the entire registry record. While the rationale of the WHO International Standards for Clinical Trial Registries is undisputed³², our review highlights substantial heterogeneity, inconsistencies and perceived errors in the recorded information across source country and regional registries. For example, as different trial registries have different classification systems for study design, there were 76 unique descriptions of study design as collected by the WHO ICTRP, with 66 studies containing no information. To allow a common classification scheme for comparisons across registries, each study was manually reattributed to one of 11 study design categories. Inevitably there is a degree of subjectivity in this process leading to possible errors in classification within our database; however, this was minimised by ensuring that all categorical attributes were clearly and prospectively standardised, defined and documented prior to extraction. Other explanations for observed inconsistencies in the original reported registrations include language barriers preventing accurate completion of study registrations in English, human error inherent in urgent registration during the pandemic, poor understanding of the terminology, and intentionally vague or poor reporting of information. While the current WHO International Standards for Clinical Trial Registries outlines minimum reporting guidance of what should be collected in registration records, consensus on how these details are collected limits the current utility of this information source alone. For this reason, caution should be raised

ing the raw WHO ICTRP registry data. Without harmonisation of data fields and common taxonomies and definitions, records across different source registries do not align.

Sustainability and future work

As a living systematic review, weekly search updates are being conducted and have already identified more than 2,000 additional clinical trials registered since the 3 April 2020, that are being conducted in the context of COVID-19 (as at 26 May 2020). Cancellations also add to the constant flux in the number of registrations, with almost 10% of registered studies being cancelled before commencement; the majority of these occurred in China where a decline of COVID-19 cases has resulted in few patients eligible for enrolment. This further emphasises the need for collaboration particularly within countries and regions as many isolated trials initiated will similarly encounter a lack of patients available for enrolment as the outbreak's infectivity changes over time. The WHO ICTRP was used as the primary source for this baseline review and while 3 source registries were also formally searched manually, some relevant study records from other registries published prior to our search cut-off date were not yet accounted for in the available WHO ICTRP export. As an example, while analysing the baseline results we were made aware of an additional 107 clinical trials in the Iranian Registry of Clinical Trials (IRCT) that were not reflected in WHO ICTRP and are therefore not included in this analysis^{33,34}. Almost six months after COVID-19 was identified, the expansion of clinical research is far from slowing. Hence a living systematic review method is appropriate and sustained updates will be necessary for the foreseeable future. Ongoing search updates are scheduled to be incorporated into the open, online and searchable IDDO COVID-19 Cognitive City platform.

During completion of the first phase of this project, initiatives with parallel objectives were identified³⁵. Of the few online clinical trial visualisation tools that are similarly going back to source registries and manually reviewing records for extraction, there are noticeable differences in approach and agenda, but also synergies across some variables. Standardisation and harmonisation of these comparable variables, matched with an ethos of open sharing of extended data from all projects could help to minimise the duplication of work across research organisations. Therefore, future work is planned to assess these synergies across tools and assess the feasibility and willingness for coordination and collaboration moving forward. Such an interchange could only enhance the utility of our collective efforts.

Furthermore, additional work planned, as requested by collaborators from the COVID-19 Clinical Research Coalition, will include a categorisation of trials assessing affordable and readily available interventions for deployment in low resource settings that are feasibly adaptable to such health care systems. At a later stage, this living review will allow prioritisation of research targets for individual patient data meta-analysis and will support other COVID-19 Clinical Research Coalition efforts³⁶.

The continued work of this living systematic review will allow a more dependable overview of interventions tested, predict the strength of evidence likely to be generated, allow fast and informative filtering of relevant trials for specific user groups and provide the rapid guidance needed by investigators to avoid duplication of efforts.

Data availability

Underlying data

Harvard Dataverse: Associated data for: IDDO Living Systematic Review for COVID-19 Clinical Trial Registrations. https://doi.org/10.7910/DVN/YAZVZE¹³

This project contains the following underlying data:

- Baseline_Supplementary_file_Screened_Included_ ClinicalTrialRegistrations.xls (List of de-duplicated registrations screened, included and excluded from the systematic review of records)
- Baseline_underlying_data_missing drug names_extract_ 30APR2020.xls (Table providing drug name corrections required for Script_drug summary_7MAY2020.do file)
- Baseline_underlying_data_2020-05-07_iddo_lsr_covid-19 _sr.tab (Underlying data of baseline results in .dta format)
- Baseline_underlying_data_2020-05-07_iddo_lsr_covid-19_sr-1.tab (Underlying data of baseline results in .csv format)

Extended data

The completed PRISMA checklist, REDCap variable and data dictionaries and supplementary materials are available.

Harvard Dataverse: Associated data for: IDDO Living Systematic Review for COVID-19 Clinical Trial Registrations. https://doi. org/10.7910/DVN/YAZVZE¹³

This project contains the following extended data:

- Baseline_Figure 1. PRISMA diagram.pdf (Baseline version of Figure 1, PRISMA flowchart)
- Baseline_Figure2.tif (Baseline results version of Figure 2)
- Baseline_Figure 3.tif (Baseline results version of Figure 3)
- Baseline_Figure_4.tiff (Baseline results version of Figure 4)
- Baseline_Figure 5a.tiff (Baseline results version of Figure 5a)
- Baseline_Figure 5b,c.tiff (Baseline results version of Figure 5b and c)
- Baseline_Table1.xls (Baseline results version of Table 1)
- Baseline_Table2.xls (Baseline results version of Table 2)

- Baseline_Supplementary Table 1.pdf (Supplementary table of eligible populations for inclusion)
- Baseline_Supplementary_file_IDDO COVID19_DB_ VariableDictionary.pdf (Variable dictionary for data extraction of included records)R script for cross verification of study level summary.R (R script to generate a basic study level summary with unique number of studies by country and eligibility of risk populations)
- R script for generation of Figure 4.R (R script to generate Figure 4)
- Script_drug summary_7MAY2020.do (Stata do file to generate Baseline Table1.xls and Baseline Table2.xls)
- Script_extended_data_table1.do (Stata do file to generate Supplementary Table 1)

- Script_figure_2.do (Stata do file to generate figure 2)
- Script_figure_3a.do (Stata do file to generate figure 3 bar chart)
- Script_figure_3a.do (Stata do file to generate figure 3 map)
- Script_prepare_data_for_figure_3b.do (R script to generate figure 3 map)
- Script_scheme-iddocovid.scheme (Stata graphic scheme file used)

Reporting guidelines

Harvard Dataverse: PRISMA checklist and flow diagram for 'Baseline results of a living systematic review for COVID-19 clinical trial registrations' https://doi.org/10.7910/DVN/YAZVZE13

References

- 1. Moon S, Sridhar D, Pate MA, et al.: Will Ebola change the game? Ten essential reforms before the next pandemic. The report of the Harvard-LSHTM Independent Panel on the Global Response to Ebola. Lancet. 2015; 386(10009): 2204-21. PubMed Abstract | Publisher Full Text | Free Full Text
- Ruckert A, Labonte R, Lencucha R, et al.: Global health diplomacy: A critical 2 review of the literature. Soc Sci Med. 2016; 155: 61-72. PubMed Abstract | Publisher Full Text
- Dean NE, Gsell P, Brookmeyer R, et al.: Creating a Framework for Conducting 3 Randomized Clinical Trials during Disease Outbreaks. N Engl J Med. 2020; 382(14): 1366-1369. PubMed Abstract | Publisher Full Text
- WHO: International Clinical Trials Registry Platform (ICTRP) Data Providers. 4. 2020.
 - **Reference Source**
- 5. Philippine Health Research Registry. **Reference Source**
- South African National Clinical Trials Register. 6. **Reference Source**
- Federal Office of Public Health's (FOPH) portal for human research in 7. Switzerland. **Reference Source**
- Tanzania Clinical Trial Registry. 8
- Reference Source
- De Angelis C, Drazen JM, Frizelle FA, et al.: International Committee of Medical 9 Journal Editors. Clinical Trial Registration: A Statement from the International Committee of Medical Journal Editors. N Engl J Med. 2004; 351(12): 1250-1. PubMed Abstract | Publisher Full Text
- Jones CW, Keil LG, Weaver MA, et al.: Clinical trials registries are under-utilized 10. in the conduct of systematic reviews: a cross-sectional analysis. Syst Rev. 2014; **3**: 126. PubMed Abstract | Publisher Full Text | Free Full Text
- 11. Elliott JH, Turner T, Clavisi O, et al.: Living Systematic Reviews: An Emerging Opportunity to Narrow the Evidence-Practice Gap. PLoS Med. 2014; 11(2) e1001603 PubMed Abstract | Publisher Full Text | Free Full Text
- 12. Maguire BJ ,Guérin PJ: A living systematic review protocol for COVID-19 clinical trial registrations [version 1; peer review: 2 approved]. Wellcome Open Res. 2020; 5: 60
- PubMed Abstract | Publisher Full Text | Free Full Text
- Maguire B: "Associated data for IDDO Living Systematic Review for 13. COVID-19 Clinical Trial Registrations". Harvard Dataverse, V1, UNF:6: GWpiPSgWRvm8Cd4J9/ltZg== [fileUNF]. 2020. http://www.doi.org/10.7910/DVN/YAZVZE
- Harris PA, Taylor R, Thielke R, et al.: Research electronic data capture (REDCap) -14. a metadata-driven methodology and workflow process for providing translational research informatics support. J Biomed Inform. 2009; 42(2): 377–81. PubMed Abstract | Publisher Full Text | Free Full Text
- Harris PA, Taylor R, Minor BL, et al.: The REDCap consortium: Building an 15. international community of software partners. J Biomed Inform. 2019; 95:

103208

PubMed Abstract | Publisher Full Text

- The Cochrane Collaboration: Cochrane Consumers & Communication Review 16. Group. Study Design Guide for Review Authors. 2013 **Reference Source**
- The World Ban: Data. World Bank Country and Lending Groups. Country 17. Classification
 - **Beference Source**
- Aronson JK, Ferner RE, DeVito N, et al.: COVID-19 trials registered up to 8 March 18. 2020-an analysis of 382 studies. The Centre for Evidence-Based Medicine University of Oxford. Reference Source
- UK Government: Guidance: Advanced therapy medicinal products: regulation 19. and licensing. 2015. **Beference Source**
- 20. Exaptive, Inc.
- **Reference Source**
- Infectious Diseases Data Observatory (IDDO) COVID-19 Living Systematic 21. **Review Cognitive City. Reference Sourc**
- OCEBM Levels of Evidence Working Group: The Oxford 2011 Levels of Evidence. 22 Oxford Centre for Evidence-Based Medicine **Reference Source**
- Harrell F. Lindsell C: Statistical Design and Analysis Plan for Randomized Trial 23. of Hydroxychloroquine for Treatment of COVID-19: ORCHID. 2020. **Reference Source**
- Pallmann P, Bedding AW, Choodari-Oskooei B, et al.: Adaptive designs in clinical 24. trials: why use them, and how to run and report them. BMC Med. 2018; 16(1): 29. PubMed Abstract | Publisher Full Text | Free Full Text
- Kahan BC, Jairath V, Dore CJ, et al.: The risks and rewards of covariate 25. adjustment in randomized trials: an assessment of 12 outcomes from 8 studies. Trials. 2014; 15: 139. PubMed Abstract | Publisher Full Text | Free Full Text
- Hernandez AV, Steyerberg EW, Habbema JD: Covariate adjustment in 26. randomized controlled trials with dichotomous outcomes increases statistical power and reduces sample size requirements. J Clin Epidemiol. 2004; 57(5): 454-60. PubMed Abstract | Publisher Full Text
- 27. Roozenbeek B, Lingsma HF, Perel P, et al.: The added value of ordinal analysis in clinical trials: an example in traumatic brain injury. Crit Care. 2011; 15(3): R127 PubMed Abstract | Publisher Full Text | Free Full Text
- Newton PN, Bond KC, 53 signatories from 20 countries: COVID-19 and risks to 28 the supply and quality of tests, drugs, and vaccines. Lancet Glob Health. 2020; S2214-109X(20)30136-4 PubMed Abstract | Publisher Full Text | Free Full Text
- Abena PM, Decloedt EH, Bottieau E, et al.: Chloroquine and Hydroxychloroquine 29 for the Prevention or Treatment of Novel Coronavirus Disease (COVID-19) in Africa: Caution for Inappropriate Off-Label Use in Healthcare Settings. Am J

Trop Med Hyg. 2020. PubMed Abstract | Publisher Full Text

- World Health Organization: WHO Global Surveillance and Monitoring System for substandard and falsified medical products. Geneva: World Health Organization; 2017.
 Reference Source
- Vickers S, Bernier M, Zambrzycki S, et al.: Field detection devices for medicines quality screening: a systematic review. BMJ Glob Health. 2018; 3(4): e000725. PubMed Abstract | Publisher Full Text | Free Full Text
- 32. WHO International Standards for Clinical Trial Registries. Version 3.0. 2018. Reference Source
- TranspariMED: Coming Soon: data on 101 #COVID19 studies and #clinicaltrials registered in Iran. Tweet. 2020 Reference Source
- 34. Iranian Registry of Clinical Trials (IRCT): Beta Version. Reference Source
- 35. Bruckner T: All COVID-19 clinical trials at a glance. TranspariMED. 2020. Reference Source
- COVID-19 Clinical Research Coalition: Global coalition to accelerate COVID-19 clinical research in resource-limited settings. Lancet. 2020; 395(10233): 1322–1325.
 PubMed Abstract | Publisher Full Text

Open Peer Review

Current Peer Review Status:

Version 1

Reviewer Report 15 October 2020

https://doi.org/10.21956/wellcomeopenres.17477.r40082

© **2020 Agarwal A.** This is an open access peer review report distributed under the terms of the Creative Commons Attribution License, which permits unrestricted use, distribution, and reproduction in any medium, provided the original work is properly cited.



Arnav Agarwal 匝

Department of Medicine, University of Toronto, Toronto, Canada

Summary:

This is a living systematic review of clinical study registrations (clinical trials and otherwise) for the diagnosis, treatment and prevention of COVID-19, an important endeavour in the midst of the pandemic and a concurrent infodemic with rapid evidence proliferation.

The review found:

- Rapid proliferation of studies in a short period of time, as expected.
- Majority of studies had small sample sizes and single-centre study designs, and were likely underpowered for outcomes like mortality.
- Majority of studies focused on recruitment in China, and the majority focused on recruitment from institutions based in high income and upper middle-income countries.
- Significant focus on pharmacological treatments and traditional medicines, the latter being predominantly Chinese-based.
- Majority of pharmacological intervention studies evaluated antivirals, antimalarials, ATMPs and monoclonal antibodies.
- There were very few vaccine studies.
- There are few studies examining social parameters affecting the pandemic.

Feedback:

1. This is a methodologically sound review with a comprehensive search strategy, clear review process, and robust analysis. The choice of a living systematic review design is well-justified.

- 2. The 'Cognitive CIty' visualizations are an excellent innovation. Congratulations.
- 3. Is there data on type of funding across studies?
- 4. Is there data on status of ongoing studies (i.e. planned, ongoing, etc.)? Is there data on planned completion?
- 5. Perhaps article updates more frequently than every 6 months would be warranted, given the rapidly evolving state of the evidence.
- 6. Discussion around other existing databases with a similar focus on creating a living repository of clinical studies planned and underway may be added. One example is COVID-evidence.
- 7. Perhaps a call for more standardization and consistency across study registrations is appropriate, given the observation that there was significant variability in data available.
- 8. For eligibility criteria: consider explicitly specifying that you are interested in treatment studies for those with both suspected and confirmed SARS-CoV-2, primary and secondary prevention studies involving those without primary SARS-CoV-2 infection and those with a previous infection, and diagnosis studies across all populations.
- 9. For the 29 records excluded for not including COVID-19 patients, this seems to run counter to the eligibility criteria specified: "All clinical trial registrations either being planned, or currently underway to diagnose, treat or prevent COVID-19 were eligible for inclusion in the baseline results of this review. This included patients known to be infected with COVID-19 as well as healthy volunteers, healthcare workers or other patient populations where health related outcomes were assessed in the context of COVID-19". This is likely semantics, but great if this could be clarified.
- 10. This is not the main focus of the analysis, but it may be interesting to see the reasons for termination for the trials identified, and what interventions were being examined.
- 11. For 'Eligible populations', on what basis were the given comorbidities selected? They are certainly relevant, but wonder if these are the ones most commonly reported?
- 12. Great discussion re: many small studies likely being insufficiently powered for major outcomes of interest.
- 13. Great discussion re: vulnerable populations. I think rather than their being underrepresented, patients with comorbidities are likely under-reported in study registrations.
- 14. Great discussion re: sustainability and future work.
- 15. There is a clear role for this living review in the evidence ecosystem along with other living evidence synthesis efforts around emerging evidence on treatment, prevention, diagnostics and prognostics. Perhaps mention regarding the role of this living review in the context of this broader evidence ecosystem would be helpful.

- 16. It may be interesting to track study registrations across time to see the evolution of which interventions are being studied in the context of constantly-emerging new evidence.
- 17. Consider standardizing use of 'clinical study' registrations throughout the study, including the title.
- 18. The manuscript is very well-written, and I have no other specific comments in this regard.

Is the living method justified?

Yes

Have the search and update schedule been clearly defined and justified?

Yes

Are the rationale for, and objectives of, the Systematic Review clearly stated? $\ensuremath{\mathsf{Yes}}$

Are sufficient details of the methods and analysis provided to allow replication by others? $\ensuremath{\mathsf{Yes}}$

Is the statistical analysis and its interpretation appropriate?

Yes

Are the conclusions drawn adequately supported by the results presented in the review? $\ensuremath{\mathsf{Yes}}$

Competing Interests: I am part of the expert review team for COVID-evidence, a living repository for COVID-19 trial information. I am a member of the MAGIC Evidence Ecosystem Foundation and am involved with living systematic review, network meta-analysis and guideline development for COVID-19 interventions.

Reviewer Expertise: Methodological focus: systematic reviews, clinical guideline development. Clinical focus: general internal medicine.

I confirm that I have read this submission and believe that I have an appropriate level of expertise to confirm that it is of an acceptable scientific standard.

Reviewer Report 05 June 2020

https://doi.org/10.21956/wellcomeopenres.17477.r38934

© **2020 Cutts J.** This is an open access peer review report distributed under the terms of the Creative Commons Attribution License, which permits unrestricted use, distribution, and reproduction in any medium, provided the original work is properly cited.

Julia C. Cutts 匝

Burnet Institute, Melbourne, Australia

This living systematic review represents an important resource to enable researchers, clinicians, and other stakeholders to gain synthesized, up-to-date information on COVID-19 clinical trial registrations. Importantly, a living systematic review approach is highly justified in this context given the frequency with which new COVID-19 clinical trials are currently being registered.

Important findings gleaned from this baseline results study include the identification of relatively small proposed samples sizes for most of the registered studies, the relative dearth of studies to be conducted in low or lower middle-income countries, the insufficiency of information regarding eligibility of study participants, the large number of studies testing traditional medicines, and the limited number of studies testing diagnostic tools or examining social parameters of the pandemic. As well as tabulating and graphing key characteristics of the registered COVID-19 clinical trials, the authors present engaging "Cognitive City" visualizations of the registered trials by intervention.

Conclusions drawn in the paper are supported by the results presented and the limitations and risks of bias are clearly addressed.

The paper is scientifically sound, but I would recommend the following minor changes to improve its clarity:

Whilst detailed in the review protocol, I would suggest that the information sources and search strategy is briefly summarized in this manuscript. For example, whilst it is inferred from the flow diagram and the text in the "Information sources and search strategy" section that ICTRP was the primary source of information, I would suggest including a more explicit statement to this effect.

Table 1: In this table the data are stratified by study design, but the current text formatting makes it difficult to discern the individual study design sections. For example, it is difficult to see where the data for "Case Series" ends and the data for "Cohort/Non-randomised Studies" begins. Perhaps reformat so that the study design headings are differentiated from the Drug names (e.g. using indenting or variation in bold or italics, as much as the journal's prescribed table formatting will allow). Alternatively data for each study design could be presented in separate tables, but this may be too cumbersome.

Table 1: Typographical errors to be corrected (Case-Cotrol Studies; Quasi-randomised Stuides)

Medical product quality section within Discussion, page 18: The final sentence (below) needs to be amended. The gist of it is understandable, but it is grammatically flawed (see underline) and would perhaps be easier to digest if broken up into two sentences.

"A 'living' system will help identify the most promising medical product interventions to prompt crucial pro-active planning for coordinated production and logistics for equitable access, optimal and <u>appropriate prevent</u>, <u>detect and respond monitoring of product quality</u> and trials of portable devices for empowering post-market surveillance."

Is the living method justified?

Yes

Have the search and update schedule been clearly defined and justified? Yes

Are the rationale for, and objectives of, the Systematic Review clearly stated? $\ensuremath{\mathsf{Yes}}$

Are sufficient details of the methods and analysis provided to allow replication by others? $\ensuremath{\mathsf{Yes}}$

Is the statistical analysis and its interpretation appropriate? $\ensuremath{\ensuremath{\mathsf{Yes}}}$

Are the conclusions drawn adequately supported by the results presented in the review? $\ensuremath{\mathsf{Yes}}$

Competing Interests: No competing interests were disclosed.

Reviewer Expertise: Infectious disease epidemiology, malaria immunology, sero-surveillance, systematic reviews, clinical trials.

I confirm that I have read this submission and believe that I have an appropriate level of expertise to confirm that it is of an acceptable scientific standard.