

Combined Straw and Plastic Film Mulching Can Increase the Yield and Quality of Open Field Loose-Curd Cauliflower

Yandong Xie¹, Jinwu Li¹, Li Jin¹, Shouhui Wei¹, Shuya Wang¹, Ning Jin¹, Junwen Wang¹, Jianming Xie¹, Zhi Feng¹, Guobin Zhang¹, Jian Lyu^{1,2*} and Jihua Yu^{1,2*}

¹ College of Horticulture, Gansu Agricultural University, Lanzhou, China, ² Gansu Provincial Key Laboratory of Arid Land Crop Science, Gansu Agricultural University, Lanzhou, China

OPEN ACCESS

Edited by:

Antonio De Haro-Bailon, Spanish National Research Council (CSIC), Spain

Reviewed by:

Rosa Perestrelo, Universidade da Madeira, Portugal Sapna Langyan, National Bureau of Plant Genetic Resources (ICAR), India

*Correspondence:

Jian Lyu Ivjiangs@126.com Jihua Yu yujihuagg@163.com

Specialty section:

This article was submitted to Food Chemistry, a section of the journal Frontiers in Nutrition

Received: 03 March 2022 Accepted: 30 March 2022 Published: 29 April 2022

Citation:

Xie Y, Li J, Jin L, Wei S, Wang S, Jin N, Wang J, Xie J, Feng Z, Zhang G, Lyu J and Yu J (2022) Combined Straw and Plastic Film Mulching Can Increase the Yield and Quality of Open Field Loose-Curd Cauliflower. Front. Nutr. 9:888728. doi: 10.3389/fnut.2022.888728

To evaluate the impact of straw mulching on the production of open field loose-curd cauliflower, this study analyzed the "Feicui No.9" cauliflower variety, grown in field trials in Northwest China, in 2019 and 2020. Plots in an open field were prepared without mulch (CK1) and with plastic film mulch (CK2), as experimental controls, along with three experimental mulching methods, including dual straw and plastic film mulch (T1), inter-row straw mulch (T2), and full straw mulch (T3). The effects of the different ground cover alternatives on loose-curd cauliflower's dry matter accumulation, yield, quality, and volatile compounds, were explored. The results showed that, compared with CK2 treatment, T1 treatment promoted the accumulation of dry matter, and increased the economic and biological yield, by 12.98 and 6.51%, respectively. The soluble sugar and vitamin C content in loose-curd cauliflower heads, subjected to T1 treatment, increased by 18.46 and 8.12%, respectively, and the nitrate content decreased by 25.57%. Moreover, the T1, T2, and T3 treatments significantly increased the levels of macro-, meso-, and microelements. Headspace solid-phase microextraction-gas chromatography-mass spectrometry (HS-SPME-GC-MS) was used to determine the volatile substances in loose-curd cauliflower heads from the 2020 harvesting period. Detected compounds included 17 aldehydes, 15 ketones, 10 alcohols, 15 esters, 29 hydrocarbons, 12 nitrogen-containing compounds, and 17 other substances. T1, T2, and T3 treatments increased the volatile substance content, whereas T1 treatment increased the quantity of volatile substances. In summary, dual mulching with straw and plastic film could promote dry matter accumulation, significantly increase the yield and quality, and effectively improve the flavor of loose-curd cauliflower. This mulching technique can be applied to open field vegetable and corn production areas, providing technical and theoretical support for the realization of high-yield, high-quality production models and a new straw recycling method.

Keywords: loose-curd cauliflower, straw mulch, yield, nutritional quality, volatile compounds, HS-SPME-GC-MS

INTRODUCTION

Loose-curd cauliflower (Brassica oleracea var. botrytis L.)also known as loose cauliflower, organic cauliflower, and pine cauliflower-has a delicious flavor and is rich in soluble sugar, vitamin C, crude protein, mineral elements, and other nutrients. It is reportedly able to resist cancer, plays a role in cancer prevention, and is well-loved by consumers (1-3). Loose-curd cauliflower is one of the main varieties of plateau summer vegetables, of which the Lanzhou area is a main producer. Lanzhou experiences sufficient sunshine in summer and a large temperature difference between day and night, representing natural advantages for producing plateau summer vegetables. The plateau summer vegetable industry has become a main source of income for farmers in Lanzhou City (4), Gansu Province, is located in an arid/semi-arid area of the Loess Plateau. The ecological environment is severe, characterized by soil erosion and deficient water resources. In addition, longterm excessive application of chemical fertilizers and mulch film pollution has caused a series of problems such as soil and vegetable quality decline, and yield reduction, severely restricting the development of the vegetable industry (5, 6). Therefore, improving the soil cultivation environment is of great significance for the restoration of soil productivity.

Northwest China is rich in straw resources, but the straw recycling rate is low, and straw burning is a common phenomenon (7). This practice produces many harmful gases, causes serious air pollution, and severely threatens human health (8-12). The application of straw returning technology can avoid the environmental problems caused by straw burning, while also effectively reducing soil water evaporation, enhancing the rainwater infiltration rate, increasing soil water storage, improving soil structure and microbial diversity and abundance, enhancing soil enzyme activity, improving soil fertility, promoting crop quality, and facilitating improved crop yield and water use efficiency (13-20). Straw contains a large amount of N, P, K, nutrients, and organic matter, which can be used as fertilizer resources during crop growth (21). Therefore, returning straw to the field is conducive to the sustainable development of agriculture. Moreover, plastic film mulching can inhibit the evaporation of water from the soil, preserve moisture, and promote the accumulation of dry matter in crops, thereby increasing the yield and effective use of water (22, 23).

To date, research on straw mulching has mainly focused on food crops such as potato (24), corn (25), and wheat (26), and few reports on research related to vegetable crops, are available. Therefore, in this study, the loose-curd cauliflower variety, "Feicui No. 9," was used as test material and plots in an open field prepared, both without mulch (CK1) and with plastic film mulch (CK2), as controls, alongside other mulching combinations. The effects of different ground mulching patterns on the yield, quality, and volatile compounds of open field loosecurd cauliflower produced in Lanzhou, were evaluated. The study findings provide a technical and theoretical basis for realizing high-quality production of open field vegetables, and the method of recycling crop straw.

MATERIALS AND METHODS

Plant Materials and Experimental Design

Loose-curd cauliflower (*Brassica oleracea var. botrytis* L.), of the "Feicui No. 9" variety, corn stalk straw, and transparent mulching film were used in this experiment. Fertilizers used included diammonium phosphate ($N \ge 18.0\%$, $P \ge 46.0\%$) (Hubei Sanning Chemical Co., Ltd., Yichang, China), calcium ammonium nitrate ($N \ge 15.5\%$, $NO_3^- \ge 14.4\%$, CaO $\ge 25.5\%$) (Shanxi Sanxi Chemical Co., Ltd., Taiyuan, China), and Nitro 103 ($N \ge 15.0\%$, $P \ge 6.0\%$, $K \ge 21.0\%$) (Woft Company, City, Country). Corn stalks—amounting to 6,000 kg·ha⁻¹-treated in the same way as in 2019, were returned to the field, using rotary tillage.

The experiment was conducted in Qingshuiyi Township (35°87'N, 104°23'E), Yuzhong County, Lanzhou City, Gansu Province, China, from July to October in 2019 and 2020, respectively. The test area has an average altitude of 1,790 m, annual average temperature of 6°C, a frost-free period of ~100-140 days, average precipitation of 300-400 mm, and multi-year average evaporation of 1343.1 mm. The effective rainfall in this semi-arid area, is 88.8 mm. The test soil was loam, of which the basic physical and chemical properties are shown in Table 1. A total of five treatment plots (Figure 1) were set up in the experiment: open field without mulch (CK1) and with plastic film mulch (CK2), as controls, along with three variations containing straw, which were dual mulch (T1), inter-row straw mulch (T2), and full straw mulch (T3). Each treatment was repeated three times, in a random block arrangement, of which cell length and width were 8.8 and 6.0 m, respectively, equating to a cell area of 52.8 m². In total, 15 plots were prepared, of which each adopted a ridge and double furrow planting arrangement; ridge and furrow width were 70 and 45 cm, respectively, and plants were spaced 60 cm apart. Similar amounts of fertilizer were applied to each treatment plot. The total amounts of fertilizer applied, were as follows: nitrogen fertilizer (N), 368.06 kg·ha⁻¹, phosphate fertilizer (P_2O_5), 495.3 kg·ha⁻¹, and potassium fertilizer (K_2O), $163.8 \text{ kg} \cdot \text{ha}^{-1}$.

Yield and Dry Matter


During the loose-curd cauliflower's rosette, heading, and harvesting stages, five plants of uniform size were selected from each plot, and the dry matter accumulation measured. The samples were placed in an oven at 105°C for 30 min, and then dried to a constant weight at 80°C, before each part was weighed to determine the dry weight. During the harvesting period, 10 loose-curd cauliflower heads were randomly selected from the center of each plot (to remove the marginal effect), and the single head weight determined using an electronic scale, from which the economic and biological yield were calculated, and finally converted into a hectare yield (27).

Quality Indicators

To determine nutritional quality, three cauliflower heads of uniform size were selected from each plot during the harvesting period. Then, one quarter of each head was randomly selected, chopped, and mixed together, for quality determination. Soluble

Bulk density	Total nitrogen	Total phosphorus	Total potassium	Available phosphorus	Available potassium	рН	EC
/(g⋅cm ^{−3})	/(g⋅kg ⁻¹)	∕(g⋅kg ^{−1})	/(g⋅kg ^{−1})	/(mg⋅kg ^{−1})	/(mg⋅kg ⁻¹)		(μS⋅cm ^{−1})
1.45	0.16	0.72	22.42	107.34	91.20	7.97	510

TABLE 1 | Main physical and chemical properties of soil in the arable layer of the experimental site.



sugar content was determined using the anthrone colorimetric method (28) and soluble protein content, using the Coomassie brilliant blue method (29), whereas vitamin C and nitrate content were determined using the 2,6-dichloroindophenol stain (30) and salicylic acid methods (31), respectively.

To determine the mineral element content, cauliflower heads were selected during harvest, dried in an oven, ground in a pulverizer, passed through a 2 mm sieve, and placed in a Ziploc bag. Molybdenum blue colorimetry and a UV 1780 spectrophotometer (Shimadzu Instruments Co., Ltd., Suzhou, China) were used to determine the phosphorus content (32). Further, the potassium content was measured using the flame spectrophotometer method and an AP1302 flame photometer (Shanghai Aopu Analytical Instrument Company, Shanghai, China) (33). Finally, levels of calcium, magnesium, copper, manganese, iron, and zinc were measured using a ZEEnit-700P atomic absorption spectrophotometer (Analytik Jena GmbH, Jena, Germany) (34).

Instruments and Equipment

Instruments used in this study included: a DF-101S heatcollecting magnetic stirrer (Zhengzhou Yarong Instrument Co., Ltd., Zhengzhou, China), a solid-phase microextraction (SPME) syringe, a 75 μ m carboxen-polydimethylsiloxane (CAR/PDMS) SPME extraction head (Supelco, Inc., Bellefonte, PA, USA), a DB-WAX elastic quartz capillary column (20 m, 0.18 mm, 0.18 μ m, Agilent, Santa Clara, CA, USA), and a gas chromatography-mass spectrometer for GC-MS (Thermo Fisher Scientific, Waltham, MA, USA).

Volatile Compounds

Volatile Compounds Extraction

The volatile compounds in loose-curd cauliflower heads, obtained during the 2020 harvesting period. Furthermore, on the basis of previous studies, this study further the volatile compounds extraction procedure of loose-curd cauliflower heads in the Gansu Provincial Key Laboratory of Arid Land Crop Science, Gansu Agricultural University focusing on improving the accuracy of volatiles measurements (35). First, the sample was ground, where after 5 g of the homogenized sample was accurately and quickly weighed into a 15 mL headspace bottle, to which 1.25 g of anhydrous Na2SO4 and 30 µL of 82.1 mg/L 2octanol internal standard sample, were added. The mixture was magnetically stirred and the cap immediately tightened, before the bottle was placed in a 60°C thermostatic magnetic stirrer. The solution was equilibrated at a rate of 500 r/min for 10 min, extracted and absorbed at 60°C for 30 min, and immediately inserted into the gasification chamber, where it was analyzed for 5 min.

Gas chromatography (GC) conditions were as follows: DB-1701 elastic quartz capillary column (30 m, 0.25 mm, 0.25 μ m); inlet temperature: 250°C; carrier gas: high-purity helium (purity \geq 99.999%); flow rate: 1.0 mL/min; sampling method: splitless TABLE 2 | Effects of different ground mulching patterns on the dry weight of loose-curd cauliflower.

		Rosette	estage	Heading	g stage	Harvesti	ng stage
Year	Treatment	Shoot dry weight/(g)	Root dry weight/(g)	Shoot dry weight/(g)	Root dry weight/(g)	Shoot dry weight/(g)	Root dry weight/(g)
2019	CK1	$10.15 \pm 0.55b$	$0.64\pm0.01\mathrm{c}$	$127.42 \pm 4.40 \mathrm{b}$	$8.70\pm0.04c$	$198.89 \pm 8.77b$	$15.84 \pm 1.19 { m bc}$
	CK2	$13.98 \pm 0.26a$	$0.85\pm0.08 \text{ab}$	$169.44 \pm 7.21a$	10.96 ± 0.27ab	$264.27 \pm 4.60a$	$16.72 \pm 0.53b$
	T1	13.88 ± 1.48a	$0.96 \pm 0.03a$	$173.43 \pm 4.40a$	$12.15 \pm 0.91a$	$271.59 \pm 12.11a$	$20.50 \pm 0.32a$
	T2	$11.81 \pm 0.86b$	$0.81\pm0.04b$	$138.32 \pm 6.59b$	$10.39\pm0.14b$	$246.64 \pm 6.13a$	$16.10\pm0.80 \text{bc}$
	Т3	$8.89\pm0.44\mathrm{b}$	$0.59\pm0.02\mathrm{c}$	$124.76 \pm 3.89 \mathrm{b}$	$10.04\pm0.52 \text{bc}$	$209.91 \pm 4.96b$	$13.98\pm0.58\mathrm{c}$
2020	CK1	$78.13 \pm 1.33b$	$4.22\pm0.15\mathrm{c}$	$227.58 \pm 4.75 bc$	$10.85\pm0.91b$	$241.83 \pm 9.57b$	$11.82 \pm 0.59a$
	CK2	$104.34 \pm 6.15 {\rm ab}$	$5.88\pm0.26\mathrm{b}$	$242.91 \pm 2.54b$	$10.97 \pm 0.28 \mathrm{b}$	$228.74 \pm 5.31 \mathrm{b}$	$12.44 \pm 0.22a$
	T1	$148.93 \pm 36.76a$	$7.25 \pm 0.27a$	$266.19 \pm 3.31a$	$13.59 \pm 1.01a$	$276.55 \pm 6.32a$	$13.75 \pm 0.11a$
	T2	$75.26 \pm 7.74b$	$5.14\pm0.38\mathrm{b}$	$214.90 \pm 13.54 c$	$11.13 \pm 0.24b$	$240.25 \pm 1.80b$	$12.69 \pm 0.68a$
	ТЗ	$71.03 \pm 4.13b$	$4.01\pm0.17\mathrm{c}$	$214.21 \pm 4.80c$	$10.70 \pm 0.48 b$	$226.53 \pm 15.00b$	$11.54 \pm 1.23a$

Values are expressed as mean \pm SE (n = 3). Different letters denote significant differences (p < 0.05). CK1, CK2, T1, T2, and T3 are defined in Figure 1.

Year	Treatment	Head weight	Economic yield	Biomass yield	Economic coefficient/(%)
		(kg)	(kg⋅ha ^{−1})	(kg⋅ha ^{−1})	
2019	CK1	$1.21 \pm 0.82b$	$33,726.73 \pm 2,289.17b$	80,744.10 ± 788.90a	$0.42 \pm 0.03 b$
	CK2	$1.40\pm0.07 \mathrm{ab}$	$39,692.68 \pm 1,328.42 \mathrm{ab}$	$82,603.01 \pm 2,940.60a$	$0.48\pm0.01\text{ab}$
	T1	$1.54 \pm 0.03a$	$43,027.68 \pm 885.74a$	$84,573.13 \pm 1,986.31a$	$0.51 \pm 0.01a$
	T2	1.35 ± 0.12ab	$36,932.04 \pm 2,907.73 ab$	$78,255.16 \pm 4,298.02 ab$	$0.47\pm0.02ab$
	T3	$1.19\pm0.06b$	$33,121.49 \pm 1,652.69b$	$71,010.80 \pm 1,948.57 \mathrm{b}$	$0.47\pm0.01\text{ab}$
2020	CK1	$1.20\pm0.05c$	$33,226.48 \pm 14,89.52c$	$94,800.46 \pm 2,194.41c$	$0.35\pm0.02\mathrm{b}$
	CK2	$1.42\pm0.02b$	$39,525.93 \pm 551.53b$	$103,137.96 \pm 724.19b$	$0.38\pm0.06 \mathrm{ab}$
	T1	$1.68 \pm 0.05a$	$46,720.88 \pm 1,521.82a$	$114,100.23 \pm 1,526.51a$	$0.41 \pm 0.02a$
	T2	$0.84\pm0.16d$	$23,345.00 \pm 1,536.94d$	94,028.47 \pm 2,609.97c	$0.25\pm0.02\mathrm{c}$
	ТЗ	$0.93 \pm 0.05 d$	25,784.49 ± 1,430.50d	$94,399.03 \pm 1,917.65c$	$0.27 \pm 0.01c$

Values are expressed as the mean \pm SE (n = 3). Different letters denote significant differences (p < 0.05). CK1, CK2, T1, T2, and T3 are defined in Figure 1.

injection; programmed temperature rise: initial temperature of 40° C, rising to 190° C at 3.5° C/min, maintained for 3 min.

Mass spectrometry (MS) conditions: electron ionization (EI); electron energy: 70 eV; ion source temperature: 200° C; transmission line temperature: 190° C; scan mode: full scan; scan quality range: 35-500 u.

Volatile Compounds Analysis

The Automated Mass Spectral Deconvolution and Identification System (AMDIS) and the mass spectrum library (NIST2014) were used to search and analyze data, and only substances with a mass spectrum matching score >70%, were retained. The formula for calculating the volatile matter content in loose-curd cauliflower heads, was as follows:

$$C = (S1/S2) \times (M1/M2) \times 1000$$
 (1)

where C represents the relative concentration of volatile compounds ($\mu g \cdot k g^{-1}$), S1 and S2 represent the peak area measured by the sample and the peak area of the internal standard, respectively, and M1 and M2 represent the quality of the internal standard and the sample, respectively.

Statistical Analysis

Microsoft Excel 2019 (Microsoft Corp., Redmond, WA, USA) was used to sort and graphically represent the experimental data. SPSS software, version 20.0 (IBM Corp., Armonk, NY, USA) was used for variance analysis (Duncan, p < 0.05) and conducting Duncan's new Multiple Range Test (p < 0.05). Principle Component Analysis (PCA) score scatter and PC loading plots were constructed using SPSS version 23.0 (IBM Corp.) and OriginPro 8.5.0 (OriginLab Corporation, Northampton, MA, USA).

RESULTS

Effects of Different Ground Mulching Patterns on the Dry Weight of Loose-Curd Cauliflower

As shown in **Table 2**, dry matter accumulation—represented by shoot and root dry weights, respectively—was highest in cauliflower subjected to T1 treatment, followed by those grown under CK2 treatment, whereas T3 treatment resulted in the lowest values, in 2019. However, in 2020, T1 treatment significantly promoted the accumulation of dry matter, during the rosette, heading, and harvesting stages. Compared with cauliflower grown under CK2 treatment, the average shoot and root dry weights of those under T1 treatment increased by 42.74 and 23.22%, respectively, during the rosette stage, and 9.58 and 23.92%, respectively, during the heading stage. Average shoot dry weight of cauliflower grown under T1 treatment an increasing trend at first during harvesting time, compared with those under CK2 treatment, but there was no significant difference in root dry weight between the treatments.

Effects of Different Ground Mulching Patterns on Loose-Curd Cauliflower Yield

Table 3 reveals that the head weight, economic and biological yield, and economic coefficient of loose-curd cauliflower grown in soil subjected to the different treatments, showed a trend of increasing at first and then decreasing. Compared with those under CK2 treatment, the average economic and biological yield of cauliflower grown in soil subjected to T1 treatment increased by 12.98 and 6.51%, respectively. The head weight was highest in cauliflower from T1-treated soil, whereas the head weight, and both economic and biological yield of cauliflower from soil subjected to T2 and T3 treatments, were lower than those grown under CK1 and CK2 treatments. There was no significant

difference in the economic coefficient of cauliflower grown in either T1- or CK2-treated soil.

Effects of Different Ground Mulching Patterns on Nutritional Quality of Loose-Curd Cauliflower Heads

T1 treatment significantly improved the nutritional quality of loose-curd cauliflower, as shown in **Figure 2**. Compared with cauliflower grown under CK1 and CK2 treatments, the average soluble sugar content in those grown under T1 treatment, increased by 17.90 and 18.62%, respectively (**Figure 2A**), while no difference was observed in soluble protein content (**Figure 2B**). Moreover, average vitamin C content increased by 18.92 and 8.12%, respectively (**Figure 2C**), and average nitrate content decreased by 24.28 and 25.57%, respectively (**Figure 2D**).

Effects of Different Ground Mulching Patterns on Mineral Elements in Loose-Curd Cauliflower Heads

As shown in **Table 4**, the straw mulching treatment significantly affected the mineral element content in loose-curd cauliflower. Compared with the CK2 treatment, T1,

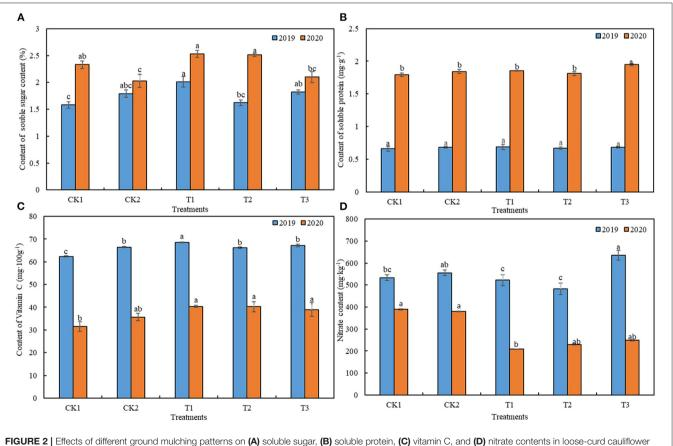


FIGURE 2 | Effects of different ground mulching patterns on (A) soluble sugar, (B) soluble protein, (C) vitamin C, and (D) nitrate contents in loose-curd cauliflower heads. Values are expressed as mean \pm SE (n = 3). Different letters denote significant differences (p < 0.05). CK1, CK2, T1, T2, and T3 are defined in Figure 1.

Year	Treatment	Р	к	Ca	Mg	Fe	Mn	Zn
		g ⋅kg ^{−1}	g⋅kg ⁻¹	g ⋅kg ^{−1}	g ⋅kg ^{−1}	mg⋅kg ⁻¹	mg ⋅kg ⁻¹	mg ⋅kg ⁻¹
2019	CK1	$3.24\pm0.09d$	$32.02 \pm 1.22c$	$1.00 \pm 20.34 d$	$5.35\pm0.004\mathrm{c}$	$234.90 \pm 4.77c$	$30.74 \pm 0.68c$	$28.24 \pm 0.66c$
	CK2	$3.70\pm0.03\text{cd}$	$33.57 \pm 1.35 bc$	$1.30\pm35.34\mathrm{c}$	$5.36\pm0.009\mathrm{c}$	$241.17 \pm 11.18 \text{bc}$	$31.40\pm0.71\rm{bc}$	$29.32\pm0.94c$
	T1	$3.91\pm0.08\text{bc}$	$35.33 \pm 1.35 \mathrm{abc}$	$1.60\pm66.24b$	$5.43\pm0.006b$	$259.70 \pm 4.92 \mathrm{ab}$	$33.01 \pm 0.56 \mathrm{ab}$	30.08 ± 0.61 bc
	T2	$4.46\pm0.30\text{ab}$	$36.61\pm0.56ab$	$1.37\pm75.40\mathrm{c}$	$5.48\pm0.009a$	$266.87 \pm 5.13a$	$33.91 \pm 0.75a$	32.03 ± 0.93 ab
	Т3	$4.60\pm0.25a$	$38.58 \pm 0.95a$	1.80 ± 35.17a	$5.49\pm0.008a$	$281.43 \pm 5.58a$	$35.02\pm0.20a$	$32.77 \pm 0.32a$
2020	CK1	$5.25\pm0.48\text{bc}$	$30.75\pm0.22\text{ab}$	$1.07\pm0.09b$	$2.44\pm0.040a$	$158.40 \pm 3.13c$	$79.91 \pm 1.26 c$	$70.11 \pm 1.25c$
	CK2	$4.61\pm0.36\mathrm{c}$	$30.35\pm0.05\text{b}$	$1.21\pm0.01\text{ab}$	$2.13\pm0.110b$	$180.60 \pm 32.46 \mathrm{bc}$	$79.64 \pm 1.71 \mathrm{c}$	$73.23\pm9.02c$
	T1	6.27 ± 0.13 ab	$31.33 \pm 0.14a$	$1.42 \pm 0.05a$	$2.58 \pm 0.050 a$	$256.37 \pm 12.30a$	$83.58\pm0.82\mathrm{b}$	$100.21 \pm 2.22b$
	T2	$5.65\pm0.06 \mathrm{abc}$	$31.22 \pm 0.48a$	1.24 ± 0.01 ab	$2.60\pm0.090a$	$227.40 \pm 7.26 ab$	$87.93 \pm 0.84a$	$80.48\pm0.84c$
	Т3	$6.44 \pm 0.37a$	$31.42 \pm 0.16a$	$1.40 \pm 0.11a$	$2.68 \pm 0.040a$	245.57 ± 3.18a	$87.60 \pm 0.66a$	$123.53 \pm 5.91a$

Values are expressed as the mean \pm SE (n = 3). Different letters denote significant differences (p < 0.05). CK1, CK2, T1, T2, and T3 are defined in **Figure 1**. p, Phosphorus; K, Potassium; Ca, Calcium; Mg, Magnesium; Fe, Iron; Mn, Manganese; Zn, Zinc.

T2, and T3 treatments significantly induced accumulation of macro- (P, K), meso- (Ca, Mg), and micro- (trace) elements (Fe, Mn, and Zn) in loose-curd cauliflower. Mineral element levels increased the most in cauliflower grown in T3-treated soil; on average, P, K, Ca, Mg, Fe, Mn, and Zn increased by 32.01, 9.22, 27.08, 14.12, 26.33, 10.76, and 40.23%, respectively. Conversely, mineral element content was lowest in cauliflower grown in CK1-treated soil. These findings indicated that straw mulching could promote the absorption of mineral elements in loose-curd cauliflower heads, to a certain extent.

Effects of Different Ground Mulching Patterns on the Flavor Quality of Loose-Curd Cauliflower Heads

As shown in Table 5, 115 volatile compounds were detected in loose-curd cauliflower heads, using the HS-SPME- GC-MS methodology. These included 17 aldehydes, 15 ketones, 10 alcohols, 15 esters, 29 hydrocarbons, 12 nitrogen-containing compounds-mainly comprising nitriles-and 17 other compound species, which were mainly ethers, phenols, and furans, among others. The number of volatile compounds detected was highest in cauliflower grown in T1-treated soil, reaching 50 species, followed by those grown in soil subjected to CK2 treatment, with 48 varieties. Cauliflower grown in T2- and T3-treated soil contained the least volatile compounds, at 45 varieties each. Overall, T1 soil treatment resulted in the highest total volatile substance content—which was 6867.59 µg/kg-with T3 treatment in second place, at 5169.63 µg/kg, and CK1 treatment ranking last, at 4209.15 µg/kg. Compared with those grown in soil subjected to CK1 and CK2 treatments, the total volatile substance content in loose-curd cauliflower heads from T1-, T2-, and T3-treated soil, showed significant increases of 63.24 and 54.19%, 13.9 and 7.6%, and 22.82 and 16.07%, respectively. The most abundant volatile compound was (E)-2-hexenal, of which the content was 1565.9 µg/kg.

Effects of Different Ground Mulching Patterns on the Amounts and Relative Concentration of Volatile Compounds in Loose-Curd Cauliflower Heads

Quantitatively, a total of seven chemical families, were detected in loose-curd cauliflower heads, as shown in Figure 3. These included mainly aldehydes (7-14 types), followed by 11-13 types of hydrocarbons, along with ketones, esters, nitrogen-containing and other compounds, and alcohols (of which the least types--1-7—were detected.) Compared with CK1 and CK2 treatments, T1 treatment significantly increased the number of aldehydes and alcohols detected in the cauliflower. Cauliflower grown in T1-treated soil had the most aldehydes and alcohols, while those from T1-, T2, and T3-treated soil revealed lower numbers of ketones, hydrocarbons, and nitrogen-containing compounds, whereas the amount of esters in cauliflower grown under T3 treatment, was significantly increased. Additionally, the amount of esters in cauliflower grown under T1 and T2 treatments was lower, but there was no significant difference. The amounts of other compound types in cauliflower grown in T2-treated soil, were significantly higher than in those grown under the other treatment.

As shown in Figure 4, significant differences were observed in the relative concentration of volatile compounds in loosecurd cauliflower heads, grown in soil subjected to the five different treatments. Aldehyde (297.31-2526.24 µg/kg) and nitrogen (549.87-2031.92 µg/kg) contents were higher, followed by ketones (45.42-1542.47 µg/kg). The contents of alcohols (10.48-1378.57 µg/kg) hydrocarbons (188.06-1244.64 µg/kg), and esters (73.44-788.39 µg/kg) were lowest. Compared with cauliflower grown under CK1 and CK2 treatments, those from soil subjected to T1, T2, and T3 treatments revealed significantly increased aldehyde content, of which those from T3-treated soil had the highest, showing increases of 749.71 and 95.2%, respectively. T1 treatment resulted in the lowest ketone content, whereas T2 and T3 treatment resulted in significantly higher esters and hydrocarbons than the CK1 and CK2 treatments. T3 treatment produced the highest ester content, T2 treatment resulted in the highest content of hydrocarbons, and T1

TABLE 5 | Effects of different ground mulching patterns on volatile compounds in loose-curd cauliflower heads.

Group (No.)	Volatile compounds	Chemical formula	Retention time/min			Content (µg/kg)			CAS
				CK1	CK2	T1	T2	Т3	
Aldehydes									
1	1,5-Pentanedial	$C_5H_8O_2$	7.04	_	_	250.22	_	_	111-30-8
2	1-Hexanal	C ₆ H ₁₂ O	7.10	_	_	$157.69 \pm 8.15a$	$20.02\pm1.51b$	_	66-25-1
3	(E)-2-Hexenal	C ₆ H ₁₀ O	9.96	_	1,134.50 ± 11.93c	1,404.27 ± 61.71b	$649.32 \pm 61.15 d$	1,565.90 ± 131.23a	6728-26-3
4	4-Methyl-3-pentenal	C ₆ H ₁₀ O	9.98	_	_	_	1112.77	_	5362-50-5
5	2,6-Dimethyl-5-heptenal	C ₉ H ₁₆ O	10.41	$116.65 \pm 7.60 \mathrm{b}$	_	_	_	$524.09 \pm 30.15a$	106-72-9
6	2-Propenal	C_3H_4O	10.74	_	_	$31.57 \pm 5.96b$	$38.16 \pm 5.57a$	_	107-02-8
7	Benzaldehyde	C ₇ H ₆ O	14.02	_	_	$36.47\pm3.07\mathrm{c}$	$50.85 \pm 2.17b$	$60.77 \pm 3.10a$	100-52-7
8	(E)-4-Oxohex-2-enal	$C_6H_8O_2$	15.88	-	_	32.88	_	_	1000374-04 2
9	(E,E)-2,4-Heptadienal	C7H10O	16.00	$19.76 \pm 1.45 d$	$35.42 \pm 1.75c$	$47.71 \pm 6.59 \text{bc}$	$59.38 \pm 3.40 \mathrm{b}$	83.57 ± 5.46a	4313-03-5
10	2-Methyl-3-methylene- cyclopentanecarboxaldehyde	C ₈ H ₁₂ O	16.58	_	_	_	_	8.32	97663-70-2
11	(E)-2-Octenal	C ₈ H ₁₄ O	16.96	$16.78 \pm 1.19c$	$16.13 \pm 1.28c$	$36.62 \pm 5.22a$	$25.30 \pm 1.39b$	30.64 ± 1.65ab	2548-87-0
12	Benzeneacetaldehyde	C ₈ H ₈ O	17.18	$10.56 \pm 0.51 b$	_	23.46 ± 1.59a	_	19.24 ± 1.51a	122-78-1
13	1-Nonanal	C ₉ H ₁₈ O	17.59	$96.40\pm4.80\mathrm{c}$	$74.15 \pm 4.45c$	$169.21 \pm 7.83b$	209.45 ± 11.46a	$176.20 \pm 6.12b$	124-19-6
14	3-Ethyl-benzaldehyde	C ₉ H ₁₀ O	19.96	$20.70\pm1.59 \text{bc}$	$16.37 \pm 1.12c$	$31.25 \pm 2.14a$	$24.43 \pm 2.15b$	$35.06 \pm 3.03a$	34246-54-3
15	1-Decanal	C ₁₀ H ₂₀ O	20.13	$16.46\pm1.57\mathrm{c}$	$10.68\pm0.58d$	$32.30 \pm 2.12a$	$18.47 \pm 1.54 { m bc}$	$22.45 \pm 1.57b$	112-31-2
16	(E,E)-2,4-Decadienal	C ₁₀ H ₁₆ O	24.72	_	$6.93\pm0.52\mathrm{c}$	$18.78 \pm 0.89a$	$12.67 \pm 1.34 b$	_	25152-84-
17	(Z)-4,5-Epoxy-2-decenal	$C_{10}H_{16}O_2$	24.82	-	-	32.47	_	-	1000360-26 2
Ketones									
18	3-Hydroxy-2-butanone	$C_4H_8O_2$	1.59	$368.42 \pm 22.65a$	_	_	_	$114.79 \pm 2.57b$	513-86-0
19	3-Pentanone	C ₅ H ₁₀ O	7.56	—	19.81	—	-	—	96-22-0
20	Ethanone, 2-hydroxy-1,2-diphenyl	$C_{14}H_{12}O_2$	8.06	—	_	—	14.38	—	119-53-9
21	3-Methyl-cyclopentanone	C ₆ H ₁₀ O	9.97	$454.38 \pm 16.39b$	$662.36 \pm 20.03a$	—	-	—	1757-42-2
22	7-Azabicyclo[4,2,0]octan-8-one	C ₇ H ₁₁ NO	10.40	238.85	_	_	_	_	34102-49-3
23	2-Methyl-5-hydroxy-7-methoxy-3-Phenyl-4- chromenone	$C_{17}H_{14}O_4$	11.33	440.91	_	_	_	_	55927-39-4
24	2-(Formyloxy)-1-phenyl-ethanone	$C_9H_8O_3$	14.02	_	$18.20 \pm 1.57a$	_	-	$15.66\pm1.67b$	55153-12-3
25	1-Penten-3-one	C_5H_8O	10.72	8.62	_	_	_	_	1629-58-9
26	5-Methyl-4-hexen-3-one	C7H12O	15.87	—	_	—	8.98	—	13905-10-1
27	1-Phenyl-ethanone	C ₈ H ₈ O	17.69	—	_	$9.92\pm0.71a$	$8.49 \pm 1.57 \text{b}$	—	98-86-2
28	5-Methyl-1-phenyl-1-hexanone	C ₁₃ H ₁₈ O	17.69	$11.73 \pm 1.01 \mathrm{b}$	$7.35\pm0.50\mathrm{c}$	$19.09 \pm 1.51a$	_	_	25552-17-4
29	2-(1,1-Dimethylethyl)-Cyclobutanoe	C ₈ H ₁₄ O	17.80	19.56	_	_	_	_	4423-94-3

 $\overline{}$

Frontiers in Nutrition | www.frontiersin.org

(Continued)

Loose-Curd Cauliflower Quality and Mulching

TABLE 5 | Continued

Group (No.)	Volatile compounds	Chemical formula	Retention time/min			Content (µg/kg)			CAS
				CK1	CK2	T1	T2	ТЗ	-
30	1-Hepten-3-one	C7H12O	18.67	_	_	16.41	_	_	2918-13-0
31	3-Methyl-2-pentyl-2-cyclopenten-1-one	C ₁₁ H ₁₈ O	21.84	_	_	_	_	13.22	1128-08-1
32	[1,1'-Bicyclohexyl]-2-one	C ₁₂ H ₂₀ O	22.58	_	$8.38 \pm 1.51 \mathrm{b}$	_	19.35 ± 1.01a	11.72 ± 0.61 b	90-42-6
Alcohols									
33	(S)-(+)-1,2-Propanediol	$C_3H_8O_2$	1.53	_	_	365.49	_	_	4254-15-3
34	(E)-4-Hexen-1-ol	C ₆ H ₁₂ O	10.39	_	_	472.91	_	_	928-92-7
35	(E)-3-Hexen-1-ol	C ₆ H ₁₂ O	10.41	_	_	138.59	_	_	928-97-2
36	1-Hexanol	C ₆ H ₁₄ O	10.76	$13.07\pm0.50d$	$34.53\pm1.01\mathrm{c}$	$61.76\pm2.05b$	_	$95.21 \pm 4.10a$	111-27-3
37	2,3-Butanediol	$C_4H_{10}O_2$	14.75	_	_	276.00	_	_	19132-06-0
38	3-Methyl-3-heptanol	C ₈ H ₁₈ O	15.09	_	6.42	_	_	_	5582-82-1
39	2-Methylene cyclopentanol	C ₆ H ₁₀ O	16.95	18.61	_	_	_	_	20461-31-8
40	(S)-(+)-5-Methyl-1-heptanol	C ₈ H ₁₈ O	18.81	_	$5.23\pm0.60\mathrm{b}$	$22.18 \pm 0.99a$	_	_	57803-73-3
41	1-Nonanol	C ₉ H ₂₀ O	18.91	$27.26 \pm 1.66b$	$30.43\pm0.52\mathrm{b}$	$41.64 \pm 2.40a$	$10.48\pm0.88c$	_	143-08-8
42	(S)-(+)-6-Methyl-1-octanol	C ₉ H ₂₀ O	18.91	$20.16 \pm 0.54 b$	$21.31 \pm 1.52a$	_	_	_	110453-78-6
Esters									
43	Ethyl acetate	$C_4H_8O_2$	7.06	31.03	_	_	_	_	141-78-6
44	Methyl isothiocyanate	C_2H_3NS	7.13	15.31	_	_	_	_	556-61-6
45	2-Phenylethyl docosanoate	$C_{30}H_{52}O_2$	9.66	_	_	_	_	9.97	1000395-18- 6
46	(Z)-Hex-3-en-1-yl propyl carbonate	$C_{10}H_{18}O_3$	10.39	226.35	_	_	_	_	1000372-80- 5
47	(E,Z)-2-Butenoic acid, 3-hexenyl ester	C ₁₀ H ₁₆ O ₂	10.41	_	_	178.39	_	_	65405-80-3
48	Ethyl (E)-hex-3-enyl carbonate	$C_9H_{16}O_3$	10.42	_	_	_	_	440.46	1000373-83- 8
49	2-Methylbutyl isothiocyanate	C ₆ H ₁₁ NS	16.67	_	$7.10\pm0.52b$	11.25 ± 0.58a	_	_	4404-51-7
50	Octyl formate	C ₉ H ₁₈ O ₂	17.26	$18.65 \pm 0.85 d$	$24.61\pm2.00cd$	$32.07\pm2.06c$	72.24 ± 3.95a	$52.47 \pm 6.02b$	112-32-3
51	1,3-Benzenediol, monobenzoate	C ₁₃ H ₁₀ O ₃	17.69	$7.54\pm0.34b$	$14.43 \pm 2.62a$	_	_	_	136-36-7
52	2-Butenoic acid, 2-methyl-2-methylpropyl ester	$C_9H_{16}O_2$	18.69	_	_	_	$21.94 \pm 2.51a$	$15.35 \pm 0.52b$	66917-61-1
53	Butyl acrylate	C ₇ H ₁₂ O ₂	20.13	_	14.41 ± 1.06a	_	_	$8.77 \pm 0.68 b$	141-32-2
54	3-Methylthiopropyl isothiocyanate	$C_5H_9NS_2$	23.69	_	_	_	180.94 ± 7.19a	$152.75 \pm 6.14b$	505-79-3
55	Erucin	$C_6H_{11}NS_2$	25.70	_	_	_	$51.88 \pm 2.56b$	$70.26 \pm 6.21a$	4430-36-8
56	(2-Isothiocyanatoethyl)-benzene	C ₉ H ₉ NS	26.06	_	_	_	17.71 ± 1.48b	$22.64 \pm 2.14a$	2257/9/2
57	Ethyl Palmitate	C ₁₈ H ₃₆ O ₂	30.86	$12.25 \pm 0.64b$	$12.89 \pm 0.65b$	$23.39 \pm 3.04a$	_	15.72 ± 0.74b	628-97-7

(Continued)

TABLE 5 | Continued

Group (No.)	Volatile compounds	Chemical formula	Retention time/min			Content (µg/kg)			CAS
				CK1	CK2	T1	T2	тз	-
Hydrocarbo	ns								
58	1,3-Dimethyl-benzene	C ₈ H ₁₀	8.32	_	_	_	732.48	_	108-38-3
59	3-Ethyl-1,5-octadiene	C ₁₀ H ₁₈	11.87	_	_	_	_	44.17	1000114-87 7
60	Methyl ethyl cyclopentene	C ₈ H ₁₄	15.53	_	$18.71 \pm 2.67c$	_	$33.99\pm5.40\mathrm{b}$	$43.62 \pm 3.06a$	19780-56-4
61	3-Methyl-octane	C_9H_{20}	15.88	_	16.49	_	_	_	2216-33-3
62	5-Methyl-3-heptyne	C ₈ H ₁₄	15.99	_	$36.20 \pm 1.58b$	_	_	$89.46 \pm 4.28a$	61228-09-9
63	1-Ethyl-3-methyl-cyclopentane	C ₈ H ₁₆	16.96	_	_	_	_	20.11	3728-55-0
64	Spiro[2,4]hepta-4,6-diene	C ₇ H ₈	17.18	8.63	_	_	_	_	765-46-8
65	Ethyl benzene	C ₈ H ₁₀	17.41	_	_	_	178.75	_	100-41-4
66	Methyl-cyclohexane	C ₇ H ₁₄	17.80	$14.24 \pm 0.99b$	_	17.08 ± 0.57a	_	_	108-87-2
67	(E)-4-Ethyl-2-octene	C ₁₀ H ₂₀	17.80	_	_	24.76	_	_	74630-09-4
68	(Z)-4-Methyl-2-decene	C ₁₁ H ₂₂	17.80	30.63 ± 2.45a	$26.06 \pm 2.62b$	_	_	_	74630-30-1
69	Dodecane	C ₁₂ H ₂₆	17.81	$33.78 \pm 2.14c$	10.64 ± 0.51 d	_	$105.36 \pm 5.00b$	$228.00 \pm 9.42a$	112-40-3
70	1-Methyl-2-(1-methylpentyl)-cyclopropane	C ₁₀ H ₂₀	17.95	$16.81 \pm 1.59a$	$14.27\pm0.52b$	_	_	_	1000222-86 6
71	1-Methyl-2-ethyl-3-propyl-cyclobutane	C ₁₀ H ₂₀	18.67	_	16.17	_	_	_	61233-72-5
72	5-Methyl-3-undecene	C ₁₂ H ₂₄	18.81	$10.06\pm0.60a$	$9.37\pm0.58a$	_	_	_	1000061-84 1
73	1-Methyl-2-propyl-cyclopentane	C ₉ H ₁₈	18.81	_	15.53	_	_	_	3728-57-2
74	1-Methyl-4-(2-hydroxyethyl)-cyclohexane	C ₉ H ₁₈ O	18.98	_	_	109.97	_	_	4916-87-4
75	1-(2-Methylbutyl)-1-(1-methylpropyl)- cyclopropane	C ₁₂ H ₂₄	19.71	_	_	17.18	_	_	64723-36-0
76	Tridecane	C ₁₃ H ₂₈	20.22	$13.08 \pm 1.50 b$	$9.61 \pm 0.51 b$	_	103.46 ± 4.04a	113.92 ± 5.05a	629-50-5
77	3,6-Dimethyl-Undecane	C ₁₃ H ₂₈	20.22	_	15.11	_	_	_	17301-28-9
78	(Z)-1,1,3,4-Tetramethyl-cyclopentane	C ₉ H ₁₈	20.22	_	10.07	_	_	_	53907-60-1
79	4,8-Dimethyl-undecane	C ₁₃ H ₂₈	20.22	_	_	20.15	_	_	17301-33-6
80	3,7-Dimethyl-undecane	C ₁₃ H ₂₈	20.22	_	_	_	8.88	_	17301-29-0
81	5-Methyl-5-propyl-nonane	C ₁₃ H ₂₈	20.22	_	_	25.71	_	_	17312-75-3
82	1-lsocyano-3-methyl-benzene	C ₈ H ₇ N	20.80	$8.13\pm0.61b$	_	15.47 ± 1.59a	17.11 ± 1.54a	$16.15 \pm 0.94a$	20600-54-8
83	2,6,10-Trimethyl-dodecane	C ₁₅ H ₃₂	21.73	$9.15 \pm 0.94 b$	$10.02 \pm 1.01 b$	18.44 ± 1.46a	_	_	3891-98-3
84	Tetradecane	C ₁₄ H ₃₀	22.20	$31.99 \pm 2.58 \text{bc}$	24.89 ± 1.78 cd	$49.92 \pm 3.66a$	$33.31 \pm 2.08b$	$18.76 \pm 1.28d$	629-59-4
85	2,6,10-Trimethyltridecane	C ₁₆ H ₃₄	23.26	_	_	16.11 ± 1.54ab	$11.36 \pm 1.42b$	$16.51 \pm 2.22a$	3891-99-4
86	Pentadecane	C ₁₅ H ₃₂	23.92	$11.56 \pm 0.58c$	$7.18 \pm 0.65c$	29.38 ± 3.09a	$19.94 \pm 1.22b$	$11.83 \pm 0.61c$	629-62-9
Nitrogen- co	ontaining								
87	Benzadehyde o-benzyloxime	C ₁₄ H ₁₃ NO	9.34	_	_	_	_	254.05	1000144-83 7

Frontiers in Nutrition | www.frontiersin.org

(Continued)

Loose-Curd Cauliflower Quality and Mulching

Xie et al.

TABLE 5 | Continued

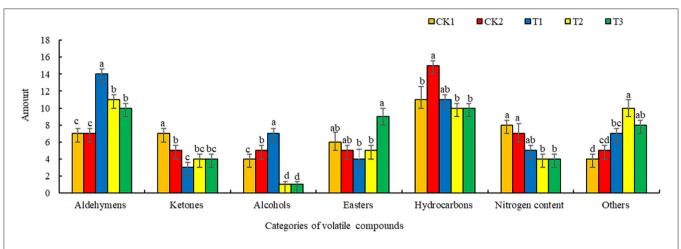
Group (No.)	Volatile compounds	Chemical formula	Retention time/min			Content (µg/kg)			CAS
				CK1	CK2	T1	T2	Т3	
88	3-Methyl-1H-1,2,4-triazole	$C_3H_5N_3$	9.59	7.63	_	_	_	_	7170/1/6
89	2,2'-azobis[2-Methyl-propanenitrile]	$C_8H_{12}N_4$	9.94	_	405.31	_	_	_	78-67-1
90	Cyclohexyl(2-methylcyclohexyl)-propanedinitrile	$C_{16}H_{24}N_2$	9.96	590.59	—	_	_	_	74764-55-9
91	2-Methyl-hexanedinitrile	$C_7H_{10}N_2$	10.42	_	158.51	-	—	_	16525-39-6
92	FurfuryImethylamphetamine	C ₁₅ H ₁₉ NO	12.54	7.46	—	—	—	—	13445-60-8
93	Methoxy-phenyl-oxime	$C_8H_9NO_2$	15.89	$229.72 \pm 3.65c$	385.41 ± 21.94a	$318.75\pm9.98\mathrm{b}$	$121.76 \pm 8.50 d$	$133.08\pm8.52d$	1000222-86 6
94	5-(Methylthio)-pentanenitrile	C ₆ H ₁₁ NS	18.57	$52.67\pm6.13d$	$58.83\pm4.82d$	$91.18\pm9.41\mathrm{c}$	$346.57 \pm 9.50a$	$150.07 \pm 11.03 b$	59121-25-4
95	4-(Methylthio)-butanenitrile	C_5H_9NS	19.85	$726.75\pm4.00b$	$560.40 \pm 25.91 \mathrm{c}$	$1472.88 \pm 70.64a$	_	_	59121-24-3
96	N,N-Dibutyl-formamide	C ₉ H ₁₉ NO	23.50	$8.43\pm0.66\text{b}$	$12.26\pm1.58b$	$16.53 \pm 1.24a$	_	_	761-65-9
97	3-Phenylpropanenitrile	C_9H_9N	24.41	$26.65\pm2.01\text{cd}$	$18.83\pm1.52d$	$45.11 \pm 3.06 \mathrm{c}$	$68.11 \pm 10.02b$	$89.73\pm8.68a$	645-59-0
98	5-Methyl-indolizine	C_9H_9N	25.72	_	-	-	13.43	_	1761-19-9
Others									
99	Acetic anhydride	$C_4H_6O_3$	1.72	_	-	87.47	_	_	108-24-7
100	Dimethyl ether	C_2H_6O	2.07	_	$135.88\pm7.44b$	$321.50 \pm 15.09a$	$97.27\pm6.41c$	$151.72 \pm 11.70 b$	115-10-6
101	2,2',3',5-Tetrahydro-2,3'-bifuran	$C_8H_{10}O_2$	7.28	_	_	36.93	_	_	98869-93-3
102	Propanoic acid, anhydride	$C_{6}H_{10}O_{3}$	7.54	_	_	_	73.89	_	123-62-6
103	Non-anoic acid 2-phenylethylester	$C_{17}H_{26}O_2$	9.70	54.68	_	_	_	_	57943-67-6
104	(Z)-3-Hexen-1-ol, formate	$C_7H_{12}O_2$	10.41	—	239.56	—	—	—	33467-73-1
105	Dimethyl trisulfide	$C_2H_6S_3$	12.43	$21.22\pm1.74\mathrm{c}$	$28.44\pm3.12\mathrm{c}$	$36.36\pm6.63 \text{bc}$	$48.65\pm7.31b$	$103.21 \pm 4.97a$	3658-80-8
106	2-Pentyl-furan	$C_9H_{14}O$	12.54	_	_	_	_	10.78	3777-69-3
107	2-Propyl-furan	C7H10O	15.99	$40.51\pm3.03b$	—	$55.18 \pm 3.10a$	—	_	4229-91-8
108	2-Methoxy-phenol	$C_7H_8O_2$	18.58	_	_	_	$15.89 \pm 1.59a$	$15.78 \pm 0.95a$	90-05-1
109	1,4-Dimethoxy-benzene	$C_8H_{10}O_2$	19.58	_	_	_	9.06	_	150-78-7
110	1,2-Dimethoxy-benzene	$C_8H_{10}O_2$	19.63	_	_	_	$16.20 \pm 0.64a$	13.78 ± 1.17a	91-16-7
111	Valeric anhydride	C ₁₀ H ₁₈ O ₃	20.41	—	$5.67\pm0.55b$	$21.33 \pm 2.57a$	$8.93\pm0.83b$		2082-59-9
112	Tetrasulfide, dimethyl	$C_2H_6S_4$	20.52	_	_	_	_	12.59	5756-24-1
113	2-Hexyl-furan	C ₁₀ H ₁₆ O	23.20	_	_	_	$\textbf{22.80} \pm \textbf{3.52b}$	$30.07\pm2.06a$	3777-70-6
114	4-(1-Methylpropyl)-phenol	C ₁₀ H ₁₄ O	23.28	$24.77\pm2.71b$	$22.81 \pm 2.56b$	$46.21 \pm 4.52a$	$44.12 \pm 4.74a$	$37.01 \pm 2.65a$	99-71-8
115	2-(1-Methylpropyl)-phenol	C ₁₀ H ₁₄ O	23.28	_	_	_	33.51	_	89-72-5
Total content/(µg/k	g)		4,209.15 ± 23.13d	$4,458.53 \pm 126.078$ cd	$6,867.59 \pm 366.38a$	4,792.04 ± 302.14bc	5,169.63 ± 287.34b		

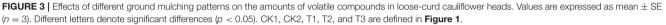
Values are expressed as the mean \pm SE (n = 3). Different letters denote significant differences (p < 0.05). CK1, CK2, T1, T2, and T3 are defined in Figure 1.

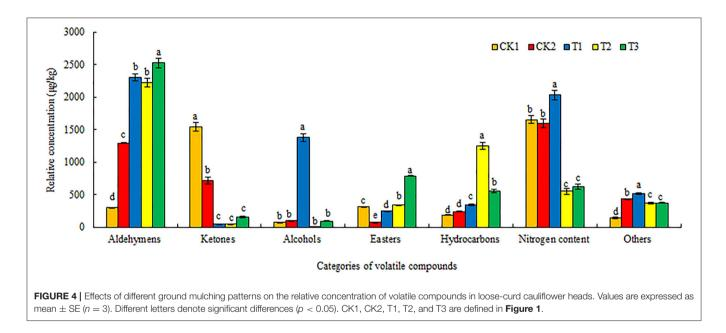
Xie et al.

"-", Not detected.

Loose-Curd Cauliflower Quality and Mulching





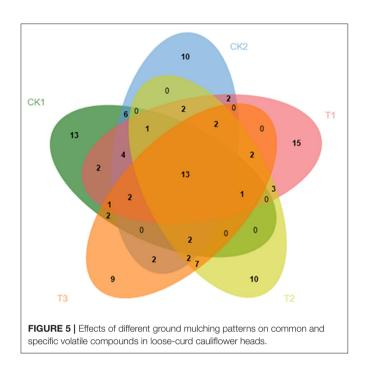


treatment brought about significantly more abundant nitrogencontaining substances, alcohols, and other compounds than the CK1 and CK2 treatments.

Effects of Different Ground Mulching Patterns on Common and Specific Volatile Compounds in Loose-Curd Cauliflower Heads

As shown in **Figure 5**, only 13 types of volatile substances were common among the 5 treatments, indicating that different ground cover methods have a major impact on the types of volatile compounds detected in loose-curd cauliflower heads. The 13 common compounds comprised 5 aldehydes, 1 ester, 2 hydrocarbons, 3 nitrogen-containing substances, and 2 other substances; no ketones or alcohols were detected. Methoxy-phenyl-oxime was most abundant among the common substances, reaching 385.41 μ g/kg. CK1, CK2, T1, T2, and

T3 treatments produced 13, 10, 15, 10, and 9 specific compounds, respectively. Among the 13 substances unique to the CK1 treatment, there were 4 ketones, 1 alcohol, 3 esters, 1 hydrocarbon, 3 nitrogen-containing substances, and 1 other substance, but no aldehydes. Of these, cyclohexyl(2methylcyclohexyl)-propanedinitrile content was the highest, reaching 590.59 µg/kg. The 10 substances unique to CK2 treatment, included 1 ketone, 1 alcohol, 5 hydrocarbons, 2 nitrogen-containing substances, and 1 other substance, but 0 aldehydes or esters. At a maximum of 405.31 µg/kg, 2,2'-azobis[2-methyl-propanenitrile] was the most abundant substance specific to CK2 treatment. T1 treatment produced 3 aldehydes, 1 ketone, 4 alcohols, 1 ester, 5 hydrocarbons, and 2 other substances, but 0 nitrogen-containing compounds, as part of the 15 substances unique to T1 treatment. (E)-4-hexen-1-ol was the substance with the highest content, of those substances



specific to T1 treatment, reaching 472.91 µg/kg. T2 treatment brought about 1 type of aldehyde, 2 ketones, 1 nitrogencontaining compound, 3 hydrocarbons, and 3 other substances among the 10 types of substances unique to T2 treatment; 0 alcohols and esters were detected. 4-methyl-3-pentenal was the substance with the highest content, reaching 1112.77 µg/kg. T3 treatment produced 9 unique substances, including 1 aldehyde, 1 ketone, 2 esters, 1 nitrogen-containing compound, 2 hydrocarbons, and 2 other substances, but 0 alcohols. Of these ethyl (E)-hex-3-enyl carbonate was most abundant, reaching 440.46 µg/kg.

Principal Component Analysis of Different Coverage Treatments

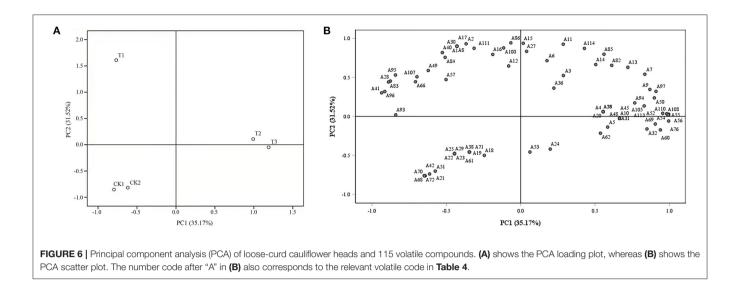
The PCA loading plot of the different treatments is shown in **Figure 6A**. The sum of the first two principal components reached 66.69%, of which PC1 and PC2 represented 35.17 and 31.52% of the total variance, respectively. Treatments were divided into three groups. The second principal component sorted the T1 treatment into a group and was located in the second quadrant, whereas the CK1 and CK2 treatments were the first and second principal components, close to one group and located in the third quadrant. For the T2 and T3 treatments, the first and second principal components were close to one group and located in the first and fourth quadrants, respectively.

Figure 6B reveals that (E)-2-hexenal (A3), 4-(methylthio)butanenitrile (A95), and 4-methyl-3-pentenal (A4) were the three volatile substances with the highest content in loosecurd cauliflower heads, at 1565.9, 1472.88, and 1112.77 μ g/kg, respectively. The T1 treatment, which formed a separate group, was mainly enriched in 1,5-pentanedial (A1), 1-hepten-3-one (A2), (E)-4-oxohex-2-enal (A8), 1-decanal (A15), (Z)-4,5-epoxy-2-decenal (A17), 1-hepten-3-one (A30), (S)-(+)-5-Methyl-1-heptanol (A40), pentadecane (A86), dimethyl ether (A100), and valeric anhydride (A111). Both the T2 and T3 treatments contained high amounts of benzaldehyde (A7), (E,E)-2,4-heptadienal (A9), 1-nonanal (A13), octyl formate (A50), 3-methylthiopropyl isothiocyanate (A54), erucin (A55), (2isothiocyanatoethyl)-benzene (A56), 2-methoxy-phenol (A108), and 1,2-dimethoxy-benzene (A110). Moreover, both CK1 and CK2 treatments resulted in high levels of 3-methylcyclopentanone (A21), (S)-(+)-6-methyl-1-octanol (A42), and (Z)-4-methyl-2-decene (A68).

DISCUSSION

Because of the long-term excessive application of chemical fertilizers, deficient soil organic matter, soil compaction, and reduced soil water, fertilizer utilization and in output have severely restricted the development of agriculture in arid and semi-arid areas (36-38). However, straw mulching can increase the organic matter content in soil and improve both soil water use efficiency and crop yield (39, 40). Dry matter represents the structures by which crops absorb nutrients and conduct photosynthesis, of which the accumulated products are reasonably distributed, which is conducive to increasing crop production. Studies have shown that straw mulching can increase corn kernel yield by 16.40%, by increasing the contribution rate of the various organs of the corn plant (41). This study found that dual mulching with straw and mulching film (T1 treatment) promoted the accumulation of dry matter during the entire growth period, as measured at different points in the growth cycle, compared with plastic film mulch only (CK2). The dry weight of the above- and below ground plant structures, increased by 21.01 and 18.12%, 10.24 and 17.37%, and 11.83 and 16.57%, respectively (Table 2). Dual mulching with straw and mulching film (T1) promoted the accumulation of dry matter, which translated into increased yield. A previous study in Northwest China has indicated that a combination of straw mulching with no-tillage and plastic film mulching substantially increased corn yield, by 13.00% (42). Our study also found that dual mulching with straw and mulching film (T1) could increase the economic and biological yield of loosecurd cauliflower by 12.98 and 6.51%, respectively, compared with plastic film coverage only (CK2). Moreover, the yield of loose-curd cauliflower grown in soil treated with inter-row straw mulch (T2) and full straw mulch (T3), was significantly reduced (Table 3). On the one hand, this may be due to the poor heat preservation and water retention effect of inter-row straw mulch (T2). On the other hand, full straw mulching (T3) lowers the growth temperature of crops at the seedling stage, delaying crop growth, which is not conducive to the accumulation of dry matter and reduces output. Another previous study has found that straw mulching throughout the year could increase the yield of dryland wheat in China, and achieve increased yield and efficiency (12).

Xie et al.



Excessive application of fertilizers causes vegetable quality to decline. Studies have shown that drip irrigation, combined with straw mulching, can substantially increase the sugar, vitamin C, and lycopene content in tomato fruit (43), similar to the results of the present study. It has further been shown that straw mulching can substantially increase the protein content of rice, reduce the content of brown rice, effectively balance rice quality indicators, and notably improve the overall quality of rice (44). Our results showed that dual mulching with straw and plastic film (T1) significantly improved the quality of loosecurd cauliflower heads, compared with plastic film mulching only (CK2). Accordingly, the soluble sugar and vitamin C content increased significantly-by 18.46 and 8.12%, respectivelywhile the nitrate content was significantly reduced by 25.57% (Figure 2). The reason may be that the return of straw to the field increases the organic matter content in the soil, which improves the quality of vegetables.

The accumulation of mineral elements is of great significance for improving the quality of vegetables. Our study showed that the macro- (P, K), meso- (Ca, Mg), and micro- (trace) elements (Fe, Mn, Zn) in the loose-curd cauliflower heads grown under T1, T2, and T3 treatments had increased, of which those from soil subjected to full straw mulch (T3) treatment, revealed the greatest increase (Table 4). This is ascribed to straw mulch improving soil fertility and promoting the accumulation of mineral elements. Researchers have shown that straw mulching treatment increases the N, P, and K content of spinach, throughout its growing season. This may be because straw is rich in these elements, and straw mulching promotes their absorption by spinach (40). It has further been indicated that, compared with clear tillage, straw mulching treatment substantially increases macro-, meso-, and microelement content in apples (45), correlating with the results of this study. Other studies have indicated that straw mulching treatment increases the mineral element content in potato tubers, compared with no mulching (46).

The results of this experiment showed that straw mulching treatment significantly increased the volatile compound content

in loose-curd cauliflower heads, while the volatile compound content and quantity increased most significantly in soil subjected to dual mulching with straw and plastic film (T1) (Figures 3, 4). This may be because the return of straw to the field increases the organic matter content in soil, which, in turn, could increase the types and content of volatile compounds (47). Our results showed that 115 volatile compounds were detected among the 5 treatments prepared in this experiment, which mainly comprised aldehydes, ketones, alcohols, esters, hydrocarbons, and other compounds (Table 5). Glucosinolatestypes of sulfur-containing secondary metabolites-are unique to cruciferous vegetables. When plant cells are damaged, myrosinase is released and converts glutamine into various volatile compounds, including isothiocyanates and nitriles, which have antibacterial and anti-inflammatory functions, as well as anticancer effects. Additionally, isothiocyanates provide vegetables with a pungent odor, which is very important for food sensory characteristics (48-50). This experimental study showed that 1-isothiocyanato-3-(methylthio)-propane, erucin, (2-isothiocyanatoethyl)-benzene, and 5-(methylthio)pentanenitrile, the contents of 4-(methylthio)-butanenitrile and 3-phenylpropanenitrile, had been increased to varying degrees (Table 5), indicating that straw mulching treatment aided the decomposition of glucosinolates in loose-curd cauliflower heads. Moreover, straw mulching might maintain a suitable temperature of the cultivated layer, improve the activity of myrosinase, and promote the decomposition of glucosinolates into nitriles and isothiocyanates (51). Among the treatment preparations in this experiment, dual mulching with straw and mulching film (T1) elicited the most types of volatile substances in loose-curd cauliflower heads. Further, major differences were detected in the absolute content of volatile compounds between cauliflower grown under straw mulching treatment and those grown in an open field without mulching (CK1) or with plastic film mulching (CK2). The content of aldehydes and esters in cauliflower grown under the straw mulching treatment was higher, whereas dual mulching with straw and plastic film (T1) significantly increased the content of alcohols, in particular; T1 treatment uniquely elevated the content of four alcohols, which were (S)-(+)-1,2-propanediol, (E)-4-hexen-1-ol, (E)-3-hexen-1-ol, and 2,3-butanediol, amounting to 365.49 μ g/kg, 472.91, 138.59, and 276.00 μ g/kg respectively (**Figure 4**).

 β -ionone, 2-phenylethanol, methyl salicylate, and 2isobutylthiazole were not detected in the loose-curd cauliflower heads analyzed in this study, which may have been caused by factors such as variety analyzed, cultivation conditions, and the environment (25, 52). However, dimethyl trisulfide-a volatile compound in loose-curd cauliflower that produces a pungent odor-as well as dimethyl tertrasulfide, with the smell of garlic, were detected. These two compounds are also detected in cabbage and other cauliflower varieties, and their content is typically higher in vegetables of the Brassica species (35, 53). The results of this experiment revealed 13 and 10 unique compounds, respectively, in cauliflower grown in the open field without mulch (CK1) and those grown under plastic film mulch (CK2) treatment, compared with 15 unique compounds under the straw and plastic dual mulch (T1) treatment. Moreover, 10 unique compounds were detected under inter-row straw mulch (T2) and 9, under full straw mulch (T3), indicating that the dual mulch (T1) technique had the greatest impact on accumulation of volatile components in loose-curd cauliflower heads. The results showed that 13 types of volatile compounds-mainly comprising aldehydes and hydrocarbons-were detected among the different ground cover treatments, indicating that the ground cover method had a greater impact on the volatile compounds in loose-curd cauliflower heads (Figure 5), than the differences in water, temperature, and soil fertility between different treatments, which were speculated to have a certain effect. The aromatic compounds in loose-curd cauliflower heads detected in this study, were mainly green, fruity, and floral. Green aroma compounds were the most abundant, of which (E)-2-hexenal had the highest content, presenting a fruity aroma. Others have also detected this compound, which is an effective flavor component, in cabbage heads (35).

The potential volatile compounds in loose-curd cauliflower heads were analyzed using the scatter diagram and loading graph, to find different compounds and comprehensively evaluate the influence of different ground covering methods on these volatile compounds. Subsequent to PCA, data could be divided into three groups; the first and second principal components of CK1 and CK2 were similar and sorted into one group, whereas, in the T2 and T3 treatments, the first and second principal components were close to one group, and the second principal component sorted the T1 treatment into a separate group (Figure 6A). The scatter plot-through which the characteristic volatile substances in loose-curd cauliflower heads were further explored—indicated that (E)-2-hexenal (A3), 4-(methylthio)-butanenitrile (A95), and 4-methyl-3-pentenal (A4) were characteristic volatile substances of loose-curd cauliflower heads. T1 treatment enriched 1,5pentanedial (A1), 1-hexanal (A2), (E)-4-oxohex-2-enal (A8), 1-decanal (A15), (Z)-4,5-epoxy-2-decenal (A17), 1-hepten-3one (A30), (S)-(+)-5-methyl-1-heptanol (A40), pentadecane (A86), dimethyl ether (A100), and valeric anhydride (A111) (Figure 6B). Few reports on the flavor compounds in loose-curd cauliflower heads, exist and many related uncertainties remain to be solved. For example, the contribution of volatile compounds detected in loose-curd cauliflower heads to its flavor, is still unclear and the effect of straw mulching on improving the flavor of loose-curd cauliflower, needs to be explored. Evaluation of this mechanism would further provide a basis for the synthesis and adjustment of volatile compounds, and establish the relationship between the quality, yield, and volatile compounds in loose-curd cauliflower. In turn, this would provide a theoretical basis and technical support for the production of high-yield and -quality, open field loose-curd cauliflower.

CONCLUSION

The results of this study showed that dual mulching with straw and plastic film promoted the accumulation of dry matter in, increased the yield of, and improved the soluble sugar, protein, and vitamin C and mineral element content in loosecurd cauliflower, while significantly reducing the nitrate content. A total of 115 volatile compounds were identified in loosecurd cauliflower heads, using HS-SPME-GC-MS metho-dology, mainly aldehydes, ketones, alcohols, esters, hydrocarbons, nitriles and ethers. Dual mulching with straw and plastic film increased the total number and total content of volatile compounds in loose-curd cauliflower. Moreover, the number and content of alcohol and aldehyde substances increased significantly. In summary, the dual mulching with straw and plastic film could significantly improve the yield and quality of loose-curd cauliflower, and effectively improve the flavor of loose-curd cauliflower heads. This mulching technique could be applied in corn production areas to realize and theoretically support the production of high-quality, high-yield open field vegetables, as well as crop stalk recycling.

DATA AVAILABILITY STATEMENT

The original contributions presented in the study are included in the article/supplementary material, further inquiries can be directed to the corresponding authors.

AUTHOR CONTRIBUTIONS

JLy, JY, YX, and JLi conceived and designed the research. YX and JLi conducted the experiments. YX, JW, and NJ analyzed the data and prepared the figures and illustrations. YX wrote the manuscript. JLy, JY, LJ, SWe, SWa, JX, ZF, and GZ read the manuscript and made valuable inputs. All authors read and approved the submission of the manuscript.

FUNDING

This research was funded by the Education Science and Technology Innovation Project of Gansu Province (GSSYLXM-02), National Modern Agricultural Industrial System Special Project (CAR-23-C-07), the Special project of Central Government Guiding Local Science and Technology Development (ZCYD-2021-07), Gansu People's Livelihood Science and Technology Project (20CX9NA099), Gansu

REFERENCES

- Hsin-Chia H, Joshipura KJ, Rui J, Hu FB, David H, Smith-Warner SA, et al. Fruit and vegetable intake and risk of major chronic disease. *J Natl Cancer Inst.* (2005) 97:1307–8. doi: 10.1093/jnci/dji107
- Keck AS, Finley JW. Cruciferous vegetables: cancer protective mechanisms of glucosinolate hydrolysis products and selenium. *Integr Cancer Ther.* (2004) 3:5–12. doi: 10.1177/1534735403261831
- Armah CN, Derdemezis C, Traka MH, Dainty JR, Doleman JF, Saha S, et al. Diet rich in high glucoraphanin broccoli reduces plasma LDL cholesterol: evidence from randomised controlled trials. *Mol Nutr Food Res.* (2015) 59:918–26. doi: 10.1002/mnfr.201400863
- Xu CC, Zheng G, Nie SM. Development status, existing problems and countermeasures of plateau summer food vegetable-based on investigation in Yuzhong county, Gansu province. *Agric Resour Regional China*. (2016) 37:52– 6. doi: 10.7621/cjarrp.1005-9121.20160207
- Zhao BQ, Li XY, Li XP, Shi XJ, Huang SM, Wang BR, et al. Long-term fertilizer experiment network in China: crop yields and soil nutrient trends. *Agron J.* (2010) 102:216–30. doi: 10.2134/agronj2009.0182
- Jing X, Huang H. Research on current situation and strategy of online marketing of plateau summer vegetables in Gansu. *MATEC Web Conf.* (2018) 228:05008. doi: 10.1051/matecconf/201822805008
- Li P. Establishment of evaluation model of straw resource utilization potential based on dynamic weighting. *Environ Dev Sustain*. (2020) 23:5486–503. doi: 10.1007/s10668-020-00826-7
- Lu F. How can straw incorporation management impact on soil carbon storage? A meta-analysis. *Mitigation Adaptation Strateg Glob.* (2015) 20:1545– 68. doi: 10.1007/s11027-014-9564-5
- Chen JM, Li CL, Ristovski Z, Milic A, Gu YT, Islam MS, et al. A review of biomass burning: Emissions and impacts on air quality, health and climate in China. *Sci Total Environ.* (2016) 579:1000–34. doi: 10.1016/j.scitotenv.2016.11.025
- Meng Y, Li R, Cui LL, Wang ZM, Fu HB. Phosphorus emission from open burning of major crop residues in China. *Chemosphere*. (2021) 288:132568. doi: 10.1016/j.chemosphere.2021.132568
- Shang XY, Song SQ, Yang JW. Comparative environmental evaluation of straw resources by LCA in China. *Adv Mater Sci Eng.* (2020) 2020:1–16. doi: 10.1155/2020/4781805
- Zhao HB, Mao A, Yang HM, Wang T, Dou YX, Wang ZH, et al. Increased dryland wheat economic returns, and decreased greenhouse gas emissions by year-round straw mulching in dryland areas of China. J Cleaner Prod. (2021) 325:129337. doi: 10.1016/j.jclepro.2021.129337
- Sharma P, Abrol V, Sharma RK. Impact of tillage and mulch management on economics, energy requirement and crop performance in maize–wheat rotation in rainfed subhumid inceptisols, India. *Eur J Agron.* (2011) 34:46–51. doi: 10.1016/j.eja.2010.10.003
- Shen JY, Zhao DD, Han HF, Zhou XB, Li QQ. Effects of straw mulching on water consumption characteristics and yield of different types of summer maize plants. *Plant Soil Environ.* (2012) 58:161–6. doi: 10.17221/404/2011-PSE
- Fan J, Gao Y, Wang QJ, Malhi SS, Li Y. Mulching effects on water storage in soil and its depletion by alfalfa in the loess plateau of northwestern China. *Agric Water Manag.* (2014) 138:10–6. doi: 10.1016/j.agwat.2014.02.018
- Wang J, Sainju UM. Aggregate-associated carbon and nitrogen affected by residue placement, crop species, and nitrogen fertilization. *Soil Sci.* (2014) 179:153–65. doi: 10.1097/SS.000000000000051
- Li RF, Ruan XH, Bai Y, Ma TH, Liu CQ. Effect of wheat-maize straw return on the fate of nitrate in groundwater in the Huaihe River Basin, China. *Sci Total Environ.* (2017) 592:78–85. doi: 10.1016/j.scitotenv.2017.03.029
- Zhang M, Cheng G, Feng H, Sun BH, Zhao Y, Chen HX, et al. Effects of straw and biochar amendments on aggregate stability, soil organic carbon, and

Province Top Leading Talent Program (GSBJLJ-2021-14), and Gansu Provincial Department of Education: Excellent Postgraduate Innovation Star Project (2021CXZX-373).

enzyme activities in the Loess Plateau, China. *Environ Sci Pollut Res.* (2017) 24:10108–20. doi: 10.1007/s11356-017-8505-8

- Li H, Dai MW, Dai SL, Dong XJ. Current status and environment impact of direct straw return in China's cropland-A review. *Ecotoxicol Environ Saf.* (2018) 159:293–300. doi: 10.1016/j.ecoenv.2018.05.014
- Yin HJ, Zhao WQ, Li T, Liu XY, Cheng X, Liu Q. Balancing straw returning and chemical fertilizers in China: Role of straw nutrient resources. *Renewable Sustain Energy Rev.* (2018) 81:2695–702. doi: 10.1016/j.rser.2017.06.076
- Yin W, Yu A Z, Chai Q, Hu FL, Feng FX, Gan YT. Wheat and maize relayplanting with straw covering increases water use efficiency up to 46%. *Agron Sustain Dev.* (2015) 35:815–25. doi: 10.1007/s13593-015-0286-1
- 22. Zhao H, Xiong YC, Li FM, Wang RY, Qiang SC, Yao T F, et al. Plastic film mulch for half growing-season maximized WUE and yield of potato via moisture-temperature improvement in a semi-arid agroecosystem. *Agric Water Manage*. (2012) 104:68–78. doi: 10.1016/j.agwat.2011.11.016
- Li SY, Li Y, Lin HX, Feng H, Dyck M. Effects of different mulching technologies on evapotranspiration and summer maize growth. *Agric Water Manage*. (2018) 201:309–18. doi: 10.1016/j.agwat.2017.10.025
- Chang L, Han FX, Chai SX, Cheng HB, Chen YZ. Straw strip mulching affects soil moisture and temperature for potato yield in semiarid regions. *Agron J.* (2019) 112:1126–39. doi: 10.1002/agj2.20103
- Wang XJ, Jia ZK, Liang LY. Effect of straw incorporation on the temporal variations of water characteristics, water-use efficiency and maize biomass production in semi-arid China. *Soil Tillage Res.* (2015) 153:36–41. doi: 10.1016/j.still.2015.04.011
- Zou YF, Feng H, Wu SF, Dong QG, Siddique KHM. An ammoniated straw incorporation increased biomass production and water use efficiency in an annual wheat-maize rotation system in semi-arid China. *Agronomy*. (2020) 10:243. doi: 10.3390/agronomy10020243
- Hu LL, Liao WB, Dawuda M, Yu JH, Lv J. Appropriate NH4⁺: NO3⁻ ratio improves low light tolerance of mini Chinese cabbage seedlings. *BMC Plant Biol.* (2017) 17:22. doi: 10.1186/s12870-017-0976-8
- 28. Li H, Li H. Principles and Techniques of Plant Physiological Biochemical Experimental. Higher Education Press: Beijing (2000).
- Sedmak JJ, Grossberg SE. A rapid, sensitive, and versatile assay for protein using coomassie brilliant blue G250. *Anal Biochem.* (1977) 79:544–52. doi: 10.1016/0003-2697(77)90428-6
- Arya SP, Mahajan M, Jain P. Non-spectrophotometric methods for the determination of Vitamin C. Anal Chim Acta. (2000) 417:1–14. doi: 10.1016/S0003-2670(00)00909-0
- Cataldo DA, Maroon M, Schrader LE, Youngs VL. Rapid colorimetric determination of nitrate in plant-tissue by nitration of salicylic-acid. *Commun Soil Sci Plant Anal.* (1975) 6:71–80. doi: 10.1080/001036275093 66547
- Konieczynski P, Wesolowski M. Total phosphorus and its extractable form in plant drugs. Interrelation with selected micro- and macroelements-science direct. *Food Chem.* (2007) 103:210–16. doi: 10.1016/j.foodchem.2006.08.008
- 33. Nea?ă G, Hoza G, Teodorescu RI, Basarabă A, Petcuci A, Sima RJ. Phosphorus, potassium and nitrate contents in fruit of pickling cucumbers grown in a high tunnel. *Notulae Botanicae Horti Agrobotanici Cluj-Napoca*. (2016) 44:541–7. doi: 10.15835/nbha44210354
- 34. Ding J, Jiang X, Guan D, Zhao B, Ma M, Zhou B, et al. Influence of inorganic fertilizer and organic manure application on fungal communities in a longterm field experiment of Chinese Mollisols. *Appl Soil Ecol.* (2017) 111:114–22. doi: 10.1016/j.apsoil.2016.12.003
- 35. Wei S, Xiao X, Wei L, Li L, Li G, Liu F, et al. Development and comprehensive HS-SPME/GC–MS analysis optimization, comparison, and evaluation of different cabbage cultivars (*Brassica oleracea L.* var. *capitata* L.) volatile components. *Food Chem.* (2020) 340:128166. doi: 10.1016/j.foodchem.2020.128166

- Mupangwa W, Twomlow S, Walker, S. The influence of conservation tillage methods on soil water regimes in semi-arid southern Zimbabwe. *Phys Chem Earth.* (2008) 33:762–7. doi: 10.1016/j.pce.2008.06.049
- Wang XL, Yan JK, Zhang X, Zhang SQ, Chen YL. Organic manure input improves soil water and nutrients use for sustainable maize (Zea mays. L) productivity on the Loess Plateau. PLoS ONE. (2020) 15:e0238042. doi: 10.1371/journal.pone.0238042
- Qin XL, Huang TT, Lu C, Dang PF, Zhang MM, Guan XK, et al. Benefits and limitations of straw mulching and incorporation on maize yield, water use efficiency, and nitrogen use efficiency. *Agric Water Manage*. (2021) 256:107128. doi: 10.1016/j.agwat.2021.107128
- Li R, Hou XQ, Jia ZK, Han QF, Ren XL, Yang BP. Effects on soil temperature, moisture, and maize yield of cultivation with ridge and furrow mulching in the rainfed area of the Loess Plateau, China. *Agric Water Manage*. (2013) 116:101–9. doi: 10.1016/j.agwat.2012.10.001
- Yan W, Jiang J, Zhu L, Zhang L, Li H, Gu J. Straw mulching improves soil fertility and productivity of water spinach (*ipomoea aquatica* forsk.) under plastic tunnel. *Commun Soil Sci Plant Anal.* (2021) 52:2958–70. doi: 10.1080/00103624.2021.1971696
- Yin W, Chen G, Feng F, Guo Y, Hu F, Chen G, et al. Straw retention combined with plastic mulching improves compensation of intercropped maize in arid environment. *Field Crops Res.* (2017) 204:42–51. doi: 10.1016/j.fcr.2017.01.005
- Yin W, Zhao C, Chai Q, Guo Y, Feng FX, Yu AZ. Effects of previous wheat straw on the yield of maize in the oasis irrigation region. *Crop Sci.* (2017) 57:3217–26. doi: 10.2135/cropsci2016.08.0672
- 43. Samui I, Skalicky M, Sarkar S, Brahmacri K, Sau S, Ray K, et al. Yield response, nutritional quality and water productivity of tomato (*solanum lycopersicum* L.) are influenced by drip irrigation and straw mulch in the coastal saline ecosystem of ganges delta, India. *Sustainability*. (2020) 12:6779. doi: 10.3390/su12176779
- 44. Yan FJ, Sun YJ, Xu H, Yin YZ, Wang HY, Wang CY, et al. Effects of wheat straw mulch application and nitrogen management on rice root growth, dry matter accumulation and rice quality in soils of different fertility. *Paddy Water Environ.* (2018) 16:507–18. doi: 10.1007/s10333-018-0643-1
- Zhou JT, Zhao DY, Cheng CG, Yan, et al. The effect of mulching on the change of mineral element content in leaves and fruits during apple growth period. *Econ For Res.* (2020) 38:58–67. doi: 10.14067/j.cnki.1003-8981.2020.03.007
- Emad J, Allen V, Barker M, Hashemi A, Sadeghpour, T. Improving yield and mineral nutrient concentration of potato tubers through cover cropping. *Field Crops Res.* (2017) 212:45–51. doi: 10.1016/j.fcr.2017.06.023
- 47. Sun N, Wang LY, Sun YX, Zou GY, Huang SW. Replacement of some chemical fertilizers with pig manure and straw can improve the nutritional quality of

tomatoes and the types and quantities of volatile flavor substances. J Plant Nutr Fertilizers. (2020) 26:1106–16. doi: 10.11674/zwyf.19372

- Erwan E, Céline B, Daniel L, Corre I, Souchon N. Flavor-Active compounds potentially implicated in cooked cauliflower acceptance. J Agric Food Chem. (2002) 50:6459–67. doi: 10.1021/jf025579u
- Singh SV, Singh K. Cancer chemoprevention with dietary isothiocyanates mature for clinical translational research. *Carcinogenesis*. (2012) 33:1833–42. doi: 10.1093/carcin/bgs216
- Liu Y, Zhang H, Umasnkar S, Liang X, Lee H, Swarup S, et al. Characterization of plant volatiles reveals distinct metabolic profiles and pathways among 12 brassicaceae vegetables. *Metabolites*. (2018) 8:94. doi: 10.3390/metabo8040094
- 51. Hanschen FS, Klopsch R, Oliviero T, Schreiner M, Verkerk R, Dekker M. Optimizing isothiocyanate formation during enzymatic glucosinolate breakdown by adjusting pH value, temperature and dilution in Brassica vegetables and Arabidopsis tliana. *Sci Rep.* (2017) 7:40807. doi: 10.1038/srep40807
- Bai J, Baldwin EA, Imahori Y, Kostenyuk I, Burns J, Brecht JK. Chilling and heating may regulate C6 volatile aroma production by different mecnisms in tomato (Solanum lycopersicum) fruit. *Postharvest Biol Technol.* (2011) 60:111–20. doi: 10.1016/j.postharvbio.2010.12.002
- Banerjee A, Variyar PS, Chatterjee S, Sharma A. Effect of post harvest radiation processing and storage on the volatile oil composition and glucosinolate profile of cabbage. *Food Chem.* (2014) 151:22–30. doi: 10.1016/j.foodchem.2013.11.055

Conflict of Interest: The authors declare that the research was conducted in the absence of any commercial or financial relationships that could be construed as a potential conflict of interest.

Publisher's Note: All claims expressed in this article are solely those of the authors and do not necessarily represent those of their affiliated organizations, or those of the publisher, the editors and the reviewers. Any product that may be evaluated in this article, or claim that may be made by its manufacturer, is not guaranteed or endorsed by the publisher.

Copyright © 2022 Xie, Li, Jin, Wei, Wang, Jin, Wang, Xie, Feng, Zhang, Lyu and Yu. This is an open-access article distributed under the terms of the Creative Commons Attribution License (CC BY). The use, distribution or reproduction in other forums is permitted, provided the original author(s) and the copyright owner(s) are credited and that the original publication in this journal is cited, in accordance with accepted academic practice. No use, distribution or reproduction is permitted which does not comply with these terms.