Full Research Paper

Open Access

Knorr-Rabe partial reduction of pyrroles: Application to the synthesis of indolizidine alkaloids

Brendon S Gourlay¹, John H Ryan² and Jason A Smith^{*1}

Address: ¹School of Chemistry, University of Tasmania, Hobart, Australia and ²CSIRO Division of Molecular and Health Technologies, Bag 10, Clayton South, Victoria, Australia

Email: Brendon S Gourlay - gourlayb@utas.edu.au; John H Ryan - Jack.Ryan@csiro.au; Jason A Smith* - Jason.Smith@utas.edu.au * Corresponding author

Published: 15 January 2008

Beilstein Journal of Organic Chemistry 2008, 4:3 doi:10.1186/1860-5397-4-3

This article is available from: http://bjoc.beilstein-journals.org/content/4/1/3

© 2008 Gourlay et al; licensee Beilstein-Institut

This is an Open Access article distributed under the terms of the Creative Commons Attribution License (<u>http://creativecommons.org/licenses/by/2.0</u>), which permits unrestricted use, distribution, and reproduction in any medium, provided the original work is properly cited.

Received: 8 October 2007 Accepted: 15 January 2008

Abstract

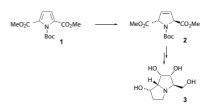
Background: The Birch reduction of electron rich pyrroles does not occur readily. However, dissolving metal reduction with zinc under acidic conditions gives 3-pyrrolines (2,5-dihydropyrroles) in reasonable yield. This dissolving metal reduction was first reported by Knorr and Rabe in 1901 but since then has only been reported for the reduction of electron rich pyrroles.

Results: The partial reduction of bicyclic α -ketopyrrole derivatives has been performed under dissolving metal conditions with zinc and hydrochloric acid to give excellent yields of hexahydroindolizidines. This reduction method has been utilised for the diastereoselective synthesis of 5-alkylindolizidines and the stereoselectivity obtained is opposite to that of catalytic hydrogenation.

Conclusion: An efficient stereoselective synthesis of indolizidine alkaloids has been developed from α -ketopyrrole intermediates using a modified version of Knorr and Rabe's pyrrole reduction.

Background

The Birch reaction for the dearomatisation of aromatic substrates is an extremely practical and important tool for synthetic chemists and is used widely as a key step for the synthesis of natural products and molecules of biological interest.[1] However, the partial reduction of pyrrole is difficult as the high electron density of these aromatic heterocycles inhibits the addition of an electron, the first step of a Birch reaction.[2] Donohoe has shown that the partial reduction of pyrroles is possible but this process generally requires the presence of at least two electron withdrawing groups that reduce the electron density of the heterocycle such that reasonable yields of the 3-pyrrolines are obtained.[3] This method was recently exploited for the elegant synthesis of the pyrrolidine alkaloid (±)-1-epiaustraline **3** (Scheme 1).[4]



Scheme 1: Donohoe's approach to (\pm) -1-epiaustraline utilising a modified Birch reduction

During our studies towards the synthesis of indolizidine alkaloids we required bicyclic 3-pyrrolines and chose to explore accessing these intermediates *via* partial reduction of the corresponding pyrrole derivatives. These substrates were far more electron rich than those of Donohoe and thus not amenable to Birch reduction methodology.

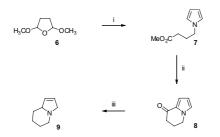
Therefore, we turned to an underutilised reaction that was reported by Knorr and Rabe [5] in 1901 and has only been reported a handful of times since. [6-9] The method employs powdered zinc in an acid media to give 3-pyrrolines, presumably by protonation of the pyrrole to give an iminium ion which is then reduced. It has been shown that reaction of 2,5-dialkylpyrroles gives predominantly the *trans* 3-pyrroline isomer (Scheme 2). [7-9]



Scheme 2: Reaction conditions i) Zn, HCl (aq)

Results and Discussion

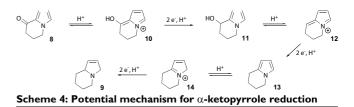
The synthetic plan that we adopted was to construct a bicyclic pyrrole derivative by exploiting the natural reactivity of pyrrole and then to partially reduce the heterocyclic core (Scheme 3). The synthesis started with formation of the γ -pyrrolic ester 7 in high yield using an improved Clauson-Kaas synthesis, [10] followed by boron tribromide mediated cyclisation to give the known bicyclic ketone 8.[11] Upon subjection of this α -ketopyrrole 8 to the modified conditions reported by Andrews and McElvain (slow addition of HCl to the substrate and Zn at 0-10°C)[5,9] we observed no reaction and starting material was returned. However, when zinc and concentrated HCl were added in small portions to a hot solution of the α ketopyrrole in methanol over ~10 minutes the starting material was consumed to give the hexahydroindolizidine 9 as the only observable product in ~80% yield. The chemoselectivity using these modified conditions is noteworthy while the carbonyl group is fully reduced the pyrrole group is selectively and partially reduced to the 3pyrroline. This result was confirmed by comparison of the spectral data with that reported by Huxtable who prepared 9 as an intermediate in the synthesis of lentiginosine.[12]



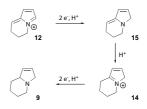
Scheme 3: Reaction conditions: i) ref. [10] ii) ref. [11] iii) Zn, conc. HCl_(aq)

For the partial reduction of electron rich pyrroles reported previously, over reduction to give pyrrolidines is a problematic side-reaction. For example, Andrews and McElvain kept the reaction temperature below 10° C to limit pyrrolidine formation. Under our conditions, starting with the α -ketopyrrole, there was no indication of pyrrolidine formation. The loss of the keto group means that the product is the same as that would be obtained by reduction of the parent bicyclic pyrrole **13**. The reduction of the carbonyl group resembles that of a Clemmensen reduction; however, amalgamated zinc is required for Clemmenson reaction.[13]

There are several possible mechanisms for this transformation, however, we propose the first step involves protonation of the carbonyl group to give a conjugated iminium ion **10** (Scheme 4). This species would undergo a two-electron reduction process, with associated protonation to give the α -hydroxy pyrrole **11**. Acid-promoted dehydration of **11** would afford a second iminium ion **12** which could undergo further reduction and protonation to give pyrrole **13**. The pyrrole could then be protonated to give a third iminium ion **14** and reduction would then give rise to the product **9**.



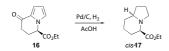
Our reaction conditions are much harsher than those previously reported, and yet we do not see pyrrolidine products and this suggests that an alternative pathway is in operation. One possibility is that the intermediate 12 could undergo reduction to give the final product directly without the formation of the pyrrole intermediate 13 (Scheme 5).





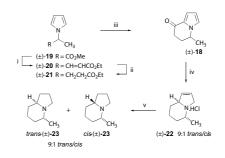
To test these hypotheses we reduced the ketone 8 with NaBH₄ to give the unstable α -hydroxy pyrrole 11 which was then immediately subjected to the reduction conditions. The same result was obtained giving the 3-pyrroline 9 which lends support to the suggestion that 11 is an intermediate in the reaction. When pyrrole 13 was reacted under the same conditions 9 was formed but the ¹H NMR spectrum also showed some starting material remained. The fact that the pyrrole 13 was not observed in the reduction products from α -ketopyrrole 8 lends the support to the suggestion of an alternative pathway. At the present time the intermediacy of 13 cannot be ruled out for the reduction of ketone 8 and alcohol 11.

Due to the facile and rapid reaction of the α -ketopyrrole 8 we explored the potential tandem α -ketopyrrole reduction/catalytic hydrogenation as an alternative to catalytic hydrogenation. The catalytic hydrogenation of 5-substituted tetrahydroindolizidines proceeds with high diastereoselectivity [14,15] and has also been exploited for the synthesis of numerous indolizidine alkaloids.[16,17] The presence of a substituent at C-5 directs the hydrogenation at C-8a from the opposite, least hindered face, to give the *cis* derivative (Scheme 6).



Scheme 6: Catalytic hydrogenation

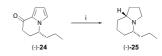
We were interested in the stereochemical outcome for C-8a using the modified Knorr-Rabe zinc reduction and synthesised the known 5-methyl derivative 18 (Scheme 7) as a model. The methyl ester of (\pm) -alanine was subjected to the modified Clauson-Kaas pyrrole synthesis to give an α pyrrolic ester 19 which was subjected to two carbon homologation by ester reduction with DIBAl-H followed by an in situ Wadsworth-Emmons olefination.[18] The alkene 20 was then hydrogenated to the γ -pyrrolic ester 21 and cyclised to give α -ketopyrrole 18 in 67% overall yield from 19. The modified Knorr-Rabe reduction of 18 gave the desired pyrroline 22 in near quantitative yield as a 9:1 mixture of diastereomers. The volatility of the compound meant that for practical purposes it was isolated as the hydrochloride salt by adding concentrated HCl to the organic extract before evaporation. Catalytic hydrogenation of the hydrochloride salt of the pyrroline gave a corresponding mixture of isomers of 5-methylindolizidine 23 but to our surprise the trans isomer was the major diastereomer. The stereochemical assignment of the major and minor isomers was confirmed by comparison of the ¹³C nmr spectra with the reported spectra for both previously synthesised isomers.[19] The resonance of the carbon signals for C-8a, C-5 and C-3 are diagnostic with these carbons for the major isomer resonating at 54.9, 50.2 and 49.1 ppm respectively. This compares to 54.5, 50.0 and 49.2 ppm for the trans isomer and 64.8, 58.9 and 51.8 ppm for the cis isomer as reported in the literature.[19] This result indicates that the major product 22 from the modified Knorr-Rabe zinc reduction has the opposite C-5/C-8a stereochemistry to that typically obtained by catalytic hydrogenation.



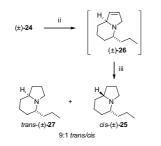
Scheme 7: Reaction conditions: i) DIBAL-H, CH_2CI_2 , -78°C, I h then triethylphosphonoacetate, NaH, THF, -78°C- rt ii) H_2 (40 psi), Pd/C, EtOH iii) BBr₃, CH_2CI_2 , 0°C, 10 min iv) Zn, conc. HCl(aq) v) H_2 (40 psi), Pd/C, EtOH, 2 M HCl

To explain this result we propose that the zinc complexation to the less hindered face of the indolizidine causes protonation to occur on the same side as the C-5 substituent, which results in the *trans* stereochemistry between C-5 and C-8a.

A beneficial outcome from these observations is that one can now reduce bicyclic intermediates like 18 stereoselectively to enter either diastereomeric series. Corvo has reported the synthesis of the proposed structure of indolizidine 167B by the catalytic hydrogenation of (-)-24, (Scheme 8)[17] and herein we report the racemic synthesis of its epimer (Scheme 9). We have reported the synthesis of the bicyclic ketone (±)-24 [18] and subjection of this α-ketopyrrole to the modified Knorr-Rabe reduction conditions gave the crude 3-pyrroline 26 which was immediately subjected to catalytic hydrogenation to yield a 9:1 mixture of (\pm) -epi-indolizidine 167B (trans- (\pm) -27) and (±)-indolizidine 167B (cis-(±)-25) in 91% overall yield from 24. As for the 5-methyl derivative the spectral data of the trans isomer 27 was dramatically different to that of the cis isomer 25 and is consistent with that reported previously.[20] Therefore, this method extends the flexibility of bicyclic pyrroles as intermediates for the synthesis of indolizidine alkaloids, as diastereomeric targets can be accessed simply by the choice of reagent system for reduction of the pyrrole nucleus.



Scheme 8: i) ref. [17]



Scheme 9: i) CH₃OH, Zn, conc. HCl(aq) ii) H₂ (40 psi), Pd/C, EtOH, 2 M HCI

Conclusion

In conclusion, we have discovered a modified method for the Knorr-Rabe partial reduction of electron rich pyrroles which is effective for the reduction of bicyclic α -ketopyrroles to the corresponding 3-pyrroline or hexahydroindolizidine derivatives. The reduction occurs with high diastereoselectivity with 5-alkyl derivatives and gives the opposite diastereoselectivity to that of direct catalytic hydrogenation. This complimentary method allows for the synthesis of both diastereomers of indolizidine 167B from a late-stage common intermediate.

See additional file1 for full experimental data.

Additional material

Additional file 1

Experimental details for "Knorr-Rabe partial reduction of pyrroles: Application to the synthesis of indolizidine alkaloids." Experimental details which includes experimental procedures and spectroscopic data Click here for file

[http://www.biomedcentral.com/content/supplementary/1860-5397-4-3-S1.CDX]

Acknowledgements

The authors thank the University of Tasmania and CSIRO for financial support. The authors would like to thank Peter P. Molesworth of UTAS for a sample of compound 13. JHR thanks University of Tasmania for a Woolmers Lectureship. BSG is grateful for an Australian Postgraduate Award and a CSIRO Postgraduate Top-up Scholarship.

References

- L. Subba Rao GSR: Pure and Applied Chemistry 2003, 75:1443-1451.
- 2.
- Donohoe TJ, Guyo PM: J Org Chem 1996, **61**:7664-7665. Donohoe TJ, Guyo PM, Harji RR, Helliwell M: Tetrahedron Lett 1998, 3. 39:3075-3078
- Donohoe TJ, Sintim HO: Org Lett 2004, 6:2003-2006. 4
- Knorr L, Rabe P, Bufleb H, Jakobi C: Chem Ber 1901, 34:3491-3502. 5.
- Hall SS, Schumacher DP: J Am Chem Soc 1982, 104:6076-6080. 6.
- 7. Krawczyk AR, Wrobel JT: Polish Journal of Chemistry 1981, 55:1363-1367.
- 8. Evans GG: J Am Chem Soc 1951, 73:5230-5234.
- Andrews LH, McElvain SM: / Am Chem Soc 1929, 51:887-892.
- 10 Gourlay BS, Molesworth PP, Ryan JH, Smith JA: Tetrahedron Lett 2006, 47:799-801.

- 11. Amos RIJ, Gourlay BS, Molesworth PP, Smith JA, Sprod OR: Tetrahedron 2005, 61:8226-8230.
- Colegate SM, Dorling PR, Huxtable CR: Aust J Chem 1984, 12. 37:1503-1509.
- 13. Clemmensen E: Chem Ber 1914, 47:51-63.
- Jefford CW, Tang Q, Zaslona A: J Am Chem Soc 1991, 113:3513-3518.
 Bond TJ, Jenkins R, Taylor PC: Tetrahedron Lett 1994, 35:9263-9266.
- 16. Jefford CW, Sienkiewicz K, Thornton SR: Helv Chim Acta 1995, **78:**1511-1524.
- 17. Corvo MC, Pereira MMA: Tetrahedron Lett 2002, 43:455-458.
- Gourlay BS, Little I, Ryan JH, Smith JA: Natural Product Communications 18.
- 2006, 1:831-837. D'hooghe M, Kimpe ND: Tetrahedron 2003, 19 Tehrani KA, 59:3099-3108
- 20. Polniaszek RP, Belmont SE: J Org Chem 1990, 55:4688-4693.