



# Lesser-Consumed Tropical Fruits and Their by-Products: Phytochemical Content and Their Antioxidant and Anti-Inflammatory Potential

Beatriz Haydee Belmonte-Herrera <sup>1</sup>, J. Abraham Domínguez-Avila <sup>2</sup>, Abraham Wall-Medrano <sup>3</sup>, J. Fernando Ayala-Zavala <sup>1</sup>, Alejandra M. Preciado-Saldaña <sup>1</sup>, Norma J. Salazar-López <sup>4</sup>, Leticia X. López-Martínez <sup>2</sup>, Elhadi M. Yahia <sup>5</sup>, R. Maribel Robles-Sánchez <sup>6</sup> and Gustavo A. González-Aguilar <sup>1,\*</sup>

- <sup>1</sup> Centro de Investigación en Alimentación y Desarrollo A. C., Carretera Gustavo Enrique Astiazarán Rosas No. 46, Col. La Victoria, Hermosillo 83304, Mexico
- <sup>2</sup> CONACYT-Centro de Investigación en Alimentación y Desarrollo A. C., Carretera Gustavo Enrique Astiazarán Rosas No. 46, Col. La Victoria, Hermosillo 83304, Mexico
- <sup>3</sup> Instituto de Ciencias Biomédicas, Universidad Autónoma de Ciudad Juárez, Ciudad Juárez 32310, Mexico
- <sup>4</sup> Facultad de Medicina de Mexicali, Universidad Autónoma de Baja California, Dr. Humberto Torres Sanginés S/N, Centro Cívico, Mexicali 21000, Mexico
  - Facultad de Ciencias Naturales, Universidad Autónoma de Querétaro, Avenida de las Ciencias S/N, Juriquilla, Querétaro 76230, Mexico
- <sup>6</sup> Departamento de Investigación y Posgrado en Alimentos, Universidad de Sonora, Hermosillo 83000, Mexico
  - Correspondence: gustavo@ciad.mx

5

Abstract: Açaí, lychee, mamey, passion fruit and jackfruit are some lesser-consumed tropical fruits due to their low commercial production. In 2018, approximately 6.8 million tons of these fruits were harvested, representing about 6.35% of the total world production of tropical fruits. The present work reviews the nutritional content, profile of bioactive compounds, antioxidant and anti-inflammatory capacity of these fruits and their by-products, and their ability to modulate oxidative stress due to the content of phenolic compounds, carotenoids and dietary fiber. Acaí pulp is an excellent source of anthocyanins (587 mg cyanidin-3-glucoside equivalents/100 g dry weight, dw), mamey pulp is rich in carotenoids (36.12 mg  $\beta$ -carotene/100 g fresh weight, fw), passion fruit peel is rich in dietary fiber (61.16 g/100 dw). At the same time, jackfruit contains unique compounds such as moracin C, artocarpesin, norartocarpetin and oxyresveratrol. These molecules play an important role in the regulation of inflammation via activation of mitogen-activated protein kinases (including p38, ERK and JNK) and nuclear factor kB pathways. The properties of the bioactive compounds found in these fruits make them a good source for use as food ingredients for nutritional purposes or alternative therapies. Research is needed to confirm their health benefits that can increase their marketability, which can benefit the primary producers, processing industries (particularly smaller ones) and the final consumer, while an integral use of their by-products will allow their incorporation into the circular bioeconomy.

**Keywords:** mamey; lychee; jackfruit; açaí; passion fruit; immunomodulatory; phenolics; antioxidants; bioactive compounds

# 1. Introduction

The search for a healthier lifestyle has led to increased consumption of fruits, vegetables, and functional foods. Several studies indicate that diets rich in fruits and vegetables positively correlate with improved health, due to a reduced risk of cancer, obesity, inflammatory conditions, and cardiovascular diseases, in addition to their high nutritional value [1–4]. Fruits and vegetables are rich sources of fiber, vitamins, minerals, and bioactive compounds such as phenolic compounds, carotenoids, and betalains. Recently, these



Citation: Belmonte-Herrera, B.H.; Domínguez-Avila, J.A.; Wall-Medrano, A.; Ayala-Zavala, J.F.; Preciado-Saldaña, A.M.; Salazar-López, N.J.; López-Martínez, L.X.; Yahia, E.M.; Robles-Sánchez, R.M.; González-Aguilar, G.A. Lesser-Consumed Tropical Fruits and Their by-Products: Phytochemical Content and Their Antioxidant and Anti-Inflammatory Potential. *Nutrients* 2022, *14*, 3663. https:// doi.org/10.3390/nu14173663

Academic Editors: María del Mar Contreras, Francisca Isabel Bravo and Wilman Carrillo

Received: 15 August 2022 Accepted: 31 August 2022 Published: 5 September 2022

**Publisher's Note:** MDPI stays neutral with regard to jurisdictional claims in published maps and institutional affiliations.



**Copyright:** © 2022 by the authors. Licensee MDPI, Basel, Switzerland. This article is an open access article distributed under the terms and conditions of the Creative Commons Attribution (CC BY) license (https:// creativecommons.org/licenses/by/ 4.0/). compounds and the foods that contain them have been the focal point of researchers due to their beneficial health effects [5,6].

Tropical fruits are regularly cultivated in the geographical zones that stretch from latitude  $23^{\circ}27'$  N to  $23^{\circ}27'$  S, while some can also be found at  $37^{\circ}$  N, such as in southern Spain. Temperatures in these areas differ, averaging 25 °C throughout the year and oscillating from 16 to 36 °C [7,8]. The economic value and popularity of tropical fruits are varied, as some are more known and consumed, while others are less known and less consumed [9]. Global production of main tropical fruits was approximately 100.2 million tons in 2018, with mango, pineapple, papaya, and avocado being the most important (52, 28, 14 and 6%, respectively), in addition to bananas (114 million tons in 2017). However, minor, less known, and less consumed tropical fruits are several, and some of the important ones, depending on the geographical zones, include jackfruit (*Artocarpus heterophyllus*), lychee (*Lychee chinensis*), passion fruit (*Passiflora edulis Sims F*. flavicarpa), açaí (*Euterpe oleraceae*) and mamey (*Pouteria sapota* (Jacq.) H. E. Moore & Stearn), which accounted for an annual production in 2017 of 3.7 million, 3.3 million, 1.5 million, 1.4 million and 14.66 million tons, respectively [10–16].

In contrast to the highly consumed fruits, lesser-consumed tropical fruits are not widely traded, but cultivated and consumed mostly locally or regionally. However, their economic and traditional values and consumption are very important in their original cultivation regions [9]. Only a minor percentage of the production of these lesser-consumed tropical fruits is traded in distant export markets; knowledge of these is scarce, and consumption is very low outside the areas where they are cultivated. Lately, their production and trade are gaining global importance, especially due to their health benefits. In producing regions, lesser-consumed tropical fruits play an important role, on food and nutrition security and as a source of income for local producers. Available household surveys from key producing areas indicate that the revenue from these fruits can account for up to 75 percent of the entire income of small rural households [14]. Thus, there is a need to focus on these fruits, which the present work aims to provide, while also considering the bioactive content of their byproducts, since they are minimally considered, as compared to the edible pulp.

Açaí grows in palms in the Brazilian Amazon and South America and is characterized by significant contents of anthocyanins, oleic acid, fiber, and phytosterols. In Brazil, the consumption of its juice is approximately 2 L per day [17]. Lychee is found mainly in Southeast Asia (particularly in China, Indonesia, Vietnam, and Thailand), where it is known by several names, including Chinese cherry, mountain lychee, or water lychee [18]. Mamey, a member of the *Sapotaceae* family, is native to Mexico, but tropical and subtropical cultivars can also be found in Central America and some Asian countries [19]. Passion fruit is native to Brazil, whose production is mainly used to produce juices and beverages, while its peel is used to produce flour and as a functional food ingredient [20]. Jackfruit, which belongs to the *Moraceae* family, is native to India but has been introduced to several tropical regions worldwide, including Mexico. Its fruits are large, reaching up to more than 50 kg, available all year, but production peaks are in June and December [21,22].

The health benefits of consuming the less-known tropical fruits are not fully understood, partly because they have been poorly studied. However, they have been correlated with interactions between their phytochemicals and key enzymes, cytokines and transcription factors involved in several signaling cascades. In addition, their effects on the antioxidant system are also significant since they can maintain and re-establish homeostasis [5,11,23,24].

It has been reported that by-products from lesser-consumed tropical fruits have several bioactive compounds, such as açaí seed, which can prevent weight gain, adiposity, and dyslipidemia, according to in vivo data (male mice, C57BL/6) [25]. Lychee peel has considerably higher amounts of phenolic compounds and scavenging capacity than other parts of the fruit. At the same time, its seeds prevent the growth of cancerous cells, in addition to antihyperglycemic, antihyperlipidemic, antiplatelet, and antiviral activities [26,27]. Jackfruit peel extracts have shown a high total flavonoid content, which correlates with its high antioxidant activity (AOXA) against the 2,2-diphenyl-1-picrylhydrazyl (DPPH) radical [28].

3 of 21

area of interest for further research. In this sense, passion fruit peel (PFP) supplementation is considered an important source of dietary fiber. Studies in humans demonstrated that a diet supplemented with passion fruit peel (PFP) flour could improve metabolic parameters, such as reducing fasting glycemia and glycated hemoglobin in type 2 diabetic individuals, as well as reducing fasting glycemia and triglyceride levels in hypercholesteremic women [29]. It was recently found that mamey is a potential source of pro-vitamin A carotenoids (pulp) and dietary fiber (peel).Still, their use as a food ingredient is distant from being commercially available, since there are no reports of actual research because of their small cultivation area [30,31]. In this sense, some commercially available products have been developed from different by-products, but they are not widely accessible worldwide, such as the case of PFP flour developed in Brazil, jackfruit peel and pulp flour in India, lychee seed oil in China, mamey seed oil in several local markets in Mexico, and newly developed açaí seed powder in the United States.

Therefore, the present review analyses the nutritional composition and content of bioactive compounds in lesser-consumed tropical fruits, their by-products (peel and seed), and their antioxidant and anti-inflammatory potentials. The information discussed herein will be useful to understand their possible health benefits. It will serve to increase their consumption, as well as to promote the use of their by-products, which are currently underutilized.

## 2. Methods and Data Collection

Science Direct, Google Scholar, Scopus and Springer databases were used to find information on the composition and bioactivities of lesser-consumed tropical fruits and their by-products. Keywords such as "common and scientific name of the fruit" + peel, pulp, flesh, pomace, seed and by-products, phenolic compounds and bioactivities were used for the data search. Alternatively, the most characteristic bioactive compound present in a fruit were searched with the terms "antioxidant" and "anti-inflammatory". The data search also included the words "exotic fruits" and "Amazonian fruits" because several sources include these fruits without listing their names in the title or key words.

## 3. Chemical Composition of Peel, Seed, and Pulp of Lesser-Consumed Tropical Fruits

Figure 1 shows each tropical fruit's percentage of pulp, peel, and seed, while Table 1 shows their nutritional composition. Açaí seed is approximately 85 to 90% of the fruit's weight, with its pulp (10%) and peel (2%) comprising the rest. Its pulp contains a high percentage of dietary fiber, carbohydrates, and lipids, while also being a good source of minerals such as calcium, iron, magnesium, and phosphorus. This fruit is also characterized by phenolic compounds, particularly anthocyanins, and some carotenoids, such as  $\alpha$ -carotene,  $\beta$ -carotene, lutein, and zeaxanthin (Tables 1 and 2) [32–35].

Mamey contains mostly pulp (approximately 70%), with its peel and seed making up a minor percentage of its composition. Its peel is rich in dietary fiber (61.43 g/100 g dw), as compared to the pulp (21.50 g/100 g dw). Its pulp has an energy content of 1287 KJ/100 g dw [31], while the seed is rich in monounsaturated and polyunsaturated fatty acids.

Peel is the major component of passion fruit (approximately 64%), followed by pulp and seed. Its seed is rich in dietary fiber, with a 2:1 ratio of insoluble-to-soluble fiber, followed by protein and lipids. Its fatty acid profile is high in polyunsaturated fatty acids. Its pulp and peel contain mostly carbohydrates, while some of its most representative bioactive compounds include vitamin E and some carotenoids such as lycopene and  $\beta$ -carotene [11,36–38].

Lychee seed and peel have similar caloric densities, while the peel is also noteworthy for its high dietary fiber content. Minerals such as calcium, iron, magnesium, phosphorus, and potassium are also found in lychee. Its profile of bioactive compounds is characterized by vitamin C in all tissues, with the highest concentration in the peel. Its content of  $\beta$ -carotene in pulp and peel also stands out with 291.4 and 195.09 µg of  $\beta$ -carotene equivalents/100 g dw, respectively [39,40].

Jackfruit can weigh between 10 and 50 kg when ripe, with most of its weight (59%) concentrated in the peel, followed by pulp and seed [41]. Its pulp contains up to 25% of carbohydrates and low protein content, and it is a good source of minerals such as potassium, magnesium, iron, and calcium [21].

Most lesser-consumed tropical fruits and their by-products are rich in bioactive compounds such as dietary fiber, vitamins, minerals and phenolic antioxidants, and their consumption could have positive health effects that can contribute to prevent some diseases. The addition of these fruits to different dishes, as well as a food ingredient in the development of new food products, is a current trend, for example, in meat products, breakfast cereals, and bakery products, among others [42].

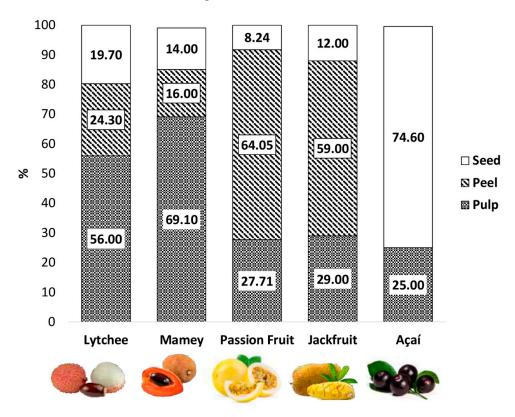
Table 1. Nutritional composition of pulp, seed, and peel of mamey, açaí, passion fruit, lychee, and jackfruit.

Component	Mamey	Açaí	Passion Fruit	Lychee	Jackfruit	
Water	PP: 61.53 ± 0.42% [43]	PP: $61.53 \pm 0.42\%$ [43] PP: $3.4 \text{ g}/100 \text{ g dw}$ [44]		PL: 68.93 g/100 g PP: 83.91 g/100 g SD: 47.11 g/100 g [45] PP: 80.7% [39]	PP: 72-94 g/100 g fw [46] SD: 51.0-64.5 g/100 g fw [46]	
Energy	PP: 1287 ± 26 KJ/100 g dw [31] PL:632 ± 18 KJ/100 g dw [31]	PP: 77 kcal/100 g fw [47]	NR	PP: 70.2 kcal/100 g [39] SD: 397.4 g/100 g [45] PL: 343.04 Kcal/100 g [45]	PP: 88-410 KJ/100 g fw [46] SD: 133–139 KJ/100 g fw [46]	
Protein	PP: $4.84 \pm 0.07 \text{ g}/100 \text{ g dw } [31]$	PP: 8.1-21 g/100 g dw [44]	SD:13.07 g/100 g dw PL: 3.40 g/100 g dw PP: 8.57 g/100 g dw [36]	PP: 6.68 g/100 g dw; 0.7% [39,45] SD: 4.83 g/100 g dw [45] PL: 10.86 g/100 g dw [45]	PP: 1.2–1.9 g/100 g fw [46] SD: 20.19% dw [21]	
Lipids	PP: 2.82 ± 0.66 g/100 g dw [31]	PP: 32.5-48 g/100 g dw [44]	SD: 12.31 g/100 g dw PL: 4.20 g/100 g dw PP: 1.11 g/100 g dw [36]	PP: 3.80 g/100 g dw; 0.8% [39,45] SD: 2.77 g/100 g dw [45] PL: 6.97 g/100 g dw [45]	PP: 0.1-0.4 g/100 g fw [46] SD: 11.39% dw [21]	
Carbohydrates	ates $\begin{array}{c} PL: 65.7 \pm 0.4 \text{ g}/100 \\ \text{g dw [31]} \end{array}$ PP: $36 \pm 4 \text{ g}/100 \text{ g}$		SD: 71.07 g/100 g dw PL: 85.78 g/100 g dw PL: 83.37 g/100 g dw [36]	PP: 85.38 g/100 g dw; 15.3% [39,45] SD: 86.63 g/100 g dw [45] PL: 85.38 g/100 g dw [45]	PP: 16-25.4 g/100 g fw [46] SD: 25.8-38.4 g/100 g fw [46] SD: 51.82% dw [21]	
Total dietary fiber	$\begin{array}{l} PP: 21.50 \pm 1.13 \ dw \ [48] \\ PP: 22.29 \ g/100 \ g \ dw \ [31] \\ PL: 61.43 \ g/100 \ g \ dw \ [31] \end{array}$	PP: 44.2 g/100 g dw [44]	SD: 65.60 g/100 g dw PL: 61.16 g/100 g dw PP: 7.15 g/100 g dw [36]	PP: 2.47 g/100 g; 2.2% [39,45] SD: 4.07 g/100 g dw [45] PL: 18.21 g/100 g dw [45]	SD: 7.10% dw [21]	
Total sugars	PP: 55.81 $\pm$ 0.39 [43]	NR	NR	NR	NR	
Calcium	NR	PP: 260 mg/100 g dw [44]	SD:0.030 mg/100 g PL: 0.25 mg/100 g PP: 0.05 mg/100 g [36]	PP: 1.80 mg/100 g dw [39]	SD: 190 ppm dw [21]	
Iron	PP: 0.0052–0.0262 g/kg [49]	PP: 49.8 mg/kg dw [50]	SD:0.0052 mg/100 g PL: 3.20 mg/100 g PP: 0.0055 mg/100 g [36]	PP: 0.8 mg/100 g [39]	SD: 148.5 ppm dw [21]	
Magnesium	PP: 0.28–1.21 g/kg [49]	PP: 286 mg/kg dw [50]	SD: 0.094 mg/100 g PL: 0.12 mg/100 g PP: 0.02 mg/100 g [36]	PP: 12.90 mg/100 g [39]	SD: 240 ppm dw [21]	
Phosphorus	PP: 0.280.30 g/kg [49]	PP: 186 $\pm$ 1.5 mg/100 g dw [35]	PL: 0.310 mg/100 g [36]	NR		
Potasium	PP: 2.26 g/kg [49]	PP: 2.26 g/kg [49] PP: 930 ± 9.9 mg dw [35]		PP: 1067.33 mg/100 g [39]	SD: 2470.00 ppm dw [21]	
Sodium	PP: 0.06-0.10 g/kg [49]	PP: $68 \pm 07 \text{ mg}/100 \text{ g dw}$ [35]	SD: 0.0041 mg/100 g PL: 0.0022 mg/100 g PP: 0.0014 mg/100 g [36]	PP: 5.9 mg/100 g [39]	SD: 398.50 ppm dw [21]	
Zinc	NR	PP: 2.1 mg/100 g dw [35]	SD: 0.0041 g/100 g PL: 1.00 mg/100 g [36] PP: 1.9 mg/100 g [23]	PP: 0.22 mg/100 g [39]	SD: 40.85 ppm dw [21]	

Component	Mamey	Açaí	Passion Fruit	Lychee	Jackfruit
Vitamin C	PP: 29.37 $\pm$ 3.58 mg of vitamin C/100 g fw [48]	PP: <0.1 mg/100 g dw [44]	NR	PP: 26.9 mg/100 g [39]	PP: 7.0-10.0 mg/100 g fw SD: 11 mg/100 g fw [46]
Total saturated fatty acids	SD: 39.91 g/100 g [43]	NR	SD: 14.69 g/100 g [23]	NR	NR
Total mono unsaturated fatty acids	SD: 48.62 g/100 g [43]	NR	SD: 17.18 g/100 g [23]	NR	NR
Total polyunsaturated fatty acids	SD: 11.35 g/100 g [43]	NR	SD: 68.12 g/100 g [23]	NR	NR

Table 1. Cont.

SD: seed; PP: pulp; PL: peel; AAE: ascorbic acid equivalents; dw: dry weight; fw: fresh weight; NR: not reported. Units are shown unmodified from the original sources.



**Figure 1.** Percentage of pulp, seed, and peel in lesser-consumed tropical fruits (lychee [39], mamey [43], passion fruit [36], jackfruit [41] and açaí [32]).

## 4. Phytochemical Content

Phytochemicals are secondary plant metabolites that protect plant tissues against various biotic and abiotic stresses. Some of them play important roles in human health, for example, edible plants contain phenolic compounds, carotenoids, and tocopherols, which are associated with beneficial effects on the prevention of cardiovascular disease risk factors, inhibition of inflammation, reducing oxidative stress and preventing or delaying oxidation by scavenging free radicals [51,52]. Recognizing the presence of phytochemicals in lesser-consumed tropical fruits and their by-products requires knowing their quantities and diversity to investigate their possible effects on human health, and this is described in this section. Table 2 describes the content of several bioactive compounds present in lesser-consumed tropical fruits and their by-products. It should be noted that flavonoids are the predominant phenolic species present in these fruits and the ones that this review focuses on the most; however, other minor components may also be present (such as non-flavonoids), but have been less studied in these fruits.

#### 4.1. Phenolic Compounds

Phenolic compounds have a common basic structure with significant diversity, which is precisely why their physicochemical properties are diverse. Complex glycosylation and polymerization patterns complicate their extraction, purification, and identification and, therefore, different methods are required for these purposes [53]. Table 3 shows the content of phenolic compounds found in lesser-consumed tropical fruits and their by-products, as obtained by different extraction methods.

Jackfruit peel has the highest phenolic content (4804 mg gallic acid equivalents (GAE)/100 g dw), which is nearly fivefold higher than passion fruit peel (1061.87 mg GAE/100 g dw) [22,36,40]. Açaí seed can contain up to 49,099 mg GAE/100 g dw, followed by jackfruit (971 GAE/100 g dw), passion fruit (346.69 mg GAE/100 g dw) and lychee (34.72 mg GAE/100 g dw) [22,36,40,54].

Açaí pulp also has a high phenolic content, but it has been observed that its highest concentration is found in unripe fruits (12,317 mg GAE/100 g dw), which gradually decreases until fully ripe (3437 mg GAE/100 g dw). It has been observed that, in general, unripe fruit had the highest phenolic content. Passion fruit (1297.31 mg GAE/100 g dw) and jackfruit pulp (1034–1157 mg GAE/100 g dw) contain lower concentrations, followed by lychee (20.30 mg GAE/100 g dw) [22,26,36]. Phenolic compounds in mamey have also been reported to vary by up to 10-fold from unripe (256.3 mg GAE/100 g fw) to ripe (23.4 mg GAE/100 g fw) fruit, while senescent mamey fruit shows further decreases (6.6 mg GAE/100 g dw) [55,56].

# 4.1.1. Phenolic Acids

The highest concentration of phenolic acids is found in mamey and the lowest in lychee, with the most representative compounds being *p*-hydroxybenzoic acid in mamey (484 mg/100 g dw), gallic acid in açaí (6.87 mg/100 g dw) and 5-caffeoylquinic acid in jackfruit (3.42 mg/100 g dw) [10,11,20,56–61].

#### 4.1.2. Flavonoids

Flavonoids are subclassified as flavanols, flavonols, flavanones, flavonoes, flavonones and anthocyanins. Total flavonoid concentration in lesser-consumed fruits has been reported as 87,140 mg of quercetin equivalents (QE)/100 g dw, 227 mg QE/100 g dw and 162 mg QE/100 g dw in jackfruit peel, pulp, and seed, respectively. Some specific flavonoids have been reported, such as 158.037 mg of rutin equivalents (RE)/L fw in passion fruit pulp, 65.24 mg QE/100 g fw in mamey pulp, and 7.0 mg RE/100 g fw in açaí pulp [10,28,48,62].

## Flavanols

Catechin and epicatechin can be found in mamey, açaí and lychee pulps as representative compounds. Reported values of catechin in mamey and lychee are 11.31 and 0.486 mg/100 g fw, respectively. In açaí pulp, catechin values of 5.07 mg/100 g dw have been reported. For epicatechin, values of 0.58 mg/100 g fw in mamey pulp and 0.498 mg/100 g fw in lychee pulp have been reported. In açaí pulp, 2.09 mg/100 g dw of epicatechin was reported. Gallocatechin-3-gallate is found in mamey and açaí pulp, while gallocatechin and catechin-3-O-gallate is found in mamey pulp. A total flavanol content of 50.65 mg/100 g dw have been reported in açaí pulp [56–58,60,63,64].

# Flavonols

Flavonols are found in most of these less-consumed fruits, except for jackfruit, and are significant in açaí and lychee. For example, rutin (3.89 mg/100 g dw), quercetin (13,566 mg/100 g dw), isorhamnetin rutinoside (1.7 mg/100 g dw) and kaempferol (0.521 mg/100 g dw) are found in açaí pulp, along with others. In mamey pulp, dihydromyricetin (200.77 ppm fw) was reported, as well as myricitrin (25.48 ppm fw) [10,59,60,63].

# Flavones

Flavones have been identified in açaí pulp, where orientin and isovitexin stand out, with 15.0 and 12.0 mg/100 g dw, respectively. Passion fruit peel also contains isoorientin, with 19.63 mg/100 g dw and its pulp has 16.226 mg/L fw [10,11,62]. This phenolic species is widely spread in the plant kingdom and has been reported in several fruits, vegetables, cereals, legumes, and wines [65]. Nevertheless, no studies have been addressed to identify and quantify them in lesser-consumed tropical fruits such as lychee, mamey, jackfruit or their by-products.

#### Anthocyanins

Açai pulp is characterized by its abundant anthocyanin content (587 mg cyanidin-3-glucoside equivalents/100 g dw), although significant variation is common. This is attributed to the fruit's high perishability and anthocyanins' susceptibility to degradation, different extraction, and quantification methods, in addition to seasonal, geographic and ripeness variation [66]. Pelargonidin-3-glucoside and cyanidin-3-glucoside are among the most representative compounds, with 111.92 and 67.33 mg/100 g dw, respectively [17,60,67,68]. While mamey and jackfruit contain 5.57 and 0.46 mg of total anthocyanins (TA)/100 g fw, respectively [48,69].

#### 4.2. Carotenoids

Carotenoids are an important and widespread type of phytochemicals found in plants and plant-derived food, bacteria, fungi, and animals, with several health-promoting properties attributed to them. They are tetraterpene pigments, of which more than 700 have been identified in nature [70,71]. Carotenoids are commonly found in lesser-consumed tropical fruits and their by-products.

Carotenoid content in mamey, passion fruit and jackfruit have been reported as 36.12 mg  $\beta$ -carotene/100 g fw, 25.10 mg/100 g fw and 0.592 mg/100 g fw, respectively. In açaí, concentrations of 4.23 mg/100 g dw have been reported [17,41,48,72]. Açaí contains lutein,  $\alpha$ -carotene, 13-*cis*- $\beta$ -carotene, and 9-*cis*- $\beta$ -carotene [17,67]. Jackfruit pulp contains *trans*-lutein (24–44%), *trans*- $\beta$ -carotene (24–30%), *trans*-neoxanthine (4–19%), 9-*cis*-neoxanthine (4–9%), and 9-*cis*-violaxanthin (4–10%) [6,73].

Mamey is distinguished for its carotenoid composition, since sixty-two carotenoids and carotenoid esters in saponified and non-saponified mamey pulp extracts have been identified. Likewise, twenty-three compounds that belong to seventeen different chemical classes of carotenoids have been identified. The most representative molecules include neoxanthin, cryptocapsin, luteoxanthin and capsoneoxanthin [19,70].

Mamey is also notable for its carotenoid content with a kappa terminal group, which are not very common; the kappa ring is usually hydroxylated, such as in capsanthin, capsorubin, and cryptocapsin. Studies suggest that mamey contains two enzymes that carry out the biosynthesis of kappa-carotenoids, one that catalyzes the epoxidation of the non-hydroxylated  $\beta$ -ring and another that reorganizes the epoxides [30,74]. As noted, lesser-consumed tropical fruits are a significant source of carotenoids, which is of interest because of the bioactivities these compounds can perform. Evidences indicate that these phytochemicals contribute to the decrease in the incidence of diseases and protect against the recurrence of pathological events [63,71].

Phenolic Acids	
Phytochemical	Content
	Mamey PP: $0.47 \text{ mg}/100 \text{ g fw}$ [56]; $1.92 \text{ mg}/100 \text{ g dw}$ [57]; $170.91 \pm 0.53 \text{ ppm fw}$ [63]
Gallic acid	Açaí PP:6.87 ± 0.28 mg/100 g dw [60]
	Lychee: cv Qingke: 0.1055, cv Baila: 0.063, cv Jizui: 0.048 mg/100 g fw [58]
	Mamey PP: 484 mg/100 g dw [63]
n hudroughongois said	Açaí PP: $1.0 \pm 0.8 \text{ mg}/100 \text{ g dw}$ [10]
p-hydroxybenzoic acid	Passion fruit: $0.0124 \pm 0.0011$ mg/100 g fw [11]
	Jackfruit PP: $19.978 \pm 1.66 \text{ mg/g dw}$ [75]
Protocatechuic acid	Açaí PP: $0.717 \pm 0.054$ mg/100 g [59]; PP: $1.7 \pm 0.4$ mg/100 g dw [10]
Protocatechuic acid hexoside	PP: $0.9 \pm 0.6 \text{ mg}/100 \text{ g dw}$ [10]
	Açaí PP: $0.909 \pm 0.102$ mg/100 g [59]; PP: $5.01 \pm 0.78$ mg/100 g dw [60]
Chlorogenic acid	Passion fruit: $0.0183 \pm 0.002 \text{ mg}/100 \text{ g fw}$ [11]
C C	Lychee: cv Qingke:0.008, cv Baila: 0.0219, cv Jizui: 0.064 mg/100 g fw [58]
	Açaí PP: $0.238 \pm 0.018$ mg/100 g [59]; PP: $0.61 \pm 0.22$ mg/100 g dw [60]; PP: $1.9 \pm 0.8$ mg/100 g dw [10]
Caffeic acid	Passion fruit: $0.0056 \pm 0.0005 \text{ mg}/100 \text{ g fw}$ [11]
	Lychee: cv Qingke: 0.0621, cv Baila: 0.0576, cv Jizui: 0.114 mg/100 g fw [58]
Varillia a si d	Açaí PP: $4.655 \pm 0.233$ mg/100 g [59]; PP: $11.0 \pm 5.8$ mg/100 g dw [10]
Vanillic acid	Passion fruit: $0.0426 \pm 0.0029 \text{ mg}/100 \text{ g fw}$ [11]
Curring is a sid	Açaí PP: $1.903 \pm 0.120 \text{ mg}/100 \text{ g}$ [59]; PP: $1.62 \pm 0.37 \text{ mg}/100 \text{ g}$ dw [60]; PP: $4.8 \pm 1.1 \text{ mg}/100 \text{ g}$ dw [10]
Syringic acid	Lychee PP: $3.96 \pm 0.95 \mu g/g$ fw [76]
Synapic acid	Açaí PP: $0.082 \pm 0.010 \text{ mg}/100 \text{ g}$ [59]
	Açaí PP: $0.22 \pm 0.015$ mg/100 g [59]; PP: $1.74 \pm 0.33$ mg/100 g dw [60]
<i>p</i> -coumaric acid	Passion fruit: $0.024 \pm 0.0015 \text{ mg}/100 \text{ g fw}$ [11]
	Lychee PP: $0.894 \pm 0.119 \text{ mg/g} \text{ dw} [76]$
	Açaí PP: $0.322 \pm 0.020 \text{ mg}/100 \text{ g}$ [59]
Ferulic acid	Passion fruit: $0.0015 \pm 0.0003$ mg/100 g fw [11]
	Lychee PP: $6.26 \pm 1.01 \ \mu g/g$ fw [76]
Kaftaric acid	Açaí PP: $0.86 \pm 0.10 \text{ mg}/100 \text{ g dw}$ [60]
	Açaí PP: 4.3 mg/100 g dw [10]
5-caffeoylquinic acid	Passion fruit PP: 0.0104 mg/100 g [61]
	Jackfruit PP: $3.42\pm0.04$ mg/100 g [20]
4-caffeoylquinic acid	Passion fruit PP: 0.012 mg/100 g [61]
4-caneoyiquine acid	Jackfruit $0.144 \pm 0.004$ mg/100 g [20]
3,5-dicaffeoylquinic acid	Passion fruit PP: 0.0576 mg/100 g [61]
5,5-dicalleoyiquillic acid	Jackfruit PP: $0.131 \pm 0.01 \text{ mg}/100 \text{ g}$ [20]
4,5-dicaffeoylquinic Acid	Passion fruit PP: 0.0587 mg/100 g [61]
4,5-alcaneoyiquinic Acia	Jackfruit PP: $0.050 \pm 0.004$ mg/100 g [20]
<i>p</i> -coumaric acid, hexoside	Açaí PP: $1.0 \pm 0.5$ mg/100 g dw [10]
Isomer 1 of feruloyl sinapic acid	Açaí PP: $1.3 \pm 0.6$ mg/100 g dw [10]
Feruroylhydroxypyruvic acid	Açaí PP: $1.4\pm0.5$ mg/100 g dw [10]
Isomer 1 of caffeoyl shikimic acid	Açaí PP: $1.7 \pm 1.5$ mg/100 g dw [10]
Isomer 2 of feruloyl sinapic acid	Açaí PP: $0.8 \pm 0.3$ mg/100 g dw [10]
Isomer 2 of caffeoyl shikimic acid	Açaí PP: 5.4 mg/100 g dw [10]
Sinapoyl hexose	Açaí PP: $1.0 \pm 0.8$ mg/100 g dw [10]
Feruloylquinic hydroxy acid	Açaí PP: $0.7 \pm 0.4$ mg/100 g dw [10]
Sinapoyl rhamnose	Açaí PP: $1.4 \pm 0.9 \text{ mg}/100 \text{ g dw}$ [10]
Feruloyl derivative	Açaí PP: $2.3 \pm 0.7$ mg/100 g dw [10]

Table 2. Phytochemical content in the pulp, seed, and peel of mamey, açaí, passion fruit, lychee, and jackfruit.

9 of 21

Table 2. Cont.

Phenolic Acids	
Phytochemical	Content
Flavanols	
	Mamey PP: 0.99 -11.31 mg/100 g fw [56]; 75.01 ± 2.67 ppm fw [63]
Catechin	Açaí PP: $5.07 \pm 0.48 \text{ mg}/100 \text{ g dw}$ [60]
	Lychee cv Qingke: 0.486, cv Baila: 0.246, cv Jizui: 0.215 mg/100 g fw [58] Mamey PP: 1.19 mg/100 g fw [56]
Galocatechin-3-gallate	Açaí PP: $25.00 \pm 0.64 \text{ mg}/100 \text{ g dw}$ [60]
Gallocatechin	Mamey PP: 172.85 ± 2.21 ppm fw [63]
	Lychee PP: $2307.91 \pm 66.76 \ \mu g/g \ fw$ [76]
Catechin-3-O-gallate	Mamey PP: $80.50 \pm 0.81$ ppm fw [63]
	Mamey PP: 0.58 mg/100 g fw [56];0.78 mg/100 g dw [57]; 24.42 ± 0.97 ppm fw [63]
Epicatechin	Açaí PP: 2.03 ± 0.09 mg/100 g dw [60] Lychee cv Qingke: 0.498, cv Baila: 0.393, cv Jizui: 0.249 mg/100 g fw [58]; PP: cv Hemaoil:
	0.0425, cv Feizixiao: 0.0196, cv Lanzuhu: 0.008 mg/100 g dw [64]
Flavonols	, , , , , , , , , , , , , , , , , , , ,
	Mamey PP: $65.24 \pm 4.49$ mg quercetin/100 g fw [48]
Electorida	Passion fruit PP: 158.037 $\pm$ 0.602 mg/L fw [62]
Flavonoids	Jackfruit PL: 279 $\pm$ 4; PP: 227 $\pm$ 31; SD: 162 $\pm$ 10 mg quercetin/100 g dw [22]; PL: 87,140 mg
	QE/100 g dw [28]
	Açaí PP: $3.89 \pm 0.15 \text{ mg}/100 \text{ g dw}$ [60]; PP: $3.4 \pm 0.7 \text{ mg}/100 \text{ g dw}$ [10]
Rutin	Passion fruit PP: $0.0227 \pm 0.0027$ mg/100 g fw [11]
	Lychee cv Qingke: 0.591, cv Baila: 0.563, cv Jizui: 1.888 mg/100 g [58]; PP: cv Hemaoil: 0.009, cv Feizixiao: 0.065, cv Lanzuhu: 0.023 mg/100 g dw [20]
Isorhamnetin rutinoside	Açaí PP: $1.7 \pm 0.3$ mg/100 g dw [10]
Dihydromyricetin	Mamey PP: 200.77 $\pm$ 11.73 ppm fw [63]
Myricitrin	Mamey PP: $25.48 \pm 3.70$ ppm fw [63]
	Açaí PP: 13.566 ± 0.098 mg/100 g dw [59]
Quercetin	Passion fruit PP: $0.0416 \pm 0.0006 \text{ mg}/100 \text{ g fw}$ [11]
Oursestin 2 alwasside	Lychee PP: $1.325 \pm 0.007 \text{ mg/g dw}$ [76]
Quercetin-3-glucoside Kaempferol	Açaí PP: 1.54 ± 0.34 mg/100 g dw [60] Açaí PP: 0.521 ± 0.036 mg/100 g dw [59]
Flavanones	riçui 11. 0.021 ± 0.000 mg, 100 g uw [05]
Naringenin	Açaí PP: $1.64 \pm 0.48 \text{ mg}/100 \text{ g dw}$ [60]
Hesperidin	Açaí PP: $1.96 \pm 0.51 \text{ mg}/100 \text{ g dw}$ [60]
Flavones	
riavones	$A_{22}(DD, 12.0 + 4.8 mg/100 g dy [10])$
Isovitexin	Açaí PP: $12.0 \pm 4.8 \text{ mg}/100 \text{ g dw} [10]$ Passion fruit PP: 2.76 mg/100 g dw [20]
Homoorientine	Açaí PP: $9.9 \pm 4.9 \text{ mg}/100 \text{ g dw}$ [10]
Vitexin	Açaí PP: $9.8 \pm 5.2 \text{ mg}/100 \text{ g dw}$ [10]
Escoparina	Açaí PP: $0.6 \pm 0.2 \text{ mg}/100 \text{ g dw}$ [10]
Chrysoeriol	Açaí PP: $0.5 \pm 0.3$ mg/100 g dw [10]
Orientin	Açaí PP: $15.0 \pm 6.3 \text{ mg}/100 \text{ g dw}$ [10]
Isoorientin	Passion fruit PL: 0.970 mg/100 g dw [20] Passion fruit PL: 19.63 mg/100 g dw [62]; PP: 16.226 ± 0.050 mg/L fw [11]
Luteolin	Açaí PP: $2.161 \pm 0.216 \text{ mg}/100 \text{ g}$ [59]; PP: $0.9 \pm 0.3 \text{ mg}/100 \text{ g}$ dw [11]
Apigenin	Açaí PP: $1.257 \pm 0.134 \text{ mg}/100 \text{ g}$ [59]
Flavonones	
Taxifolin deoxyhexose isomer 1	Açaí PP: $2.8 \pm 1.7 \text{ mg}/100 \text{ g dw}$ [10]
Taxifolin deoxyhexose isomer 2	Açaí PP: $1.3 \pm 0.7 \text{ mg}/100 \text{ g dw}$ [10]
Taxifolin	Açaí PP: $1.2 \pm 0.4$ mg/100 g dw [10]

Phytochemical	Content
Anthocyanins	
Malvidin-3-glucoside	Açaí PP: $6.9 \pm 0.82$ mg/100 g dw [60]
Malvidin-3.5-diglucoside	Açaí PP: $11.51 \pm 1.37$ mg/100 g dw [60]
Cyanidin-3-glucoside	Açaí PP: 67.33 $\pm$ 1.06 mg/100 g dw [60]; PP: 0.13–541.5 mg/100 g fw [44]
Cyanidin-3-rutinoside	Açaí PP: 2.57–1395.3 mg RAE/100 g fw [44]
Pelargonidin-3-glucoside	Açaí PP: 111.92 $\pm$ 3.04 mg/100 g dw [60]
Peonidin-3-glucoside	Açaí PP: $1.32 \pm 0.29 \text{ mg}/100 \text{ g dw}$ [60]
	Mamey: PP: $5.57 \pm 0.07$ mg TA/100 g fw [48]
Total anthocyanins	Açaí PP: 35.41 mg of cianidine-3-glucoside equivalent/100 g fw [68]; PP: 587 $\pm$ 53 mg
-	cyanidin-3-glucoside equivalents/100 g of dw [67] Jackfruit PP: 0.46 mg TA/100 g fw [69]
Descently a second dim a	
Proanthocyanidins	
Procyanidin B1	Açaí PP: $1.99 \pm 0.36 \text{ mg}/100 \text{ g dw}$ [60]
Procyanidin B2	Açaí PP: $5.03 \pm 0.4 \text{ mg}/100 \text{ g dw}$ [60] Lychao PP: ay Hamaoily 20.02 ay Eajrivian 0.022 ay Lanzyhy 0.017 mg/100 g dy [20]
	Lychee PP: cv Hemaoil: 39.93, cv Feizixiao: 0.032, cv Lanzuhu: 0.017 mg/100 g dw [20] Açaí PP: 11.53 $\pm$ 1.53 mg/100 g dw [60]
Procyanidin A2	Lychee PP: cv Hemaoi: 0.018, cv Feizixiao: 0.001 mg/100 g dw [20]
Chilhanaa	
Stilbenes	
trans-resveratrol	Açaí PP: 0.38±0.14 mg/100 g dw [60]
Carotenoids	
Neoxanthin	Mamey PP: Genotype 8747: 1.024 $\pm$ 0.263, Genotype 11,129: 0.370 $\pm$ 0.099 mg/100 g dw [19]
	Jackfruit PP: All- <i>trans</i> -neoxanthin: 8.85 $\mu$ g/100 g wm; 9- <i>cis</i> -neoxanthin: 6.87 $\mu$ g/100 g [73]
Lycopene	Lychee SD: 0.0043 mg/100 g [77]
Violaxanthin	Mamey PP: Genotype 8747: $0.360 \pm 0.119$ , Genotype 11,129: $0.164 \pm 0.057$ mg/100 g dw [19]
Luteoxanthin	Mamey PP: Genotype 8747: $0.569 \pm 0.163$ , Genotype: $11,129$ : $0.180 \pm 0.0$ 80 mg/100 g dw [19
	Açaí PP: $0.367 \pm 0.142 \text{ mg}/100 \text{ g dw}$ [17]; PP: $0.717 \text{ mg}/100 \text{ g dw}$ [44] Passion fruit Lutein; PL: $0.504 \text{ mg}/100 \text{ g dw}$ [36]; Zeaxanthin; PL: $0.065 \text{ mg}/100 \text{ g dw}$ [36]; Pl
Lutein and zeaxanthin	0.044 mg/100 g dw [36]
	Passion fruit PP: All- <i>trans</i> -lutein: 37.02 $\mu$ g/100 g fw; All- <i>trans</i> -zeaxanthin: 0.96 $\mu$ g/100 g fw [75]
Capsoneoxanthin	Mamey PP: Genotype: 8747: 1.428 $\pm$ 0.402, Genotype: 11,129: 0.454 $\pm$ 0.170 mg/100 g dw [19
-	Açaí PP: $0.450 \pm 0.002 \text{ mg}/100 \text{ g dw}$ [17]
α-Carotene	Jackfruit PP: All <i>trans</i> - $\alpha$ carotene: 1.24 µg/100 g fw [73]
	Mamey PP: Genotype 8747: $0.208 \pm 0.058$ , Genotype 11,129: $0.042 \pm 0.020$ mg/100 g dw [19]
β-cryptoxanthin epoxide	Passion fruit PL: 0.075 mg/100 g dw [36]; PP: 0.254 µm/100 g dw [36]
	Jackfruit PP: 1.21 μg/100 g fw [73]
13-cis-β-Carotene	Açaí PP: $0.055 \pm 0.037$ mg/100 g dw [17]
19- <i>cis</i> -p-Carotene	Jackfruit PP: 2.45 μg/100 g fw [73]
9- <i>cis</i> -β-Carotene	Açaí PP: $0.365 \pm 0.002 \text{ mg}/100 \text{ g dw}$ [17]
	Jackfruit PP: 0.79 μg/100 g fw [73]
	Mamey 1.2–1.5 mg $\beta$ -carotene/100 g [78]
	Açaí PP: 0.010–0.149 mg/100 g dw [44]
β-Carotene	Passion fruit PL: 0.272; PP: 1.334 mg of $\beta$ -carotene equivalents mg/100 g dw [36]
	Lychee SD: 2.77 mg/mL [77]; PL: 195.09 mg/mL [39]; PP: 0.291 mg of β-carotene equivalents/100 g fw [39]
	Jackfruit PP: All <i>trans</i> - $\beta$ -carotene 29.55 $\mu$ g/100 g fw [73]
	Mamey PP: Genotype 8747: 8.076, Genotype 11,129: 3.786 mg/100 g fw [19]; PP: $36.12 \pm 1.2$
	mg $\beta$ -carotene/100 g fw [48]; PP: 1.127 $\pm$ 0.005 mg $\beta$ -carotene/100 g fw [57]
Total carotenoids	Açaí PP: $4.15 \pm 0.41$ mg/100 g dw [67]; PP: $4.2345 \pm 0.007$ mg/100 g dw [17]
	Passion fruit PP: 25.10 mg/100 g fw [72]
	Jackfruit PP: 0.592 mg/100 g fw [41]; PP: 107.98 $\mu$ g/100 g fw [73]

11 of 21

Phenolic Acids	
Phytochemical	Content
Tocopherols	
Total tocopherols δ- Tocopherol	Passion fruit PP: 0.52 mg/100 g fw [72] Mamey PP: 0.360 ± 0.030 mg/100 g dw [57]
Ascorbic acid	
Vitamin C	Mamey PP: 29.37 $\pm$ 3.58 mg vitamin C/100 g fw [48] Lychee PP: 34.7 $\pm$ 7.8 mg vitamin C/100 g fw [39]

Table 2. Cont.

dw: dry weight; fw: fresh weight; PP: pulp; PL: peel; SD: seed; TA: total anthocyanins. Units are shown unmodified from the original sources.

#### 5. Bioactivities

# 5.1. Antioxidant Activity (AOXA)

As can be noticed in Table 3, lesser-consumed tropical fruits have shown significant AOXA. The AOXA of jackfruit, as determined with the 2,2'-azino-bis(3-ethylbenzothiazoline-6-sulfonic acid) (ABTS•) assay, is reported as IC<sub>50</sub> = 570, 23 and 762 mg dw/100 mL extract in pulp, peel, and seed, respectively. The results of DPPH• are reported as 16  $\mu$ M Trolox equivalents (TE)/100 g fw, 1.25 mg dw/mL and >10 mg dw/mL in pulp, peel, and seed, respectively. In the same way, an in vitro assay of  $\alpha$ -glucosidase inhibition was developed and indicated that peel extract inhibited about 11.8-fold, as compared to acarbose [22,69]. AOXA values have been reported to positively correlate with the total phenolic compounds content in jackfruit when using the ABTS• (R = 0.94,  $p \leq 0.001$ ) and DPPH• (R = 0.88,  $p \leq 0.001$ ) assays, higher values than the correlation with ascorbic acid (R = 0.38 and R = 0.50, respectively) and anthocyanins (R = 0.36 and R = 0.19, respectively), suggesting that phenolic compounds other than anthocyanins, such as phenolic acids, tannic acid and proanthocyanidins, may be the most important contributors to the AOXA of this fruit [69]. Therefore, the results reveal the potential of jackfruit peel as a source of natural antioxidants and hypoglycemic agents.

In vitro assays have shown that extracts from jackfruit pulp have ABTS<sup>•</sup> radical scavenging capacity, with an inhibition of 11.7%. Jackfruit extracts have also shown a greater capacity to inhibit nitric oxide (NO<sup>•</sup>) (75.3% inhibition) and superoxide anion (O<sup>•-</sup>) (46% inhibition) than other fruits that are commonly known as good inhibitors of NO<sup>•</sup> and  $O_2^{\bullet-}$ , such as blueberries (44.2 and 10%), black raspberry (13.1 and 8.7%), grapes (66.9 and 43%) and red raspberry (37 and 43%). The capacity of jackfruit pulp extracts to stabilize DPPH<sup>•</sup>, ABTS<sup>•</sup>, NO<sup>•</sup> and  $O_2^{\bullet-}$  has shown positive correlation with total phenolic content (R = 0.967, 0.621, 0.380 and 0.532), flavonoids (R = 0.30, 0.995, 0.685 and 0.802) and proanthocyanidins (R = 0.902, 0.755, 0.201 and 0.371). This suggests that the stabilization of the DPPH<sup>•</sup> radical is mainly due to the presence of total phenolic compounds, including proanthocyanidins and the stabilization of the ABTS<sup>•</sup> radical is due to the presence of the flavonoids and proanthocyanidins, while the inhibition of NO<sup>•</sup> and  $O_2^{\bullet-}$  is due to the presence of flavonoids [79].

AOXA of mamey has been reported as 393.81 and 113.06  $\mu$ mol TE/100 g fw for ABTS<sup>•</sup> and DPPH<sup>•</sup>, respectively, and these values are mainly attributed to the soluble phenolic compounds. Furthermore, AOXA by the DPPH<sup>•</sup> method shows that catechin-3-*O*-gallate and gallocatechin, both present in mamey, had an IC<sub>50</sub> = 19.0 and 20.7  $\mu$ M, respectively [48,63].

AOXA of açaí pulp has been reported as 5795 and 93,682 µM Trolox/100 g dw according to the ABTS<sup>•</sup> and DPPH<sup>•</sup> assays, respectively. Fruit ripening has been shown to directly influence AOXA of açaí, where AOXA of unripe (green), intermediate maturity (reddish-brown) and ripe (dark purple) has been reported as 17.0, 4.04 and 2.78 µM TE/100 g dw, respectively [35].

DPPH• radical scavenging capacity of passion fruit shows that seed extracts had the lowest IC<sub>50</sub> value (49.71  $\mu$ g/mL), indicating a stronger AOXA than in the peel and pulp, which had values of 347.6 and 869.05  $\mu$ g/mL, respectively. According to the ferric reducing

antioxidant power (FRAP) assay, AOXA varied between 27.50 and 119.32  $\mu$ M of FeSO<sub>4</sub>/g, with seed extracts showing the highest values [11].

Polyphenolic compounds have been intensely studied for their anti-inflammatory potential during the past century, since during severe inflammation, cells produce several pro-inflammatory reactive oxygen species (ROS), such as singlet oxygen and NO, while also activating cyclooxygenases (COX) that produce additional molecules [80–82]. The anti-inflammatory activities of lesser-consumed tropical fruits and their by-products are discussed in the following section.

**Table 3.** Total phenolic compounds present in the pulp, seed, and peel of mamey, açaí, passion fruit, lychee and jackfruit, and their antioxidant activity.

Sample	Extraction Solvent	Solid: Liquid Ratio	Method	Total Phenolic Compounds (mg GAE/100 g dw)	Antioxidant Activity	Reference
Jackfruit (peel, pulp, and seed)	90% methanol	1:30	6 h stir at 100 rpm	PL: 4804 ± 457; PP:1034 ± 16; Flake: 1157 ± 6 SD: 971 ± 6	$\begin{array}{c} IC_{50} \mbox{ mg dw/mL} \\ DPPH: \\ PL: 1.25 \pm 0.14; \\ PP > 10; \\ SD > 10 \\ ABTS \\ PL: 0.23 \pm 0.02; \\ PP: 5.70 \pm 0.37; \\ SD: 7.62 \pm 0.13 \end{array}$	[22]
Jackfruit pulp	60% methanol 0.1% HCl	5:10 ( <i>w</i> / <i>v</i> )	Water bath for 2 h at 85 $^\circ C$	$29.0\pm6.3~\text{fw}$	ABTS 0.63 $\pm$ 0.0; DPPH 0.16 $\pm$ 0.03 $\mu M$ TE/g fw	[69]
Passion fruit seed	Ethanol	1:4 ( <i>w</i> / <i>v</i> )	Homogenized by exhaustive extraction	346.69	DPPH: IC_{50} = $1.18 \pm 0.03 \text{ g}/100 \text{ mL}$ ABTS: IC_{50} = $3.84 \pm 0.08 \text{ g}/100 \text{ mL}$	[36]
Passion fruit seed	Ethanol:water	1/10 (w/v)	Thermostatic bath under constant agitation	3.11	DPPH IC <sub>50</sub> = $26.96 \pm 0.34 \ \mu g/mL$ FRAP: $3.6 \pm 0.29 \ \mu g$ AAE/g ORAC: $6.2 \pm 0.53 \ \mu mol$ TE/g	[23]
Lychee seed	Methanol: water (50:50 v/v)	NR	3 consecutive refluxes at 80 $^\circ\mathrm{C}$	11.45 wm 34.72	NR	[40]
Lychee seed	Ethanol:water (50:50 v/v)	1:30 ( <i>w</i> / <i>v</i> )	Heating to 50 °C, in a water bath with intermittent mixing at 200 rpm for 50 min	12.90 wm	TEAC: 21.40 $\pm$ 1.98 $\mu mol$ Trolox/g	[26]
Açaí seed extract	Ethanol	1:2 ( <i>w</i> / <i>v</i> )	Boiled in 400 mL of water. 400 mL of ethanol was added. Stirred 2 h a day for 10 days	26,500	NR	[83]
Açaí seed	Ethanol/water	57/43 (v/v) 1:10 (w/v)	10 g mixed with 100 mL of ethanol/water (57/43, v/v), sonicated for 15 min and centrifuged at 5000× g	49,099 ± 8	NR	[54]
Passion fruit peel	Ethanol	1:4 ( <i>w</i> / <i>v</i> )	Homogenized by exhaustive extraction	1061.87	DPPH: IC_{50} = $1.69 \pm 0.03 \text{ g}/100 \text{ mL}$ ABTS: IC_{50} = $2.22 \pm 0.01 \text{ g}/100 \text{ mL}$	[36]
Passion fruit peel	Water/ethanol/formia acid (94/5/1; v/v/v)	c 1:4 (w/v)	Extraction with pressurized hot water. 2.5 g sample, 99 °C (at 50 bar), 7 min extraction	2496	DPPH: 718.91 $\pm$ 40.55 $\mu g/mL$ TEAC: 0.08 $\pm$ 0.01 mmol Trolox/g	[84]
Lychee peel	Methanol:water (50:50 v/v)	NR	3 consecutive refluxes at 80 $^\circ \text{C}$	22.04 fw 71.71	NR	[40]
Lychee peel	Ethanol:water (50:50 v/v)	1:30 ( <i>w</i> / <i>v</i> )	Heating to 50 °C, in a water bath with intermittent mixing at 200 rpm for 50 min.	25.10	TEAC: 43.80 $\pm$ 2.02 $\mu mol$ Trolox/g	[26]
Passion fruit pulp	Ethanol	1:4 ( <i>w</i> / <i>v</i> )	Homogenized by exhaustive extraction	1297.31	DPPH: $IC_{50} = 0.20 \pm 0.03 \text{ g}/100 \text{ mL}$ ABTS: $IC_{50} = 0.82 \pm 0.03 \text{ g}/100 \text{ mL}$	[36]
Lychee pulp	Methanol: water (50:50 v/v)	NR	3 consecutive refluxes at 80 $^\circ\mathrm{C}$	21.20 fw	NR	[40]
Lychee pulp	Ethanol:water $(50:50 v/v)$	1:30 ( <i>w</i> / <i>v</i> )	Heating to 50 °C with intermittent mixing at 200 rpm for 50 min	20.30	TEAC: 13.20 $\pm$ 1.52 $\mu mol$ Trolox/g	[26]

Sample	Extraction Solvent	Solid: Liquid Ratio	Method	Total Phenolic Compounds (mg GAE/100 g dw)	Antioxidant Activity	Reference
Açaí pulp	CO <sub>2</sub>	5 g pulp	50 °C/350 bar, 60 °C/420 bar, and $70 °C/490 bar. Solvent mass flow rate of 8.85 \times 10^{-5} \text{ kg/s and}0.005  kg of dry matter$	1542.82	TEAC: 5795 μM Trolox/100 g dw DPPH: 93,682 μM Trolox/100 g dw	[85]
Açaí pulp	Methanol	1:2 w/v	Sonicated with methanol for 20 min/16 °C, centrifuged at $2800 \times g/10$ min. Pellet re-extracted with methanol/water (80:20, v/v) until discoloration.	$4786 \pm 1880$	ABTS: 24.7 $\pm$ 10.6 $\mu mol$ TE/100 g dw DPPH: 21,049 $\pm$ 3071 $\mu mol$ TE/100 g dw	[10]
Açaí pulp	Not mentioned	50 g pulp	High pressure 600 MPa/5 min/25°C	235.70	FRAP: 31.3 μmol TE/g ORAC: 42.7 μmol TE/g	[68]

 Table 3. Cont.

PL: peel; PP: pulp; SD: seed; dw: dry weight; fw: wet weight; rpm: revolutions per minute; h: hours; AAE: ascorbic acid equivalents; TE: Trolox equivalents; NR: not reported. Units are shown unmodified from the original sources.

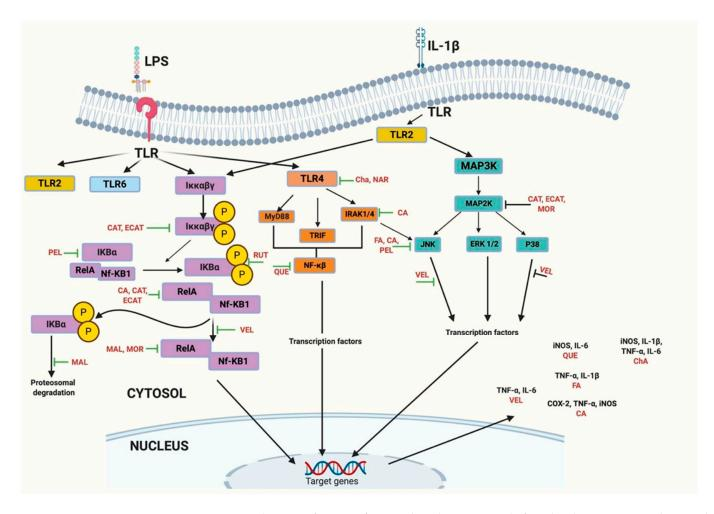
#### 5.2. Anti-Inflammatory Activity

Different mechanisms of action might be related to the anti-inflammatory effects of phenolic compounds. Among them, up/downregulation of transcription factors (e.g., NF- $\kappa$ B), inhibition of pro-inflammatory mediators (e.g., interleukin 6, IL-6), of activated immune cells (e.g., macrophages) and inducible nitric oxide synthase (iNOS) and cyclooxygenase-2 (COX-2), are considered in the present work and can be seen in Table 4 [80,81]. Figure 2 shows how several antioxidants, all found in lesser-consumed tropical fruits, can mitigate or even stop several pathways that lead to inflammation. The possible mechanisms of this action are not yet clear; however, they can inhibit the cascade of pro-inflammatory signals, such as caspases, COX-2, iNOS, IL-6, TNF- $\alpha$ , among others [86–88]. Figure 3 summarizes the main bioactive compounds in lesser-consumed tropical fruits, which are known to have significant anti-inflammatory activity.

#### 5.2.1. Changes Exerted by Altering Gene Expression

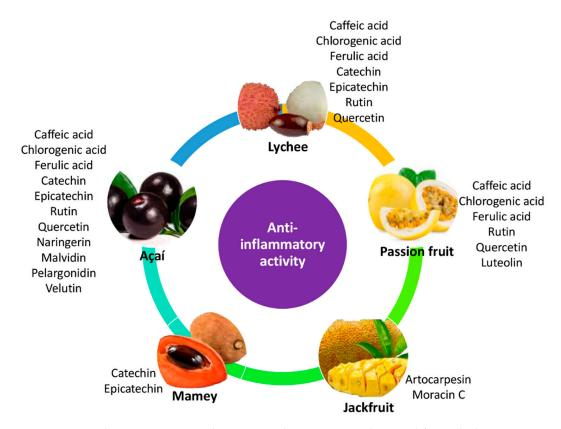
Moracin C is a phenolic compound found in jackfruit, which can significantly inhibit the release of ROS and lipopolysaccharide (LPS)-induced nitric oxide in RAW 264.7 cells, at doses of 25 and 50  $\mu$ M without apparent cytotoxicity after treatment for 48 or 72 h. Regulation of the expression of iNOS, COX-2 and pro-inflammatory cytokines (IL-1 $\beta$ , IL-6 and TNF- $\alpha$ ) was observed in response to these treatments. The anti-inflammatory action of moracin C was associated with the activation of some MAPK, including p38, ERK, and JNK, and NF- $\kappa$ B pathways [87]. Anti-inflammatory activity of phenolic compounds artocarpesin, norartocarpetine and oxyresveratrol isolated from jackfruit was reported. Artocarpesin suppressed LPS-induced nitric oxide and prostaglandin E2 (PGE 2) by downregulating the expression of iNOS and COX-2 [86].

Açaí pulp extract has anti-inflammatory properties that strongly inhibit COX-1 and COX-2 in vitro. It has also been shown to protect umbilical vein endothelial cells (HUVEC) against glucose-mediated inflammation by reducing the expression of IL-6 and IL-8 [89,90]. Velutin is a flavone in açaí pulp that inhibits NF- $\kappa$ B activation induced by oxidized LDL (oxLDL) in RAW-Blue cells. Its inhibitory effect was better than luteolin, another flavone with high anti-inflammatory activity [91]. The chemical structures of both compounds are similar, differing only in two substituents, where velutin bears two methoxyl groups at 7- and 3'-positions, whereas luteolin has two hydroxyl groups. Substitution of methoxyl groups appears to be a significant factor that regulates some bioactivities of the molecules, as determined by the evidence described. Velutin has also been shown to reduce the production of TNF- $\alpha$  and IL-6 in peripheral murine macrophages andactivate NF-kB [89,90].



**Figure 2.** Mechanism of action of some phenolic compounds found in lesser-consumed tropical fruits (lychee, mamey, passion fruit, açaí and jackfruit) and their ability to regulate the inflammatory process. Phenolic compounds can inhibit pro-inflammatory mediators such as IL-6, iNOS, IL-1β, TNF- $\alpha$ , COX-1, COX-2 by inhibiting their activity or gene expression. In addition, some phenolic compounds can up/downregulate transcriptional factors, such as nuclear factor- $\kappa$ B (NF- $\kappa$ B) or Nrf-2, in inflammatory and antioxidant pathways. PEL: pelargonidine; CAT: catechin; ECAT: epicatechin; CA: caffeic acid; MOR: moracin; MAL: malvidin; VEL: velutin; RUT: rutin; QUE: quercetin; Cha: chlorogenic acid; NAR: naringenin; FA: ferulic acid.

A flavanol-rich lychee fruit extract (FRLFE) has been reported to contain a mixture of oligomerized phenolic compounds rich in monomers, dimers, and trimers of flavanol. Supplementation with FRLFE has been shown to suppress inflammation and tissue damage, both caused by high-intensity physical training of young long-distance runners for two months. Treatment with FRLFE reduced the serum concentration of IL-6 and significantly increased the transforming growth factor- $\beta$  level between pre- and post-training [92]. Additionally, its effects on the expression of inflammatory genes were observed in rat hepatocytes treated with IL-1b and decreased mRNA and protein expression of iNOS, leading to an inhibition of nitric oxide and IL-1 $\beta$ . FRLFE also inhibited phosphorylation of the NF- $\kappa$ B inhibitor (I $\kappa$ B-a) and reduced the mRNA expression of NF- $\kappa$ B and TNF- $\alpha$  [93].



**Figure 3.** Main bioactive compounds present in lesser-consumed tropical fruits (lychee, mamey, passion fruit, açaí and jackfruit) known to exert significant anti-inflammatory effects.

A lychee seed extract (LSE) rich in rutin, scopoletin, cianidanol, procyanidin D, phlorizin, 3,5-Dihydroxy-benzoic acid and 3,4-Dihydroxy-benzaldehyde demonstrated to decrease mRNA expression of NF- $\kappa$ B and apoptosis regulator Bax in eighteen diabetic male Sprague Dawley rats with induced hepatic injury indicating that the daily administration of 30 mg/kg of LSE for 6 weeks could avoid hepatic damage and diminish inflammation through these pathways [94].

Flavonoids and ferulic acid found in passion fruit flour have been shown to improve obesity-related inflammation, according to a decrease of TNF- $\alpha$  and IL-1 $\beta$  and inactivation of JNK. Results were found in male Sprague Dawley rats fed with a high-fat diet, with 50% of the cellulose replaced by *Passiflora edulis* peel flour. This suggests that these compounds protect from obesity-related inflammation; thus, passion fruit flour containing 60.9% of total fiber (19.94 soluble fiber and 40.15% insoluble fiber), 137 mg/100 g dw of total carotenoids, 116 mg catechin equivalents (CE)/100 g dw of total flavonoids and 14 mg/100 g dw of ferulic acid could mitigate this condition in obese subjects [88].

# 5.2.2. Changes Exerted by Targeting Different Metabolites

Other compounds from jackfruit significantly inhibited the release of  $\beta$ -glucuronidase and histamine from P-methoxy-N-methylphenylethylamine (dihydroisocycloartomunin), inhibited lysozyme release (artocarpanone), and the formation of superoxide anion (cycloheterohyll, artonins B and artocarpanone) in rat neutrophils stimulated with formyl-Met-Leu-Phe (fMLP), as well as the inhibition of nitric oxide production and iNOS expression in RAW 264.7 cells (artocarpanone) [95].

Source	Compound	Classification	Activity	Reference
Açaí	Velutin	Flavone	Inhibit SEAP secretion Inhibited the expression of TNF-α and IL-6	[91,96]
Açaí pulp	Anthocyanins cyanidin-3-rutinoside and cyanidin-3-glucoside	Anthocyanins	$\downarrow$ IL-6 and IFN- $\gamma$	[47]
Açaí seed extract	Catechin, epicatechin, and polymeric procyanidins	Polyphenols	$\downarrow$ NF- $\kappa B$ and IL-6	[25]
Lychee	Catechin-type monomers and oligomers of proanthocyanidins	Flavanols and proanthocyanidins	Suppression of NF- $\kappa$ B activation and $\downarrow$ IL-6 and TNF- $\alpha$	[97]
Lychee seed extract	21 compounds, including 3,5-dihydroxybenzoic acid, 3,4-dihydroxybenzaldehyde, procyanidin D, cianidanol, cinnamtannin B1, procyanidin A1, scopoletin, rutin, phlorizin and epicatechin–epicatechin– catechin	Polyphenols	$\downarrow$ mRNA levels of NF- $\kappa B$	[94]
Passion fruit peel flour	Vicenin, isoorientin, orientin, vitexin and isovitexin	C-glycosyl flavonoids	$\downarrow$ IL-1 $\beta$ , Il-6 and IL-17	[20]
Purple passion fruit peel	Quercetin, luteolin, cyanidin 3-O-glucoside	Flavonoid	$\downarrow$ NO levels	[98]
Yellow passion fruit peel flour	Ferulic acid	Hydroxycinnamic acid	↓ Lipid peroxidation ↑ GPx and GR in liver ↓ TNF-α and IL-1β Inactivation of JNK	[88]
Jackfruit	Artocarpesin	Flavone	Suppressed LPS-induced production of NO and PGE2, by downregulating inducible iNOS and COX-2 protein expressions	[86]
Jackfruit	Moracin C	Arylbenzofurane	Inhibited LPS-activated ROS and NO release,↓ mRNA and protein expression of iNOS, COX-2, IL-1β, IL-6 and TNF-α	[87]

**Table 4.** Bioactive compounds from mamey, açaí, passion fruit, lychee, jackfruit, and their antiinflammatory activity.

SEAP: Secreted embryonic alkaline phosphatase; TNF-α: tumor necrosis factor-α; IL-1β: interleukin-1β; IL-6: interleukin-6; IFN-γ: interferon-gamma; PGE<sub>2</sub>: prostaglandin E<sub>2</sub>. GPx: glutathione peroxidase activity; GR: glutathione reductase; iNOS: inducible NO synthase; 12-HHT: 12(S)-hydroxy(5Z,8E,10E)-heptadecatrienoic acid; TXB2: thromboxane B2; 8- iso-PGF2α: 8-iso-prostaglandin F2α; 8-OHdG: 8-hydroxy-2'deoxyguanosine; MDA: malonaldehyde; JNK<sup>MAPK</sup>: c-Jun N-terminal kinase; COX-2: cyclooxygenase-2; IP-10: interferon gamma-induced protein-10; MCP-1: monocyte chemotactic protein-1; ICAM-1: intercellular adhesion molecule-1; VCAM-1: vascular cell adhesion molecule-1; MRP1: multidrug resistance protein 1.

Passion fruit peel flour treatment (8 mg/mL in the drinking water) has shown an antiinflammatory effect on the intestine of female C57BL/6J mice by attenuating colitis-induced damage. Biochemical and molecular analyses revealed the inhibition of the expression of pro-inflammatory cytokines and an improved intestinal protective barrier. In addition to these effects, increases in the formation of short-chain fatty acids were observed, which are known to play an important role in the maintenance of colonic homeostasis; any imbalance in the microbiota homeostasis can up-regulate the immune response leading to mucosal damage and intestinal inflammation, thus supporting a prebiotic effect of passion fruit peel flour [20].

Different treatments can reduce or inhibit several inflammation cascades based on the bioactive compounds found in the lesser-consumed tropical fruits and their by-products.

Nevertheless, further research is still needed to identify, isolate, and quantify their phytochemical content and determine their efficacy on human health.

## 6. Conclusions

The present review brings attention to the phytochemical content of lesser-consumed tropical fruits such as passion fruit, lychee, mamey, açaí and jackfruit, as well as their by-products. Their phytochemical composition is associated with some biological activities, such as antioxidant and anti-inflammatory activities. Particular compounds such as velutin, moracin, malvidin, pelargonidin, naringerin, ferulic acid, chlorogenic acid, caffeic acid, catechin, epicatechin, quercetin and rutin found in these fruits are promising candidates for developing novel functional foods and/or nutraceuticals. However, their safety must be validated, while additional in vivo trials are required as a precedent to their pharmacological capitalization in contemporary medicine. Detailed studies on their pharmacokinetic behavior are also lacking, and these are required to associate their consumption with specific biological activities conclusively and indisputably be at the heart of upcoming research. Additional data generated on the lesser-consumed tropical fruits will serve to increase their products will allow their incorporation into the circular bioeconomy.

Author Contributions: Conceptualization, resources, writing-review, supervision, project administration, funding acquisition G.A.G.-A.; Formal analysis, investigation, writing-original draft preparation, writing-review and editing B.H.B.-H., J.A.D.-A., A.W.-M., J.F.A.-Z., A.M.P.-S., N.J.S.-L., L.X.L.-M., E.M.Y. and R.M.R.-S. All authors have read and agreed to the published version of the manuscript.

**Funding:** This research was funded by CONACYT, through the project "De los subproductos alimenticios de vegetales a nuevos productos de valor agregado, el papel de la tecnología en la bioeconomía" (320351).

Institutional Review Board Statement: Not applicable.

Informed Consent Statement: Not applicable.

Data Availability Statement: Not applicable.

Acknowledgments: B.H.Belmonte-Herrera thanks CONACYT for the scholarship to obtain her Doctoral Degree.

**Conflicts of Interest:** The authors declare no conflict of interest. The funders had no role in the design of the study; in the collection, analyses, or interpretation of data; in the writing of the manuscript, or in the decision to publish the results.

## References

- Gonçalves, R.F.S.; Martins, J.T.; Duarte, C.M.M.; Vicente, A.A.; Pinheiro, A.C. Advances in Nutraceutical Delivery Systems: From Formulation Design for Bioavailability Enhancement to Efficacy and Safety Evaluation. *Trends Food Sci. Technol.* 2018, 78, 270–291. [CrossRef]
- Boeira, L.S.; Bastos, P.H.; Uchôa, N.R.; Bezerra, J.A.; Cád, S.V.; Duvoisin, S.; Albuquerque, P.M.; Mar, J.M.; Ramos, A.S.; Machado, M.B.; et al. Chemical and Sensorial Characterization of a Novel Alcoholic Beverage Produced with Native Acai (*Euterpe Precatoria*) from Di Ff Erent Regions of the Amazonas State. *LWT* 2020, *117*, 108632. [CrossRef]
- Choy, K.W.; Murugan, D.; Leong, X.F.; Abas, R.; Alias, A.; Mustafa, M.R. Flavonoids as Natural Anti-Inflammatory Agents Targeting Nuclear Factor-Kappa B (NFκB) Signaling in Cardiovascular Diseases: A Mini Review. *Front. Pharmacol.* 2019, 10, 1295. [CrossRef] [PubMed]
- Feio, C.A.; Izar, M.C.; Ihara, S.S.; Kasmas, S.H.; Martins, C.M.; Feio, M.N.; Maués, L.A.; Borges, N.C.; Moreno, R.A.; Póvoa, R.M.; et al. *Euterpe oleracea* (Açai) Modifies Sterol Metabolism and Attenuates Experimentally-Induced Atherosclerosis. J. Atheroscler. Thromb. 2012, 19, 237–245. [CrossRef] [PubMed]
- 5. Grace, M.H.; Esposito, D.; Dunlap, K.L.; Lila, M.A. Comparative Analysis of Phenolic Content and Profile, Antioxidant Capacity, and Anti-Inflammatory Bioactivity in Wild Alaskan and Commercial Vaccinium Berries. J. Agric. Food Chem. 2014, 62, 4007–4017. [CrossRef] [PubMed]
- Ruiz-Montañez, G.; Burgos-Hernández, A.; Calderón-Santoyo, M.; López-Saiz, C.M.; Velázquez-Contreras, C.A.; Navarro-Ocaña, A.; Ragazzo-Sánchez, J.A. Screening Antimutagenic and Antiproliferative Properties of Extracts Isolated from Jackfruit Pulp (Artocarpus heterophyllus Lam). Food Chem. 2015, 175, 409–416. [CrossRef]
- Sun, J.; Li, L.; You, X.; Li, C.; Zhang, E.; Li, Z.; Chen, G.; Peng, H. Phenolics and Polysaccharides in Major Tropical Fruits: Chemical Compositions, Analytical Methods and Bioactivities. *Anal. Methods* 2011, *3*, 2212–2220. [CrossRef]
- 8. Dembitsky, V.M.; Poovarodom, S.; Leontowicz, H.; Leontowicz, M.; Vearasilp, S.; Trakhtenberg, S.; Gorinstein, S. The Multiple Nutrition Properties of Some Exotic Fruits: Biological Activity and Active Metabolites. *Food Res. Int.* **2011**, *44*, 1671–1701. [CrossRef]

- 9. Sarkar, T.; Salauddin, M.; Roy, A.; Sharma, N.; Sharma, A.; Yadav, S.; Jha, V.; Rebezov, M.; Khayrullin, M.; Thiruvengadam, M.; et al. Minor Tropical Fruits as a Potential Source of Bioactive and Functional Foods. *Crit. Rev. Food Sci. Nutr.* **2022**, 1–45. [CrossRef]
- 10. Garzón, G.A.; Narváez-Cuenca, C.E.; Vincken, J.P.; Gruppen, H. Polyphenolic Composition and Antioxidant Activity of Açai (*Euterpe oleracea* Mart.) from Colombia. *Food Chem.* **2017**, 217, 364–372. [CrossRef]
- Rotta, E.M.; Rodrigues, C.A.; Jardim, I.C.S.F.; Maldaner, L.; Visentainer, J.V. Determination of Phenolic Compounds and Antioxidant Activity in Passion Fruit Pulp (*Passiflora* Spp.) Using a Modified QuEChERS Method and UHPLC-MS/MS. *LWT* 2019, 100, 397–403. [CrossRef]
- 12. Torres-becerril, M.; Arvizu-barrón, E.; Ojeda-enciso, L.A.; Zaldívar-cruz, J.M. Current Status of Litchi Cultivation in Producing Municipalities of Veracruz and Oaxaca, Mexico. *Revista Mexicana de Ciencias Agrícolas* 2019, *10*, 563–574. [CrossRef]
- FAO. Las Principales Frutas Tropicales Análisis Del Mercado 2018. Roma 2020. Available online: https://www.fao.org/economic/ est/est-commodities/frutas-tropicales/es/ (accessed on 14 August 2022).
- 14. Altendorf, S. Minor Tropical Fruits. Food Outlook 2018, 1, 67–75.
- 15. Servicio de Información Agroalimentario y Pesquera Anuario Estadístico de La Producción Agrícola. Available online: https://nube.siap.gob.mx/cierreagricola/ (accessed on 14 August 2022).
- 16. Instituto Brasilieiro de Geografía e Estatística Produção de Açaí (Cultivo). Available online: https://www.ibge.gov.br/explica/ producao-agropecuaria/acai-cultivo/br (accessed on 14 August 2022).
- Fragoso, M.F.; Romualdo, G.R.; Vanderveer, L.A.; Franco-Barraza, J.; Cukierman, E.; Clapper, M.L.; Carvalho, R.F.; Barbisan, L.F. Lyophilized Açaí Pulp (*Euterpe oleracea* Mart) Attenuates Colitis-Associated Colon Carcinogenesis While Its Main Anthocyanin Has the Potential to Affect the Motility of Colon Cancer Cells. *Food Chem. Toxicol.* 2018, *121*, 237–245. [CrossRef] [PubMed]
- 18. Ibrahim, S.R.M.; Mohamed, G.A. Litchi Chinensis: Medicinal Uses, Phytochemistry, and Pharmacology. J. Ethnopharmacol. 2015, 174, 492–513. [CrossRef]
- Chacón-Ordóñez, T.; Schweiggert, R.M.; Bosy-Westphal, A.; Jiménez, V.M.; Carle, R.; Esquivel, P. Carotenoids and Carotenoid Esters of Orange- and Yellow-Fleshed Mamey Sapote (*Pouteria sapota* (Jacq.) H.E. Moore & Stearn) Fruit and Their Post-Prandial Absorption in Humans. *Food Chem.* 2017, 221, 673–682. [CrossRef]
- Cazarin, C.B.B.; Rodriguez-Nogales, A.; Algieri, F.; Utrilla, M.P.; Rodríguez-Cabezas, M.E.; Garrido-Mesa, J.; Guerra-Hernández, E.; de Campos Braga, P.A.; Reyes, F.G.R.; Maróstica, M.R.; et al. Intestinal Anti-Inflammatory Effects of *Passiflora edulis* Peel in the Dextran Sodium Sulphate Model of Mouse Colitis. *J. Funct. Foods* 2016, *26*, 565–576. [CrossRef]
- 21. Ajayi, I.A. Comparative Study of the Chemical Composition and Mineral Element Content of *Artocarpus heterophyllus* and Treculia Africana Seeds and Seed Oils. *Bioresour. Technol.* 2008, 99, 5125–5129. [CrossRef]
- Zhang, L.; Tu, Z.; Xie, X.; Wang, H.; Wang, H.; Wang, Z.; Sha, X.; Lu, Y. Jackfruit (*Artocarpus heterophyllus* Lam.) Peel: A Better Source of Antioxidants and a -Glucosidase Inhibitors than Pulp, Flake and Seed, and Phytochemical Profile by HPLC-QTOF-MS/MS. *Food Chem.* 2017, 234, 303–313. [CrossRef]
- de Santana, F.C.; de Oliveira Torres, L.R.; Shinagawa, F.B.; de Oliveira e Silva, A.M.; Yoshime, L.T.; de Melo, I.L.P.; Marcellini, P.S.; Mancini-Filho, J. Optimization of the Antioxidant Polyphenolic Compounds Extraction of Yellow Passion Fruit Seeds (*Passiflora Edulis* Sims) by Response Surface Methodology. J. Food Sci. Technol. 2017, 54, 3552–3561. [CrossRef]
- 24. Mamun, F.; Rahman, M.M.; Zamila, M.; Subhan, N.; Hossain, H.; Raquibul Hasan, S.M.; Alam, M.A.; Haque, M.A. Polyphenolic Compounds of Litchi Leaf Augment Kidney and Heart Functions in 2K1C Rats. J. Funct. Foods **2020**, *64*, 103662. [CrossRef]
- Santos, I.B.; de Bem, G.F.; da Costa, C.A.; de Carvalho, L.C.R.M.; de Medeiros, A.F.; Silva, D.L.B.; Romão, M.H.; de Andrade Soares, R.; Ognibene, D.T.; de Moura, R.S.; et al. Açaí Seed Extract Prevents the Renin-Angiotensin System Activation, Oxidative Stress and Inflammation in White Adipose Tissue of High-Fat Diet–Fed Mice. *Nutr. Res.* 2020, *79*, 35–49. [CrossRef]
- 26. de Almeida, M.E.F.; Ferreira, J.T.; Augusto-Obara, T.R.; da Cruz, R.G.; Arruda, H.S.; Santos, V.S.; de Souza Cruz Ramos Ramos, J.A.; Botrel, D.A.; Botrel, R.V. de B.F. Can Lychee Reducing the Adipose Tissue Mass in Rats? *Braz. Arch. Biol. Technol.* **2018**, *61*, 1–12. [CrossRef]
- 27. Bhat, R.S.; Al-daihan, S. Antimicrobial Activity of *Litchi chinensis* and *Nephelium lappaceum* Aqueous Seed Extracts against Some Pathogenic Bacterial Strains. *J. King Saud Univ.-Sci.* 2014, 26, 79–82. [CrossRef]
- Daud, M.N.H.; Fatanah, D.N.; Abdullah, N.; Ahmad, R. Evaluation of Antioxidant Potential of *Artocarpus heterophyllus* L. J33 Variety Fruit Waste from Different Extraction Methods and Identification of Phenolic Constituents by LCMS. *Food Chem.* 2017, 232, 621–632. [CrossRef]
- Abboud, K.Y.; da Luz, B.B.; Dallazen, J.L.; de PaulaWerner, M.F.; Cazarin, C.B.B.; Maróstica Junior, M.R.; Iacomini, M.; Cordeiro, L.M.C. Gastroprotective Effect of Soluble Dietary Fibres from Yellow Passion Fruit (*Passiflora edulis f. flavicarpa*) Peel against Ethanol-Induced Ulcer in Rats. J. Funct. Foods 2019, 54, 552–558. [CrossRef]
- Chacón-Ordóñez, T.; Esquivel, P.; Quesada, S.; Jiménez, R.R.; Cordero, A.; Carle, R.; Schweiggert, R. Mamey Sapote Fruit and Carotenoid Formulations Derived Thereof Are Dietary Sources of Vitamin A—A Comparative Randomized Cross-over Study. *Food Res. Int.* 2019, 122, 340–347. [CrossRef]
- Garcia-Amezquita, L.E.; Tejada-Ortigoza, V.; Heredia-Olea, E.; Serna-Saldívar, S.O.; Welti-Chanes, J. Differences in the Dietary Fiber Content of Fruits and Their By-Products Quantified by Conventional and Integrated AOAC Official Methodologies. J. Food Compos. Anal. 2018, 67, 77–85. [CrossRef]
- Ferreira, D.S.; Gomes, A.L.; Gomes da Silva, M.; Alves, A.B.; Dall Agnol, W.H.; Ferrari, R.A.; Nogueira Carvalho, P.R.; Bertoldo Pacheco, M.T. Antioxidant Capacity and Chemical Characterization of Açaí (*Euterpe oleracea* Mart.) Fruit Fractions. *Food Sci. Technol.* 2016, 4, 95–102. [CrossRef]

- 33. Pessoa, J.D.C.; Arduin, M.; Martins, M.A.; de Carvalho, J.E.U. Characterization of Açaí (*E. oleracea*) Fruits and Its Processing Residues. *Braz. Arch. Biol. Technol.* **2010**, *53*, 1451–1460. [CrossRef]
- Heinrich, M.; Dhanji, T.; Casselman, I. Açai (*Euterpe oleracea* Mart.)—A Phytochemical and Pharmacological Assessment of the Species' Health Claims. *Phytochem. Lett.* 2011, *4*, 10–21. [CrossRef]
- Gordon, A.; Cruz, A.P.G.; Cabral, L.M.C.; De Freitas, S.C.; Taxi, C.M.A.D.; Donangelo, C.M.; De Andrade Mattietto, R.; Friedrich, M.; Da Matta, V.M.; Marx, F. Chemical Characterization and Evaluation of Antioxidant Properties of Açaí Fruits (Euterpe Oleraceae Mart.) during Ripening. *Food Chem.* 2012, 133, 256–263. [CrossRef] [PubMed]
- 36. dos Reis, L.C.R.; Facco, E.M.P.; Salvador, M.; Flôres, S.H.; de Oliveira Rios, A. Antioxidant Potential and Physicochemical Characterization of Yellow, Purple and Orange Passion Fruit. *J. Food Sci. Technol.* **2018**, *55*, 2679–2691. [CrossRef]
- Pinheiro, E.R.; Silva, I.M.D.A.; Gonzaga, L.V.; Amante, E.R.; Teófilo, R.F.; Ferreira, M.M.C.; Amboni, R.D.M.C. Optimization of Extraction of High-Ester Pectin from Passion Fruit Peel (*Passiflora edulis* Flavicarpa) with Citric Acid by Using Response Surface Methodology. *Bioresour. Technol.* 2008, 99, 5561–5566. [CrossRef]
- Morais, D.R.; Rotta, E.M.; Sargi, S.C.; Bonafe, E.G.; Suzuki, R.M.; Souza, N.E.; Matsushita, M.; Visentainer, J.V. Proximate Composition, Mineral Contents and Fatty Acid Composition of the Different Parts and Dried Peels of Tropical Fruits Cultivated in Brazil. J. Braz. Chem. Soc. 2017, 28, 308–318. [CrossRef]
- Cabral, T.A.; Cardoso, L.D.M.; Pinheiro-Sant'Ana, H.M. Chemical Composition, Vitamins and Minerals of a New Cultivar of Lychee (*Litchi chinensis* Cv. Tailandes) Grown in Brazil. *Fruits* 2014, 69, 425–434. [CrossRef]
- de Rezende Queiroz, E.; de Abreu, C.M.P.; Denise, A.R.; Mariana, A.B.; Queiroz, E.D.R.; De Abreu, C.M.P.; Rocha, D.A.; Simo, A.A.; Bastos, V.A.A.; Botelho, L.N.S.; et al. Anti-Nutritional Compounds in Fresh and Dried Lychee Fractions (*Litchi chinensis* Sonn.). *Afr. J. Agric. Res.* 2015, 10, 499–504. [CrossRef]
- 41. Jagadeesh, S.L.; Reddy, B.S.; Swamy, G.S.K.; Gorbal, K.; Hegde, L.; Raghavan, G.S.V. Chemical Composition of Jackfruit (*Artocarpus heterophyllus* Lam.) Selections of Western Ghats of India. *Food Chem.* **2007**, *102*, 361–365. [CrossRef]
- López-Vargas, J.H.; Fernández-López, J.; Pérez-Álvarez, J.A.; Viuda-Martos, M. Chemical, Physico-Chemical, Technological, Antibacterial and Antioxidant Properties of Dietary Fiber Powder Obtained from Yellow Passion Fruit (*Passiflora edulis* Var. *Flavicarpa*) Co-Products. *Food Res. Int.* 2013, *51*, 756–763. [CrossRef]
- Solís-Fuentes, J.A.; Ayala-Tirado, R.C.; Fernández-Suárez, A.D.; Durán-De-Bazúa, M.C. Mamey Sapote Seed Oil (*Pouteria sapota*). Potential, Composition, Fractionation and Thermal Behavior. *Grasas y Aceites* 2015, 66, e056. [CrossRef]
- Neri-Numa, I.A.; Soriano Sancho, R.A.; Pereira, A.P.A.; Pastore, G.M. Small Brazilian Wild Fruits: Nutrients, Bioactive Compounds, Health-Promotion Properties and Commercial Interest. *Food Res. Int.* 2018, 103, 345–360. [CrossRef]
- 45. de Rezende Queiroz, E.; de Abreu, C.M.P.; da Silva Oliveira, K. Constituintes Químicos Das Frações de Lichia in Natura e Submetidas à Secagem: Potencial Nutricional Dos Subprodutos. *Rev. Bras. Frutic.* **2012**, *34*, 1174–1179. [CrossRef]
- Baliga, M.S.; Shivashankara, A.R.; Haniadka, R.; Dsouza, J.; Bhat, H.P. Phytochemistry, Nutritional and Pharmacological Properties of *Artocarpus heterophyllus* Lam (Jackfruit): A Review. *Food Res. Int.* 2011, 44, 1800–1811. [CrossRef]
- Aranha, L.N.; Silva, M.G.; Uehara, S.K.; Luiz, R.R.; Nogueira Neto, J.F.; Rosa, G.; Moraes de Oliveira, G.M. Effects of a Hypoenergetic Diet Associated with Açaí (*Euterpe oleracea* Mart.) Pulp Consumption on Antioxidant Status, Oxidative Stress and Inflammatory Biomarkers in Overweight, Dyslipidemic Individuals. *Clin. Nutr.* 2020, 39, 1464–1469. [CrossRef]
- Moo-Huchin, V.M.; Estrada-Mota, I.; Estrada-León, R.; Cuevas-Glory, L.; Ortiz-Vázquez, E.; De Lourdes Vargas, Y.; Vargas, M.; Betancur-Ancona, D.; Sauri-Duch, E. Determination of Some Physicochemical Characteristics, Bioactive Compounds and Antioxidant Activity of Tropical Fruits from Yucatan, Mexico. *Food Chem.* 2014, 152, 508–515. [CrossRef] [PubMed]
- Alia-Tejacal, I.; Villanueva-Arce, R.; Pelayo-Zaldívar, C.; Colinas-León, M.T.; López-Martínez, V.; Bautista-Baños, S. Postharvest Physiology and Technology of Sapote Mamey Fruit (*Pouteria sapota* (Jacq.) H.E. Moore & Stearn). *Postharvest Biol. Technol.* 2007, 45, 285–297. [CrossRef]
- Oliveira, S.R.; Chacón-Madrid, K.; Arruda, M.A.Z.; Barbosa Júnior, F. In Vitro Gastrointestinal Digestion to Evaluate the Total, Bioaccessible and Bioavailable Concentrations of Iron and Manganese in Açaí (*Euterpe oleracea* Mart.) Pulps. J. Trace Elem. Med. Biol. 2019, 53, 27–33. [CrossRef] [PubMed]
- 51. Altemimi, A.; Lakhssassi, N.; Baharlouei, A.; Watson, D.G.; Lightfoot, D.A. Phytochemicals: Extraction, Isolation, and Identification of Bioactive Compounds from Plant Extracts. *Plants* **2017**, *6*, 42. [CrossRef] [PubMed]
- 52. Holopainen, J.K.; Kivimäenpää, M.; Julkunen-Tiitto, R. New Light for Phytochemicals. Trends Biotechnol. 2018, 36, 7–10. [CrossRef] [PubMed]
- 53. Rajbhar, K.; Dawda, H.; Mukundan, U. Polyphenols: Methods of Extraction. Sci. Revs. Chem. Commun 2015, 5, 1-6.
- 54. Melo, P.S.; Arrivetti, L.d.O.R.; de Alencar, S.M.; Skibsted, L.H. Antioxidative and Prooxidative Effects in Food Lipids and Synergism with α-Tocopherol of Açaí Seed Extracts and Grape Rachis Extracts. *Food Chem.* **2016**, *213*, 440–449. [CrossRef] [PubMed]
- Teresa, M.; Marcos, R.; Hernández, S. Daños Por Frío En Zapote Mamey (*Pouteria sapota* (Jacq.) H. E. Moore and Stearn). I. Cambios En Volátiles, Firmeza y Azúcares Totales. *Rev. Fitotec. Mex.* 2005, 28, 17–24.
- Torres-Rodríguez, A.; Salinas-Moreno, Y.; Valle-Guadarrama, S.; Alia-Tejacal, I. Soluble Phenols and Antioxidant Activity in Mamey Sapote (*Pouteria sapota*) Fruits in Postharvest. *Food Res. Int.* 2011, 44, 1956–1961. [CrossRef]
- 57. Yahia, E.M.; Gutiérrez-Orozco, F.; Arvizu-de Leon, C. Phytochemical and Antioxidant Characterization of Mamey (*Pouteria sapota* Jacq. H.E. Moore & Stearn) Fruit. *Food Res. Int.* **2011**, *44*, 2175–2181. [CrossRef]
- Zhang, R.; Zeng, Q.; Deng, Y.; Zhang, M.; Wei, Z.; Zhang, Y.; Tang, X. Phenolic Profiles and Antioxidant Activity of Litchi Pulp of Different Cultivars Cultivated in Southern China. *Food Chem.* 2013, 136, 1169–1176. [CrossRef]

- Bataglion, G.A.; Da Silva, F.M.A.; Eberlin, M.N.; Koolen, H.H.F. Determination of the Phenolic Composition from Brazilian Tropical Fruits by UHPLC-MS/MS. *Food Chem.* 2015, 180, 280–287. [CrossRef]
- Dantas, A.M.; Mafaldo, I.M.; de Lima Oliveira, P.M.; dos Santos Lima, M.; Magnani, M.; Borges, G.D.S.C. Bioaccessibility of Phenolic Compounds in Native and Exotic Frozen Pulps Explored in Brazil Using a Digestion Model Coupled with a Simulated Intestinal Barrier. *Food Chem.* 2019, 274, 202–214. [CrossRef]
- 61. Meinhart, A.D.; Damin, F.M.; Caldeirão, L.; de Jesus Filho, M.; da Silva, L.C.; da Silva Constant, L.; Filho, J.T.; Wagner, R.; Godoy, H.T. Chlorogenic and Caffeic Acids in 64 Fruits Consumed in Brazil. *Food Chem.* **2019**, *286*, 51–63. [CrossRef] [PubMed]
- 62. Zeraik, M.L.; Yariwake, J.H. Quantification of Isoorientin and Total Flavonoids in *Passiflora edulis* Fruit Pulp by HPLC-UV/DAD. *Microchem. J.* 2010, *96*, 86–91. [CrossRef]
- 63. Ma, J.; Yang, H.; Basile, M.J.; Kennelly, E.J. Analysis of Polyphenolic Antioxidants from the Fruits of Three Pouteria Species by Selected Ion Monitoring Liquid Chromatography-Mass Spectrometry. *J. Agric. Food Chem.* **2004**, *52*, 5873–5878. [CrossRef] [PubMed]
- 64. Lv, Q.; Si, M.; Yan, Y.; Luo, F.; Hu, G.; Wu, H.; Sun, C.; Li, X.; Chen, K. Effects of Phenolic-Rich Litchi (*Litchi chinensis* Sonn.) Pulp Extracts on Glucose Consumption in Human HepG2 Cells. *J. Funct. Foods* **2014**, *7*, 621–629. [CrossRef]
- 65. Hostetler, G.L.; Ralston, R.A.; Schwartz, S.J. Flavones: Food sources, bioavailability, metabolism, and bioactivity. *Adv. Nutr.* 2017, *8*, 423–435. [CrossRef]
- Cai, D.; Li, X.; Chen, J.; Jiang, X.; Ma, X.; Sun, J.; Tian, L.; Vidyarthi, S.K.; Xu, J.; Pan, Z.; et al. A Comprehensive Review on Innovative and Advanced Stabilization Approaches of Anthocyanin by Modifying Structure and Controlling Environmental Factors. *Food Chem.* 2022, 366, 130611. [CrossRef]
- Lucas, B.F.; Zambiazi, R.C.; Costa, J.A.V. Biocompounds and Physical Properties of Açaí Pulp Dried by Different Methods. *Lwt* 2018, 98, 335–340. [CrossRef]
- de Jesus, A.L.T.; Cristianini, M.; dos Santos, N.M.; Maróstica Júnior, M.R. Effects of High Hydrostatic Pressure on the Microbial Inactivation and Extraction of Bioactive Compounds from Açaí (*Euterpe oleracea* Martius) Pulp. *Food Res. Int.* 2020, 130, 108856. [CrossRef]
   Alasi la MMR a la Casa BUM. A size and Microbial Casa Bucket Compounds from Açaí (*Euterpe oleracea* Martius) Pulp. *Food Res. Int.* 2020, 130, 108856. [CrossRef]
- Almeida, M.M.B.; de Sousa, P.H.M.; Arriaga, A.M.C.; do Prado, G.M.; de Carvalho Magalhães, C.E.; Maia, G.A.; de Lemos, T.L.G. Bioactive Compounds and Antioxidant Activity of Fresh Exotic Fruits from Northeastern Brazil. *Food Res. Int.* 2011, 44, 2155–2159. [CrossRef]
- Cacciola, F.; Giuffrida, D.; Utczas, M.; Mangraviti, D.; Dugo, P.; Menchaca, D.; Murillo, E.; Mondello, L. Application of Comprehensive Two-Dimensional Liquid Chromatography for Carotenoid Analysis in Red Mamey (*Pouteria sapote*) Fruit. *Food Anal. Methods* 2016, *9*, 2335–2341. [CrossRef]
- 71. Agócs, A.; Murillo, E.; Turcsi, E.; Béni, S.; Darcsi, A.; Szappanos, Á.; Kurtán, T.; Deli, J. Isolation of Allene Carotenoids from Mamey. J. Food Compos. Anal. 2018, 65, 1–5. [CrossRef]
- 72. Pertuzatti, P.B.; Sganzerla, M.; Jacques, A.C.; Barcia, M.T.; Zambiazi, R.C. Carotenoids, Tocopherols and Ascorbic Acid Content in Yellow Passion Fruit (*Passiflora edulis*) Grown under Different Cultivation Systems. *LWT-Food Sci. Technol.* 2015, 64, 259–263. [CrossRef]
- Ranasinghe, R.A.S.N.; Maduwanthi, S.D.T.; Marapana, R.A.U.J. Nutritional and Health Benefits of Jackfruit (*Artocarpus heterophyl-lus* Lam.): A Review. Int. J. Food Sci. 2019, 2019, 1–12. [CrossRef] [PubMed]
- Murillo, E.; McLean, R.; Britton, G.; Agócs, A.; Nagy, V.; Deli, J. Sapotexanthin, an A-Provitamin Carotenoid from Red Mamey (Pouteria sapota). J. Nat. Prod. 2011, 74, 283–285. [CrossRef]
- 75. Tan, S.; Tang, J.; Shi, W.; Wang, Z.; Xiang, Y.; Deng, T.; Gao, X.; Li, W.; Shi, S. Effects of Three Drying Methods on Polyphenol Composition and Antioxidant Activities of *Litchi chinensis* Sonn. *Food Sci. Biotechnol.* **2020**, *29*, 351–358. [CrossRef] [PubMed]
- 76. Su, D.; Wang, Z.; Dong, L.; Huang, F.; Zhang, R.; Jia, X.; Wu, G.; Zhang, M. Impact of Thermal Processing and Storage Temperature on the Phenolic Profile and Antioxidant Activity of Different Varieties of Lychee Juice. *Lwt* **2019**, *116*, 108578. [CrossRef]
- Septembre-Malaterre, A.; Stanislas, G.; Douraguia, E.; Gonthier, M.P. Evaluation of Nutritional and Antioxidant Properties of the Tropical Fruits Banana, Litchi, Mango, Papaya, Passion Fruit and Pineapple Cultivated in Réunion French Island. *Food Chem.* 2016, 212, 225–233. [CrossRef]
- Sauri, E.; Tamayo, E.; Díaz, J.; García, K.; Vargas, L.; González, S.; Centurión, A. Calidad y Vida Útil de Dos Cultivares de Mamey (Pouteria sapota) Cosechados en Yucatán, México. V Congreso Iberoamericano de Tecnología Postcosecha y Agroexportaciones 2007, 2007, 463–470.
- Basu, P.; Maier, C. In Vitro Antioxidant Activities and Polyphenol Contents of Seven Commercially Available Fruits. *Pharmacogn. Res.* 2016, *8*, 258–264. [CrossRef]
- Ambriz-Perez, D.L.; Leyva-López, N.; Gutierrez-Grijalva, E.P.; Heredia, J.B. Phenolic Compounds: Natural Alternative in Inflammation Treatment. A Review. *Cogent Food Agric.* 2016, 2, 1131412. [CrossRef]
- de Albuquerque, M.A.C.; Levit, R.; Beres, C.; Bedani, R.; de Moreno de LeBlanc, A.; Saad, S.M.I.; LeBlanc, J.G. Tropical Fruit By-Products Water Extracts of Tropical Fruit by-Products as Sources of Soluble Fibres and Phenolic Compounds with Potential Antioxidant, Anti-Inflammatory, and Functional Properties. J. Funct. Foods 2019, 52, 724–733. [CrossRef]
- 82. Derouich, M.; Bouhlali, E.D.T.; Hmidani, A.; Bammou, M.; Bourkhis, B.; Sellam, K.; Alem, C. Assessment of Total Polyphenols, Flavonoids and Anti-Inflammatory Potential of Three Apiaceae Species Grown in the Southeast of Morocco. *Sci. Afr.* 2020, *9*, e00507. [CrossRef]
- 83. De Oliveira, P.R.B.; Da Costa, C.A.; De Bem, G.F.; Cordeiro, V.S.C.; Santos, I.B.; De Carvalho, L.C.R.M.; Da Conceição, E.P.S.; Lisboa, P.C.; Ognibene, D.T.; Sousa, P.J.C.; et al. *Euterpe oleracea* Mart.-Derived Polyphenols Protect Mice from Diet-Induced Obesity and Fatty Liver by Regulating Hepatic Lipogenesis and Cholesterol Excretion. *PLoS ONE* 2015, *10*, e0143721. [CrossRef] [PubMed]
- 84. Domínguez-Rodríguez, G.; García, M.C.; Plaza, M.; Marina, M.L. Revalorization of Passiflora Species Peels as a Sustainable Source of Antioxidant Phenolic Compounds. *Sci. Total Environ.* **2019**, *696*, 134030. [CrossRef]

- Silva, M.P.; Cunha, V.M.B.; Sousa, S.H.B.; Menezes, E.G.O.; Bezerra, P.D.N.; De Farias Neto, J.T.; Filho, G.N.R.; Araújo, M.E.; De Carvalho, R.N. Supercritical CO<sub>2</sub> Extraction of Lyophilized Açaí (*Euterpe oleracea* Mart.) Pulp Oil from Three Municipalities in the State of Pará, Brazil. *J. CO<sub>2</sub> Util.* 2019, *31*, 226–234. [CrossRef]
- 86. Fang, S.C.; Hsu, C.L.; Yen, G.C. Anti-Inflammatory Effects of Phenolic Compounds Isolated from the Fruits of *Artocarpus heterophyllus*. *J. Agric. Food Chem.* **2008**, *56*, 4463–4468. [CrossRef]
- Yao, X.; Wu, D.; Dong, N.; Ouyang, P.; Pu, J.; Hu, Q.; Wang, J.; Lu, W.; Huang, J. Moracin C, A Phenolic Compound Isolated from *Artocarpus heterophyllus*, Suppresses Lipopolysaccharide-Activated Inflammatory Responses in Murine Raw264.7 Macrophages. *Int. J. Mol. Sci.* 2016, 17, 1199. [CrossRef]
- Vuolo, M.M.; Lima, G.C.; Batista, Â.G.; Carazin, C.B.B.; Cintra, D.E.; Prado, M.A.; Júnior, M.R.M. Passion Fruit Peel Intake Decreases Inflammatory Response and Reverts Lipid Peroxidation and Adiposity in Diet-Induced Obese Rats. *Nutr. Res.* 2020, 76, 106–117. [CrossRef]
- Schauss, A.G.; Wu, X.; Prior, R.L.; Ou, B.; Huang, D.; Owens, J.; Agarwal, A.; Jensen, G.S.; Hart, A.N.; Shanbrom, E. Antioxidant Capacity and Other Bioactivities of the Freeze-Dried Amazonian Palm Berry, Euterpe Oleraceae Mart. (Acai). *J. Agric. Food Chem.* 2006, 54, 8604–8610. [CrossRef]
- Noratto, G.D.; Angel-Morales, G.; Talcott, S.T.; Mertens-Talcott, S.U. Polyphenolics from Açaí (*Euterpe oleracea* Mart.) and Red Muscadine Grape (*Vitis rotundifolia*) Protect Human Umbilical Vascular Endothelial Cells (HUVEC) from Glucose- and Lipopolysaccharide (LPS)-Induced Inflammation and Target MicroRNA-126. J. Agric. Food Chem. 2011, 59, 7999–8012. [CrossRef]
- Kang, J.; Xie, C.; Li, Z.; Nagarajan, S.; Schauss, A.G.; Wu, T.; Wu, X. Flavonoids from Acai (*Euterpe oleracea* Mart.) Pulp and Their Antioxidant and Anti-Inflammatory Activities. *Food Chem.* 2011, 128, 152–157. [CrossRef]
- 92. Nishizawa, M.; Hara, T.; Miura, T.; Fujita, S.; Yoshigai, E.; Ue, H.; Hayashi, Y.; Kwon, A.H.; Okumura, T.; Isaka, T. Supplementation with a Flavanol-Rich Lychee Fruit Extract Influences the Inflammatory Status of Young Athletes. *Phyther. Res.* 2011, 25, 1486–1493. [CrossRef]
- 93. Yamanishi, R.; Yoshigai, E.; Okuyama, T.; Mori, M.; Murase, H.; Machida, T.; Okumura, T.; Nishizawa, M. The Anti-Inflammatory Effects of Flavanol-Rich Lychee Fruit Extract in Rat Hepatocytes. *PLoS ONE* **2014**, *9*, e93818. [CrossRef] [PubMed]
- Man, S.; Ma, J.; Wang, C.; Li, Y.; Gao, W.; Lu, F. Chemical Composition and Hypoglycaemic Effect of Polyphenol Extracts from Litchi chinensis Seeds. J. Funct. Foods 2016, 22, 313–324. [CrossRef]
- Wei, B.L.; Weng, J.R.; Chiu, P.H.; Hung, C.F.; Wang, J.P.; Lin, C.N. Antiinflammatory Flavonoids from Artocarpus heterophyllus and Artocarpus communis. J. Agric. Food Chem. 2005, 53, 3867–3871. [CrossRef] [PubMed]
- 96. Xie, C.; Kang, J.; Li, Z.; Schauss, A.G.; Badger, T.M.; Nagarajan, S.; Wu, T.; Wu, X. The Açaí Flavonoid Velutin Is a Potent Anti-Inflammatory Agent: Blockade of LPS-Mediated TNF-α and IL-6 Production through Inhibiting NF-KB Activation and MAPK Pathway. J. Nutr. Biochem. 2012, 23, 1184–1191. [CrossRef] [PubMed]
- Lee, N.; Shin, M.S.; Kang, Y.; Park, K.; Maeda, T.; Nishioka, H.; Fujii, H.; Kang, I. Oligonol, a Lychee Fruit-Derived Low-Molecular Form of Polyphenol Mixture, Suppresses Inflammatory Cytokine Production from Human Monocytes. *Hum. Immunol.* 2016, 77, 512–515. [CrossRef]
- Zibadi, S.; Farid, R.; Moriguchi, S.; Lu, Y.; Foo, L.Y.; Tehrani, P.M.; Ulreich, J.B.; Watson, R.R. Oral Administration of Purple Passion Fruit Peel Extract Attenuates Blood Pressure in Female Spontaneously Hypertensive Rats and Humans. *Nutr. Res.* 2007, 27, 408–416. [CrossRef]