



Trained Immunity-Based Vaccine in B Cell Hematological Malignancies With Recurrent Infections: A New Therapeutic Approach

OPEN ACCESS Gustavo Cordero Torres^{1,2}, Cristina Pérez López³, Ascensión Peña Cortijo³, Laura Conejero Hall⁴, Marta Mateo Morales³, Antonia Rodríguez de la Peña¹,

Edited by:

Isabella Quinti, Sapienza University of Rome, Italy

Reviewed by:

Javier Carbone, Gregorio Marañón Hospital, Spain Carmen Alvarez-Dominguez, Universidad Internacional De La Rioja, Spain

> *Correspondence: Silvia Sánchez-Ramón ssramon@salud.madrid.org

Specialty section:

This article was submitted to Vaccines and Molecular Therapeutics, a section of the journal Frontiers in Immunology

> Received: 29 September 2020 Accepted: 15 December 2020 Published: 12 February 2021

Citation:

Ochoa-Grullón J, Benavente Cuesta C, Fernández González A. Cordero Torres G, Pérez López C, Peña Cortijo A, Conejero Hall L, Mateo Morales M, Rodríguez de la Peña A, Diez-Rivero CM, Rodríguez de Frias E, Guevara-Hoyer K, Fernández-Arguero M and Sánchez-Ramón S (2021) Trained Immunity-Based Vaccine in B Cell Hematological Malignancies With Recurrent Infections: A New Therapeutic Approach. Front, Immunol, 11:611566. doi: 10.3389/fimmu 2020 611566 ¹ Department of Clinical Immunology, IML and IdISSC, Hospital Clinico San Carlos, Madrid, Spain, ² Department of Immunology, Ophthalmology and ENT, School of Medicine, Complutense University, Madrid, Spain, ³ Department of Hematology, IML, Hospital Clinico San Carlos, Madrid, Spain, ⁴ R+D Department, Inmunotek S.L., Alcalá de Henares, Madrid, Spain

Juliana Ochoa-Grullón^{1,2}, Celina Benavente Cuesta³, Ataúlfo González Fernández³,

Carmen M. Diez-Rivero⁴, Edgard Rodríguez de Frías^{1,2}, Kissy Guevara-Hoyer^{1,2},

Miguel Fernández-Arguero^{1,2} and Silvia Sánchez-Ramón^{1,2*}

Infectious complications are a major cause of morbidity and mortality in B-cell hematological malignancies (HM). Prophylaxis for recurrent infections in HM patients with antibody deficiency consists of first-line antibiotics and when unsuccessful, gammaglobulin replacement therapy (IgRT). Recent knowledge of trained immunitybased vaccines (TIbV), such as the sublingual polybacterial formulation MV130, has shown a promising strategy in the management of patients with recurrent infections. We sought to determine the clinical benefit of MV130 in a cohort of HM patients with recurrent respiratory tract infections (RRTIs) who underwent immunization with MV130 for 3 months. Clinical information included the frequency of infections, antibiotic use, number of visits to the GP and hospitalizations previous and after MV130 immunotherapy. Improvement on infection rate was classified as: clear (>60% reduction of infection), partial (26%-60%) and low (<25%) improvement. Fifteen HM patients (aged 42 to 80 years; nine females) were included in the study. All patients reduced their infection rate. Analysis of paired data revealed that the median (range, min - max) of respiratory infectious rate significantly decreased from 4.0 (8.0–3.0) to 2.0 (4.0–0.0) (p<0.001) at 12 months of MV130. A clear clinical improvement was observed in 53% (n = 8) of patients, partial improvement in 40% (n = 6) and low improvement in 7% (n = 1). These data correlated with a decrease on antibiotic consumption from 3.0 (8.0–1.0) to 1.0 (2.0–0.0) (p = 0.002) during 12 months after initiation of treatment with MV130. The number of infectiousrelated GP or emergency room visits declined from 4.0 (8.0-2.0) to 2.0 (3.0-0.0) (p < 0.001), in parallel with a reduction in hospital admissions due to infections (p =0.032). Regarding safety, no adverse events were observed. On the other hand, immunological assessment of serum IgA and IgG levels demonstrated an increase in specific antibodies to MV130-contained bacteria following MV130 immunotherapy. In

1

conclusion, MV130 may add clinical benefit reducing the rate of infections and enhancing humoral immune responses in these vulnerable patients.

Keywords: hematological malignancies, IgA, recurrent respiratory tract infections, trained immunity-based vaccines, MV130, prophylaxis

INTRODUCTION

B cell hematological malignancies (HM) are a diverse group of hematological diseases where both the disease and the use of B cell therapies contribute to secondary immunodeficiency (SID) (1). HM patients are particularly prone to recurrent and severe infections (2, 3), which may result in prolonged hospital admissions, increases in healthcare costs and second-line drugs, treatment failures and subsequent, patient's fragility and reduced quality of life (4, 5). Antibiotic prophylaxis is the mainstay of management in patients with recurrent infections (6, 7). However, the advent of multidrug resistance among pathogenic bacteria poses a serious global threat of growing concern (8-10). Moreover, the use of antibiotics in recurrent infections might have: i) deleterious effects on the microbiota, such as an enhancement of pathogen invasion; ii) potential adverse effects, including nephrotoxicity and hepatotoxicity; and, iii) limitations for treating diverse microorganisms. In addition, in the particular case of respiratory tract infections, influenza and other viral pathogens are the most common causes of acute respiratory infections, predisposing patients to secondary bacterial infections often leading to more severe clinical outcomes. Therefore, the development of alternative strategies or adjuvant approaches are a priority for preventive purposes (11).

Within the immunosuppressive environment of many HM, it has been suggested that innate immune cells may be a valuable target for infection prevention by inducing the so-called "trained immunity" (12). Trained immunity is described as a long-term (up to 1-year) boosting of innate immune responses by certain pathogens or pathogen-associated molecular patterns, including specific vaccines, which leads to heterologous protection against infection through epigenetic, transcriptional and functional reprograming of innate immune cells (13). Therefore, trained immunity-based vaccines (TIbV) provide the potential for identifying novel therapeutic targets that protect from infections and reverse immunotolerant states (14). TIbV enhance and induce long lasting epigenetic changes in innate immune cells, enabling quicker clearance of microbial infections (15). Thus, we foresee that sublingual mucosal TIbV could represent a good adjuvant or alternative to antibiotics as a prophylactic intervention.

Different types of mucosal bacterial vaccines, some of them included in the TIbV category, have gained attention for the treatment of recurrent respiratory tract infections (RRTIs) over the last decades (16-20). In this regard, MV130 is a sublingual bacterial preparation formulated with heat-inactivated wholecell bacteria that has shown to provide clinical benefit in patients with RRTIs of different etiology, including bacteria and viruses (19, 21). In addition, it was successfully used in a clinical trial in children with recurrent wheezing, a condition triggered in most cases by viral infections (22). Its immunomodulatory mechanism of action has been further studied in vitro and in vivo (23, 24). MV130 is a mucosal TIbV used to prevent infections in patients with recurrent infections without known immunodeficiency, but also may have that role in immunocompromised patients (25, 26). Mucosal TIbVs act directly on specific tissues where pathogens initiate or spread infections, decreasing the number of reinfections and also inducing tolerance (23, 27). In addition, by innate immune training, infection incidence might be reduced in the high-risk setting of cancer therapy.

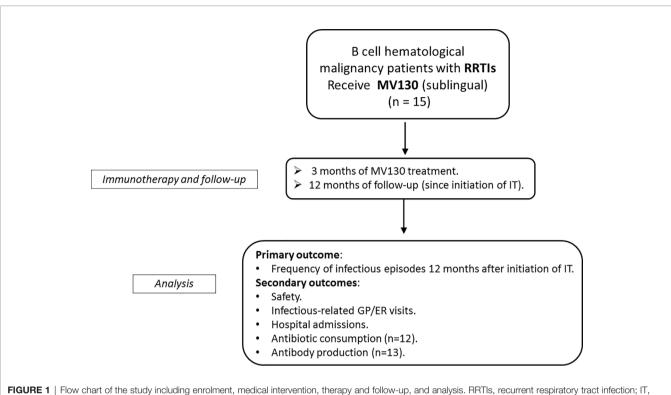
The aim of this study was to evaluate for the first time the clinical benefit of mucosal immunotherapy with MV130 in HM patients with recurrent infections in routine clinical practice. The results indicate that MV130 is a safe and promising strategy for treating recurrent respiratory infections in this highly vulnerable population, leading to reduction in the rate of RRTIs, antibiotic consumption and other healthcare resources, together with an increase in specific IgA and IgG antibodies to MV130-containing bacteria indicating its immunogenicity in these patients.

METHODS

Patients and Study Design

We carried out a single-center retrospective observational pilot study. Between 2015 and 2017, a cohort of 15 patients diagnosed with HM based on the WHO Classification of Tumours of Hematopoietic and Lymphoid Tissues (28) and RRTI were consecutively referred from the Hematology Department to the Clinical Immunology Department for evaluation of suspected immunodeficiency. Patients were classified according to the following criteria and based on infectious data of the previous 12 months before TIbV initiation: i) recurrent upper respiratory tract infection (URTI): defined as \geq 3 episodes of rhinitis, sinusitis, otitis, pharyngitis or tonsilitis; ii) recurrent lower respiratory tract infection (LRTI) defined as ≥1 episode of acute bronchitis, pneumonia or community-acquired pneumonia, acute exacerbation of chronic obstructive pulmonary disease (COPD) or bronchiectasis. All patients were put on sublingual bacterial immunotherapy (MV130) (n = 15) (Figure 1) and were monitored closely for their safety and clinical evaluation at each study visit (0, 3-, 6- and 12-months), as per routine clinical practice. Clinical information includes the frequency of infections, antibiotic use, number of visits to the GP and

Abbreviations: CLL, chronic lymphocytic leukemia; COPD, chronic obstructive pulmonary disease; HM, hematological malignancy; IgRT, inmmunoglobulin replacement therapy; MALT, mucosa-associated lymphoid tissue lymphoma; MGUS, monoclonal gammopathy of undetermined significance; NHL, non-Hodgkin lymphoma; RRTIs, recurrent respiratory tract infections; TIbV, trained immunity-based vaccines; URTI, urinary tract infections.



immunotherapy; GP, general practitioner; ER, emergency room.

infections-related hospitalizations previous and after MV130 immunotherapy. Approval for the study was obtained from the Hospital Clínico San Carlos, Madrid (Spain) institutional research Ethics Committee (19/219-E). The study was performed in accordance with Spanish national guidelines. Data were collected conforming medical records from out-patient clinics.

Bacterial Immunotherapy

MV130 (Bactek[®], Inmunotek, Spain) is a suspension of heatinactivated whole cell bacteria (90% Gram +ve [V101 *Staphylococcus epidermidis*, V102 *S. aureus*, V104 *Streptococcus pneumoniae*] and 10% Gram -ve [V103 *Haemophilus influenzae*, V105 *Moraxella catarrhalis*, V113 *Klebsiella pneumoniae*]) at 300 Formazin Turbidity Units (FTU)/ml (~ 10⁹ bacteria/ml). The treatment was administered perlingually by spraying under the tongue two puffs of 100 μ l each, daily for 3 months. To check the correct administration of the medication, the first dose was administered in the hospital; the following doses were administered at home. It should be avoided concomitant intake of food or beverage, but it can be applied any time of the day. The bacterial suspension is maintained under the tongue for at least 1–2 min.

Outcomes

The frequency of infectious episodes 12-months prior and 12-months after MV130 treatment was considered the primary outcome of the study. Patients were classified based on their improvement on infection rate in three groups: clear (>60% reduction of infections), partial (26%-60%) and low ($\leq 25\%$) improvement.

Secondary outcomes included: safety assessment, infectiousrelated unscheduled general practitioner (GP) or Emergency room visits, hospital admission due to infections, number of cycles of antibiotic prescription and specific IgA and IgG sera titers before and after immunotherapy with MV130 (**Figure 1**).

Serum IgA and IgG Measurement

Levels of specific IgA and IgG against MV130 and against each bacteria contained in the mixture (i.e., S. pneumoniae, S. epidermidis, S. aureus, M. catarrhalis, K. pneumoniae, and H. influenzae) were determined in serum samples from blood collected before starting immunotherapy with MV130 and between 4 to 41 months after initiating the treatment. Quantification was performed by ELISA following standard procedures as previously described (26). Once collected, sera samples were stored frozen at -80°C until further processing. Briefly, 96-well non-tissue culture-treated plates were pretreated with poly-L-lysine (Sigma-Aldrich) for 1 h under UV light and coated with each of the heat-inactivated whole cell bacteria or the polybacterial mixture (300 FTU/ml ~ 10⁹ bacteria/ml) overnight at 4°C, and, subsequently, incubated with human serum dilutions for 2 h at room temperature. Specific immunoglobulins were detected with biotin rat anti-human IgA and IgG (both from Sigma-Aldrich). Signal was developed by incubation with streptavidinhorseradish peroxidase (HRP) (Sigma-Aldrich). Peroxidase activity was revealed by the addition of o-phenylenediamine dihydrochloride (Sigma-Aldrich) and the reaction was stopped with HCl 1N. Plates were read on an ELISA reader at 490 nm (Triturus Elisa, Grifols).

Statistics

Normal distribution was assessed by means of Shapiro-Wilk. Descriptive data are presented as mean \pm standard deviation (SD) or median values (range, max - min), according to the normal or non-normal distribution of data, respectively. Data were analyzed by paired Wilcoxon signed-rank test using the Excel spreadsheet (Microsoft, Inc., Redmond,WA, USA) and GraphPad Prism software (GraphPad Software, La Jolla, CA, USA version 8). Differences were considered statistically significant at p<0.05.

RESULTS

Baseline Characteristics of Patient Population

Fifteen HM patients (aged 42 to 80 years; nine females) that suffered from RRTIs were included in the study. According to the patient's diagnosis, they were classified as: monoclonal gammopathy of undetermined significance (MGUS) (n = 7, 47%), non-Hodgkin lymphoma (NHL) (n = 6, 40%), chronic lymphocytic leukemia (CLL) (n = 1, 6.5%) and mucosa associated lymphoid tissue lymphoma (MALT) (n = 1, 6.5%). According to the Ann Arbor, Rai and Binet staging of CLL and NHL groups, disease was stage IV (n = 2; 25%), III (n = 3; 37%), II (n = 2; 25%) and one patient with extranodal involvement (13%). In the paraprotein group, four patients were diagnosed of MGUS IgG kappa (n = 2; 29%) and lambda (n = 2; 29%), IgM lambda (n = 2; 29%), and IgA lambda (n = 1; 13%). None of the patients presented abnormal kappa-lambda serum free light chain (FCL) ratio. Regarding comorbidities, six out of eight patients (40%) presented basal bronchiectasis and one patient recurrent herpes infection (Table 1).

Excluding the MGUS paraprotein group (n = 7), eight patients showed humoral immune defect: panhypogammaglobulinemia (n = 4; 50%) and dysgammaglobulinemia (n = 4; 50%) (**Supplementary Table 1**). In practice, the determination of vaccine responses is a key criterion to assess immunodeficiency. In this sense, it is important to distinguish between protein and polysaccharide responses, which rely upon different immune pathways. Eighty percent of the patients (n = 13) presented polysaccharide antibody (Ab) deficiency and all of them protein Ab deficiency. Six out of fifteen patients (40%) presented CD4⁺ T-cell lymphocytopenia (between 300 and 500/mm³) (**Supplementary Table 1**).

Patients underwent immunization with MV130 daily for 3 months and were followed for a total of 12 months (**Figure 1**). None of the patients were receiving chemotherapy during the immunological evaluation period, last chemotherapy cycle in 2011. Excluding the MGUS paraprotein subgroup (n = 7), three patients (38%) had received one cycle chemotherapy (4–6 weeks), four patients (50%) at least two cycles and one (12%) patient received one cycle chemotherapy and autologous stem cell transplant. During the follow-up period, the HM remained stable in all patients. According to previous hematological history, one patient of the CLL group was splenectomized secondary to refractory autoimmune haemolytic anemia (AHAI). Seven

TABLE 1 | Baseline demographic and disease characteristics of patients with B cell hematological malignancies receiving MV130 (N=15).

	n or mean \pm SD
Demographic characteristics	
Age (years)	66.87 ± 11.42
Age range (years)	42-80
Sex (females)	9
B cells hematological malignancies classification	
Monoclonal gammopathy of undetermined significance (IgG Kappa	. 7
and Lambda; IgM Lambda and IgA Lambda)	
non-Hodgkin lymphoma (IV, III, and II)	6
chronic lymphocytic leukemia (4Rai, C Binet)	1
Mucosa associated lymphoid tissue lymphoma (I–E)	1
Comorbidities	
Bronchiectasis	6
Herpes	1

patients out of 15 (47%) required IgRT due to severe immunosuppression 15 \pm 4 months post-MV130; six of them on intravenous immunoglobulin (200 mg/kg) and the other on subcutaneous immunoglobulin (300 ml/monthly). Four out of these seven patients (57%) had received more than one cycle of conventional chemotherapy after HM diagnosis and years before MV130, except for one patient who had a diagnosis of MGUS and pulmonary lymphangiomatosis who also required IgRT due to recurrent infections. The remaining untreated patients (non-IgRT) belonged to the MGUS group (n = 6) and NHL group (n = 2). An interesting fact is that one of the NHL patients had indication of IgRT - because of Ig levels below 300 mg/dl and antibody production defect -, and refused to start IgRT, but remained asymptomatic from the infectious perspective after receiving MV130.

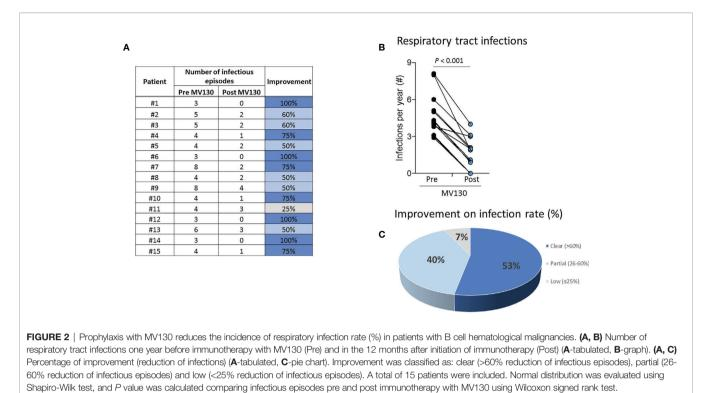
MV130 Decreased the Frequency of Infections in Patients With Hematological Malignancy and Secondary Immunodeficiency

Clinical improvement assessed by a decline on the rate of infections was confirmed in all patients undergoing treatment with MV130. The median (range, min-max) of respiratory infections in our cohort of 15 patients dropped from 4.0 (8.0–3.0) before MV130 to 2.0 (4.0–0.0) during the 12 months following the initiation with MV130 treatment (p< 0.001) (**Figures 2A, B**).

Follow-up data evidenced a clear improvement in 53% (n = 8) patients, a partial improvement in 40% (n = 6) patients and a low improvement in 7% (n = 1) patients (**Figures 2A, C**). Of note, five out of six (83.3%) patients with basal bronchiectasis experienced a decrease on the number of infectious episodes between 50 and 100%.

One patient with MGUS diagnosis presented low improvement post-MV130 and is highly suspicious of being a primary immunodeficiency (PID) (lung linfangiomiomatosis, bronchiectasis, CD4⁺ T-cell lymphocytopenia), currently awaiting confirmation by genetic results and under IgRT treatment.

Regarding safety, none of the patients reported any adverse reaction related to MV130 treatment, either local at the oral mucosa or systemically, during the 12-month monitoring period.



MV130 Reduces Antibiotic and Healthcare Resource Consumption

Among the secondary outcomes that were evaluated, antibiotic prescriptions, unscheduled GP and Emergency room visits and hospital admissions were included. The significant reduction in respiratory tract infections observed correlated with a decrease in antibiotic consumption. The number of antibiotic cycles (mean [range, min -max]) was reduced from 3.0 (8.0–1.0) 12 months previous to bacterial immunotherapy to 1.0 (2.0–0.0) (p = 0.002) during 12 months after initiating the treatment (**Figure 3A**). The number of infectious-related GP and Emergency room visits also declined from 4.0 (8.0–2.0) to 2.0 (3.0–0.0) (p<0.001) (**Figure 3B**). Not surprisingly, a significant decrease in hospital admissions was also demonstrated following MV130 treatment (p = 0.032) (**Figure 3C**).

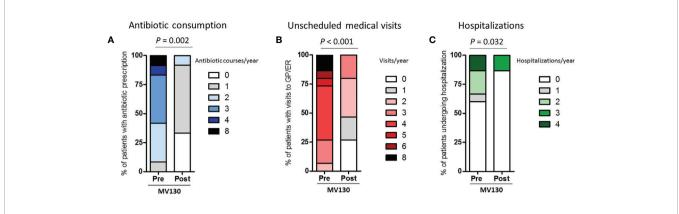
Immunotherapy With MV130 Increases MV130-Specific IgA and IgG Circulating Antibodies

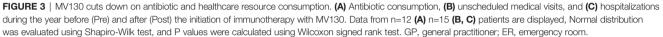
Within the main causes of secondary antibody deficiency (SAD), B cell lymphoproliferative diseases including MGUS, NHL and CLL are very common. In addition, the increased use of B cell targeted therapies where it is used as maintenance and/or combination therapy, results in more patients with SAD (1). Considering that patients with B cell HM have an impaired specific antibody production that is often associated with increased frequency of severe or recurrent infections, we sought to address whether MV130 sublingual immunoprophylaxis could have any impact on the humoral immune response. Median baseline IgG serum level at first documentation was 5.1 g/L and 0.2 g/L for IgA (excluding

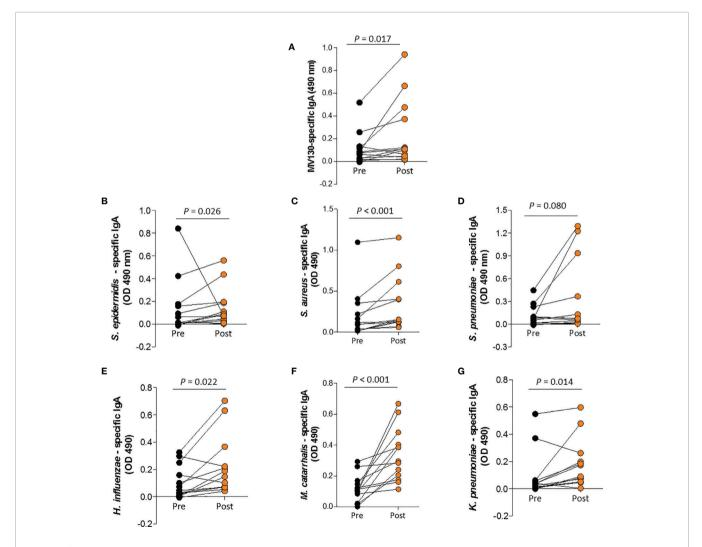
patients with serum paraprotein). For the MGUS group median baseline IgG was 13.0 g/L and 1.6 g/L for IgA (**Supplementary Table 1**). To this end, blood samples were collected before and after bacterial immunization and sera samples assayed for MV130specific IgA and IgG titers. We further quantified bacteria-specific IgA and IgG levels for each of the bacterial strains contained in MV130. Higher IgA antibody levels against the whole bacterial preparation and against certain bacterial strains (MV130- (p =0.017), *S. epidermidis-* (p = 0.026), *S. aureus-* (p<0.001), *H. influenzae-* (p = 0.022), *M. catarrhalis-* (p<0.001), and *K. pneumoniae-* (p = 0.014)) were detected after MV130 treatment (**Figures 4A–G**). A significant increase was also noted for IgG antibodies against MV130- (p = 0.039), *S. pneumoniae-* (p = 0.013), *S. aureus-* (p = 0.021) (**Supplementary Figures 1A–G**).

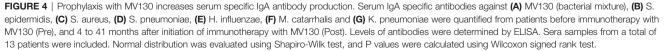
DISCUSSION

According to health organizations advice for seeking new treatment alternatives against bacterial diseases, and to mitigate many factors to be considered when choosing empirical antibiotic, effective treatment for recurrent infections without side effects and bacterial resistance is necessary (29). Hence, TIbVs have been described useful in preventing recurrent respiratory infections, in both adults and pediatric populations and in the setting of primary immunodeficiency (26, 30, 31). Here, we report the beneficial effects of MV130, a mucosal polybacterial preparation, in a small cohort of HM patients as adjuvant or monotherapy for the prevention of recurrent respiratory infections. Our data show a significant reduction in









the frequency rate of RRTIs in the following 12 months of initiating the vaccine. Moreover, three patients that concomitantly suffered from recurrent urinary tract infections did not show any sign of urinary infection during the 12-month follow-up period, highlighting the broad-spectrum of protection conferred by MV130 (15). The clinical benefit of this approach might be probably the highest early at HM diagnosis, when the tumor burden is low and before tumor progression has resulted in profound immune exhaustion (12). Mucosal TIbVs induce an immune response that more closely resembles natural immunity than the response elicited by injectable vaccines. Thus, mucosal routes of immunization are better alternatives than parenteral immunization to enhance immunity in tissues such as lung mucosa (32). Our results show clinical improvement of respiratory tract infections after MV130 immunization on five out of six patients with basal bronchiectasis. This fact might be supported by previous studies that demonstrate that Th17 T-cell response enhanced endobronchial clearance in COPD patients following oral immunization (33). In this line, among the mechanisms of actions previously described for MV130, it has been demonstrated that it enhances both specific and non-specific T cell responses in vitro and in vivo, including Th1 and Th17 immune responses (23).

Previous clinical observations have also suggested an antiviral effect for MV130 related to the existence of helper CD4⁺ T-cells activity associated with effective immune responses in long-term therapeutic immunizations (19). Prevalence of viral infections in HM patients is high and can deteriorate the patient's condition and disrupt the treatment process. For that reason, the prevention and treatment of respiratory viral infections in cancer patients are of great importance. In this line, the efficacy of MV130 was highlighted in a clinical trial in children with recurrent wheezing, a condition triggered in most cases by viral infections (respiratory syncytial virus and rhinovirus primarily, but also by others such as flu virus or coronavirus). In that trial, a significant decrease in the number and duration of wheezing attacks, together with a reduction in symptoms and medication score was assessed in MV130 group over placebo (22). It has been postulated that a trained immunity-mediated mechanism might be underlying the protection conferred by MV130 in this clinical trial. In our cohort, a patient who presented with recurrent herpes simplex infections (7 episodes prior to MV130), did not show any recurrence of herpes during the 12-months follow-up period following sublingual vaccination, which suggests that the bacterial preparation may have induced an immune stimulating effect that enhanced the ongoing cellular immune response to viral antigens (19). Indeed, in a former report where 17 adult patients with RRTIs and suspected primary immunodeficiency were treated with MV130 for 6 months, one of those subjects presented 12 episodes of labial and nasal herpes virus prior to MV130 mucosal immunotherapy, this number decreased to three episodes during the year following the beginning of the immunotherapy (19).

Using an experimental approach, it has been shown that mucosal exposure to bacterial extracts provides protection against respiratory viral infection (influenza), enhancing mucosal and systemic antibody production (34). HM patients often present very low antibody production associated with an increased frequency of severe or recurrent infection. Despite the inherent antibody defect observed in our cohort of HM patients, a significant MV130- specific IgA and IgG serum titers, together with and increased in pathogen-specific IgA and IgG levels of bacterial strains contained in the bacterial preparation, were detected following MV130 mucosal immunotherapy. These results highlight the ability of sublingual MV130 administration to induce an immunogenic response against MV130-containing bacteria in these low-responder patients. Of note, these bacterial strains are among the most common pathogens of the respiratory tract. Therefore, supporting a specific as well as a non-specific protective role of MV130. These results are one of the main strengths of this study, we believe it may be somehow underlying the mechanism of protection conferred by MV130 reducing the recurrence of infection in these patients. Furthermore, these data support a recently published report where patients with common variable immunodeficiency that received MV130 immunotherapy declined their rate of respiratory infections in parallel with an increase in MV130-specific IgA serum antibodies (26). The potential of MV130 to offer certain protection to infection by the recent SARS-CoV-2 virus in this population would also be interesting to explore.

Despite we are gaining insight into the mechanism of action of mucosal bacterial immunotherapy, it is not yet fully understood. Recently, trained immunity-based vaccines have been described as anti-infectious vaccines composed of whole microorganisms or derived products that induce trained immunity and confer heterologous protection (15). Several effects of TIbVs have been described, including different molecular mechanisms such as a metabolic switch from oxidative phosphorylation to aerobic glycolysis, epigenetic reprogramming of innate immune cells and enhancement of T-cell adaptive responses (35). Long-lasting epigenetic changes in innate immune cells may be effective not only against the specific pathogens targeted by the vaccine but also to improve immune responses to possible bystander pathogens, acquiring a higher resistance to a second infection (cross-protection) for a relatively prolonged time period (11). In addition, clinical studies have pointed out trained immunity as a novel approach to enhance responses against infection and vaccination in the elderly and other vulnerable populations when innate immune cells display functional defects, such as decrease in the phagocytosis and cytokine production, and adaptive immune cells exhibit defective antibody production and/or a decline in naïve cell population (36). Certain bacterial preparations that have previously demonstrated clinical benefit reducing recurrent infections such as MV130, have been postulated as TIbVs for their ability to promote host resistance against a wide spectrum of pathogens (19, 21, 25, 26). In this regard, we have not evaluated the ability of MV130 to induce trained immunity in the cohort of patients studied, but we have rather assessed an increase in antibody production. Whether trained immunity, antibody responses or both mechanisms are underlying the protection conferred by MV130 in this setting needs further

evaluation. The MV130 vaccine has been used for more than 10 years in Spain financed by the National Security Health System, and there is a large amount of available data on its safety and in different populations (19, 21, 22, 26). Although our study is limited by the small cohort of our HM patients, the retrospective design and the absence of a control group, our results are very encouraging as preliminary data. However, future properly designed clinical trials including sample size calculation and exclusion of confusion factors, such as IgRT usage, are needed to validate the utility of MV130 in SID diagnosis.

Despite the fact that the economic impact of MV130 immunoprophylaxis has not been addressed in the present study, we speculate that the significant drop in antibiotic consumption, infectious-related GP/ER visits and hospital admission might reflect a concomitant reduction in medical (healthcare resource expenses) and non-medical direct and indirect costs. This has been proven in previous studies carried out with MV130 where direct costs such as surgery, cycles of antibiotics, hospitalization and indirect costs such as work/ school absenteeism, among others, have been assessed (21, 26). Therefore, providing an additional advantage for this interventional approach.

CONCLUSIONS AND FUTURE PERSPECTIVES

This study is a compilation of our clinical practice experience and to our knowledge, this is the first study to report clinical data with TIbV in a group of HM patients.

Furthermore, since the purpose of these vaccines is to confer broad-spectrum protection, the primary efficacy endpoints must be designed in relation to clinical response. However, in the absence of standardized protocols, individual decision should be made with a balance of risks and benefits. TIbV may add clinical benefit to current treatments and it is important to note that it is a nonexclusive prophylactic strategy in HM with recurrent infections.

To date, no clear guidelines or data exist that compares the use of TIbV *versus* antibiotic prophylaxis in the prevention of recurrent infections in HM patients. To validate these data, further properly designed clinical trials are warranted to determine the clinical impact of TbIV in HM patients, also helping to clarify several open questions: 1) How long does antibiotic prophylaxis should be maintained in HM patients? 2) Are there any differences in the clinical outcome after prophylactic treatment discontinuation *versus* patients who have received TIbV? 3) Would it be advisable to give more than one cycle of TIbV in patients where infectious episodes

REFERENCES

 Jolles S, Chapel H, Litzman J. When to initiate immunoglobulin replacement therapy (IGRT) in antibody deficiency: a practical approach: When to initiate IgG therapy in antibody deficiency. *Clin Exp Immunol* (2017) 188:333–41. doi: 10.1111/cei.12915 recur or before clinical appears? 4) May polyvalent sublingual vaccine have greater benefit in patients with IgA deficiency? And finally, 5) would personalized TIbV be an alternative in patients with viral infections, bronchiectasis, or *Pseudomonas* infection?

DATA AVAILABILITY STATEMENT

The raw data supporting the conclusions of this article will be made available by the authors, without undue reservation.

ETHICS STATEMENT

The studies involving human participants were reviewed and approved by Hospital Clínico San Carlos, Madrid (Spain) institutional research ethics committee. Written informed consent for participation was not required for this study in accordance with the national legislation and institutional requirements, since data were collected conforming medical records as per routine clinical practice.

AUTHOR CONTRIBUTIONS

JO-G and SS-R contributed to conception and design of the study. AR and CD-R have contributed to specific immunological studies. GC, ER, and KG-H contributed to the database. JO-G wrote the first draft of the manuscript. LC contributed to the writing of the manuscript and statistical analysis of data and figures. SS-R wrote sections of the manuscript and reviewed the manuscript. CD-R contributed to the measurement of specific antibodies and writing of the manuscript. All authors contributed to the article and approved the submitted version.

ACKNOWLEDGMENTS

The authors would like to acknowledge to the nursing staff and in particular to Marta Ortíz Pica of the Hospital Day Care of the Hospital Clínico San Carlos, for the excellent care of their patients. The authors are sincerely grateful to all patients who participated in this study.

SUPPLEMENTARY MATERIAL

The Supplementary Material for this article can be found online at: https://www.frontiersin.org/articles/10.3389/fimmu.2020. 611566/full#supplementary-material

- Wingard JR, Hsu J, Hiemenz JW. Hematopoietic Stem Cell Transplantation: An Overview of Infection Risks and Epidemiology. *Hematol/Oncol Clinics North America* (2011) 25:101–16. doi: 10.1016/j.hoc.2010.11.008
- Cho S-Y, Lee H-J, Lee D-G. Infectious complications after hematopoietic stem cell transplantation: current status and future perspectives in Korea. *Korean J Internal Med* (2018) 33:256–76. doi: 10.3904/kjim.2018.036

- Prestinaci F, Pezzotti P, Pantosti A. Antimicrobial resistance: a global multifaceted phenomenon. *Pathog Global Health* (2015) 109:309–18. doi: 10.1179/2047773215Y.000000030
- Chokshi A, Sifri Z, Cennimo D, Horng H. Global contributors to antibiotic resistance. J Global Infect Dis (2019) 11:36. doi: 10.4103/jgid.jgid_110_18
- Dinh A, Davido B, Duran C, Bouchand F, Bernard L. Antibiotic prophylaxis approaches for urinary tract infections. *Lancet Infect Dis* (2018) 18:1065. doi: 10.1016/S1473-3099(18)30501-2
- Taplitz RA, Kennedy EB, Bow EJ, Crews J, Gleason C, Hawley DK, et al. Antimicrobial Prophylaxis for Adult Patients With Cancer-Related Immunosuppression: ASCO and IDSA Clinical Practice Guideline Update. J Clin Oncol (2018) 36:3043–54. doi: 10.1200/JCO.18.00374
- Munita JM, Arias CA. Mechanisms of Antibiotic Resistance. *Microbiol Spectr* (2016) 4:1–24. doi: 10.1128/microbiolspec.VMBF-0016-2015
- Aslam B, Wang W, Arshad MI, Khurshid M, Muzammil S, Rasool MH, et al. Antibiotic resistance: a rundown of a global crisis. *Infect Drug Resist* (2018) 11:1645–58. doi: 10.2147/IDR.S173867
- 10. O'Neill J. Antimicrobial resistance: tackling a crisis for the health and wealth of nations. *Rev Antimicrob Resist* (2016) 2–80.
- Sanchez-Ramon S, Diego R, Dieli-Crimi R, Subiza J-L. Extending the Clinical Horizons of Mucosal Bacterial Vaccines: Current Evidence and Future Prospects. Curr Drug Targets (2014) 15:1132–43. doi: 10.2174/ 1389450115666141020160705
- Stevens WBC, Netea MG, Kater AP, van der Velden WJFM. 'Trained immunity: consequences for lymphoid malignancies. *Haematologica* (2016) 101:1460–8. doi: 10.3324/haematol.2016.149252
- Netea MG, Domínguez-Andrés J, Barreiro LB, Chavakis T, Divangahi M, Fuchs E, et al. Defining trained immunity and its role in health and disease. *Nat Rev Immunol* (2020) 20:375–88. doi: 10.1038/s41577-020-0285-6
- Mourits VP, Wijkmans JC, Joosten LA, Netea MG. Trained immunity as a novel therapeutic strategy. *Curr Opin Pharmacol* (2018) 41:52–8. doi: 10.1016/ j.coph.2018.04.007
- Sánchez-Ramón S, Conejero L, Netea MG, Sancho D, Palomares Ó, Subiza JL. Trained Immunity-Based Vaccines: A New Paradigm for the Development of Broad-Spectrum Anti-infectious Formulations. *Front Immunol* (2018) 9:1–11. doi: 10.3389/fimmu.2018.02936
- Rozy A, Chorostowska-Wynimko J. Bacterial immunostimulants-mechanism of action and clinical application in respiratory diseases. *Pneumonol Alergol Pol* (2008) 76:353–9.
- De Benedetto F, Sevieri G. Prevention of respiratory tract infections with bacterial lysate OM-85 bronchomunal in children and adults: a state of the art. *Multidiscip Respir Med* (2013) 8:1–9. doi: 10.1186/2049-6958-8-33
- Collet JP, Shapiro S, Ernst P, Renzi P, Ducruet T, Robinson A, et al. Effects of an Immunostimulating Agent on Acute Exacerbations and Hospitalizations in Patients with Chronic Obstructive Pulmonary Disease. Am J Respir Crit Care Med (1997) 156:1719–24. doi: 10.1164/ajrccm.156.6.9612096
- Alecsandru D, Valor L, Sánchez-Ramón S, Gil J, Carbone J, Navarro J, et al. Sublingual therapeutic immunization with a polyvalent bacterial preparation in patients with recurrent respiratory infections: immunomodulatory effect on antigen-specific memory CD4+ T cells and impact on clinical outcome: Sublingual immunization in patients with recurrent respiratory infections. *Clin Exp Immunol* (2011) 164:100-7. doi: 10.1111/j.1365-2249.2011.04320.x
- Steurer-Stey C, Bachmann LM, Steurer J, Tramèr MR. Oral Purified Bacterial Extracts in Chronic Bronchitis and COPD. *Chest* (2004) 126:1645–55. doi: 10.1378/chest.126.5.1645
- García González L-A, Arrutia Díez F. Mucosal bacterial immunotherapy with MV130 highly reduces the need of tonsillectomy in adults with recurrent tonsillitis. *Hum Vaccines Immunother* (2019) 15:2150–3. doi: 10.1080/ 21645515.2019.1581537
- Conejero Hall L, Nieto García A, Brandi P, Nieto Cid M, Mazón Á, Cueto FJ, et al. Bacterial immunotherapy in children with wheezing attacks: clinical impact and mechanism of action. *Eur Respir J* (2019) 54(Suppl.63):PA4998. doi: 10.1183/13993003.congress-2019.PA4998
- 23. Cirauqui C, Benito-Villalvilla C, Sánchez-Ramón S, Sirvent S, Diez-Rivero CM, Conejero L, et al. Human dendritic cells activated with MV130 induce

Th1, Th17 and IL-10 responses via RIPK2 and MyD88 signalling pathways. *Eur J Immunol* (2018) 48:180–93. doi: 10.1002/eji.201747024

- Molero-Abraham M, Sanchez-Trincado JL, Gomez-Perosanz M, Torres-Gomez A, Subiza JL, Lafuente EM, et al. Human Oral Epithelial Cells Impair Bacteria-Mediated Maturation of Dendritic Cells and Render T Cells Unresponsive to Stimulation. *Front Immunol* (2019) 10:1–14. doi: 10.3389/fimmu.2019.01434
- Sánchez Ramón S, Manzanares M, Candelas G. Vacunas antiinfecciosas de mucosas en la profilaxis de infecciones recurrentes: más allá de las vacunas convencionales. *Reumatología Clínica* (2020) 16:49–55. doi: 10.1016/ j.reuma.2018.10.012
- Guevara-Hoyer K, Saz-Leal P, Diez-Rivero CM, Ochoa-Grullón J, Fernández-Arquero M, Pérez de Diego R, et al. Trained Immunity Based-Vaccines as a Prophylactic Strategy in Common Variable Immunodeficiency. A Proof of Concept Study. *Biomedicines* (2020) 8:203. doi: 10.3390/biomedicines8070203
- Tejera-Alhambra M, Palomares O, de Diego R, Diaz-Lezcano I, Sanchez-Ramon S. New Biological Insights in the Immunomodulatory Effects of Mucosal Polybacterial Vaccines in Clinical Practice. *Curr Pharm Design* (2016) 22:6283–93. doi: 10.2174/1381612822666160829143129
- Swerdlow SH, Campo E, Pileri SA, Harris NL, Stein H, Siebert R, et al. The 2016 revision of the World Health Organization classification of lymphoid neoplasms. *Blood* (2016) 127:2375–90. doi: 10.1182/blood-2016-01-643569
- Tangcharoensathien V, Sattayawutthipong W, Kanjanapimai S, Kanpravidth W, Brown R, Sommanustweechai A. Antimicrobial resistance: from global agenda to national strategic plan, Thailand. *Bull World Health Organ* (2017) 95:599–603. doi: 10.2471/BLT.16.179648
- Esposito S, Soto-Martinez ME, Feleszko W, Jones MH, Shen K-L, Schaad UB. Nonspecific immunomodulators for recurrent respiratory tract infections, wheezing and asthma in children: a systematic review of mechanistic and clinical evidence. *Curr Opin Allergy Clin Immunol* (2018) 18:198–209. doi: 10.1097/ACI.00000000000433
- Del-Rio-Navarro BE, Espinosa-Rosales FJ, Flenady V, Sienra-Monge JJ. Cochrane Review: Immunostimulants for preventing respiratory tract infection in children. *Evidence-Based Child Health: A Cochrane Rev J* (2012) 7:629–717. doi: 10.1002/ebch.1833
- Moreno-Fierros L, García-Silva I, Rosales-Mendoza S. Development of SARS-CoV-2 vaccines: should we focus on mucosal immunity? *Expert Opin Biol Ther* (2020) 20:831–6. doi: 10.1080/14712598.2020.1767062
- Clancy RL, Dunkley M. Acute Exacerbations in COPD and Their Control with Oral Immunization with Non-Typeable Haemophilus Influenzae. Front Immunol (2011) 2:1–6. doi: 10.3389/fimmu.2011.00007
- 34. Pasquali C, Salami O, Taneja M, Gollwitzer ES, Trompette A, Pattaroni C, et al. Enhanced Mucosal Antibody Production and Protection against Respiratory Infections Following an Orally Administered Bacterial Extract. *Front Med* (2014) 1:1–9. doi: 10.3389/fmed.2014.00041
- Cheng S-C, Quintin J, Cramer RA, Shepardson KM, Saeed S, Kumar V, et al. mTOR- and HIF-1 -mediated aerobic glycolysis as metabolic basis for trained immunity. *Science* (2014) 345:1250684–1250684. doi: 10.1126/science.1250684
- Bulut O, Kilic G, Domínguez-Andrés J, Netea MG. Overcoming immune dysfunction in the elderly: trained immunity as a novel approach. *Int Immunol* (2020) 32(12):741–53. doi: 10.1093/intimm/dxaa052

Conflict of Interest: LC and CD-R belong to the Immunotek R+D Department.

The remaining authors declare that the research was conducted in the absence of any commercial or financial relationships that could be construed as a potential conflict of interest.

Copyright © 2021 Ochoa-Grullón, Benavente Cuesta, González Fernández, Cordero Torres, Pérez López, Peña Cortijo, Conejero Hall, Mateo Morales, Rodríguez de la Peña, Díez-Rivero, Rodríguez de Frías, Guevara-Hoyer, Fernández-Arquero and Sánchez-Ramón. This is an open-access article distributed under the terms of the Creative Commons Attribution License (CC BY). The use, distribution or reproduction in other forums is permitted, provided the original author(s) and the copyright owner(s) are credited and that the original publication in this journal is cited, in accordance with accepted academic practice. No use, distribution or reproduction is permitted which does not comply with these terms.