

# GOPEN ACCESS

**Citation:** Estupinán Cárdenas MI, Herrera VM, Miranda Montoya MC, Lozano Parra A, Zaraza Moncayo ZM, Flórez García JP, et al. (2020) Heterogeneity of dengue transmission in an endemic area of Colombia. PLoS Negl Trop Dis 14(9): e0008122. https://doi.org/10.1371/journal. pntd.0008122

**Editor:** Benjamin Althouse, Institute for Disease Modeling, UNITED STATES

Received: July 19, 2019

Accepted: February 7, 2020

Published: September 14, 2020

**Copyright:** © 2020 Estupiñán Cárdenas et al. This is an open access article distributed under the terms of the <u>Creative Commons Attribution License</u>, which permits unrestricted use, distribution, and reproduction in any medium, provided the original author and source are credited.

**Data Availability Statement:** All data can be found within the Manuscript files and the following URL: http://redaedes.org/proyectos/detalle/3.

**Funding:** This work was financed by the Colombian Science, Technology, and Innovation Funds of "Sistema General de Regalías de Santander, Casanare y Valle del Cauca" (BPIN 2013000100011). Additional financial support was received by Sanofi Pasteur S.A and Fundación Infovida (http://www.fundacioninfovida.com.co/). **RESEARCH ARTICLE** 

# Heterogeneity of dengue transmission in an endemic area of Colombia

María Isabel Estupiñán Cárdenas <sup>1</sup><sup>a</sup>, Víctor Mauricio Herrera<sup>1</sup>, María Consuelo Miranda Montoya<sup>1</sup>, Anyela Lozano Parra<sup>1</sup>, Zuly Milena Zaraza Moncayo<sup>1</sup>, Janeth Patricia Flórez García<sup>1</sup>, Isabel Rodríguez Barraquer<sup>2</sup>\*, Luis Ángel Villar Centeno<sup>1</sup>\*

1 Grupo de Epidemiología Clínica, Universidad Industrial de Santander, Bucaramanga, Santander, Colombia, 2 Division of HIV, ID and Global Medicine, Department of Medicine, University of California, San Francisco, San Francisco, California, United States of America

¤ Current address: Fundación Infovida, Bucaramanga, Santander, Colombia.
\* isabel.rodriguez@ucsf.edu (IRB); luisangelvillarc@gmail.com (LAVC)

# Abstract

Population based serological surveys are the gold-standard to quantify dengue (DENV) transmission. The purpose of this study was to estimate the age-specific seroprevalence and the force of infection of DENV in an endemic area of Colombia. Between July and October 2014, we conducted a household based cross-sectional survey among 1.037 individuals aged 2 to 40 years living in 40 randomly selected locations in urban Piedecuesta, Santander, Colombia. In addition, we also enrolled 246 indviduals living in rural "veredas". Participants were asked to answer a questionnaire that included demographic, socioeconomic and environmental questions and to provide a 5 ml blood sample. Sera were tested using the IgG indirect ELISA (Panbio) kit to determine past DENV infection. The overall DENV seroprevalence was 70% (95% CI = 67%-71%), but was significantly higher in urban (81%, 95% CI = 78%-83%) as compared to rural (21%, 95% CI = 17%-27%) locations. Age was a major predictor of seropositivity, consistent with endemic circulation of the virus. Using catalytic models we estimated that on average, 12% (95%Cl = 11%-13%) of susceptible individuals living in the city are infected by DENV each year. Beyond age, the only predictor of seropositivity in urban locations was prior history of dengue diagnosed by a physician (aPR 1.15, 95% CI = 0.98–1.35). Among participants living in rural settings, those that reported traveling outside of their vereda were more likely to be seropositive (aPR 3.60, 95%CI = 1.54-8.42) as well as those who were born outside of Santander department (aPR = 2.77, 95%CI = 1.20-6.37). These results are consistent with long term endemic circulation of DENV in Piedecuesta, with large heterogeneities between urban and rural areas located just a few kilometers apart. Design of DENV control interventions, including vaccination, will need to consider this fine scale spatial heterogeneity.

# Author summary

Dengue is the most rapidly expanding arbovirus in the world. Counts of reported dengue cases, as usually reported by surveillance systems, are a poor metric of the underlying

The funders had no role in study design, data collection, and analysis, decision to publish, or preparation of the manuscript.

**Competing interests:** The authors have declared that no competing interests exist.

transmission because most of the infections are asymptomatic. Population based serological surveys, where the prevalence of antibodies to dengue virus are measured in a random sample of the population, are considered the gold-standard to quantify dengue transmission. In this study, the authors conducted a population based serological survey in urban and rural areas of Piedecuesta, Santander, Colombia. Seropositivity was significantly higher in urban as compared to rural locations. Age was a major predictor of seropositivity, consistent with long-term circulation of the virus in this setting. They estimated that, on average, 12% of susceptible individuals living in urban locations get infected by dengue each year. The only predictor of prior dengue infection in urban inhabitants was selfreported history dengue. In rural locations, traveling regularly outside of their "vereda" (neighborhood) and having been born outside of Santander department were associated with seropositivity.

These results show that the Piedecuesta municipality is an endemic area of dengue transmission, with large heterogeneities between urban and rural settings. Control interventions, including vaccination should be targeted at fine spatial scales.

# Introduction

Dengue virus (DENV) is the most rapidly spreading arboviral infection and causes an estimated 390 million infections and 60 million symptomatic cases each year across the globe[1– 2]. It has also been estimated that approximately 40% of the world's population lives in tropical and subtropical areas at risk of DENV transmission, amounting to 2500 million people in over 100 countries [3].

For diseases like dengue, where a large proportion of infections are asymptomatic or cause a mild febrile syndrome, it is not possible to quantify transmission using the incidence of clinically suspected cases, as usually reported by surveillance systems, as it only represents a fraction of infections[4–5]. Age-stratified seroprevalence studies, that directly measure the proportion of the population that has been infected, are the gold standard to estimate key epidemiological parameters including the force of infection. The importance of age-stratified serological surveys was underscored in July 2016, when the WHO recommended that only populations with high DENV transmission, defined as 70% or greater seroprevalence, should consider the introduction of the first licensed DENV vaccine (Dengvaxia)[6–7]. This recommendation was later modified and currently vaccination is only recommended in those individuals who have been infected by DENV in the past, as determined by an individual prevaccination screening. However, these recommendatios made evident the big gaps that exist in our knowledge of DENV transmission at national and subnational scales[8].

There is a need for high quality serological studies to inform where to target interventions, including vector-control and vaccination[9]. A recently published scoping review identified a single serosurvey conducted in Colombia during the last 10 years and it was in an area of low transmission. Furthermore, even though there has been much discussion about the re-emergence of DENV in South America, this review only identified three recent serosurveys from Brazil and one from Perú[10].

Here, we present the results of a household-based cross-sectional serosurvey in urban and rural areas of Piedecuesta, Colombia, an area known to be hyperendemic for DENV[11]. The purpose of the study was to estimate the age-specific seroprevalence and transmission intensity of DENV and to characterize risk factors for infection.

#### Methods

#### Study design

Between July and October 2014, we conducted a household-based cross-sectional survey among 1.037 individuals aged 2 to 40 years living in 40 probabilistically selected locations in urban area of Piedecuesta. In addition, we enrolled 246 individuals living in a rural "vereda" (neighborhood). Serum samples were obtained from all participants and tested for IgG against DENV virus.

#### Study setting

Piedecuesta is one of the four municipalities of the Metropolitan Area of Bucaramanga (MAB), which is the most densely populated area of Santander department (state) in northeastern Colombia. It has a population of about 150.000 inhabitants of whom almost 20% live in rural areas. The urban center is located at an elevation of 1.005 m above sea level, but the elevation of rural neighborhoods ("veredas") is highly variable and ranges between 600–3600 m [12]. The selected rural "vereda" is located at 2.149 m above sea level and is about 10 km from the urban center.

DENV has been known to be endemic in Santander for at least 19 years and the four serotypes of the virus have been isolated [13]. According to the Instituto Nacional de Salud (Colombian National Institute of Health), the dengue incidence rate in Santander between 2013 to 2016 on average was 681 cases per 100.000 inhabitants and Piedecuesta is consistently among the top 10 municipalities that report the highest incidence of cases [14].

#### Selection of blocks and households

We obtained a probabilistic sample of forty blocks within the town of Piedecuesta with probability proportional to population size. The information on the demographics of the municipality was provided by the National Administrative Department of Statistics (DANE), the entity in charge of planning, surveying, analyzing and disseminating local statistics in Colombia [15]. Furthermore, we selected a rural "vereda" for additional sampling. The selection of the rural "vereda" was non-probabilistic, and based on accessibility for study-team members.

For each selected block within the urban area, the study-team leader randomly selected a corner of the block as a starting point to conduct the visit of houses. Houses in the block were visited and invited to participate in a clockwise direction. Since the rural "vereda" spanned a much larger area, 8 random starting points were selected to approach households.

#### Participants

Individuals living in the selected households who were between 2 and 40 years of age were invited to participate in the study and to sign the informed consent. Exclusion criteria included health conditions that contraindicated blood sample collection and mental or physical disabilities that limited the ability to give consent.

#### Study procedures

All participants were asked to provide a 5 ml venous blood sample and to answer a brief questionnaire that included demographic information, data on daily activities and past history of dengue. Additionally, the head of each household was asked to answer a questionnaire about household characteristics.

Blood samples were collected by trained phlebotomist in tubes containing no anticoagulants and stored in portable coolers with a certified temperature control system. At the end of each day, the samples were transported to the AEDES Network Laboratory (Universidad Industrial de Santander) where they were centrifuged and aliquoted within six hours of collection. All the aliquots were stored at -80°C until the serological testing was completed.

Prior DENV infection was determined using the Panbio Dengue IgG Indirect ELISA (Inverness Medical Innovations, Brisbane, Australia). All serological testing was conducted at the AEDES Network Laboratory in Bucaramanga, following the manufacturer's instructions.

#### Statistical analyses

**Analyses.** The general characteristics of the sample were described using absolute frequencies, relative frequencies, medians and interquartile ranges (IQR). Contrast between rural and urban areas were done using chi squared and Mann Whitney tests.

Poisson mixed-effects models were used to explore potential risk factors for DENV infection. Models included random effects at the block level to account for clustering. Data from urban and rural areas were analyzed separately as descriptive analyses suggested very different patterns. Those variables with p value <0.25 in the null models were taken into account for the adjusted regression models. Then the final models were selected based on Akaike's Information Criterion (AIC).

To quantify transmission intensity of DENV in Piedecuesta, we used the age-specific seroprevalence data to estimate the force of infection (FOI, the rate at which susceptible individuals get infected) and basic reproductive number as previously described [16-17].

All analyses were conducted in Stata v12 and in R statistical software[18–19]. Data for the main analyses is available in the supplementary material.

**Sample size calculation.** A sample size of 150 participants per age-group (2–5 years, 6–10 years, 11–15 years, 16–20 years, 21–25 years, 26–30 years, 31–35 years, 36–40 years) was estimated to achieve a minimal precision of 0.1 ( $\alpha$  = 0.05) in each age-specific estimate. This estimate assumed a conservative seroprevalence of 50% and a design effect of 2 and implied a total sample size of approximately 1200 individuals (1000 from the urban area and 200 from the rural area).

#### **Ethical Review**

This study was approved by the Institutional Review Boards at Universidad Industrial de Santander (Minute No. 20/Dec 19<sup>th</sup> of 2013). All adult participants provided written consent after receiving a detailed explanation of the study and procedures. Children from 7 to 17 years of age provided their assent to participate, and parents or guardians of all child participants were asked to provide written consent on their behalf. Also adult participants provided written consent after a full explanation of the study was provided. All data were handled confidentially and anonymously.

#### Results

Between July and October 2014 we enrolled 1.283 participants living in 624 households located in 40 blocks in the urban area of Piedecuesta and 8 locations in the rural "vereda". Household and individual participation rates were 80% and 64% respectively (Fig 1), but ranged between 50% and 100% in different locations. Fig 2 shows the locations of the households in the urban and rural areas.

#### Characteristics of participants and households

The mean age of the participants was 20.7 years (95% CI = 20.1-21.3) and 758/1.283 (59%) were female. While the majority of participants were aware of dengue as a main health issue (1.058/1.283, 82%) only 229 (17%) reported having had dengue in the past (Table 1.). The

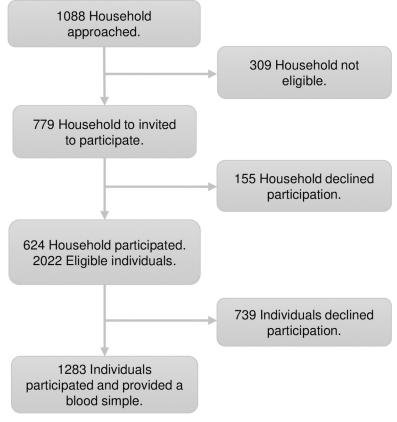


Fig 1. Flowchart of the inclusion of households and participants.

https://doi.org/10.1371/journal.pntd.0008122.g001

proportion of IgG antibodies (previous infection of dengue) was higher in urban (218/1.037, 21%) as compared to rural areas 11/246, 4%, p-value = 0.001).

On average, 13 households (range 10–22) were enrolled per block in the urban area, and 11 households (range 8–18) in the rural "vereda". The median number of families per households was one (range 1–5) and the median number of people living in each household was 4 (range 1–20). Households located in urban areas were spread across several socio-economic strata (as defined by the Colombian socio-economic stratification system) but had universal access to basic services such as electricity, water and drainage (Table 2). In contrast, rural households were concentrated in the lowest socio-economic stratum (stratum 1) and had more limited access to drinkable water (46% reported obtaining it from a public tap, river or tank) and sewage (22% had latrines and 78% had septic tanks instead of underground drainage).

When asked about behaviors and practices related to vector control, 50% (269/533) of households in the urban area reported periodic fumigating (median 1 time per week) while only 19/91 (10%) households reported this practice in the rural area. Most of the households had laundry tubs (575/624, 92%) but only 512 (89%) reported washing them periodically. Similarly, while 219/624 (35%) of households had at least one large water container, only 93(42%) were properly covered.

#### **DENV** seropositivity

Overall, 896/1284 samples (70%, 95% CI = 67% - 71%) tested positive for IgG antibodies against DENV. The seroprevalence was significantly higher among urban households (81%,

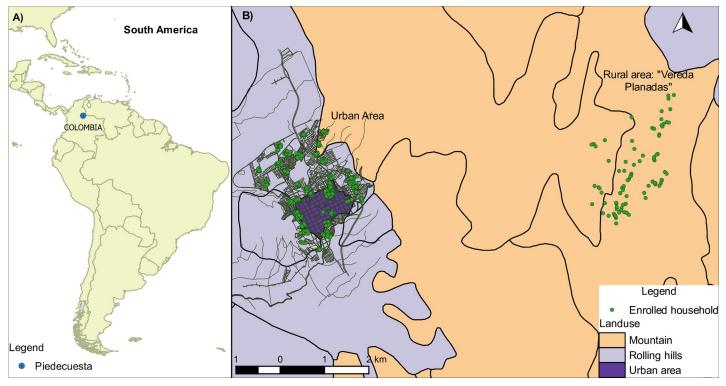


Fig 2. A. Location of Piedecuesta in Colombia. B. Location of enrolled households in Piedecuesta.

https://doi.org/10.1371/journal.pntd.0008122.g002

95% CI = 78% - 83%) as compared to rural households (21%, 95% CI = 17%- 27%; p = <0.000) which is not unexpected given the difference in elevation of the two settings. We found no evidence of spatial heterogeneity in seropositivity in urban Piedecuesta (Fig 3).

As expected in settings with endemic transmission, age was the main predictor of seropositivity. By fitting catalytic models to the age-stratified data we estimated an average force of infection of 0.030 (95%CI 0.010–0.040) per serotype in urban Piedecuesta and of 0.003 (95% 0.002–0.004) in the rural "vereda" (Fig 4). These forces of infection imply that on average, 12% (95%CI = 11%-13%) of the susceptible individuals living in the urban setting get infected each year by DENV, as compared to only 1.3% of individuals living in the rural area. Based on these transmission intensities, we estimate that the basic reproductive number ( $R_0$ ) of DENV is 2.1 (95%CI = 2.0–2.2) in the urban locations and 1.1 (95%CI = 1.0–1.1) in the rural locations.

#### Risk factors associated with seropositivity

Among participants who lived in urban Piedecuesta, several individual and household-level variables were associated with seropositivity in unadjusted analyses. Beyond age, these included educational attainment, history of dengue and time living in Piedecuesta (Table 3). However, most of these associations were not significant in adjusted models. The best fitting model included age and history of dengue diagnosed by a physician. Reporting a previous episode of dengue clinically diagnosed by a physician increased the prevalence by a factor of 1.15 (95% CI = 0.98-1.35). We did not find associations between socioeconomic stratum or vector control strategies (eg; fumigation, washing and covering the water tank) and seropositivity. Similarly, we did not find an association between travel to other locations within or outside of Metropolitan area of Bucaramanga neither within nor outside of the Santander department and DENV seropositivity.

Characteristics	Urban. n (%)	Rural. n (%)	Overall. n (%)
Number of individuals	1.037	246	1.283
Age (in years)			
2–5	103(10)	24(10)	127(10)
6–15	250(24)	77(31)	327(25)
16–25	306(29)	50(20)	356(28)
26-40	378(36)	95(39)	473(37)
Female	623 (60)	135 (55)	758 (59)
Occupation			
Student	445 (43)	90 (36)	535 (41)
Independent	196 (19)	85 (34)	281(22)
Homemaker	158 (15)	49 (20)	207 (16)
Employee	154 (15)	5 (2)	159 (12)
Unemployed	20 (2)	1 (0.4)	21 (2)
Education			
None	54 (5)	15 (6)	69 (5)
Preschool	47 (4)	8 (3)	55 (4)
Primary	205 (20)	136 (55)	341 (26)
Secondary	454 (44)	82 (33)	536 (42)
Technical	138 (13)	3 (1)	141 (11)
Undergraduate	124 (12)	0 (0)	124 (10)
Postgraduate	15 (1)	0 (0)	15 (1)
Knowledge of dengue	869 (83.4)	189 (76.8)	1058 (82.2)
Place of birth			
Within MAB*	768(74)	210(85)	979(76)
<i>Within Santander (but outside of MAB*)</i>	133(13)	24(10)	158(12)
Outside of Santander	136(13)	12(5)	148(12)
Self-reported history of dengue disease <sup>¢</sup>	218 (21)	11 (4)	229 (18)
Diagnosis of dengue by a physician'	204 (93.58) <sup>*</sup>	10 (90.91)	214 (93.45)
Yellow fever vaccination	752 (72)	181 (73)	933 (72)
Time living in Piedecuesta (years). Median±IQR	11±17	15±19	12±17
Location where they spend most of the day			
Family home	45(4)	11(5)	56(4)
Work	275(26)	87(35)	362(28)
School	321(31)	86(35)	407(32)
University	98(9)	0(0)	98(8)
Other	184(18)	31(13)	215(17)
Time spent outside the house daily (hours). Median±IQR	6±4	6±3	6±4
Furthest place traveled in the last 6 months			
Didn't report travel	312(30)	110(45)	422(33)
Within MAB*	296(29)	89(36)	385(30)
<i>Within Santander (but outside of MAB*)</i>	199(19)	22(9)	221(17)
Another place outside of Santander (other locations of Colombia)	228(22)	25(10)	253(20)
Unknow	2(1)	0(0)	2(1)

Table 1. Main characteristics of participants from urban and rural areas. Piedecuesta, 2014.

\*MAB = Metropolitan area of Bucaramanga.

\$\$ From children between 2 to 5 years old the response was given by the parents/guardians.

'This proportion was calculated taking as a denominator the number of participants who "self-reported history of dengue disease".

https://doi.org/10.1371/journal.pntd.0008122.t001

While our study was not powered to detect associations in the rural setting alone, we also fit models to evaluate associations with individual and household level covariates (Table 4). People who were born outside of the Santander department were more likely to be seropositive (aPR = 2.77, 95%CI = 1.20–6.37). Similarly, people who reported traveling outside of Piedecuesta, but within Santander, were also at higher risk (aPR = 3.60, 95%CI 1.54–8.42). In addition, the presence of domestic animals was associated with significantly decreased risk of being seropositive (aPR = 0.36, 95% CI = 0.17–0.74).

Characteristics	Urban. n (%)	Rural. n (%)	Overall. n (%)
Number of houses	533	91	624
Socio-economic stratum			
1 (lowest)	19 (4)	91 (100)	110(18)
2	155 (29)		155(25)
3	318(60)		318(51)
4 (highest)	41 (8)		41(7)
Type of household			
House	426 (79.9)	88 (96.7)	514 (82.3)
Apartment	84 (15.7)	0(0)	84 (13.4)
Multi-housing	23 (4.3)	0 (0)	23 (3.6)
Room and other	0 (0)	3 (3.3)	3 (0.4)
Number of people/household. Median±IQR	4±2	4±2	4±2
Number of rooms. Median±IQR	3±1	2±1	3±1
Electricity	533 (100)	90 (98.9)	623 (99.8)
Basic sanitation (%)	531 (99.6)	24 (26.3)	555 (88.9)
Water supply (%)			
Aqueduct	533 (100)	49 (54)	582 (93.2)
River, well and public tap	0 (0)	42 (46)	42(6.8)
Type of sewage (%)			
Drainage system	533 (100)	0 (0)	533 (85.4)
Septic tank	0 (0)	71 (78)	71 (11.3)
Latrine and have no toilet	0 (0)	20 (22)	20 (3.3)
Garbage Collection (%)			
Truck	532 (99.8)	0 (0)	532(85.2)
Burn	0 (0)	68 (74.7)	68 (10.9)
Bury	0 (0)	6 (6.5)	6 (0.9)
Other way	1 (0.1)	16 (18.6)	19(4)
Air-conditioning (%)	7 (1.3)	0(0)	7 (1,12)
Fan (%)	310 (58.1)	0 (0)	310 (49.6)
Periodic fumigation of household (%)	269 (50.4)	10 (10.9)	279 (44.7)
Days since last fumigation. Median±IQR.	8±12	4.5±4	7±12
Wash laundry tubs. (%)	490 (91.9)	85 (93.4)	575 (92.1)
Presence of domestic animals	296 (55.5)	85 (93.4)	381 (61.1)
Nets in windows	18 (3.3)	2 (2.2)	20 (3.2)
Water containers in residence	176 (33)	43 (47.2)	219 (35.1)
Covered containers	84(47.7)	9(20.9)	93 (42.4)

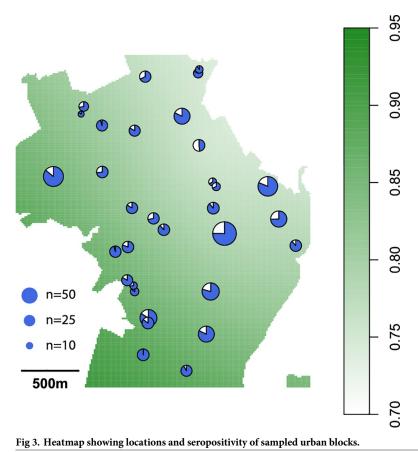
Table 2. Household characteristics of urban and rural areas. Piedecuesta, 2014.

https://doi.org/10.1371/journal.pntd.0008122.t002

## Discussion

Dengue is a public health problem in Colombia and yet few studies have characterized the extent of DENV transmission in endemic areas of the country. Here, we present the results of a population-based serosurvery conducted among the general population of Piedecuesta Santander, including urban and rural areas.

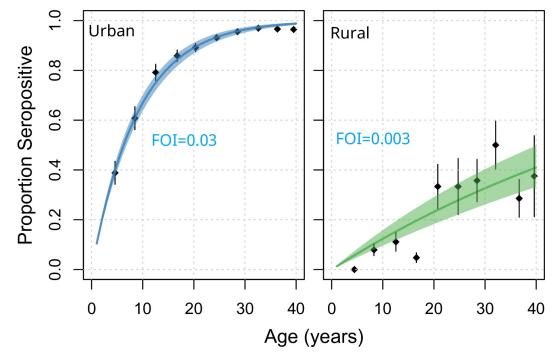
Our findings are consistent with long-term endemic circulation of DENV in the urban area of Piedecuesta. We estimate that 81% of individuals aged 2–40 years been infected by DENV at least once, and that on average, 12% of the susceptible population gets infected each year. This high transmission intensity is consistent with that reported in other endemic areas of the world such as Thailand, Nicaragua, Brazil and Mexico[20–21]. In contrast to other studies that have found strong associations between socio-economic [22–25], demographic [26–32], and behavioral [33–37] variables and DENV transmission, our findings are consistent with a spatially homogeneous transmission and no evidence of any housing or environmental factors related to prior exposure to DENV.

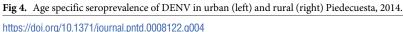


https://doi.org/10.1371/journal.pntd.0008122.g003

Compared to the high seropositivity among participants living in urban Piedecuesta, only 21% of individuals in rural area were found to be DENV seropositive despite living only 10km away from the urban center. This is not unexpected given that the rural vereda is located over 2.100m above sea level, an altitude that is known to be unsuitable for *Aedes aegypti* [38]. However, the possibility of finding the vector above 1800m is not ruled out according to previous studies in other areas of Colombia[39–40]. While we estimated that 1.2% of susceptible individuals living in rural Piedecuesta get infected each year, it is likely that these infections occurred when individuals travel to nearby endemic areas. This hypothesis is supported by the positive association between reporting traveling to other areas of the Santander and DENV seropositivity observed only among individuals from rural Piedecuesta. However, entomological studies would be required before confirming that all of these infections are travel associated and that there is no DENV transmission within this rural "vereda". Interestingly, we found a lower seropositivity related to owning domestic animals, although only in rural houses.

While the large difference in seropositivity between urban and rural Piedecuesta is not unexpected, it highlights the large heterogeneity that may exist in DENV transmission, even at fine spatial scales. This finding suggests that, in many settings, decisions on where to target interventions such as vaccination and vector-control will need to be made beyond the second administrative level. While in urban Piedecuesta, children aged 12 years or older would've met the initial recommendation by the WHO (seropositivity >70%) and would have been candidates for vaccination, vaccination would have been contraindicated in the rural area, even among adults. These findings support the new recommendation by the WHO of using pre-





vaccination screening to ascertain whether an individual has been infected by DENV in the past[8]. Such recommendation will be essential to minimize the chances of vaccinating sero-negative individuals in places where transmission is highly heterogeneous.

This study has several limitations. While the sample obtained from the urban population was probabilistic, and is likely to represent the underlying population of urban Piedecuesta, rural samples were obtained from a single rural vereda that was chosen based on its accessibility for the study team. Therefore, the findings from this rural location are probably not generalizable to the all of the rural population from this municipality. Sampling from additional rural "veredas", and in particular from low-altitude rural areas, would be necessary to ascertain whether there are differences in the transmission intensity of DENV between rural and urban settings.

The serological assay used only provides information on whether a person has been previously infected, but does not provide any information about serotypes. Further testing of these samples using plaque reduction neutralization assays would be desirable to characterize whether immunity is monotypic (against a single serotype) or multitypic and to get an idea of what serotypes have circulated in this region. However based on data from national surveillance and from AEDES Network projects (www.redaedes.org), DENV-1 to -4 serotypes have been isolated from this region in the past 19 years and therefore it is likely that a large proportion of participants has been infected by more than one serotype[11–41–42].

Population based seroprevalence studies are needed from other municipalities of Colombia and the American continent to know if the transmission dynamics of DENV and the factors associated seropositivity differ between regions. This information will be fundamental to consolidate the Integrated Management Strategy for DENV prevention that is being developed in Colombia and guide targeting of interventions. Table 3. Results of unadjusted Poisson multilevel regression of the association between seropositivity to DENV and several household and individual factors in urban/rural area of Piedecuesta, 2014.

Variable	Unadjusted Prevalence Ratio (95% IC).	Unadjusted Prevalence Ratio (95% IC).	
	<b>Urban area (n = 1005)</b>	Rural area $(n = 242)$	
Individual Characteristics			
Age (in years) z			
2-5	Ref	Ref.	
6–15	2.08(1.42-3.06)	1.73(0.20-14.43)	
16–25	2.85(1.96-4.13)	4.83(0.62-37.38)	
26-40	3.00(2.07-4.33)	8.19(1.12–59.7)	
Gender- Male	1 (0.78–1.03)	0.68 (0.38–1.19)	
Place of birth			
Within MAB*	Ref.	Ref.	
<i>Within Santander (but outside of MAB*)</i>	1.07(0.87–1.31)	1.29(0.54–3.05)	
Outside of Santander(other locations of Colombia)	1.03(0.84–1.27)	3.2(1.47-7.35)	
Education			
None	Ref	Ref	
Preschool	1.97 (1.19–3.27)	$2.9(0.40-21.88)^{*}$	
Primary Secondary	2.50(1.53-4.06) 2.65(1.59,4.40)	4.1(0.56-30.9)"	
Secondary Technical	2.65 (1.59–4.40) 2.61 (1.56–4.35)		
I echnicai Undergraduate	2.81 (1.30-4.35) 2.82 (1.37-5.8)		
Postgraduate	0.98 (0.49–1.94)		
Knowledge of dengue	1.6 (1.30-2.04)	2.2(0.96-5.2)	
Self-reported history of dengue disease	1.21 (1.03–1.42)	1.2(0.39-4)	
Diagnosis of dengue by a physician	1.22 (1.03–1.43)	1.3(0.43-4.4)	
Yellow fever vaccination	1 (0.99–1.02)	1(0.93-1.09)	
Time living in Piedecuesta (years)	1,01 (1,00; 1,01)	1.02(1-1.04)	
Location where they spend most of the day.			
None	Ref.	Ref.	
Family home	1.06(0.73-1.55)	0.58(0.22-1.53)	
Work	1.13(0.89–1.44)	0.13(0.03-0.45)	
School	0.77(0.60–1.00)	0.95(0.33–2.67)	
University	1.09(0.81–1.46)	0.51(0.16-1.61)	
Other	0.99(0.76-1.29)		
Time spent outside the house daily (hours)	1 (0.99–1.02)	0.95(0.87-1.04)	
Furthest place traveled in the last 6 months Didn't report travel	Ref.	Ref.	
Within MAB*	1.06(0.89–1.27)	2.3(1.1-4.7)	
Within MAB Within Santander (but outside of MAB <sup>*</sup> )	1.00(0.39-1.27) 1.08(0.89-1.32)	4.5(2-10)	
Outside of Santander (other locations of Colombia)	1.06(0.87–1.52)	2.7(1.08–7)	
Unknow	1.29(0.18–9.20)		
Household Characteristics			
Number of people	0.98(0.96-1.01)	0.94(0.82–1.08)	
Socioeconomic stratum			
1	Ref.		
2	0.89(0.64–1.2)		
3	0.85(0.62-1.17)		
4	0.87(0.56-1.33)		
Household has a fan	0.96(0.84-1.11)		
Periodic fumigation of household	1.01(0.88–1.15)	1.07(0.48-2.3)	
Presence of domestic animals	1.07(0.93-1.23)	0.45(0.22-0.90)	
Wash laundry tubs		2.4(0.58-9.95)	

\*MAB = Metropolitan area of Bucaramanga.

" Other (secondary or technical).

https://doi.org/10.1371/journal.pntd.0008122.t003

<sup>&#</sup>x27; Preschool or primary

Variable	Adjusted Prevalence Ratio (95% IC). Urban area (n = 1005)	Adjusted Prevalence Ratio (95% CI). Rural área(n = 242)
Individual Characteristics		
Age (in years)		
2-5	Ref	Ref.
6-15	2.06(1.40-3.03)	1.83(0.21-15.34)
16-25	2.79(1.92-4.06)	4.26(0.53-33.75)
26-40	2.95(2.04-4.26)	6.96(0.92-52.40)
Place of birth		
Within MAB*		Ref.
Within Santander (but outside of MAB*)		0.91(0.37-2.25)
Outside of Santander(other locations of Colombia)		2.77(1.20-6.37)
Diagnosis of dengue by a physician	1.15(0.98-1.35)	
Furthest place traveled in the last 6 months		
Didn't report travel		Ref.
Within MAB*		1.68(0.81-3.47)
Within Santander (but outside of MAB*)		3.60(1.54-8.42)
Another place outside of Santander (other locations of		1.90(0.71-5.06)
Colombia)		
Household characteristics		
Presence of domestic animals		0.36(0.17-0.74)

Table 4. Results of multivariate Poisson multilevel regression of the association between seropositivity to DENV and several household and individual factors in urban/rural area of Piedecuesta, 2014.

\*MAB = Metropolitan area of Bucaramanga

https://doi.org/10.1371/journal.pntd.0008122.t004

## Supporting information

S1 Table. Urban area: Results of multivariate Poisson multilevel regression (n = 1005). (PDF)

**S2** Table. Rural area: Results of multivariate Poisson multilevel regression (n = 242). (PDF)

### Acknowledgments

We would like to thank the Mayor's Office and the Ministry of Social and Economic Development and Health, the Vector-borne Disease Control (ETV) group and the community leaders of Piedecuesta for their collaboration. We also thank the residents of this municipality for their altruistic participation. A special recognition to Instituto Proinapsa for facilitating the conduction of the study. We appreciate the contribution of the research team at the Universidad Industrial de Santander.

# **Author Contributions**

Conceptualization: Isabel Rodríguez Barraquer, Luis Ángel Villar Centeno.

Data curation: Víctor Mauricio Herrera.

Formal analysis: María Isabel Estupiñán Cárdenas, Isabel Rodríguez Barraquer.

Funding acquisition: Luis Ángel Villar Centeno.

Investigation: María Isabel Estupiñán Cárdenas, Anyela Lozano Parra, Zuly Milena Zaraza Moncayo, Janeth Patricia Flórez García.

Methodology: Víctor Mauricio Herrera, Anyela Lozano Parra, Isabel Rodríguez Barraquer, Luis Ángel Villar Centeno.

Project administration: María Isabel Estupiñán Cárdenas.

Software: Víctor Mauricio Herrera, Janeth Patricia Flórez García.

- Supervision: María Consuelo Miranda Montoya, Luis Ángel Villar Centeno.
- Validation: María Isabel Estupiñán Cárdenas, Víctor Mauricio Herrera, Anyela Lozano Parra, Isabel Rodríguez Barraquer.
- Visualization: Isabel Rodríguez Barraquer.
- Writing original draft: María Isabel Estupiñán Cárdenas, María Consuelo Miranda Montoya, Isabel Rodríguez Barraquer.
- Writing review & editing: María Isabel Estupiñán Cárdenas, Víctor Mauricio Herrera, María Consuelo Miranda Montoya, Anyela Lozano Parra, Zuly Milena Zaraza Moncayo, Janeth Patricia Flórez García, Isabel Rodríguez Barraquer, Luis Ángel Villar Centeno.

#### References

- Bhatt S, Gething PW, Brady OJ, Messina JP, Farlow AW, Moyes CL, et al. The global distribution and burden of dengue. Nature. 2013; 496(7446):504–7. <u>https://doi.org/10.1038/nature12060</u> PMID: 23563266
- Stanaway JD, Shepard DS, Undurraga EA, Halasa A, Coffeng LE, Brady OJ, et al. The Global Burden of Dengue: an analysis from the Global Burden of Disease Study 2013. Lancet Infect Dis. 2016; 16 (6):712–23. https://doi.org/10.1016/S1473-3099(16)00026-8 PMID: 26874619
- 3. OPS OMS. Dengue: guías para la atención de enfermos en la Región de las Américas. 2015.
- Grange L, Simon-Loriere E, Sakuntabhai A, Gresh L, Paul R, Harris E. Epidemiological risk factors associated with high global frequency of inapparent dengue virus infections. Front Immunol. 2014; 5:280. https://doi.org/10.3389/fimmu.2014.00280 PMID: 24966859
- Clapham HE, Cummings DAT, Johansson MA. Immune status alters the probability of apparent illness due to dengue virus infection: Evidence from a pooled analysis across multiple cohort and cluster studies. de Silva AM, editor. PLoS Negl Trop Dis. 2017 Sep 27; 11(9):e0005926. https://doi.org/10.1371/ journal.pntd.0005926 PMID: 28953902
- Weekly epidemiological record Relevé épidémiologique hebdomadaire [Internet]. Vol. 91. 2016 [cited 2017 Mar 17]. Available from: http://www.who.int/wer
- First Dengue Vaccine Approved in More than 10 Countries [Internet]. 2016 [cited 2017 Mar 17]. Available from: http://www.sanofipasteur.com/en/Documents/PDF/PR/20161004\_First\_Dengue\_Vaccine\_Approved\_in\_More\_than\_10\_Countries\_EN.pdf
- World Health Organization. Dengue vaccine: WHO position. [Internet]. [cited 2019 Mar 26]. Available from: https://www.who.int/immunization/policy/position\_papers/who\_pp\_dengue\_2018\_summary.pdf
- Mensaje de la Presidenta de la Sociedad Latinoamericana de Infectología Pediátrica (SLIPE). 2016 [cited 2017 Mar 17];1–15. Available from: http://www.slipe.org/DENGUE\_PositionPaper\_Revision\_ References.pdf
- Fritzell C, Rousset D, Adde A, Kazanji M, Van Kerkhove M, Flamand C. Current challenges and implications for dengue, chikungunya and Zika seroprevalence studies worldwide: A scoping review. PLoS Negl Trop Dis. 2018; 12(7):29.
- Carabali M, Lim JK, Palencia DC, Lozano-Parra A, Gelvez RM, Lee KS, et al. Burden of dengue among febrile patients at the time of chikungunya introduction in Piedecuesta, Colombia. Trop Med Int Heal. 2018; 00(00):1–11.
- 12. Alcaldia de Piedecuesta. Plan de desarrollo de Piedecuesta 2012-2015. 2015.
- Padilla JC, Rojas DP, Gómez RS. Dengue en Colombia. 1<sup>a</sup> Edición. Santa fé de Bogotá: Guias de impresión LTDA.; 2012. 1–248 p.
- 14. Instituto Nacional de Salud. Boletín Epidemiológico [Internet]. [cited 2018 Sep 3]. Available from: http:// www.ins.gov.co/buscador-eventos/Paginas/Vista-Boletin-Epidemilogico.aspx

- Departamento Administrativo Nacional de Estadística. Geoportal DANE [Internet]. [cited 2018 Sep 3]. Available from: https://geoportal.dane.gov.co/v2/
- Ferguson NM, Donnelly CA, Anderson RM. Transmission dynamics and epidemiology of dengue: insights from age–stratified sero–prevalence surveys. Anderson RM, editor. Philos Trans R Soc London Ser B Biol Sci. 1999 Apr 29; 354(1384):757–68.
- Rodriguez-Barraquer I, Cordeiro MT, Braga C, de Souza W V., Marques ET, Cummings DAT. From Re-Emergence to Hyperendemicity: The Natural History of the Dengue Epidemic in Brazil. Gubler DJ, editor. PLoS Negl Trop Dis. 2011 Jan 4; 5(1):e935. https://doi.org/10.1371/journal.pntd.0000935 PMID: 21245922
- Stata: Software for Statistics and Data Science [Internet]. [cited 2020 Jan 7]. Available from: <a href="https://www.stata.com/">https://www.stata.com/</a>
- **19.** R Core Team. R: A language and environment for statistical computing [Internet]. 2016 [cited 2020 Jan 7]. Available from: https://www.r-project.org/
- Pavía-Ruz N, Barrera-Fuentes GA, Villanueva-Jorge S, Che-Mendoza A, Campuzano-Rincón JC, Manrique-Saide P, et al. Dengue seroprevalence in a cohort of schoolchildren and their siblings in Yucatan, Mexico (2015–2016). PLoS Negl Trop Dis [Internet]. 2018 [cited 2019 Mar 26]; 12(11):e0006748. Available from: http://www.ncbi.nlm.nih.gov/pubmed/30462654
- Amaya-Larios IY, Rojas-Russell M, López-Cervantes M, Castro-Porras L, Castro-Borbonio MV, Sarti E, et al. Seroprevalence of dengue in school children in Mexico ages 6–17 years, 2016. Trans R Soc Trop Med Hyg [Internet]. 2018 [cited 2019 Mar 26]; 112(5):223. Available from: https://www.ncbi.nlm.nih.gov/ pmc/articles/PMC6030845/ https://doi.org/10.1093/trstmh/try046 PMID: 29917129
- 22. Siqueira JB, Martelli CMT, Maciel IJ, Oliveira RM, Ribeiro MG, Amorim FP, et al. Household survey of dengue infection in central Brazil: spatial point pattern analysis and risk factors assessment. Am J Trop Med Hyg. 2004 Nov; 71(5):646–51. PMID: 15569799
- 23. da Silva-Nunes M, de Souza V a F, Pannuti CS, Sperança M a, Terzian ACB, Nogueira ML, et al. Risk factors for dengue virus infection in rural Amazonia: population-based cross-sectional surveys. Am J Trop Med Hyg. 2008 Oct; 79(4):485–94. PMID: 18840734
- Brunkard JM, Robles López JL, Ramirez J, Cifuentes E, Rothenberg SJ, Hunsperger E a, et al. Dengue fever seroprevalence and risk factors, Texas-Mexico border, 2004. Emerg Infect Dis. 2007 Oct; 13 (10):1477–83. https://doi.org/10.3201/eid1310.061586 PMID: 18257990
- Soghaier MA, Mahmood SF, Pasha O, Azam SI, Karsani MM, Elmangory MM, et al. Factors associated with dengue fever IgG sero-prevalence in South Kordofan State, Sudan, in 2012: Reporting prevalence ratios. J Infect Public Health. 2014; 7:54–61. <u>https://doi.org/10.1016/j.jiph.2013.07.008</u> PMID: 24210245
- Yew YW, Ye T, Ang LW, Ng LC, Yap G, James L, et al. Seroepidemiology of dengue virus infection among adults in Singapore. Ann Acad Med Singapore. 2009 Aug; 38(8):667–75. PMID: 19736569
- Braga C, Luna CF, Martelli CM, de Souza WV, Cordeiro MT, Alexander N, et al. Seroprevalence and risk factors for dengue infection in socio-economically distinct areas of Recife, Brazil. Acta Trop. 2010 Mar; 113(3):234–40. https://doi.org/10.1016/j.actatropica.2009.10.021 PMID: 19896921
- Van Benthem BHB, Vanwambeke SO, Khantikul N, Burghoorn-Maas C, Panart K, Oskam L, et al. Spatial patterns of and risk factors for seropositivity for dengue infection. Am J Trop Med Hyg. 2005 Feb; 72 (2):201–8. PMID: 15741558
- 29. Diana Piedrahita L, Agudelo Salas IY, Marin K, Trujillo AI, Osorio JE, Orieta Arboleda-Sanchez S, et al. Risk Factors Associated with Dengue Transmission and Spatial Distribution of High Seroprevalence in Schoolchildren from the Urban Area of Medellin, Colombia. Can J Infect Dis Med Microbiol [Internet]. 2018 [cited 2018 Nov 20];11. Available from: https://doi.org/10.1155/2018/2308095
- Velasco-Salas ZI, Sierra GM, Guzmá DM, Zambrano J, Vivas D, Comach G, et al. Dengue Seroprevalence and Risk Factors for Past and Recent Viral Transmission in Venezuela: A Comprehensive Community-Based Study. Am J Trop Med Hyg. 2014; 91(5):1039–48. <u>https://doi.org/10.4269/ajtmh.14-0127</u> PMID: 25223944
- **31.** Andayi F, Charrel RN, Kieffer A, Richet H, Pastorino B. A Sero-epidemiological Study of Arboviral Fevers in Djibouti, Horn of Africa. PLoS Negl Trop Dis. 2014; 8(12):3299.
- Prayitno A, Taurel A-F, Nealon J, Satari HI, Karyanti MR, Sekartini R, et al. Dengue seroprevalence and force of primary infection in a representative population of urban dwelling Indonesian children. PLoS Negl Trop Dis. 2017; 11(6):16.
- Reiskind MH, Baisley KJ, Calampa C, Sharp TW, Watts DM, Wilson ML. Epidemiological and ecological characteristics of past dengue virus infection in Santa Clara, Peru. Trop Med Int Health. 2001 Mar; 6 (3):212–8. https://doi.org/10.1046/j.1365-3156.2001.00703.x PMID: 11299038

- **34.** Curtis H, Phillips I, Callahan J, Griebenow W, Hyams K, Jue S, et al. The epidemiology of dengue virus infection among urban, jungle and rural population in the amazon region of Perú. Am J Trop Med Hyg. 1996; 55(4):459–63. https://doi.org/10.4269/ajtmh.1996.55.459 PMID: 8916809
- 35. Thai KTD, Binh TQ, Giao PT, Phuong HL, Hung LQ, Van Nam N, et al. Seroprevalence of dengue antibodies, annual incidence and risk factors among children in southern Vietnam. Trop Med Int Health. 2005 Apr; 10(4):379–86. https://doi.org/10.1111/j.1365-3156.2005.01388.x PMID: 15807802
- 36. Vallée J, Dubot-Pérès A, Ounaphom P, Sayavong C, Bryant JE, Gonzalez J-P. Spatial distribution and risk factors of dengue and Japanese encephalitis virus infection in urban settings: the case of Vientiane, Lao PDR. Trop Med Int Health. 2009 Sep; 14(9):1134–42. <u>https://doi.org/10.1111/j.1365-3156.2009</u>. 02319.x PMID: 19563430
- Honório NA, Nogueira RMR, Codeço CT, Carvalho MS, Cruz OG, Magalhães MDAFM, et al. Spatial evaluation and modeling of Dengue seroprevalence and vector density in Rio de Janeiro, Brazil. PLoS Negl Trop Dis. 2009 Jan; 3(11):e545. https://doi.org/10.1371/journal.pntd.0000545 PMID: 19901983
- Brady OJ, Golding N, Pigott DM, Kraemer MUG, Messina JP, Reiner RC, et al. Global temperature constraints on Aedes aegypti and Ae. albopictus persistence and competence for dengue virus transmission. Vol. 7, Parasites and Vectors. 2014.
- Ruiz-López F, González-Mazo A, Vélez-Mira A, Gómez GF, Zuleta L, Uribe S, et al. Vista de Presencia de Aedes (Stegomyia) aegypti (Linnaeus, 1762) y su infección natural con el virus del dengue en alturas no registradas para Colombia. Biomédica. 2016; 36:303–8. https://doi.org/10.7705/biomedica.v36i2. 3301 PMID: 27622492
- Suárez MF, Nelson MJ. Registro de altitud del Aedes Aegypti en Colombia. Biomédica. 1981 Dec 1; 1 (4):225.
- Jiménez-Silva CL, Carreño MF, Ortiz-Baez AS, Rey LA, Villabona-Arenas CJ, Ocazionez RE. Evolutionary history and spatio-temporal dynamics of dengue virus serotypes in an endemic region of Colombia. PLoS Negl Trop Dis. 2018; 13(8):1–18.
- Ocazionez-jiménez RE, Ortiz-báez AS, Gómez-rangel SY, Miranda-esquivel DR. Virus del dengue de serotipo 1 (DENV-1) de Colombia: su contribución a la presentación del dengue en el departamento de Santander. Biomédica. 2013; 33(1):22–30.