

Original Research

Effects of Single-Dose Dietary Nitrate on Oxygen Consumption During and After Maximal and Submaximal Exercise in Healthy Humans: A Pilot Study

GENEVIEVE M. KOCOLOSKI*, and ANNE R. CRECELIUS[‡]

Department of Health and Sport Science, University of Dayton, Dayton, OH, USA

*Denotes undergraduate student author, ‡Denotes professional author

ABSTRACT

International Journal of Exercise Science 11(3): 214-225, 2018. Dietary nitrate (NO₃-) has been shown to reduce oxygen consumption (VO₂) during moderate to high-intensity (e.g. time to fatigue, time trials) exercise and often in trained athletes. However, less is known regarding prolonged exercise and the potential impact of NO3⁻ on post-exercise excess oxygen consumption (EPOC), particularly in untrained individuals, who may have different metabolic goals during exercise than trained individuals. We tested the hypothesis that acute nitrate supplementation in the form of beet root juice will significantly decrease both VO₂ during maximal exercise and EPOC in both maximal and submaximal exercise trials. Eight young, moderately active, healthy males (age: 24.8±1.4 years, body mass index: 23.7±0.4 kg/m²; VO₂max: 34.2±3.9 ml/kg/min) performed step-wise maximal cycle exercise (n=4) and prolonged submaximal cycle exercise (n=6) (45 min; 38±2% of max work rate) in control (anti-bacterial mouthwash) and acute NO3- supplemented conditions [70ml concentrated beet root juice (0.4g NO3-), 2 hrs prior to exercise] on separate occasions. Measurements of VO2 (indirect calorimetry), arterial blood pressure (MAP; sphygmomanometry), and heart rate (HR; ECG) were made before, during, and following exercise bouts. NO₃⁻ reduced MAP at rest ~1-3mmHg. However, NO₃⁻ had no impact on VO₂ during maximal (VO₂max, Ctrl: 34.2±3.9 ml/kg/min vs NO₃-: 31.7±4.4 ml/kg/min), submaximal exercise (average of min 25-45, Ctrl: 24.6±2.4 ml/kg/min vs NO₃: 26.8±3.3 ml/kg/min) or EPOC (area under the curve, Ctrl: 0.57±0.24 L vs NO₃: 0.66±0.16 L). Thus, while NO₃- supplementation may have performance benefits in elite athletes exercising at high intensities, in recreationally active males, there appears to be little impact on changes in VO₂ due to maximal or submaximal prolonged exercise.

KEY WORDS: Cycle ergometry, nitric oxide, metabolism, supplement

INTRODUCTION

Aerobic exercise is an important factor in combating the health issues brought on by the widespread presence of cardiovascular disorders (14). Aerobic exercise has been known to improve cardiovascular structure and function while increasing energy expenditure and providing psychological benefit (11). As the substrate for aerobic metabolism, oxygen is essential during bouts of exercise during which the body's muscles are contracting with more power. During high-intensity exercise, 90% of the body's energy is spent in the muscles (17). As the workload of an exercise bout increases in terms of power output, the demand for oxygen

increases accordingly (10). Additionally, with an increase in oxygen consumption also comes an increase in energy expenditure as they are directly and linearly related.

At the beginning of exercise, the body's demand for oxygen increases faster than its rate of consumption (15). This difference between the oxygen demand and consumption creates an "oxygen deficit" at the beginning of exercise, in which the amount needed is not available. At the cessation of exercise, the body maintains an elevated rate of oxygen consumption in order to compensate for the prior deficit. This prolonged elevated rate of oxygen consumption is referred to as excess post-exercise oxygen consumption, or EPOC (13).

Multiple variables have been shown to impact EPOC, including duration and intensity (25, 1), menstrual status (12), nutritional status (2, 6, 24), and exercise mode (5). Additionally, given that cardiac output is a primary determinant of oxygen consumption, or VO₂, (along with the arterial-venous oxygen content difference), factors that impact cardiac output may lead to alterations in VO₂, and further EPOC, if not reflexively compensated for. At the level of the muscle, any substance capable of modulating mitochondrial respiration will impact VO₂ as well. One such substance that is capable of both hemodynamic and metabolic effects is the gaseous signaling molecule nitric oxide. Nitric oxide can be synthesized within the body via nitric oxide synthase during the conversion of L-arginine to L-citrulline. Additionally, the reduction of nitrate (NO₃⁻) to nitric (NO₂⁻) to nitric oxide (NO) can also increase NO bioavailability (21).

NO derived from ingested organic NO₃- has been shown to have significant effects hemodynamically. NO is the substance responsible for relaxation of blood vessels, which will in turn increase oxygen delivery to the rest of the body. Research indicates that it plays a key role in an increase in blood flow during exercise (27). In addition to its hemodynamic effects, it has also been shown to stimulate mitochondrial biogenesis (9, 22), or production of new mitochondria. One supplement in particular that has been of recent interest is NO₃- in the form of beetroot juice. This supplement has been shown to decrease VO₂ at a given workload (18), increase performance in time trial time (7), and decrease diastolic blood pressure (20). Additionally, beetroot juice reduces VO₂ without altering mitochondrial efficiency (28) and has been shown to have little effect in cases of submaximal exercise (4). However, there is a lack of published data regarding the effect of dietary nitrate supplementation on EPOC as well as during exercise in untrained individuals.

Due to the lack of published data, a pilot experiment was designed to determine the effects. It was hypothesized that acute nitrate supplementation in the form of beet root juice will significantly decrease VO₂ during maximal exercise and also decrease excess post-exercise oxygen consumption (EPOC) in both maximal and submaximal exercise trials.

METHODS

Participants

Subjects were recruited from the University of Dayton and the surrounding community to take part in this study. An initial screening of 8 healthy, male individuals aged 19-31 took place prior

to the testing sessions. These screenings ensured that each subject was a non-smoker, non-obese man with a BMI of less than 30 kg/m^2 , normotensive (<140/90 mmHg), moderately active, and not taking any medications. Body composition was determined during the initial screening visits using air displacement (Bod Pod, COSMED, Chicago, IL). Subject characteristics are shown in Table 1. N=4 for the maximal exercise tests and n=6 for the submaximal exercise tests.

Table 1. Subject characteristics for the total subject population (n=8).

Age	24.88±1.41	
Height (cm)	181.29±2.88	
Weight (kg)	78.15±3.17	
Body Fat %	15.81±1.50	
$BMI (kg/m^2)$	23.71±0.40	

Protocol

Maximal testing consisted of two graded maximal exercise tests, one in control and one in the condition. A sample protocol is shown in Figure 1.

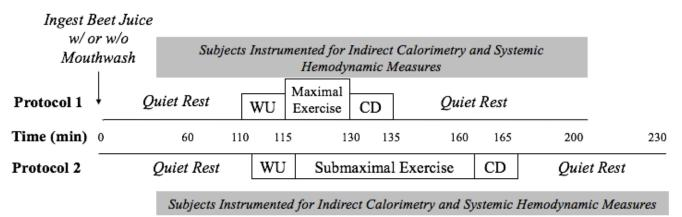


Figure 1. Protocol of both maximal and submaximal exercise tests. WU=warm up; CD=cool down; n (Protocol 1) = 4; n (Protocol 2) = 6.

Immediately upon arrival to the lab on a testing day, subjects rinsed their mouth with three separate 70ml amounts of either mouthwash (control) or water (condition). They then ingested 70ml of Beet It Sport Shot (Beet-It USA, Greenwood Village, CO). After ingesting the beetroot juice, subjects rested in a comfortable position without instrumentation. After 60 minutes, subjects were instrumented with a mask to measure indirect calorimetry, a heart rate monitor, and a blood pressure cuff. The subjects then rested supine on a bed for 45 minutes before transferring to the cycle ergometer. After transfer (5 minutes), each subject completed a five-minute warm-up followed by a graded maximal exercise test to determine VO₂max (7-10 min). During each test, subjects maintained a speed of 70 rpm on the bicycle with the predetermined workload increasing by 0.5 kp every minute. Exercise ceased when 1) respiratory exchange ratio (RER) rose above 1.2, 2) RER stopped increasing with progressive workloads, or 3) the subject could no longer maintain the cadence. The point at which the subject's oxygen consumption rose the highest during maximal exercison was determined as VO₂max. Following the test, each subject completed a five-minute cool-down and was given five minutes to rest without the mask. Subjects then transitioned back to the bed and remained supine for the next 60 minutes to

International Journal of Exercise Science

determine EPOC. Resting, post-exercise measures were taken to determine VO₂, heart rate, and blood pressure.

Some subjects (n=2) who took part in Protocol 1 also participated in Protocol 2, as well as an additional 4 subjects for a total of 6 males in Protocol 2. The submaximal testing consisted of two experimental visits: 45 minutes at a given percentage of their control maximum workload in control and 45 minutes at a given percentage of their control maximum workload in the nitrate condition. A sample submaximal protocol is shown in Figure 1.

Immediately upon arrival to the lab on a testing day, subjects rinsed with three separate 70ml amounts of either mouthwash (control) or water (condition). They then ingested 70ml of Beet It Sport Shot. After ingesting the beetroot juice, subjects rested in a comfortable position without instrumentation. After 60 minutes, subjects were instrumented with a mask to measure indirect calorimetry, a heart rate monitor, and a blood pressure cuff. The subjects then rested supine on a bed for 45 minutes before transferring to the cycle ergometer. After transfer (5 minutes), each subject completed a five-minute warm-up and then 45 minutes of submaximal exercise at a given workload determined by a certain percentage of their VO₂max in a given condition. Following the test, each subject completed a five-minute cool-down and was given five minutes to rest without the mask. Subjects then transitioned back to the bed and remained supine for the next 60 minutes to determine EPOC. Resting, post-exercise measures were taken to determine VO₂, heart rate, and blood pressure.

Indirect calorimetry was performed with a Parvo Metabolic Cart (Parvo Medics, Sandy, UT) after standard manufacturer calibration. These data yielded oxygen consumption and energy expenditure. The coefficient of variation of repeated sampling for oxygen consumption within the laboratory was 3.9%. Blood pressure was determined using the Datascope Passport 2 Patient Monitor (Datascope, Chicago, IL) during rest and manually using a stethoscope and sphygmomanometer during exercise (by same researcher). Heart rate was measured using a Polar H7 Bluetooth Smart Chest Transmitter (Polar Electro, Lake Success, NY).

Statistical Analysis

 VO_2 max, energy expenditure, and workload values were compared using paired t-tests to determine statistical significance, and the p value was set at .05. Standard error was also calculated for each average.

RESULTS

Maximal Testing: Four subjects' data were included in analysis (n=4). Both pre- and postexercise resting mean arterial pressures were reduced 1-2 mm Hg in the nitrate condition. There was no difference in maximum workload between conditions, shown in Table 2.

Pre-exercise energy expenditure showed no significant change in average energy expenditure between the nitrate condition and control, represented in Table 3 (control: 53.3±13.5 kcal; nitrate:

48.3 \pm 13.6 kcal, p=0.80). Average VO₂max of subjects (n=4) in the control condition was 34.2 \pm 3.9 ml/kg/min and 31.7 \pm 4.4 ml/kg/min in the nitrate condition (p=0.67), as shown in Figure 2.

Subject	Control	Nitrate	
4	3.5 kp	3.5 kp	
8	4.0 kp	4.0 kp	
9	4.5 kp	4.5 kp	
11	4.0 kp	4.0 kp	

Table 2. Maximum workloads reached by each subject during maximal trials in both control and nitrate conditions.

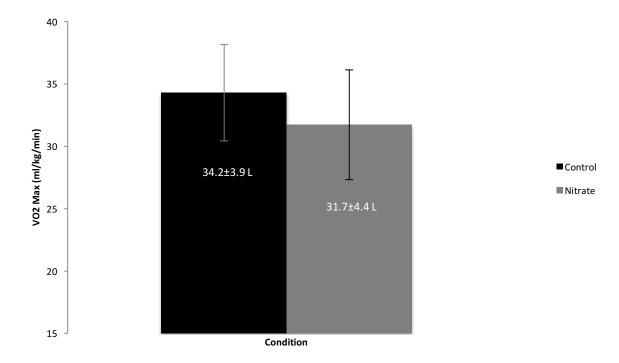


Figure 2. Average VO₂max. Average VO₂max of subjects in control and nitrate conditions.

As shown in table 3, there was no significant change in average energy expenditure during exercise (control: 51.6 ± 8.6 kcal; nitrate: 52.0 ± 9.2 kcal, p=0.97) or in average post-exercise energy expenditure between the nitrate condition and control (control: 136.5 ± 14.4 kcal; nitrate: 113.3 ± 18.2 kcal; p=0.36).

Table 3. Maximal exercise tests- energy expenditure pre-, during and post-maximal exercise.

	PRE-EXERCISE		DURING EXERCISE		POST-EXERCISE	
Subject	Control EE	Nitrate EE	Control EE	Nitrate EE	Control EE	Nitrate EE
	(kcal)	(kcal)	(kcal)	(kcal)	(kcal)	(kcal)
4	62.8	64.0	47.0	50.9	137.6	135.0
8	13.1	16.7	31.9	26.6	95.5	67.4
9	66.2	35.5	73.2	62.3	158.8	102.1
11	71.3	77.1	54.1	68.1	154.1	148.7
Mean ± SEM	53.3 ± 13.5	48.3 ± 13.6	51.6 ± 8.6	52.0 ± 9.2	136.5 ± 14.4	113.3 ± 18.2

EE=energy expenditure; kcal=kilocalories, SEM=standard error of measurement.

A curve showing dynamic oxygen consumption throughout pre-exercise resting, maximal testing, and post-exercise resting is shown in Figure 3. The measures of VO₂max are represented here as well, and the elevated rate of oxygen consumption (EPOC) during the control and nitrate conditions throughout the entirety of the post-exercise resting period.

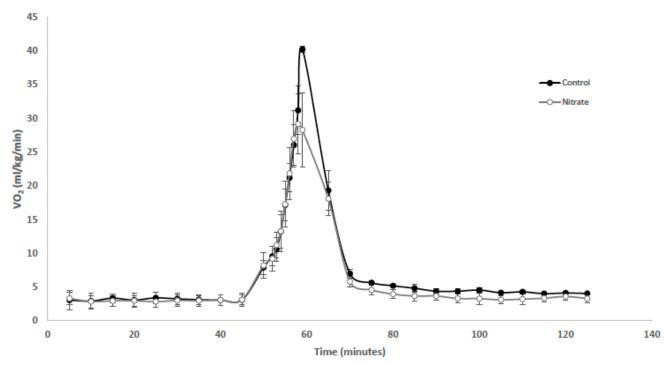


Figure 3. Maximal exercise dynamic oxygen consumption. Average dynamic oxygen consumption throughout the entirety of the maximal exercise testing bouts.

Submaximal Testing: Six subjects' data were included in analysis (n=6). Both pre- and postexercise resting mean arterial pressures were reduced 1-3 mm Hg in the nitrate condition. No significant change was seen in average total pre-exercise energy expenditure between the nitrate condition and control condition as shown in Table 4 (control: 71.3.43±6.7 kcal; nitrate: 72.1±11.2 kcal; p=.95). Also shown in Table 4, no change was seen in energy expenditure during prolonged submaximal exercise (control: 435.2 ± 75.0 , nitrate: 447.4 ± 70.8 kcal, p=0.91). During exercise, no significant change in VO₂ was seen between the nitrate condition and control, shown in Figure 4.

No change was seen in average total post-exercise energy expenditure between the nitrate condition and control as shown in Table 4 (control: 116.1 ± 12.8 kcal, nitrate: 119.3 ± 15.5 kcal; p=0.88).

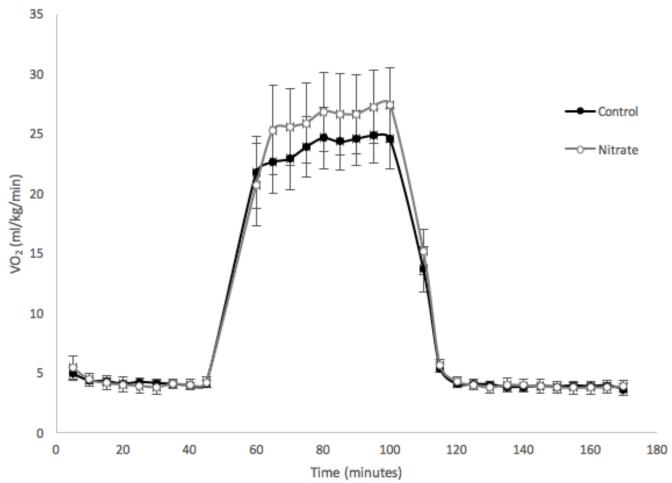


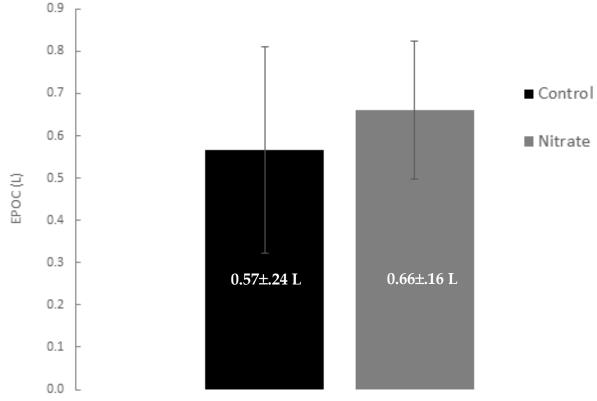
Figure 4. Submaximal exercise dynamic oxygen consumption. Average dynamic oxygen consumption throughout the entirety of the submaximal exercise testing bouts.

Table 4. Submaximal exercise tests- energy expenditure pre-, during and post-submaximal exercise.

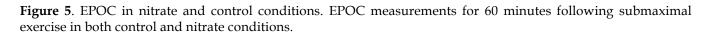
		0/ 1	1 /	0 1		
	PRE-EX	ERCISE	DURING	EXERCISE	POST-EX	XERCISE
Subject	Control EE	Nitrate EE	Control EE	Nitrate EE	Control EE	Nitrate EE
	(kcal)	(kcal)	(kcal)	(kcal)	(kcal)	(kcal)
1	93.0	99.3	781.9	677.8	163.0	163.4
2	83.6	92.5	372.1	207.3	139.9	146.2
3	79.3	87.7	433.0	593.6	117.9	134.2
4	61.7	65.0	363.5	403.8	103.0	107.2
7	59.2	63.3	424.2	478.3	97.8	108.8
8	50.7	25.0	236.7	323.5	75.3	55.9
Mean ± SEM	71.3 ± 6.7	72.1 ± 11.2	435.2 ± 75.0	447.4 ± 70.8	116.1 ± 12.8	119.3 ± 15.5

EE=energy expenditure; kcal=kilocalories, SEM=standard error of measurement.

As represented in Figure 5, EPOC was 0.57 ± 0.24 L in the control condition and 0.66 ± 0.16 L in the nitrate condition at the same workload (p=0.58). No data from the submaximal trials was significant.



Values represented as mean \pm SEM



DISCUSSION

In this study, VO_2 was measured in both nitrate and control conditions for submaximal and maximal bouts of exercise. Pre- and post-exercise values were measured in addition to those taken during the exercise.

Maximal Exercise: VO₂max has been shown to be attenuated following supplementation with beetroot juice (18). A lower VO₂max while at the same workload would indicate an improvement in exercise economy for that exercise bout when supplementing with beetroot juice. In our study, average VO₂max was unchanged in the nitrate condition when compared with control. Additionally, each subject reached the same workload during the maximal exercise tests in each condition. These data are inconclusive, and unable to support the findings that nitrate supplements in the form of beetroot juice lower oxygen consumption. EPOC was also unchanged in the nitrate condition. Had a lower rate of oxygen consumption been attained during exercise in the nitrate condition creating a smaller oxygen deficit, a lower rate would also be seen during post-exercise measurements, resulting in a lower total EPOC.

International Journal of Exercise Science

Submaximal Exercise: It has been shown that supplementation with beetroot juice may reduce the O_2 cost in moderate-intensity exercise while greatly attenuating VO_2 in maximal trials (3). In more recent studies, it has been shown that while beetroot juice lowers VO_2 during maximal exercise, there is no clear effect of nitrate supplementation on submaximal or endurance exercise (4, 8). In the current study, the submaximal trials showed no difference between conditions; VO_2 was unchanged in nitrate condition as compared to the control condition. Energy expenditure was also unchanged in the nitrate condition. These results showed no significant difference, supporting the finding that there is no real effect during submaximal exercise. Due to an unchanged VO_2 during submaximal exercise in the nitrate condition, EPOC was also unchanged in this condition.

Supplementation Application: When considering whether supplementation is a desirable strategy, the overall goals must be taken into consideration. In the case of a highly fit athlete, lower VO₂ with supplementation (as we observed during maximal exercise) may be beneficial, as it can suggest greater metabolic economy. However, for an untrained person, as were our subjects, often improved economy is not desirable. For example, if someone is engaging in exercise as a means of creating an energy deficit to promote weight loss, decreased VO₂ and therefore energy expenditure would be disadvantageous. Exercise programs for weight-loss often consist of prolonged submaximal exercise and here, unlike some other previous studies (18), we do not show a diminished VO₂ response, nor a diminished EPOC, with nitrate supplementation. Thus, it appears that the present data do not argue against supplementation used in this study was composed of sedentary-to-moderately active individuals. To date, various studies have shown little to no effect of beetroot supplementation in populations of well-trained athletes (8, 29, 23). Thus, the particular population as well as the goals should also be taken into account when considering supplementation.

Experimental Considerations: One factor to consider in the current study is supplementation efficacy and the lack of plasma nitrate values due to the technical difficulty of these types of measures. We did not collect blood samples, but believed the supplementation to be effective due to changes reflected in a decrease in blood pressure (Δ 1-3 mm Hg) in pre- and post-exercise rest periods. Additionally, previously this same dose of concentrated beet root juice has been shown to significantly increase plasma nitrate levels (26). This study used a mouthwash rinse as the control instead of nitrate-depleted beetroot juice. This method has been shown to inhibit the physiological effects of nitrite, and further nitric oxide, derived from the oral reduction of nitrates (19). Additionally, while a larger dose of beetroot juice may result in a larger ergogenic effect (16), the amount used in this study reflected the product that is sold commercially for health and fitness benefits.

Another possible factor of impact in this study could be dietary habits. We did not require subjects to keep a food log, but we set guidelines for diet within a 12-hour window of testing, including the prohibition of mouthwash, alcohol, and caffeine. Within 4 hours, no ingestion of

food was allowed. However, when looking specifically at EPOC, a minimal change in the amount of ingested nitrates could show a different effect.

Additionally, a few factors regarding the exercise tests could have had an impact on results. First, the subject population recruited in this study was very ethnically diverse. The mask used for instrumentation to measure indirect calorimetry fit each individual differently and did not create an effective seal with some of the subjects, whose data were omitted from analysis limiting the number of subjects included in the analysis. Further testing of a more homogenous set of subjects may yield more accurate results. Further, an electronically-braked ergometer was not used for testing. Although subjects were verbally encouraged to maintain a specific cadence during testing and a metronome was set at the cadence with which they had to match, some variation in revolutions per minute (rpm) occurred throughout.

Lastly, this study was of a small scale and pilot in nature. Some of our statistical analyses were underpowered (0.2-0.3) and thus we cannot completely ensure that we did not make a type II error in our analyses. However, similar studies have previously utilized small number of subjects and observed significant differences. Thus, we do not believe that our small subject number fully explains our lack of an observed effect of nitrate supplementation.

In conclusion, this pilot study indicates the use of beetroot juice as an ergogenic aid in individuals who are young, healthy, and sedentary-to-moderately active yields no change in VO₂max nor energy expenditure during bouts of maximal-effort exercise. Additionally, the supplement has no effect in submaximal exercise. Supplementing with beetroot juice may provide benefit for those who are elite and highly trained to increase exercise efficiency, but not for individuals who are only moderately active or seeking weight loss.

ACKNOWLEDGEMENTS

Thank you to the University of Dayton Honors Program, more specifically, the Berry Summer Thesis Institute, and the University of Dayton Office for Research for providing the means to complete this study.

REFERENCES

1. Bahr R, Ingnes I, Vaage O, Sejersted OM, Newsholme EA. Effect of duration of exercise on excess postexercise O2 consumption. J Appl Physiol 62(2): 485-490, 1987.

2. Bahr R, Sejersted OM. Effect of feeding and fasting on excess postexercise oxygen consumption. J Appl Physiol 71(6): 2088–2093, 1991.

3. Bailey SJ, Winyard P, Vanhalato A, Blackwell JR, Dimenna FJ, Wilkerson DP, Tarr J, Benjamin N, Jones AM. Dietary nitrate supplementation reduces the O2 cost of low-intensity exercise and enhances tolerance to high-intensity exercise in humans. J Appl Physiol 107(4): 1144-1155, 2009.

4. Betteridge S, Bescos R, Martorell M, Pons A, Garnham AP, Stathis CC, McConell GK. No effect of acute beetroot juice ingestion on oxygen consumption, glucose kinetics or skeletal muscle metabolism during submaximal exercise in males. J Appl Physiol 120(4): 391-398, 2016.

```
International Journal of Exercise Science
```

5. Børsheim E, Bahr R. Effect of exercise intensity, duration and mode on post-exercise oxygen consumption. Sports Med, 33(14): 1037-1060, 2003.

6. Børsheim E, Kien CL, Pearl WM. Differential effects of dietary intake of palmic acid and oleic acid on oxygen consumption during and after exercise. Metabolism 55(9): 1215–1221, 2006.

7. Cermak NM, Gibala MJ, van Loon LJ. Nitrate supplementation's improvement of 10-km time-trial performance in trained cyclists. Int J Sport Nutr Exerc Metab 22(1): 64-71, 2012.

8. Cermak NM, Res P, Stinkens R, Lundberg JO, Gibala MJ, van Loon LJ. No improvement in endurance performance after a single dose of beetroot juice. Int J Sport Nutr Exerc Metab 22(6): 470–478, 2012.

9. Clementi E, Nisoli E. Nitric oxide and mitochondrial biogenesis: A key to long-term regulation of cellular metabolism. Comp Biochem Physiol A Mol Integr Physiol 142(2): 102-110, 2005.

10. Ferretti G. Maximal oxygen consumption in healthy humans: theories and facts. Eur J Appl Physiol 114(10): 2007-2036, 2014.

11. Fletcher GF, Balady G, Blair SN, Blumenthal J, Caspersen C, Epstein S, Sivarajan Froelicher ES, Froelicher VF, Pina IL, Pollock ML. Statement on exercise: benefits and recommendations for physical activity programs for all Americans. A statement for health professionals by the Committee on Exercise and Cardiac Rehabilitation of the Council on Clinical Cardiology, American Heart Association. Circulation 94(4): 857-62, 1996.

12. Fukuba Y, Yano Y, Murakami H, Kan A, Miura A. The effect of dietary restriction and menstrual cycle on excess post-exercise oxygen consumption (EPOC) in young women. Clin Physiol 20(2): 165–169, 2000.

13. Gaesser GA, Brooks GA. Metabolic bases of excess post-exercise oxygen consumption: a review. Med Sci Sports Exerc 16(1): 29-43, 1984.

14. Go AS, Mozaffarian D, Roger VL, Benjamin EJ, Berry JD, Borden WB, Bravata DM, Dai S, Ford ES, Fox CS, Franco S, Fullerton HJ, Gillespie C, Hailpern SM, Heit JA, Howard VJ, Huffman MD, Kissela BM, Kittner SJ, Lackland DT, Litchtman JH, Lisabeth LD, Magid D, Marcus GM, Marelli A, Matchar DB, McGuire DK, Mohler ER, Moy CS, Mussolino ME, Nichol G, Paynter NP, Schreiner PJ, Sorlie PD, Stein J, Turan TN, Virani SS, Wong ND, Woo D, Turner MB, American Heart Association Statistics Committee and Stroke Statistics Subcommittee. Heart disease and stroke statistics--2013 update: a report from the American Heart Association. Circulation 127(1): e6-e245, 2013.

15. Gore CJ, Withers RT. The effect of exercise intensity and duration on the oxygen deficit and excess post-exercise oxygen consumption. Eur J Appl Physiol Occup Physiol 60(3): 169-174, 1990.

16. Hoon MW, Jones AM, Johnson NA, Blackwell JR, Broad EM, Lundy B, Rice AJ, Burke LM. The Effect of Variable Doses of Inorganic Nitrate-Rich Beetroot Juice on Simulated 2000-m Rowing Performance in Trained Athletes. Int J Sports Physiol Perform 9(4): 615-620, 2014.

17. Hoppeler H, Weibel ER. Limits for oxygen and substrate transport in mammals. J Exp Biol 201(8): 1051-1064, 1998.

18. Jones AM, Bailey SJ, Vanhalato A. Dietary nitrate and O(2) consumption during exercise. Med Sport Sci 59: 29-35, 2012.

19. Kapil V, Haydar SM, Pearl V, Lundberg JO, Weitzberg E, Ahluwalia A. Physiological role for nitrate-reducing oral bacteria in blood pressure control. Free Radic Biol Med 55: 93-100, 2013.

20. Larsen FJ, Ekblom B, Sahlin K, Lundberg JO, Weitzberg E. Effects of dietary nitrate on blood pressure in healthy volunteers. N Engl J Med 355(26): 2792-2793, 2006.

21. McKnight GM, Smith LM, Drummond RS, Duncan CW, Golden M, Benjamin N. Chemical synthesis of nitric oxide in the stomach from dietary nitrate in humans. Gut 40(2): 211-214, 1997.

22. Nisoli E, Falcone S, Tonello C, Cozzi V, Palomba L, Fiorani M, Pisconti A, Brunelli S, Cardile A, Francolini M, Cantoni O, Carruba MO, Moncada S, Clementi E. Mitochondrial biogenesis by NO yields functionally active mitochondria in mammals. Proc Natl Acad Sci U S A 101(47): 16507-16512, 2004.

23. Peacock O, Tjonna AE, James P, Wisloff U, Welde B, Bohlke N, Smith A, Stokes K, Cook C, Sandbakk O. Dietary nitrate does not enhance running performance in elite cross-country skiers. Med Sci Sports Exerc 44(11): 2213–2219, 2012.

24. Sedlock DA. The effect of acute nutritional status on postexercise energy expenditure. Nutr Res 11(7): 735–742, 1991.

25. Sedlock DA, Fissinger JA, Melby CL. Effect of exercise intensity and duration on postexercise energy expenditure. Med Sci Sports Exerc 21(6): 662-666, 1989.

26. Shepherd AI, Wilkerson DP, Dobson L, Kelly J, Winyard PG, Jones AM, Benjamin N, Shore AC, Gilchrist M. The effect of dietary nitrate supplementation on the oxygen cost of cycling, walking performance, and resting blood pressure in individuals with chronic obstructive pulmonary disease: A double blind placebo controlled, randomized control trial. Nitric Oxide 48: 31-37, 2015.

27. Shoemaker JK, Hailwill JR, Hughson RL, Joyner MJ. Contributions of acetylcholine and nitric oxide to forearm blood flow at exercise onset and recovery. Am J Physiol 273(5 Pt 2): H2388-H2395, 1997.

28. Whitfield J, Ludzki A, Heigenhauser GJ, Senden JM, Verdijk LB, van Loon LJ, Spriet LL, Holloway GP. Beetroot juice supplementation reduces whole body oxygen consumption but does not improve indices of mitochondrial efficiency in human skeletal muscle. J Physiol 594(2): 421-435, 2016.

29. Wilkerson DP, Hayward GM, Bailey SJ, Vanhatalo A, Blackwell JR, Jones AM. Influence of acute dietary nitrate supplementation on 50 mile time trial performance in well-trained cyclists. Eur J Appl Physiol 112(12): 4127–4134, 2012.

