Journal of the American Heart Association

ORIGINAL RESEARCH

Parent and Physician Understanding of Prognosis in Hospitalized Children With Advanced Heart Disease

Emily Morell, MD; Mary Katherine Miller, BSN; Minmin Lu, MS; Kevin G. Friedman, MD; Roger E. Breitbart, MD; Jeffrey R. Reichman, BA; Julie McDermott, BSN, RN, CCRN; Lynn A. Sleeper, ScD; Elizabeth D. Blume, MD

BACKGROUND: The unpredictable trajectory of pediatric advanced heart disease makes prognostication difficult for physicians and informed decision-making challenging for families. This study evaluated parent and physician understanding of disease burden and prognosis in hospitalized children with advanced heart disease.

METHODS AND RESULTS: A longitudinal survey study of parents and physicians caring for patients with advanced heart disease age 30 days to 19 years admitted for ≥7 days was performed over a 1-year period (n=160 pairs). Percentage agreement and weighted kappa statistics were used to assess agreement. Median patient age was 1 year (interquartile range, 1–5), 39% had single-ventricle lesions, and 37% were in the cardiac intensive care unit. Although 92% of parents reported understanding their child's prognosis "extremely well" or "well," 28% of physicians thought parents understood the prognosis only "a little," "somewhat," or "not at all." Better parent-reported prognostic understanding was associated with greater preparedness for their child's medical problems (odds ratio, 4.7; 95% Cl, 1.4–21.7, *P*=0.02). There was poor parent–physician agreement in assessing functional class, symptom burden, and likelihood of limitations in physical activity and learning/behavior; on average, parents were more optimistic. Many parents (47%) but few physicians (6%) expected the child to have normal life expectancy.

CONCLUSIONS: Parents and physicians caring for children with advanced heart disease differed in their perspectives regarding prognosis and disease burden. Physicians tended to underestimate the degree of parent-reported symptom burden. Parents were less likely to expect limitations in physical activity, learning/behavior, and life expectancy. Combined interventions involving patient-reported outcomes, parent education, and physician communication tools may be beneficial.

Key Words: communication ■ congenital heart disease ■ heart failure ■ pediatrics ■ prognosis ■ quality of life

ignificant medical and surgical advances have resulted in a growing population of children surviving longer with advanced heart disease (AHD).¹⁻³ Despite these improvements, the morbidity for this population remains high,⁴⁻⁸ and these children may face major neurodevelopmental challenges that affect quality of life.^{9,10} Studies to evaluate parent understanding of prognosis for children with AHD have been limited. However, prognostic awareness has been found to critically inform parental decision-making in the pediatric oncology population.¹¹⁻¹³ Shared

decision-making between parents and physicians should ideally occur in the context of concordant understanding of the child's prognosis. Although the data are limited, previous studies have identified discrepancies between parent and physician expectations about prognosis, 14,15 poor preparedness of pediatric cardiologists in predicting life expectancy, 15 and significant variability in communication with families of children with heart disease. 16-19

The existing literature demonstrates a need for improvement in parent-physician communication,

Correspondence to: Elizabeth D. Blume, MD, Department of Cardiology, Boston Children's Hospital, 300 Longwood Ave, Boston, MA 02115. E-mail: elizabeth.blume@cardio.chboston.org

Supplementary Material for this article is available at https://www.ahajournals.org/doi/suppl/10.1161/JAHA.120.018488 For Sources of Funding and Disclosures, see page 10.

© 2021 The Authors. Published on behalf of the American Heart Association, Inc., by Wiley. This is an open access article under the terms of the Creative Commons Attribution-NonCommercial-NoDerivs License, which permits use and distribution in any medium, provided the original work is properly cited, the use is non-commercial and no modifications or adaptations are made.

JAHA is available at: www.ahajournals.org/journal/jaha

CLINICAL PERSPECTIVE

What Is New?

- This is the first study to evaluate and compare parent and physician understanding of disease burden and prognosis in hospitalized children with cardiac disease.
- Parents were less likely than physicians to expect limitations in physical activity, learning/behavior, and life expectancy.
- Physicians underestimate the degree of parentreported symptom burden.

What Are the Clinical Implications?

- The present study identified gaps in communication between parents and physicians regarding key areas of disease status and prognosis.
- Combined interventions involving patientreported outcomes, parent education, and physician communication tools may be beneficial in improving parent-physician shared understanding.

Nonstandard Abbreviations and Acronyms

AHD advanced heart disease

especially related to patient disease burden and prognosis. However, in order to inform the development of interventions to improve communication in this specific population, additional data are needed regarding how parents understand their child's disease and how this compares with physicians. The objective of this study was 2-fold: (1) to assess parental understanding of disease burden and prognosis; and (2) to evaluate agreement between parents and physicians regarding key aspects of disease burden and prognosis, including symptom burden, likelihood of future limitations in physical activity and learning, and life expectancy. We hypothesized that parents would tend to perceive greater symptom burden as compared with physicians, and would be less likely to expect limitations in future abilities and lifespan.

METHODS

The data that support the findings of this study are available from the corresponding author upon reasonable request.

Study Design

This is a longitudinal survey study of parents and physicians caring for patients admitted with primary

cardiac diagnoses between March 2018 and March 2019 at a single large pediatric heart center. Patient characteristics including demographic and clinical variables were collected by retrospective chart review. The Boston Children's Hospital Institutional Review Board approved the study protocol and survey instrument.

Survey Development and Pilot Phase

The Survey about Caring for Children with Heart Disease (Table S1) was adapted from this group's original bereavement survey of parents of children who died of AHD,²⁰ which was implemented in a cross-sectional study of parents of children at 2 large pediatric cardiac centers. The original instrument was pretested to assess content, wording, response burden, cognitive validity, and willingness to participate. The Survey about Caring for Children with Heart Disease was further adapted following input from additional focus groups (including nurses, social workers, physicians, and child life specialists) as well as input from several parents of children with AHD. Questions were primarily closed ended and based on 4-point or 5-point Likert scales. The survey addressed the following domains: symptoms, quality of life, understanding of prognosis, quality of care, and communication. The survey and associated documents were also professionally translated into Spanish. All Spanish-speaking patients were approached with an in-person or video-based Spanish interpreter. The Survey about Caring for Children with Heart Disease Physician Survey (Table S2) was developed to include matched questions related to perceptions about patient quality of life, prognostication, and communication.

Participants

Eligible participants included parents and physicians of patients age ≥ 30 days and ≤ 19 years admitted for ≥ 7 days to the general cardiology ward or cardiac intensive care unit with a diagnosis of AHD, defined as the following: single ventricle physiology, pulmonary vein stenosis, pulmonary hypertension or any cardiac diagnosis plus 1 or more of the following: length of stay > 30 days, mechanical circulatory support, mechanical ventilation > 14 days, ≥ 3 admissions in past year, or listed for heart transplant (Table 1). Parents were excluded if they could not complete the survey in either English or Spanish.

Parents were approached consecutively in person for potential enrollment. The survey was explained in detail and a study letter was provided. Trained research staff administered the surveys in person via iPads. The study iPads were password-protected, encrypted, and stored in a locked office. A link to the physician survey was then emailed to the provider who

Table 1. Study Inclusion Criteria

- Age ≥30 d and ≤19 y
- Admitted for ≥7 d to cardiology ward or cardiac intensive care unit
- · At least 1 of the following:
 - Single ventricle physiology
 - Pulmonary vein stenosis
 - Pulmonary hypertension
 - Length of stay >30 d and any cardiac diagnosis
 - Mechanical circulatory support and any cardiac diagnosis
 - Mechanical ventilation >14 d and any cardiac diagnosis
 - >3 admissions in past year and any cardiac diagnosis
 - Listed for heart transplant

the parent identified as the person from whom they received most of their information about their child's heart disease. Although parents most often identified a physician, in 4 cases they identified a nurse practitioner, who was included as "physician" in this study. Consent to participate in the study was assumed if a parent or physician chose to complete the survey. Both a parent and physician must have completed the survey in order for the patient to be included in the final study sample. Medical record review was performed by trained study team members utilizing a standardized algorithm. Cardiac diagnostic information was reviewed by the primary investigator (EDB). A response to at least 50% of survey questions was required in order to be included.

Data Management and Statistical Analysis

Survey responses were recorded in Research Electronic Data Capture (REDCap), a secure deidentified, password-protected database.²¹ Each patient was assigned a unique study number. Corresponding parent and physician surveys were coded accordingly. Autovalidations and queries were incorporated into the database. Research investigators then reviewed and verified the data for accuracy and completeness. Statistical analyses were performed using SAS version 9.4 (SAS Institute, Inc., Cary, NC). Associations were examined using the Fisher exact test, χ^2 test, and Mantel-Haenszel test for linear trend. Descriptive statistics of parents and physicians are reported separately as percentage of the total responding to specific questions. When parent-physician responses were compared, percentage agreement with exact 95% Cls was used to report concordance between parent and physician pairs. The percentage of parent-physician pairs with "major disagreement," which was defined as having answers at opposite ends of the survey response scale, was also calculated. For questions that were administered as a 5-point Likert Scale, percentage agreement and major disagreement were analyzed using a collapsed 3-point Likert scale. Functional classification standard 4-point scales were analyzed in their original form. Weighted kappa statistics were also estimated to evaluate agreement between parents and

Table 2. Patient Demographic and Clinical Characteristics

Characteristic	N=160
Demographic	
Age at enrollment, y	
<2	87 (54%)
2–11	55 (34%)
>11	18 (11%)
Female	76 (48%)
Patient location	
Cardiology ward	101 (63%)
Cardiac intensive care unit	59 (37%)
Diagnosis	
Primary cardiac diagnosis	
Single ventricle lesion	63 (39%)
Other congenital heart disease	46 (29%)
Pulmonary hypertension	19 (12%)
Pulmonary vein stenosis	14 (9%)
Heart transplant recipient	9 (6%)
Cardiomyopathy	9 (6%)
Age at diagnosis	
Prenatal	105 (67%)
First week of life	35 (22%)
>6 mo of age	18 (11%)
Genetic syndrome present	36 (23%)
Burden of disease	
Catheterization and/or surgery during hospitalization	138 (86%)
Awaiting heart transplant	12 (8%)
Length of stay at enrollment, d	13 (9–31)
Total length of hospitalization in which survey occurred, d	35 (16–57)
Remained inpatient 1 mo after survey completion	45 (28%)
Death during hospitalization	10 (6%)
Days of hospitalization in past year	30 (13–47)

Displayed as n (%) or median (interquartile range).

physicians. Univariate logistic regression models were used to examine the association between patient characteristics and parent-reported outcomes. A *P* value of <0.05 was considered statistically significant.

RESULTS

Of the 178 parents approached for inclusion, 18 either declined to participate or did not complete at least 50% of the survey questions. A total of 160 parent—physician pairs were analyzed.

Patient Characteristics

Patient characteristics are summarized in Table 2. The median patient age at parent enrollment was 1 year (range, 30 days-19 years; interquartile range [IQR],

Table 3. Parent Characteristics

Characteristic	N=160
Age, y	34 (29–39)
Relationship to patient*	
Mother	130 (81%)
Father	27 (17%)
Race	
White	115 (72%)
Black	12 (8%)
Asian	7 (4%)
Other [†] /unknown	23 (14%)
Ethnicity, Hispanic/Latino	29 (19%)
Highest level of education	
Less than high school	8 (5%)
High school	49 (32%)
College	67 (44%)
Graduate school	30 (19%)
Married or living with partner	114 (75%)

Results displayed as n (%) or median (interquartile range).

1–5 years) with the majority of patients (54%) <2 years of age. Just over a third (37%) of patients were in the cardiac intensive care unit at the time of survey. Primary cardiac diagnoses included single ventricle lesions (39%), other congenital heart disease (29%), pulmonary hypertension (12%), pulmonary vein stenosis (9%), and cardiomyopathy/heart transplant (11%). Twenty-three percent of patients were known to have a genetic syndrome. Median length of stay at study enrollment was 13 days (range, 7–91; IQR 9–31 days) and almost all patients (86%) had undergone a cardiac surgery or catheterization during the survey hospitalization. The median total length of hospitalization in

Table 4. Physician Characteristics

Characteristic	N=50	
Years in practice	19 (13–27)	
Years in practice at study institution	11.5 (6–20)	
Physician type		
Cardiologist	29 (58%)	
General cardiology	9	
Cardiac imaging	10	
Heart failure/transplant	5	
Interventional cardiology	2	
Other	3	
Cardiac intensivist	5 (10%)	
Cardiac surgeon	6 (12%)	
Other	10 (20%)	

Results displayed as n (%) or median (interquartile range).

which the survey occurred was 35 days (range, 7–374; IQR, 16–57). Eight percent of patients were awaiting heart transplant at time of enrollment and 6% died during the survey hospitalization. Patients had a median of 30 days of hospitalization at the study institution in the past year.

Parent Characteristics

Parent characteristics are summarized in Table 3. Of the 160 parents, 81% were mothers, 63% had at least a college level education, 72% were White, and 19% identified as Hispanic/Latino.

Median parental age was 34 years (range, 17–56; IQR, 29–39). Seventy-five percent were married or living with partners.

Physician Characteristics

Physician characteristics are summarized in Table 4. The 50 participating physicians included cardiologists (58%), cardiac intensivists (10%), cardiac surgeons (12%), and other providers (20%). Cardiologist subspecialties included general cardiology (39%), cardiac imaging (34%), heart failure/transplant (17%), and interventional cardiology (7%). Physicians had a median of 19 years in practice (range, 2–44, IQR, 13–27).

Perceived Understanding of Prognosis

When asked how well they understood their child's prognosis (defined as "the likely course of your child's heart disease"), parents reported that they understood their child's prognosis "extremely well" (54%), "well" (38%), "somewhat" (8%), or "not at all" (<1%) (Figure 1). Parents of children who had undergone cardiac surgery before survey administration during the admission were significantly less likely to report understanding their child's prognosis compared with those who had not undergone cardiac surgery (83% versus 95% reported understanding prognosis "well" or "extremely well," P=0.016). There were no other significant associations between patient characteristics and parent-reported understanding of prognosis.

Fifty-seven percent of parents reported worrying that their child will get sicker "a lot" or "all of the time." Compared with physicians, parents more often reported that day-to-day management of their child's heart condition affected their ability to discuss prognosis "a great deal" or "a lot" (33% versus 14%). Twenty-eight percent of parents reported feeling that the care team knew something about the child's prognosis that they did not and 67% of parents answered "Yes" when asked if they would have liked to know more about their child's prognosis.

When asked how well they felt parents understood their child's prognosis, 72% of physicians selected

^{*}Two surveys were completed by both parents and 1 did not specify parental role.

[†]Participants wrote in Latino or Hispanic (14), Asian Indian (1), Middle Eastern (1), Brazilian (1), Spanish Spain (1), or did not specify (5).

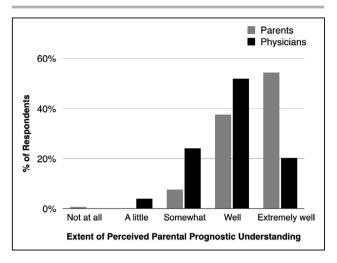


Figure 1. Parent and physician perception of parental prognostic understanding based on responses to: Parent: "How well do you feel that you understand the likely course of your child's heart disease (ie, prognosis)?"; Physician: "How well do you think this patient's family understands their child's prognosis?".

Although 92% of parents reported that they understood their child's prognosis "extremely well" or "well," 28% of physicians thought that parents understood the prognosis only "a little" or "somewhat." No physicians selected "Not at all."

"extremely well" or "well" (Figure 1). When asked to what extent their expectations for prognosis aligned with that of their child's care team, 73% of parents felt that they aligned "a great deal" or "a lot." Similarly, when physicians were asked, 71% felt that their expectations aligned "a great deal" or "a lot" with those of the parents.

When agreement with respect to understanding of prognosis was assessed between individual parent–physician pairs, 71.0% of pairs showed agreement (Table 5, Figure 2) and only 5 parents (3.2%, 95% CI, 1.1–7.4%) showed major disagreement with their physician counterparts. When there was disagreement, in general physicians underestimated the degree to which parents reported understanding their child's prognosis.

To assess the individual components that make up prognostic awareness, parents and physicians were

asked a series of questions related to preparedness, perceived likelihood of future limitations, and life expectancy. To understand perceptions of baseline disease burden, parents and physicians were asked to describe the child's current functional status and symptom burden.

Functional Status and Symptom Burden

Parents and physicians were asked to answer questions related to symptoms and perceived functional status of the child in the preceding week. In response to the question, "What describes your child's current functional status?," parents answered: I-no limitation (17%), II—slight limitation (43%), III—marked limitation (27%), and IV-unable to carry on any physical activity without discomfort (14%). Physicians classified the child's functional status as I, II, III, or IV based on either the Modified Ross Heart Failure Class (≤8 years of age) or New York Heart Association Functional Classification (>8 years of age): I (15%), II (45%), III (19%), and IV (21%). There was limited agreement (36.1%) between parents and physicians with regard to functional status (Table 5, Figure 2). Additionally, 6 parent-provider pairs demonstrated major disagreement (ie, 1 selected functional class I when the other selected class IV) (4.2%, 95% Cl, 1.5-8.8). Parent/physician agreement with respect to functional status was higher in parents with education beyond high school compared with high school or less (43% versus 20% agreement, P=0.006). There was no association with parent age.

Participants were asked, "Overall, in the past week, to what degree do you feel your/the child is experiencing symptoms related to his/her heart condition?" Just over half of both parents and physicians (56% and 52%, respectively) selected "a great deal" or "a lot" of symptoms. However, there was limited agreement (45.0%) between individual parent–physician pairs regarding degree of symptom burden (Table 5, Figure 2). Moreover, 27 parent–physician pairs (18.1%, 95% CI, 12.2–25.3%) demonstrated major disagreement. When there was disagreement, in general physicians

Table 5. Parent-Physician Agreement in Key Survey Domains

Survey Domain	% Agreement	95% CI	К	P Value
Parental understanding of prognosis	71.0	63.6–78.4	0.12*	0.035
Patient functional status	36.1	28.3-44.5	0.17	0.003
Patient symptom burden	45.0	36.8-55.3	0.13	0.051
Parental preparedness for child's medical problems	51.0	43.4-59.8	0.14	0.017
Likelihood of limitations in physical activity	47.7	39.6–55.9	0.30	<0.001
Likelihood of limitations in learning/behavior	27.3	20.4-35.2	-0.15	0.013
Likelihood of needing lifelong interventions	77.9	70.5-84.2	0.70	<0.001
Patient life expectancy	41.3	33.0-50.0	0.24	<0.001
Patient inpatient status at 1 mo	61.3	51.2–70.9	0.45	<0.001

^{*}Kappa statistic is unreliable (paradoxically low in presence of high agreement) when the distribution of responses is highly imbalanced.

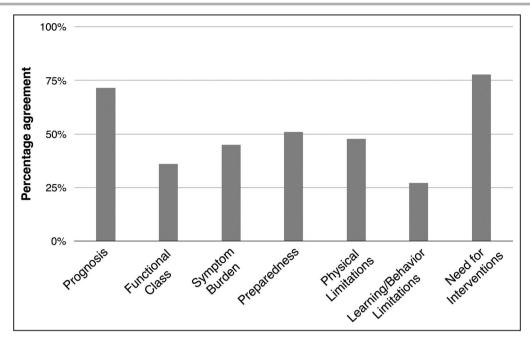


Figure 2. Percentage agreement between individual parent-provider pairs across survey domains.

For questions that were administered as a 5-point Likert Scale, percentage agreement was analyzed using a collapsed 3-point Likert scale. Functional class was analyzed in its original 4-point form. Parents and physicians demonstrated the most concordance with respect to parental understanding of prognosis and likelihood of need for cardiac interventions. The most limited agreement was observed with perception of functional class and likelihood of limitations in learning/behavior.

underestimated the degree of parent-reported symptom burden.

Parents who reported that their child had a functional class of III or IV were significantly more likely to report "a great deal" or "a lot" of symptom burden than parents whose child had a functional class of I or II (odds ratio [OR], 4.6; 95% CI, 2.2–9.5, P<0.001). Seventy-six percent of parents who reported that their child had worse functional class (III-IV) perceived "a great deal" or "a lot" of symptoms, compared with 40% of parents of children who reported that their child had a functional class of I or II.

Preparedness

Parents were asked to describe how well prepared they felt for the medical problems their child was experiencing at the time of survey completion. Parents reported feeling "very" (56%), "somewhat" (35%), "a bit" (8%), and "not at all" (1%) prepared. When asked to describe how prepared they perceived the parents to be, physicians reported: "very" (40%), "somewhat" (48%), "a bit" (9%), and "not at all" (3%). There was moderate individual agreement (51.0%) between how prepared the parents reported feeling and how prepared the providers perceived the parents to be (Table 5, Figure 2). Moreover, 17 parents demonstrated major disagreement with physicians (11.1%, 95% CI,

6.6–17.2%). In general, when there was disagreement, parents tended to report feeling more prepared than physicians thought they were.

Better parent-reported prognostic understanding was associated with greater parent preparedness ("very prepared" versus all other categories) for the medical problems their child was experiencing (OR, 4.7; 95% CI, 1.4–21.7, P=0.02). Fifty-nine percent of parents who reported understanding their child's prognosis "extremely well" or "well" reported feeling "very prepared" for the medical problems their child was experiencing, compared with 23% of parents with lower levels of prognostic understanding. There were no significant associations between patient characteristics and parental preparedness.

Likelihood of Future Limitations

Parents and physicians were asked to describe their expectations for the child's limitations in physical activity and learning/behavior and need for lifelong cardiac interventions. Parents and physicians reported that it was "very likely" for the child to have limitations in physical activity (34% of parents versus 63% of physicians), limitations in learning/behavior (36% of parents versus 63% of physicians), and need for lifelong interventions (50% of parents versus 65% of physicians). Individual parent–physician pairs were discordant with respect

to likelihood of limitations in physical activity (47.7% agreement) and learning/behavior (27.3% agreement) (Table 5, Figures 2 and 3). Parent–physician pairs demonstrated more concordance with respect to likelihood of needing lifelong interventions (77.9% agreement) (Table 5, Figures 2 and 3). In fact, this topic yielded the highest agreement between parents and physicians among all questions on the survey. Parent/physician agreement with respect to need for lifelong intervention was even higher in parents with education above high school compared with high school or less (87% versus 64% agreement, P=0.002). There was no association with parent age.

Life Expectancy

Parents and physicians were asked, "What is your current understanding of how long your child/this patient will live?" Many parents (46.6%) but few physicians (5.9%) expected their child/patient to have a normal life expectancy (Figure 4). Providers predicted survival of no more than "several years" for 39 subjects; for 22 (56%) of these, the parents expected a normal life span and/or survival into adulthood. There was discordance between individual parent–provider pairs (41.3% agreement, Table 5), with parents generally considering their child to have a longer life expectancy than the provider did.

Prediction of Inpatient Status at 1 Month

Parents and physicians were also asked how likely they thought it was that their child/patient would still be in the hospital 1 month from the survey date. In general, both parents and providers more accurately predicted which children would be out of the hospital than they predicted who would still be in hospital. At 1 month from the survey date, 45 (28.1%) of the 160 patients were still in the hospital. Parents and physicians who selected that it would be "very likely" for the child to remain inpatient (28.1% and 28.7%, respectively) were correct in 40% and 60% of cases, respectively. Parents and physicians who selected "not likely" (46.3% and 50.5%) were correct in 78% and 94% of cases, respectively. There was 61.3% agreement between parent and physician pairs (Table 5). When there was disagreement, in general parents believed that their child would be out of the hospital earlier than the physician did.

DISCUSSION

This is the first study to assess understanding of disease burden and prognosis among parents and providers caring for children with AHD. Significant discrepancies emerged between parents and physicians with respect to assessment of disease burden. In addition, although parents report that they understand

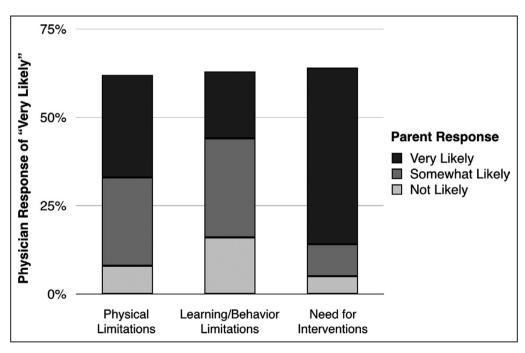


Figure 3. Parent and physician assessment of likelihood of limitations in physical activity and learning/behavior and likelihood of need for future cardiac interventions.

The *y*-axis is the percentages of physicians who selected "very likely" that the child would have limitations in physical activity and learning/behavior and "very likely" to need future interventions. Within each column is the percentage of parents of those patients who responded, "very likely," "somewhat likely," and "not at all likely" to the same questions. Compared with parents, physicians were more likely to expect limitations in physical activity and learning/behavior and more likely to expect that future interventions would be necessary.

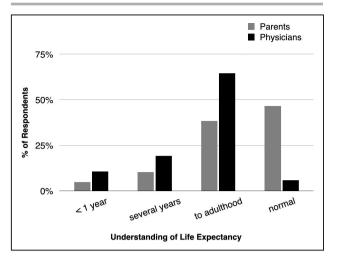


Figure 4. Parent and provider unpaired responses to the question "What is your current understanding of how long your child/this patient will live?".

Many parents (47%) but few physicians (6%) expected their child/patient to have a normal life expectancy.

prognosis well, discrepancies exist between parents and physicians caring for children with AHD with respect to understanding the individual components of prognosis, including life expectancy and likelihood of future limitations.

Prognostication is difficult for physicians and families caring for children with AHD,3,14 in part because of the unpredictable disease trajectory, 3,22 which often requires unanticipated intensive care unit stays²³ and frequent surgical or catheter-based interventions. A national survey of pediatric cardiologists revealed that the majority feel inadequately prepared to prognosticate life expectancy.¹⁵ Even when physicians do have an accurate understanding of prognosis, they may not effectively communicate this with the patient and family. Moreover, there is significant variability in communication with and counseling of families of children with heart disease with respect to diagnosis and prognosis. 16-19 Additionally, pediatric cardiologists' counseling approaches and overall demeanor have been shown to influence how parents perceive their child's chance of survival and their request for a second opinion.¹⁶ Given this, open communication and shared understanding between parents and physicians is critical to help parents prepare for the likelihood of intermittent decompensations, functional limitations, and need for reintervention.

Most parents reported that they understood their child's prognosis "well" or "extremely well." This could reflect that parents do indeed have a reasonably good understanding of prognosis but that prognosis itself is uncertain. Moreover, two thirds of parents reported that they would like more information about their child's prognosis. This is consistent with a prior study

demonstrating that parents of children with congenital heart disease would like to receive more education and counseling in the prenatal and newborn periods than cardiologists perceive is desired.¹⁷ Parents of children who had undergone cardiac surgery during the survey hospitalization reported significantly lower perceived understanding of prognosis. This may reflect that the day-to-day management of their child's heart condition in the postoperative period makes it difficult to focus on long-term prognosis. This reinforces the importance of having prognostic conversations at times of stability before scheduled interventions or acute decompensations. Paired parent-physician agreement regarding parent understanding of prognosis was better than concordance found in other survey areas. However, given that discrepancies were found between the 2 groups with respect to the individual components that make up prognostic awareness, parent-physician agreement with respect to overall parent prognostic understanding may be a poor indicator of their actual agreement on the factors that contribute to a child's long-term prognosis, life expectancy, and quality of life.

There was poor concordance between individual parent-physician pairs with respect to perception of disease burden. Physicians tended to underestimate the degree of parent-reported symptom burden. As survival for children with AHD has improved, there is greater focus on improving functional status and thereby quality of life. Children with cardiovascular disease have been demonstrated to have lower quality of life as compared with healthy children, and severity of cardiovascular disease tends to correspond with degree of limitation in quality of life.^{24,25} One study asked pediatric cardiac clinicians to review clinical summaries and predict health-related quality of life. They found poor agreement between individual clinicians as well as poor agreement between average clinician-predicted health-related quality of life scores and those reported by patients and parent-proxies.²⁶ Clinicians were generally noted to overestimate health-related quality of life compared with patients and parent-proxies, which is consistent with what we found in our study. Without patient-reported data in our current study, it was not possible to determine which group was more accurate in their assessment of disease burden. Studies from the pediatric oncology literature have demonstrated the feasibility and value of using patient-reported outcomes to assess health-related quality of life.^{27–29} A similar tool could be quite valuable if applied and studied in the pediatric cardiac population, especially if combined with parent and physician reports.

Parent preparedness for medical issues was also examined as a factor related to understanding of prognosis. We found that parents tended to report feeling more prepared than physicians thought they

were. Additionally, better parent-reported prognostic understanding was associated with greater parent preparedness ("very prepared" versus all other categories) for the medical problems their child was experiencing. This suggests that if we can improve parent understanding of prognosis, we can improve how prepared parents feel for the medical problems their child is facing. Compared with parents, physicians were more likely to perceive future limitations in all surveyed areas, including physical activity, learning/behavior, and need for lifelong cardiac-directed interventions. There was greatest agreement between the groups with respect to likelihood of needing interventions, which may reflect the focus on cardiac surgical and catheterization-based procedures in counseling of families, especially in the single-ventricle population where staged palliation is typically reviewed at time of prenatal diagnosis. Physicians may be more likely than parents to understand that frequent interventions will be associated with prolonged hospital stays and unforeseen complications, which may cause deconditioning and periods of missed school, thereby causing limitations in physical activity and learning/behavior.

Parents and physicians also demonstrated significant discordance with respect to life expectancy. Almost half of parents but only 6% of physicians expected the child to have a normal life expectancy. This discrepancy may reflect a greater focus during parent-physician interactions on more immediate issues related to patient care, rather than on long-term prognosis. Additionally, parents may be answering based on their hopes rather than true expectations. Data from future longitudinal studies would be useful to compare expected versus actual survival in this patient population. However, given that long-term survival data show significant limitations in life expectancy for many of the cardiac diagnoses included in this study. 30-37 there already appears to be room for improvement in communication of this information to families.

To assess short-term prognostic accuracy, parents and physicians were asked how likely they thought it would be for the child to remain in the inpatient setting 1 month from the survey date. Physicians were more accurate than parents in their prediction. When there was disagreement, parents were more likely to predict discharge before 1 month. This suggests that physicians are either not communicating their assessment of anticipated hospitalization duration, not communicating their assessment in a way that parents can understand, or that parental optimism/hope influences parents' prediction. A recent study in the pediatric oncology population demonstrated that parent prognostic accuracy was related to the way in which they value and receive prognostic information from physicians.³⁸ Most parents reported both "explicit" sources of prognostic information (ie, formal conversations at diagnosis) and "implicit" sources (ie, "a general sense of how my child's oncologist seems to feel my child is doing") to be informative. However, those who valued implicit information demonstrated lower (more optimistic) prognostic accuracy. Given these findings, the authors suggested that physicians incorporate explicit factual information about prognosis into their ongoing conversations with parents to improve parent understanding and avoid overly optimistic parental expectations.

There are several limitations to the present study. The sample was limited to a single institution and consisted of predominantly English-speaking White or Hispanic mothers. The inclusion criteria focused on hospitalized children with AHD only, making the functional status and symptom burden results difficult to generalize to an outpatient cardiology population. Just over half of children included in the study were under 2 years of age, which may influence generalizability. However, patient age was not found to be significantly associated with any parent-reported outcomes. Additionally, the study institution is a major referral center and we recognize that some patients may have received prior cardiac treatment elsewhere. Parents who are able and motivated to seek treatment at a second institution may have different perspectives compared with those who remain at a local center. Moreover, parents may receive counseling and prognostic information from multiple providers, which could influence their understanding of prognosis. The study is also subject to the limitations inherent to parent- and physician-reported measures. Lastly, univariate logistic regression models were used to examine the association between patient characteristics and parent-reported outcomes and therefore potential confounders were not assessed.

CONCLUSIONS

This is the first study to assess prognostic understanding among parents and physicians of children with AHD. Overall, our results identify gaps in communication between parents and physicians regarding key areas of disease status and prognosis. Parents and physicians caring for children with AHD differed in their perspectives regarding prognosis and disease burden. Physicians tended to underestimate the degree of parent-reported symptom burden. Parents were less likely than physicians to expect limitations in physical activity, learning/behavior, and life expectancy. Better parent-reported prognostic understanding was associated with greater reported preparedness for their child's medical problems. Combined interventions involving patient-reported outcomes, parent education, and physician communication tools may be beneficial.

ARTICLE INFORMATION

Received July 14, 2020; accepted November 23, 2020.

Affiliations

From the Division of Cardiology, Department of Pediatrics, Children's Hospital Los Angeles, Los Angeles, CA (E.M.); and Department of Cardiology, Boston Children's Hospital, Boston, MA (M.K.M., M.L., K.G.F., R.E.B., J.R.R., J.M., L.A.S., E.D.B.).

Acknowledgments

We thank the parents and providers who participated in this study for sharing their experiences and perspectives.

Sources of Funding

This work was supported by the Advanced Cardiac Therapies Research and Education Fund and the Dorothy and Howard Dulman Fund.

Disclosures

None.

Supplementary Material

Tables S1-S2

REFERENCES

- Rossano JW, Kim JJ, Decker JA, Price JF, Zafar F, Graves DE, Morales DLS, Heinle JS, Bozkurt B, Towbin JA, et al. Prevalence, morbidity, and mortality of heart failure-related hospitalizations in children in the United States: a population-based study. *J Card Fail*. 2012;18:459–470.
- Osterman MJK, Kochanek KD, MacDorman MF, Strobino DM, Guyer B. Annual summary of vital statistics: 2012–2013. *Pediatrics*. 2015;135:1115–1125. 10.1542/peds.2015-0434.
- Morell E, Moynihan K, Wolfe J, Blume ED. Palliative care and paediatric cardiology: current evidence and future directions. *Lancet Child Adolesc Health*. 2019;3:502–510.
- Oster ME, Lee KA, Honein MA, Riehle-Colarusso T, Shin M, Correa A. Temporal trends in survival among infants with critical congenital heart defects. *Pediatrics*. 2013;131:e1502–e1508.
- Newburger JW, Sleeper LA, Gaynor JW, Hollenbeck-Pringle D, Frommelt PC, Li JS, Mahle WT, Williams IA, Atz AM, Burns KM, et al. Transplant-free survival and interventions at 6 years in the SVR trial. Circulation. 2018;137:2246–2253.
- Laussen PC. Modes and causes of death in pediatric cardiac intensive care: digging deeper. Pediatr Crit Care Med. 2016;17:461–462.
- Morell E, Wolfe J, Scheurer M, Thiagarajan R, Morin C, Beke DM, Smoot L, Cheng H, Gauvreau K, Blume ED. Patterns of care at end of life in children with advanced heart disease. Arch Pediatr Adolesc Med. 2012;166:745–748.
- Lasa JJ, Gaies M, Bush L, Zhang W, Banerjee M, Alten JA, Butts RJ, Cabrera AG, Checchia PA, Elhoff J, et al. Epidemiology and outcomes of acute decompensated heart failure in children. Circ Heart Fail. 2020;13:e006101. DOI: 10.1161/CIRCHEARTFAILURE.119.006101.
- 9. Marino BS, Lipkin PH, Newburger JW, Peacock G, Gerdes M, Gaynor JW, Mussatto KA, Uzark K, Goldberg CS, Johnson WH, et al.; American Heart Association Congenital Heart Defects Committee, Council on Cardiovascular Disease in the Young, Council on Cardiovascular Nursing, and Stroke Council. Neurodevelopmental outcomes in children with congenital heart disease: evaluation and management: a scientific statement from the American Heart Association. Circulation. 2012;126:1143–1172.
- Newburger JW, Sleeper LA, Bellinger DC, Goldberg CS, Tabbutt S, Lu M, Mussatto KA, Williams IA, Gustafson KE, Mital S, et al. Early developmental outcome in children with hypoplastic left heart syndrome and related anomalies: the single ventricle reconstruction trial. *Circulation*. 2012;125:2081–2091.
- Mack JW, Cook EF, Wolfe J, Grier HE, Cleary PD, Weeks JC. Understanding of prognosis among parents of children with cancer: parental optimism and the parent-physician interaction. *J Clin Oncol*. 2007;25:1357–1362. DOI: 10.1200/JCO.2006.08.3170.
- Rosenberg AR, Orellana L, Kang TI, Geyer JR, Feudtner C, Dussel V, Wolfe J. Differences in parent-provider concordance regarding

- prognosis and goals of care among children with advanced cancer. *J Clin Oncol.* 2014;32:3005–3011. DOI: 10.1200/JCO.2014.55.4659.
- Mack JW, Cronin AM, Uno H, Shusterman S, Twist CJ, Bagatell R, Rosenberg A, Marachelian A, Granger MM, Glade Bender J, et al. Unrealistic parental expectations for cure in poor-prognosis childhood cancer. Cancer. 2020;126:416–424. DOI: 10.1002/cncr.32553.
- Balkin EM, Wolfe J, Ziniel SI, Lang P, Thiagarajan R, Dillis S, Fynn-Thompson F, Blume ED. Physician and parent perceptions of prognosis and end-of-life experience in children with advanced heart disease. J Palliat Med. 2015;18:318–323. DOI: 10.1089/jpm.2014.0305.
- Balkin EM, Kirkpatrick JN, Kaufman B, Swetz KM, Sleeper LA, Wolfe J, Blume ED. Pediatric cardiology provider attitudes about palliative care: a multicenter survey study. *Pediatr Cardiol*. 2017;38:1324–1331. DOI: 10.1007/s00246-017-1663-0.
- Hilton-Kamm D, Sklansky M, Chang RK. How not to tell parents about their child's new diagnosis of congenital heart disease: an internet survey of 841 parents. *Pediatr Cardiol*. 2014;35:239–252. DOI: 10.1007/s00246-013-0765-6.
- Arya B, Glickstein JS, Levasseur SM, Williams IA. Parents of children with congenital heart disease prefer more information than cardiologists provide. *Congenit Heart Dis.* 2013;8:78–85. DOI: 10.1111/j.1747-0803.2012.00706.x.
- Kon AA, Ackerson L, Lo B. How pediatricians counsel parents when no "best-choice" management exists: lessons to be learned from hypoplastic left heart syndrome. *Arch Pediatr Adolesc Med.* 2004;158:436– 441. DOI: 10.1001/archpedi.158.5.436.
- Walsh MJ, Verghese GR, Ferguson ME, Fino NF, Goldberg DJ, Owens ST, Pinto N, Zyblewski SC, Quartermain MD. Counseling practices for fetal hypoplastic left heart syndrome. *Pediatr Cardiol*. 2017;38:946– 958. DOI: 10.1007/s00246-017-1601-1.
- Blume ED, Balkin EM, Aiyagari R, Ziniel S, Beke DM, Thiagarajan R, Taylor L, Kulik T, Pituch K, Wolfe J. Parental perspectives on suffering and quality of life at end-of-life in children with advanced heart disease: an exploratory study*. *Pediatr Crit Care Med*. 2014;15:336–342. DOI: 10.1097/PCC.000000000000000072.
- Harris PA, Taylor R, Thielke R, Payne J, Gonzalez N, Conde JG. Research electronic data capture (REDCap)—a metadata-driven methodology and workflow process for providing translational research informatics support. *J Biomed Inform*. 2009;42:377–381.
- Sames-Dolzer E, Gierlinger G, Kreuzer M, Schrempf J, Gitter R, Prandstetter C, Tulzer G, Mair R. Unplanned cardiac reoperations and interventions during long-term follow-up after the Norwood procedure†. Eur J Cardiothorac Surg. 2017;51:1044–1050.
- Penk JS, Loke Y-H, Waloff KR, Frank LH, Stockwell DC, Spaeder MC, Berger JT. Unplanned admissions to a pediatric cardiac critical care unit. *Pediatr Crit Care Med*. 2015;16:155–160.
- Uzark K, Jones K, Slusher J, Limbers CA, Burwinkle TM, Varni JW. Quality of life in children with heart disease as perceived by children and parents. *Pediatrics*. 2008;121:e1060–e1067.
- Mellion K, Uzark K, Cassedy A, Drotar D, Wernovsky G, Newburger JW, Mahony L, Mussatto K, Cohen M, Limbers C, et al. Health-related quality of life outcomes in children and adolescents with congenital heart disease. J Pediatr. 2014;164:781–788.e1.
- Costello JM, Mussatto K, Cassedy A, Wray J, Mahony L, Teele SA, Brown KL, Franklin RC, Wernovsky G, Marino BS. Prediction by clinicians of quality of life for children and adolescents with cardiac disease. J Pediatr. 2015;166:679–683.e2.
- Dussel V, Orellana L, Soto N, Chen K, Ullrich C, Kang TI, Geyer JR, Feudtner C, Wolfe J. Feasibility of conducting a palliative care randomized controlled trial in children with advanced cancer: assessment of the PediQUEST study. J Pain Symptom Manage. 2015;49:1059–1069.
- Wolfe J, Orellana L, Ullrich C, Cook EF, Kang TI, Rosenberg A, Geyer R, Feudtner C, Dussel V. Symptoms and distress in children with advanced cancer: prospective patient-reported outcomes from the PediQUEST study. J Clin Oncol. 2015;33:1928–1935.
- Wolfe J, Orellana L, Cook EF, Ullrich C, Kang T, Geyer JR, Feudtner C, Weeks JC, Dussel V. Improving the care of children with advanced cancer by using an electronic patient-reported feedback intervention: results from the PediQUEST randomized controlled trial. *J Clin Oncol*. 2014;32:1119–1126.
- Liu MY, Zielonka B, Snarr BS, Zhang X, Gaynor JW, Rychik J. Longitudinal assessment of outcome from prenatal diagnosis through Fontan operation for over 500 fetuses with single ventricle-type congenital heart

- disease: the Philadelphia Fetus-to-Fontan Cohort Study. *J Am Heart Assoc*. 2018;7:e009145. DOI: 10.1161/JAHA.118.009145.
- Tweddell JS, Hoffman GM, Mussatto KA, Fedderly RT, Berger S, Jaquiss RDB, Ghanayem NS, Frisbee SJ, Litwin SB. Improved survival of patients undergoing palliation of hypoplastic left heart syndrome: lessons learned from 115 consecutive patients. Circulation. 2002;106:182–189.
- 32. Khairy P, Fernandes SM, Mayer JE, Triedman JK, Walsh EP, Lock JE, Landzberg MJ. Long-term survival, modes of death, and predictors of mortality in patients with Fontan surgery. *Circulation*. 2008;117:85–92.
- McGuirk SP, Griselli M, Stumper OF, Rumball EM, Miller P, Dhillon R, de Giovanni JV, Wright JG, Barron DJ, Brawn WJ. Staged surgical management of hypoplastic left heart syndrome: a single institution 12 year experience. *Heart*. 2006;92:364–370.
- 34. Goldfarb SB, Levvey BJ, Cherikh WS, Chambers DC, Khush K, Kucheryavaya AY, Lund LH, Meiser B, Rossano JW, Yusen RD, et al. Registry of the International Society for Heart and Lung Transplantation: twentieth pediatric lung and heart-lung transplantation report—2017;

- focus theme: allograft ischemic time. *J Heart Lung Transplant*. 2017;36:1070–1079.
- Singh RK, Canter CE, Shi L, Colan SD, Dodd DA, Everitt MD, Hsu DT, Jefferies JL, Kantor PF, Pahl E, et al. Survival without cardiac transplantation among children with dilated cardiomyopathy. *J Am Coll Cardiol*. 2017;70:2663–2673.
- Moledina S, Hislop AA, Foster H, Schulze-Neick I, Haworth SG. Childhood idiopathic pulmonary arterial hypertension: a national cohort study. *Heart*. 2010;96:1401–1406.
- Thiwanka Wijeratne D, Lajkosz K, Brogly SB, Diane Lougheed M, Jiang L, Housin A, Barber D, Johnson A, Doliszny KM, Archer SL. Increasing incidence and prevalence of World Health Organization Groups 1 to 4 pulmonary hypertension: a population-based cohort study in Ontario, Canada. Circ Cardiovasc Qual Outcomes. 2018;11:e003973. DOI: 10.1161/CIRCOUTCOMES.117.003973.
- 38. Sisk BA, Kang TI, Mack JW. How parents of children with cancer learn about their children's prognosis. *Pediatrics*. 2018;141:e20172241.

SUPPLEMENTAL MATERIAL

Table S1. Survey About Caring for Children with Heart Disease – Parent.

Where is this survey being administered?
Cardiac ICU
Cardiology ward Other
As part of this initiative, there is a doctor survey as well. Can you tell us who at Boston Children's Hospital you consid to be your child's heart doctor?
How long have you known about your child's heart problem?
<1 month 1 to 6 months
6 months to 1 year
>1 year
At what age was your child diagnosed with a heart problem? Before he/she was born
In the first week of life
At age
Has your child ever been treated at a hospital other than Boston Children's Hospital for his/her heart condition?
YES, Where? NO
YOUR CHILD'S MEDICAL ISSUES
We would first like to ask you about some of the medical problems your child may be experiencing.
In the past week, how well prepared have you been for the medical problems your child is experiencing?
Very prepared
Somewhat prepared
A bit prepared
Not at all prepared
How has your child been obtaining nutrition in the past week?
Eats by mouth
By feeding tube
Eats by mouth and feeding tube
Nutrition through IV
Not receiving nutrition
Other
Which of the following services, if any, have contributed towards improvement in your child's quality of life in the pas
week? Check all that apply.
Child life specialist
Hospital school teacher
Psychology/Psychiatry
Social work
Spiritual advisor/Chaplain
Palliative care/PACT team clinician Other (please describe:)
What best describes your child's current functional status (i.e. symptoms and activity level)?
No limitation of physical activity
Slight limitation of physical activity
Marked limitation of physical activity
Unable to carry on any physical activity without discomfort
In the past week, to what degree do you feel your child is experiencing symptoms related to his/her heart condition?
A great deal
A lot

Somewhat

A little Not at all

In the last week, has your child experienced any of the following symptoms?

es N

Breathing difficulties

Pain

Difficulty feeding or poor appetite

Nausea/Vomiting

Thirst

Low Energy of Fatigue

Sleep Disturbance

Sadness or Depression

Anxiety or Nervousness

Irritability

If yes, how much did your child suffer from each symptom?

A great deal A lot Somewhat A little Not at all

Breathing difficulties

Pair

Difficulty feeding or poor appetite

Nausea/Vomiting

Thirst

Low Energy of Fatigue

Sleep Disturbance

Sadness or Depression

Anxiety or Nervousness

Irritability

During the past week, has your child received treatment or interventions specifically for this symptom?

Yes N

Breathing difficulties

Pain

Difficulty feeding or poor appetite

Nausea/Vomiting

Thirst

Low Energy of Fatigue

Sleep Disturbance

Sadness or Depression

Anxiety or Nervousness

If yes, how well did the treatment work in decreasing these symptoms?

Successfully Somewhat successfully Not successfully

Breathing difficulties

Pain

Difficulty feeding or poor appetite

Nausea/Vomiting

Thirst

Low Energy of Fatigue

Sleep Disturbance

Sadness or Depression

Anxiety or Nervousness

Irritability

Overall, to what extent do you feel that your child's medical team has asked about his/her symptoms over the past week?

A great deal

A lot

Somewhat

A little

Not at all

Overall, to what extent do you feel that your child's medical team has addressed his or her symptoms over the past week?

	A great deal
	A lot
	Somewhat
	A little
	Not at all
	of the following describes the amount of suffering your child had from his/her symptoms in the last week? Would he/she suffered:
J J	A great deal
	A lot
	Somewhat
	A little
	Not at all
Please a	dd any additional information regarding your child's symptoms:
RECEN	T TREATMENTS OR INTERVENTIONS
Overall treatme	which of the following describes the amount of suffering you perceive your child is experiencing as a result of nt/interventions for his/her heart condition at this time? A great deal
	A lot
	Somewhat
	A little
	Not at all
Overall	which of the following describes the amount you feel that your child is benefitting as a result of nt/interventions for his/her heart condition at this time?
treatme	
	A great deal
	A lot
	Somewhat
	A little Not at all
	Not at all
In the la	ast month, did your child undergo cardiac catheterization?
	Yes
	No
	of the following describes the amount of suffering you perceive your child is experiencing as a result of undergoing
cardiac	catheterization?
	A great deal
	A lot
	Somewhat
	A little
	Not at all
	Not applicable
	of the following describes the amount that you feel your child is benefitting as a result of undergoing cardiac rization for his/her heart condition?
cutificite	A great deal
	A lot
	Somewhat
	A little
	Not at all
	Not applicable
Please o	escribe in what way(s) he/she is suffering and/or benefitting from undergoing cardiac catheterization?
In the la	sst month, did your child undergo cardiac surgery?
	Yes No
	INU

	f the following describes the amount of suffering you perceive your child is experiencing as a result of undergoing
cardiac	surgery?
	A great deal
	A lot
	Somewhat
	A little
	Not at all
	Not applicable
	1vot applicable
	f the following describes the amount that you feel your child is benefitting as a result of undergoing cardiac for his/her heart condition?
	A great deal
	A lot
	Somewhat
	A little
	Not at all
	Not applicable
DI 1	
Please d	escribe in what way(s) he/she is suffering and/or benefitting from undergoing cardiac surgery?
In the pa	Ast month, did your child undergo any non-cardiac procedure? Yes (What type?)
	No
	110
	f the following describes the amount of suffering you perceive your child has experienced as a result of ing this non-cardiac procedure?
	A great deal
	A lot
	Somewhat
	A little
	Not at all
	Not applicable
	1 voi applicatio
	f the following describes the amount that you feel your child is benefitting as a result of undergoing this non-
cardiac	procedure for his/her heart condition?
	A great deal
	A lot
	Somewhat
	A little
	Not at all
	Not applicable
Please d	escribe in what way(s) he/she is suffering and/or benefitting from this non-cardiac procedure?
PROGN	OSIS AND GOALS OF CURRENT CARE
	now be asked some questions regarding your current goals and expectations for your child. We ask that you base your
	on how you feel that your child is doing at this point in time, based on all of the information you have today.
How wo	uld you describe the quality of care delivered by your child's care team during the past month? Excellent
	Very good
	Good
	Fair
	Poor
How wel	ll do you feel that you understand the likely course of your child's heart disease (i.e. prognosis)?
	Extremely well
	Well
	Somewhat
	A little bit
	Not well at all
	TION HOLLOW WIL

How likely do you think it will be that your child's heart condition will require lifelong interventions or treatment? Very likely Somewhat likely Not likely	
How likely do you think it will be for your child to have limitations in physical activity (such as difficulties exercising compared with what you would expect if your child did not have a heart condition? Very likely),
Somewhat likely Not likely	
How likely do you think it will be for your child to have limitations in learning, development, and behavior (such as difficulty with schoolwork), compared with what you would expect if your child did not have a heart condition?	
Very likely	
Somewhat likely Not likely	
How often do you worry that your child will get sicker?	
Never	
A little	
Sometimes	
A lot	
All the time	
I am unsure if my child is getting better or worse. Strongly disagree	
Disagree Disagree	
Undecided	
Agree	
Strongly agree	
Have you ever had a conversation with your child's healthcare team that included discussion on what would happen your child got sicker?	if
Yes	
No	
Was this conversation helpful?	
Yes	
No Not applicable	
Not applicable	
Comments:	
What is your current understanding of how long your child will live?	
Days to weeks	
Weeks to months	
Months to 1 year Several years	
Into adulthood	
Normal life expectancy	
Comments:	
To what extent does the day to day management of your child's heart condition make it challenging to talk about lon	g-
term issues such as prognosis?	
A great deal A lot	
Somewhat	
A little	
Not at all	

How likely do you think it is that your child will still be in Boston Children's Hospital one month from now?

Very likely Somewhat likely Not likely

YOUR CHILD'S CARE TEAM & DELIVERY OF NEWS

During the past month, has your child's medical provider had a conversation with you during which he/she sp	ecifically
delivered new information regarding your child's prognosis or course of treatment?	

Yes No

Would you please share some details of what was discussed during this conversation?

To what extent did you feel this discussion was open and honest?

A great deal

A lot

Somewhat

A little

Not at all

Not applicable

To what extent did you feel this discussion was confusing?

A great deal

A lot

Somewhat

A little

Not at all

Not applicable

During this discussion, were you able to express your hopes?

A great deal

A lot

Somewhat

A little

Not at all

Not applicable

If so, were your hopes adequately addressed?

A great deal

A lot

Somewhat

A little

Not at all

Not applicable

Were you able to express your worries?

A great deal

A lot

Somewhat

A little

Not at all

Not applicable

If so, were your worries adequately addressed?

A great deal

A lot

Somewhat

A little

Not at all

Not applicable

Did you need to make a decision about your child's medical care following receipt of this new information?

No Not a	
Not a	
	pplicable
TC 1 4 4 4	
	t did you feel prepared to make this decision?
	rat deal
A lot	
Some	
A littl	
Not a	
Not a	pplicable
To what extent	t did you feel supported in making this decision?
	eat deal
A lot	
Some	
A littl	
Not a	
Not a	pplicable
Is there anythi	ng else you would like to add regarding how news was given to you and your family?
5 . 4	
	t month, how often did you receive conflicting information from different health professionals?
Alway	
	of the time
	of the time
Rarel	
Neve	(
Please add anv	additional comments:
	el about the number of different people who give you information regarding your child's heart condition
during the past	t month? Would you say the number of people is:
Too n	nany
Just e	enough
Not e	nough
How often wer	re you the one to tell health professionals the medical details of your child's condition because they didn't
	during the past month?
	VC
Alwa	
Most	of the time
Most Some	of the time
Most	of the time
Most Some	of the time e of the time y
Most Some Rarel Never	of the time e of the time y r
Most Some Rarel Never	of the time of the time y r t do you feel that your expectations for your child's prognosis are the same as the expectations of your
Most Some Rarely Never To what extent child's care tea	of the time to of the time ty r t do you feel that your expectations for your child's prognosis are the same as the expectations of your mm?
Most Some Rarel Never To what extent child's care tea A gre	of the time to of the time y r t do you feel that your expectations for your child's prognosis are the same as the expectations of your am? teat deal
Most Some Rarely Never To what extent child's care tea A gre A lot	of the time to of the time ty r t do you feel that your expectations for your child's prognosis are the same as the expectations of your am? eat deal
Most Some Rarel Never To what extent child's care tea A gre A lot Some	of the time to of the time y r t do you feel that your expectations for your child's prognosis are the same as the expectations of your am? eat deal ewhat
Most Some Rarely Never To what extent child's care tea A gre A lot Some A littl	of the time to of the time y r t do you feel that your expectations for your child's prognosis are the same as the expectations of your am? eat deal what le
Most Some Rarely Never To what extent child's care tea A gre A lot Some A littl Not a	of the time to of the time y r t do you feel that your expectations for your child's prognosis are the same as the expectations of your am? eat deal ewhat le t all
Most Some Rarely Never Fo what extent child's care tea A gre A lot Some A littl Not a	of the time to of the time y r t do you feel that your expectations for your child's prognosis are the same as the expectations of your nm? eat deal what le
Most Some Rarel Never To what extent child's care tea A gre A lot Some A littl Not a	of the time of the time y r t do you feel that your expectations for your child's prognosis are the same as the expectations of your am? eat deal ewhat le t all pplicable
Most Some Rarel Never To what extent child's care tea A gre A lot Some A littl Not a Not a	of the time to of the time y r t do you feel that your expectations for your child's prognosis are the same as the expectations of your am? eat deal ewhat le t all
Most Some Rarely Never To what extent child's care tea A gree A lot Some A little Not a Not a Have you ever know?	of the time of the time y r t do you feel that your expectations for your child's prognosis are the same as the expectations of your am? eat deal ewhat le t all pplicable felt that your child's care team knows something about your child's overall prognosis that you might not
Most Some Rarely Never To what extent child's care tea A gree A lot Some A little Not a Not a Have you ever know?	of the time of the time y r t do you feel that your expectations for your child's prognosis are the same as the expectations of your am? eat deal ewhat le t all pplicable
Most Some Rarel Never To what extent child's care tea A gre A lot Some A littl Not a Not a Have you ever know? Yes (I	of the time of the time y r t do you feel that your expectations for your child's prognosis are the same as the expectations of your am? eat deal ewhat le t all pplicable felt that your child's care team knows something about your child's overall prognosis that you might not Describe:
Most Some Rarely Never To what extent child's care tea A gree A lot Some A little Not a Not a Not a Would you like	of the time of the time y r t do you feel that your expectations for your child's prognosis are the same as the expectations of your am? eat deal ewhat le t all pplicable felt that your child's care team knows something about your child's overall prognosis that you might not
Most Some Rarely Never To what extent child's care tea A gre A lot Some A little Not a Not a Not a Would you like Yes	of the time of the time y r t do you feel that your expectations for your child's prognosis are the same as the expectations of your am? eat deal ewhat le t all pplicable felt that your child's care team knows something about your child's overall prognosis that you might not Describe:
Most Some Rarel Never To what extent child's care tea A gre A lot Some A littl Not a Not a Not a Have you ever know? Yes (I No Would you like	of the time of the time y r t do you feel that your expectations for your child's prognosis are the same as the expectations of your am? eat deal ewhat le t all pplicable felt that your child's care team knows something about your child's overall prognosis that you might not Describe:

Overall, how adequate has communication between you and your child's care team been during the past month? Excellent Very good
Good
Fair
Poor
What have you found to be the most effective way for you to receive information from the care team about your child heart condition? Attending bedside rounds Scheduled formal family meetings Informal bedside conversations/updates
When making decisions regarding your child's care, which of the listed caregiver's opinion do you regard as the most
important in guiding these decisions? Please choose only ONE answer.
Your child's primary cardiologist
Intensive Care Unit physician Cardiac Surgeon
Family member
Pediatrician
Other
What other sources do you use to obtain information about your child's heart condition? Check all that apply.
Talking with other parents of children with heart disease via social media
Talking with other parents of children with heart disease in person
Talking with other parents of children with heart disease over the phone
Searching the internet (Which websites?) Reading books
reading books
CURRENT PARENT SOCIO-DEMOGRAPHIC CHARACTERISTICS We would now like to ask you some information about yourself. This information will remain confidential.
What is your relationship with the patient?
Mother
Father
What year were you born?
Choose the response that most nearly describes the highest degree you obtained:
Less than high school
High school diploma or equivalent (GED)
College degree
Graduate degree
Which of the following groups best describes your racial background?
American Indian / Alaskan Native
Asian Black or African American
Native Hawaiian or Other Pacific Islander
White
Other (please specify):
Which group best describes your ethnic background?
Hispanic or Latino
Not Hispanic or Latino

Please describe your marital status Not Married

Married or living with partner

Earlier studies by our group have shown that many families experience financial stress during their child's hospitalization. Information about finances from families like yours will help us be sure that finances do not impact a child's experience during treatment.

Survey responses will be kept confidential and not shared with your treatment team. No information will be presented in any way that would permit identification of your family or child.

Please answer these questions thinking about the 6 months before your child's current hospitalization.
In the last 6 months, was there a time when you were not able to pay the rent or mortgage on time because of financial difficulties?
Yes
No
How many people are currently living in your household, including yourself?
How many bedrooms are in your home?
"Within the past 6 months we worried whether our food would run out before we got money to buy more." Often true
Sometimes true
Never true
Don't know or refused
"The food that we bought just didn't last, and we didn't have the money to get more."
Often true
Sometimes true
Never true
Don't know or refused
Which of these categories best describes your total combined family income for the past 12 months? This should includ income (before taxes) from all sources, wages, rent from properties, social security, disability and/or veteran's benefits, unemployment benefits, workman's compensation, help from relatives (including child payments and alimony), etc. Please give your best estimate:
Please provide your zip code prior to your child's hospitalization:
During your child's hospitalization, have you been able to stay locally?
Yes
No
If yes, where are you staying? (select all that apply)
In a local hotel
With local relatives
In Patient Family Housing
At bedside
A sleep space
Other, please describe:
Not applicable
If no, is it because? (select all that apply)
Live close enough
Local hotels are too expensive
Affordable options through hospital resources are not available
Work
Commitments at home
Other, please describe:
Not applicable

Table S2. Survey About Caring for Children with Heart Disease – Physician.

SYMPTOMS AND QUALITY OF LIFE

If this patient is currently < 8 years of age, what best describes the patient's current functional status according to the Modified Ross Heart Failure Classification for Children?

Class I: Asymptomatic

Class II: Mild tachypnea or diaphoresis with feeding (infants) or mild dyspnea on exertion (older children)

Class III: marked tachypnea or diaphoresis with feeding (infants) or marked dyspnea on exertion (older children) or prolonged feeding times with growth failure

Class IV: Symptoms such as tachypnea, retractions, grunting, or diaphoresis at rest

If this patient is currently >8 years of age, what best describes the patient's current functional status according to the New York Heart Association Classification?

Class I: No limitation of physical activity. Ordinary physical activity does not cause undue fatigue, palpitation, or shortness of breath.

Class II: Slight limitation of physical activity. Comfortable at rest. Ordinary physical activity results in fatigue, palpitation, shortness of breath.

Class III: Marked limitation of physical activity. Comfortable at rest. Less than ordinary activity causes fatigue, palpitation, or dyspnea.

Class IV: Unable to carry on any physical activity without discomfort. Symptoms of heart failure at rest. If any physical activity is undertaken, discomfort increases.

In the past week, to what extent is this patient experiencing symptoms attributable to his/her heart condition?

A great deal

A lot

Somewhat

A little

Not at all

Overall, to what extent do you feel that the team has addressed this patient's symptoms in the last week?

A great deal

A lot

Somewhat

A little

Not at all

Which of the following describes the amount of suffering you perceive the patient is experiencing as a result of his/her symptoms in the last week?

A great deal

A lot

Somewhat

A little

Not at all

Overall, which of the following describes the amount of suffering you perceive the patient is experiencing as a result of receiving treatment/interventions for his/her heart condition at this time?

A great deal

A lot

Somewhat

A little

Not at all

Overall, which of the following describes the amount that you feel the patient is benefitting as a result of receiving treatment/interventions for his/her heart condition at this time?

A great deal

A lot

Somewhat

A little

Not at all

GOALS OF CURRENT CARE AND PROGNOSIS

In the past week, how well prepared do you feel that this patient's parents have been for the medical p	roblems thei	r child
is experiencing?		

Very prepared Somewhat prepared A bit prepared Not at all prepared

How well do you think this patient's family understands their child's prognosis?

Extremely well

Well

Somewhat

A little bit

Not well at all

How likely do you think it is for this patient's heart condition to require lifelong interventions or treatment?

Very likely

Somewhat likely

Not likely

How likely do you think it will be for this patient to have limitations in physical activity (such as difficulties exercising), compared with what you would expect if this patient did not have a heart condition?

Very likely

Somewhat likely

Not likely

How likely do you think it will be for this patient to have limitations in learning, development, and behavior (such as difficulty with schoolwork), compared with what you would expect if this patient did not have a heart condition?

Verv likely

Somewhat likely

Not likely

Have you ever had a conversation with this patient's family that included discussion on what would happen if their child got sicker?

Yes

No

Was this conversation helpful?

Yes

What is your current understanding of how long the patient will live?

Days to weeks

Weeks to months

Months to 1 year

Several years

Into adulthood

Normal life expectancy

What makes this question difficult to answer?

Would you be surprised if this child died within the next year?

Yes

No

How likely do you think it is that this patient will still be at Boston Children's Hospital one month from now?

Very likely

Somewhat likely

Not likely

COMMUNICATION & DELIVERY OF NEWS

To what extent does the day to day mana	gement of this patient's he	eart condition make it	challenging to talk	about long-
term issues such as prognosis?				

A great deal

A lot

Somewhat

A little

Not at all

During the last month, how often do you think the family received conflicting information from different health professionals?

Always

Most of the time

Some of the time

Rarely

Never

To what extent do you feel that your expectations for this patient's prognosis are the same as the expectations of the patient's family?

A great deal

A lot

Somewhat

A little

Not at all

Overall, how adequate do you feel the team's communication with this family has been in the past month?

Excellent

Very good

Good

Fair

Poor

What have you found to be the most effective way for this family to receive information from the care team about their child's heart condition?

Attending bedside rounds

Scheduled formal family meetings

Informal bedside conversations/updates

Do you think that participating in this study has changed the way that you communicate with this family?

A great deal

A lot

Somewhat

A little

Not at all