# Journal of Rural Medicine



# **Original article**

# Relationship between exercise time and musculoskeletal problems in children

Yohei Tomaru<sup>1</sup>, Hiroshi Kamada<sup>1, 2</sup>, Yuta Tsukagoshi<sup>1</sup>, Shogo Nakagawa<sup>1</sup>, Mio Onishi<sup>1</sup>, Kenta Tanaka<sup>1</sup>, Ryoko Takeuchi<sup>3</sup>, Yuki Mataki<sup>3</sup>, Shumpei Miyakawa<sup>1</sup>, and Masashi Yamazaki<sup>1</sup>

<sup>1</sup>Department of Orthopaedic Surgery, Faculty of Medicine, University of Tsukuba, Japan <sup>2</sup>Tsukuba Sports Medicine & Health Science Center, University of Tsukuba, Japan <sup>3</sup>Department of Orthopaedic Surgery, Ibaraki Prefectural University of Health Sciences Hospital, Japan

#### Abstract

**Objectives:** The purpose of this study was to evaluate the relationship between exercise time and musculoskeletal problems and to determine the appropriate amount of exercise for children in both lower- and higher-grade levels of elementary and junior high schools.

**Materials and Methods:** Mark-sheet-type questionnaires were distributed to and collected from all elementary and junior high schools in two cities. We collected 22,494 questionnaires in total. The relationship between exercise time and musculoskeletal problems was analyzed. The  $\chi^2$  test and multivariate logistic regression analysis were used for statistical analyses.

**Results:** The mean exercise time in school, in addition to physical education time, was 3.1 hours per week. In 56% of the children, the exercise time was less than 2 hours per week, and in 13% of the children, the exercise time was more than 10 hours per week. Although the rate of sports injury increased with an increase in exercise time, the duration of one-leg stand (a test of balance and muscle strength) also increased with an increase in exercise time. The cut-off values for sports injuries in boys/girls were 2.9/2.9 hours, 4.0/2.9 hours, and 7.5/4.2 hours in lower grade elementary school, higher grade elementary school, and junior high school, respectively.

**Conclusions:** Although an appropriate amount of exercise improves one's physical health and ability, excessive exercise leads to musculoskeletal problems. Approximately 7 hours/week of exercise is recommended for junior high school students. In elementary school, the exercise time should be carefully decided as the musculoskeletal system of the students is still immature.

Key words: musculoskeletal system, exercise, children

#### J Rural Med 2019; 14(2): 176–180)

## Introduction

At present, Japan has the highest proportion of elderly people in the world, and the proportion of elderly people aged 65 years or older is more than 27%<sup>1)</sup>. Moreover, the mean lifespan of Japanese people is one of the longest in

Received: February 25, 2019

Accepted: April 17, 2019

Correspondence: Yohei Tomaru, Department of Orthopaedic Surgery, Faculty of Medicine, University of Tsukuba, 1-1-1 Tennodai, Tsukuba, Ibaraki 305-8575, Japan

E-mail: maruto222@tsukuba-seikei.jp

This is an open-access article distributed under the terms of the Creative Commons Attribution Non-Commercial No Derivatives (by-nc-nd) License <a href="http://creativecommons.org/licenses/by-nc-nd/4.0/>">http://creativecommons.org/licenses/by-nc-nd/4.0/</a>

the world. However, not only a long lifespan but healthy lifespan are important. Prevention of musculoskeletal disorders from a young age is essential to extend the lifespan of humans. An increase in musculoskeletal problems and a decrease in physical strength are currently noteworthy problems in Japan. Generally, children are divided into two groups on the basis of exercise time; in the high-exercise group, musculoskeletal injury is a problem, whereas in the low-exercise group, decreased physical strength and diseases related to low exercise time are the main issues. To prevent and detect musculoskeletal problems early, screening for musculoskeletal disorders of the extremities, in addition to screening for scoliosis, was started in 2016 in Japan. In 2007, the University of Tsukuba started musculoskeletal screening. Moreover, from 2016, at the time of the initial nationwide screening of the extremities, the University of Tsukuba started using mark-sheet-type questionnaires to

improve the efficacy of screening. These questionnaires contained questions related to exercise time and history of musculoskeletal problems. From this information, researchers are able to examine the relationship between exercise time and musculoskeletal problems. Although appropriate amounts and methods of exercise help in the development of a healthy musculoskeletal system and prevent musculoskeletal disorders, excessive exercise can damage the musculoskeletal system. The purpose of this study was to evaluate the relationship between exercise time and musculoskeletal problems and to determine the appropriate amount of exercise for the healthy development of the musculoskeletal system and the prevention of musculoskeletal disorders in children in lower- and higher-grade levels of elementary and junior high school.

#### **Materials and Methods**

All procedures for this study were approved by the ethics board of the University of Tsukuba. All procedures were performed after informed consent was obtained from the participants.

Mark-sheet-type questionnaires were distributed and collected from all elementary and junior high schools in Tsukuba City and Hitachiomiya City. We collected 22,494 questionnaires in total and the collection rate was 99%. The questionnaire was originally created by the University of Tsukuba and based on the Japan Association of School Health's questionnaire. The questionnaire contained questions related to the exercise time in school (excluding physical education time); presence of scoliosis; stand flexion exercise; full-squat exercise; one-leg stand; and the presence of genu valgum, genu varum, flat feet, fracture or joint dislocation, Osgood disease, baseball elbow, and spondylolysis. The question relating to exercise time had the following possible responses: 1) 0 hours, 2) 1–2 hours, 3) 3–4 hours, 4) 5–9 hours, and 5) 10 hours or more.

#### Statistical analysis

Students were divided into two groups on the basis of the exercise time. Using the median value of exercise time, participants with more than 3 hours of exercise time were categorized as the high-exercise group, and those with less than 3 hours of exercise time were categorized as the low-exercise group. The rate of musculoskeletal problems was compared between the groups using the  $\chi^2$  test. Multivariate logistic regression analysis was also performed; the musculoskeletal problem was set as the objective variable and the exercise time, school year, sex, and mode of going to school were set as explanatory variables. A p-value < 0.05 indicated statistical significance. All statistical analyses were performed with JMP Statistics, version 13.2.1 (SAS Institute Inc.).

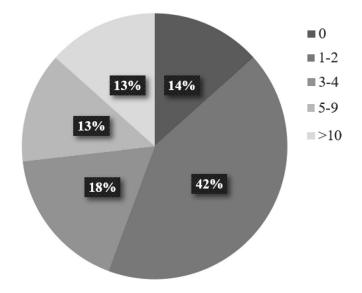


Figure 1 Exercise time (hours per week) in addition to physical education time in schools.

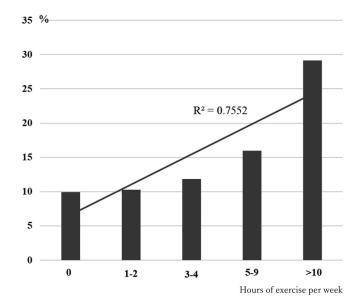
#### Results

The mean exercise time in school, in addition to physical education time, was 3.1 hours per week. In 56% the children the exercise time was less than 2 hours per week, while 13% of the children exercised more than 10 hours per week (Figure 1). The rate of sports injuries (i.e., fracture or dislocation, fatigue fracture, Osgood disease, baseball elbow, and spondylolysis) increased as the exercise time increased (Figure 2). In addition, the duration of one-leg stands increased as exercise time increased (Figure 3). The exercise time and the rate of musculoskeletal problems were correlated significantly; the details are shown in Table 1. When the exercise time increased, the abnormal durations of stand flexion and one-leg stand decreased significantly (p < 0.05,  $\chi^2$  test). In contrast, when the exercise time increased, the abnormal rates of full squats and the presence of fracture or dislocation, Osgood disease, baseball elbow, spondylolysis, and fatigue fracture also increased. The rate of sports injury and balance ability (one-leg stand) also increased with exercise.

In the multivariate logistic regression analysis, stand flexion; one-leg stand; and the presence of fracture or dislocation, Osgood disease, baseball elbow, and spondylolysis were significantly correlated with exercise time. Exercise decreased the abnormal durations of stand flexion and oneleg stand but increased the rate of sports injury (Table 2).

The cut-off values for sports injuries (i.e., fracture or dislocation, Osgood disease, baseball elbow, spondylolysis, and fatigue fracture) in boys/girls were 2.9/2.9 hours, 4.0/2.9 hours, and 7.5/4.2 hours in lower-grade elementary school, higher-grade elementary school, and junior high school, respectively (Table 3, Figure 4).

# **Journal of Rural Medicine**



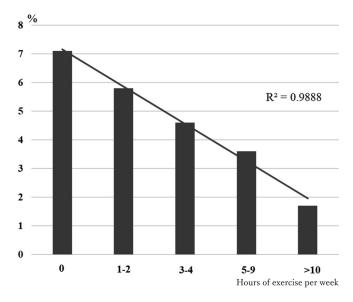


Figure 3 Abnormal rate of one-leg stands and exercise time.

Figure 2 Rate of sports injuries (i.e., fracture or dislocation, fatigue fracture, Osgood disease, baseball elbow, and spondylolysis) and exercise time.

Table 1	Relationship between exercise time and a	ibnormal rate of r	musculoskeletal pro	oblems in lower- and hi	igher-grade elementary and junior
	high school in boys and girls				

	Lower-grade elementary		Higher-grade elementary		Junior high school		T. (.1	
	Boy	Girl	Boy	Girl	Boy	Girl	Total	
Scoliosis	n.s.	n.s.	n.s.	P<0.05*	n.s.	n.s.	n.s.	
Stand flexion	P<0.001*	P<0.001*	P<0.001*	P<0.001*	P<0.001*	P<0.01*	n.s.	
One-leg stand	P<0.001*	P<0.001*	P<0.001*	P<0.01*	P<0.01*	P<0.01*	P<0.001*	
Full squat	n.s.	n.s.	P = 0.001*	n.s.	n.s.	P<0.01†	P<0.001†	
Flat feet	P<0.01*	P<0.001*	P<0.001*	P<0.001*	P<0.001†	P<0.001†	n.s.	
Fracture or joint dislocation	n.s.	n.s.	P<0.001†	P<0.05†	P<0.001†	n.s.	P<0.001†	
Osgood disease	n.s.	n.s.	P<0.01†	n.s.	P<0.001†	P<0.05†	P<0.01†	
Baseball elbow	n.s.	n.s.	P<0.001†	P<0.05†	P<0.001†	n.s.	P<0.01†	
Spondylolysis	n.s.	n.s.	n.s.	n.s.	P<0.05†	n.s.	P<0.01†	
Fatigue fracture	n.s.	n.s.	P<0.05†	n.s.	P<0.05†	P<0.001†	P<0.01†	

Comparison of the abnormal rate of musculoskeletal problems between the high-exercise and low-exercise groups in lower-grade level boys/ girls and higher-grade level boys/girls in elementary and junior high school. \*Significantly low in the high-exercise group ( $\chi^2$  test). †Significantly high in the high-exercise group ( $\chi^2$  test). n.s.: not significant.

## Discussion

The World Health Organization (WHO) recommends more than 60 minutes of exercise per day for children aged 5–17 years in order to improve physical ability and health<sup>2</sup>). The Centers of Disease Control and Prevention also recommend 60 minutes of exercise per day for children<sup>3</sup>).

Legault *et al.* reported that adolescent athletes have fewer issues with the spine and extremities than do adolescent non-athletes<sup>4</sup>). Tokuoumaru *et al.* reported that after exercise of the peroneus longus and tibialis posterior muscles, heel raises were possible with few perturbations of the metatarsal head<sup>5</sup>). Smith *et al.* revealed that muscular fitness had a positive effect on bone health and self-esteem, but the relationship between muscular fitness and musculoskeletal pain was uncertain<sup>6</sup>). Thus, it is clear that a certain amount of exercise is beneficial to the musculoskeletal system.

However, in Japan, the time of physical education in elementary and junior high schools is approximately 2–3 hours per week; this is insufficient according to the WHO-recommended exercise time, and additional exercise, other than physical education, is necessary.<sup>7)</sup>.

	Explanatory variables, P-value			
	Time of exercise	Grade in school	Sex	Mode of going to school
Objective variables				
Scoliosis	n.s.	0.001	n.s.	n.s.
Stand flexion	< 0.001	< 0.001	< 0.001	n.s.
Full squat	n.s.	< 0.001	< 0.001	n.s.
One-leg stand	< 0.001	< 0.001	< 0.001	< 0.001
Genu valgum	n.s.	n.s.	n.s.	n.s.
Genu varum	n.s.	< 0.001	0.01	n.s.
Flat feet	n.s.	< 0.001	< 0.001	n.s.
Fracture or dislocation	< 0.001	< 0.001	< 0.001	n.s.
Osgood disease	< 0.001	< 0.001	< 0.001	n.s.
Baseball elbow	< 0.001	< 0.001	< 0.001	n.s.
Spondylolysis	0.021	0.009	n.s.	n.s.

#### Table 2 Results of multivariate logistic regression analysis

n.s.: not significant.

#### Table 3 Cut-off values (exercise hours) of musculoskeletal problems

	Lower-grade elementary		Higher-grade elementary		Junior high school		T- 4-1
	Boys	Girls	Boys	Girls	Boys	Girls	- Total
Stand flexion	1.5	1.5	1.5	1.5	1.5	0	7
One-leg stand	1.5	1.5	1.5	1.5	7	3.5	1.5
Fracture or dislocation	7	7	7	7	7	7	7
Osgood disease	1.5	_	3.5	0	10	7	7
Baseball elbow	_	_	7	7	10	7	7
Spondylolysis	_	_	7	1.5	7	1.5	7
Fatigue fracture	-	1.5	3.5	1.5	10	3.5	7

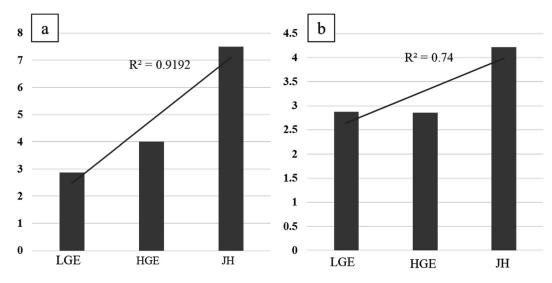


Figure 4Cut-off values for sports injury in boys (a) and girls (b).LGE: Lower-grade elementary; HGE: Higher-grade elementary; JH: Junior high school.

In contrast, excessive exercise can lead to musculoskeletal problems, such as those resulting from sporting injuries. In line with this, Shanmugam *et al.* revealed that when designing a training program, biological age and physical immaturity should be considered<sup>8</sup>. Zwingenberger *et al.* reported a higher rate of low back pain in adolescent athletes than in age-matched controls<sup>9</sup>. Finch *et al.* reported higher population health burden in sports injury compared with that in road traffic injury among children; this tendency was more remarkable in younger individuals than in older individuals (Table 3, Figure 4)<sup>10</sup>. Physical educators must be careful to prevent excessive exercise in young children.

There are several limitations to this study. First, information related to the exercise time was collected via a questionnaire. Therefore, we had to classify exercise time into five classes; accordingly, the accuracy of exercise time is not high. Second, this study is a cross-sectional study. A longitudinal study will more accurately detect the relationship between exercise time and musculoskeletal problems. As longitudinal data were accumulated in our group, a longitudinal study will be reported in the future.

#### Conclusions

About 7 hours/week of exercise for junior high school boys is recommended. As elementary school students' musculoskeletal system is immature compared to that of junior high school students, the exercise time should be carefully decided. Further prospective study on exercise time and musculoskeletal problems is needed.

**Conflict of interest and source of funding:** The authors have no conflict of interest to declare and source of funding to disclose.

## References

- Ministry of Internal Affairs and Communications Japan. Population estimate, based on 2015 Census. http://www8.cao.go.jp/kourei/whitepaper/w-2016/ html/gaiyou/s1\_1.html. Accessed September 6, 2018.
- 2. World Health Organization. Physical activity and young people. http://www.who.int/dietphysicalactivity/factsheet\_young\_people/en/. Accessed September 6, 2018.
- Centers for Disease Control and Prevention. Current physical activity guidelines, key guidelines for children and adolescents. https://www.cdc.gov/cancer/ dcpc/prevention/policies\_practices/physical\_activity/guidelines.htm. Accessed September 6, 2018.
- 4. Legault ÉP, Descarreaux M, Cantin V. Musculoskeletal symptoms in an adolescent athlete population: a comparative study. BMC Musculoskelet Disord 2015; 16: 210. [Medline] [CrossRef]
- Tokuoumaru K, Takahashi M, Sekikawa K, et al. The effects of exercise of the peroneus longus and tibialis posterior muscles on heel raise. Jpn J Phys Fit Sport Med 2009; 58: 387–394. [CrossRef]
- Smith JJ, Eather N, Morgan PJ, et al. The health benefits of muscular fitness for children and adolescents: a systematic review and meta-analysis. Sports Med 2014; 44: 1209–1223. [Medline] [CrossRef]
- 7. Japan Ministry of Education Cultutre, Sports, Science and Technology. Class time of physical education. http://www.mext.go.jp/en/. Accessed September 6, 2018.
- 8. Shanmugam C, Maffulli N. Sports injuries in children. Br Med Bull 2008; 86: 33-57. [Medline] [CrossRef]
- 9. Schmidt CP, Zwingenberger S, Walther A, et al. Prevalence of low back pain in adolescent athletes an epidemiological investigation. Int J Sports Med 2014; 35: 684–689. [Medline] [CrossRef]
- Finch CF, Wong Shee A, Clapperton A. Time to add a new priority target for child injury prevention? The case for an excess burden associated with sport and exercise injury: population-based study. BMJ Open 2014; 4: e005043. [Medline] [CrossRef]