

Implementation and short-term adverse events of anti-SARS-CoV-2 vaccines in Inflammatory Bowel Disease patients: an international web-based survey

Pierre Ellul¹, Joana Revés², Bárbara Abreu², María Chaparro³, Javier P. Gisbert³, Allocca Mariangela⁴, Gionata Fiorino⁴, Brigida Barberio⁴, Fabiana Zingone⁴ Anthea Pisani¹, David Cassar¹, George Michalopoulos⁵, Gerassimos Mantzaris⁶, Ioannis Koutroubakis⁷, Konstantinos Karmiris⁸, Konstantinos Katsanos⁹, Dana Ďuricova^{10,11}, Johan Burisch^{12,13}, Gorm Roager Madsen, ^{12,13} Christian Maaser¹⁴, Arebi Naila¹⁵, Eleni Orfanoudaki⁷, Vladimir Milivojevic, ¹⁶ Anthony Buisson, ^{17,18} Luisa Avedano¹⁹, Salvo Leone¹⁹, Joana Torres^{2,20}

Department of Surgery, Oncology and Gastroenterology (DiSCOG), Gastroenterology Unit, University of Padova, Padova, Italy

¹Division of Gastroenterology Mater Dei Hospital, Msida, Malta;

² Gastroenterology Division, Surgical Department, Hospital Beatriz Ângelo, Loures, Portugal;

³ Gastroenterology Unit, Hospital Universitario de La Princesa, Instituto de Investigación Sanitaria Princesa (IIS-IP), Universidad Autónoma de Madrid (UAM), and Centro de Investigación Biomédica en Red de Enfermedades Hepáticas y Digestivas (CIBEREHD), Madrid, Spain;

⁴ IBD Center, Humanitas Clinical and Research Center, Milan, Italy;

⁵ Gastroenterology Department Tzaneion General Hospital of Piraeus, Greece

⁶ Evangelismos, Ophthalmiatreion Athinon and Polyclinic Hospitals, Athens, Greece; ⁷ University Hospital of Heraklion, Heraklion, Greece;

⁸ Venizeleio General Hospital, Heraklion, Crete, Greece;

[©] The Author(s) 2022. Published by Oxford University Press on behalf of European Crohn's and Colitis Organisation. All rights reserved. For permissions, please email: journals.permissions@oup.com



- ⁹ University and Medical School of Ioannina, Ioannina, Greece;
- ¹⁰ IBD Clinical and Research Centre, ISCARE, Prague, Czech Republic;
- ¹¹ Institute of Pharmacology, 1st Faculty of Medicine, Charles University, Prague, Czech Republic
- ¹² Gastrounit, medical division, Hvidovre Hospital, University of Copenhagen Hvidovre, Denmark;
- ¹³ Copenhagen Center for Inflammatory Bowel Disease in Children, Adolescents and Adults, Hvidovre Hospital, University of Copenhagen Hvidovre, Denmark
- ¹⁴ Hospital Lüneburg, Lüneburg, Germany;
- ¹⁵ St Mark's National Bowel Hospital, London, UK;
- ¹⁶ Clinic for gastroenterology and hepatology, Clinical center of Serbia, School of Medicine, Belgrade, Serbia,
- ¹⁷Université Clermont Auvergne, Inserm, CHU Clermont-Ferrand, 3iHP, Service d'Hépato-Gastro Entérologie, Clermont-Ferrand, France
- ¹⁸Université Clermont Auvergne, 3iHP, Inserm U1071, M2iSH, USC-INRA 2018, F-63000 Clermont-Ferrand, France¹⁹ The European Federation of Crohn's & Ulcerative Colitis Associations (EFCCA),
- ²⁰ Faculdade de Medicina, Universidade de Lisboa, Portugal.



Corresponding author:

Pierre Ellul, MD PhD

¹Division of Gastroenterology Mater Dei Hospital, Msida, Malta

Email: ellul.pierre@gmail.com



Author Contributions

PE: study design, formulation of questionnaire, writing of manuscript

JR: statistical analysis; writing of manuscript

BA: translating questionnaire to native language, promotion of study and local data collection, review of manuscript

MA: reviewing and formulation of questionnaire, translating questionnaire to native language, promotion of study and local data collection, review of manuscript

JPG: reviewing and formulation of questionnaire, translating questionnaire to native language, promotion of study and local data collection, review of manuscript

MA: translating questionnaire to native language, promotion of study and local data collection, review of manuscript

GF: review and formulation of questionnaire, promotion of study and local data collection, review of manuscript

BB: translating questionnaire to native language, promotion of study and local data collection, review of manuscript

FZ: promotion of study and local data collection, review of manuscript

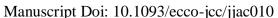
AP: promotion of study and local data collection, review of manuscript

DC: initial formulation of questionnaire, promotion of study and local data collection,

GM: promotion of study and local data collection, review of manuscript

GJM: translating questionnaire to native language, promotion of study and local data collection, review of manuscript

IK: reviewing questionnaire to native language, promotion of study and local data collection, review of manuscript



KK: reviewing questionnaire to native language, promotion of study and local data collection, review of manuscript

KHK: reviewing questionnaire to native language, promotion of study and local data collection, review of manuscript

DD: translating questionnaire to native language, promotion of study and local data collection, review of manuscript

JB: translating questionnaire to native language, promotion of study and local data collection, review of manuscript

GRM: translating questionnaire to native language, promotion of study and local data collection, review of manuscript

CM: translating questionnaire to native language, promotion of study and local data collection, review of manuscript

NA: reviewing and formulation of questionnaire, promotion of study and local data collection, review of manuscript

EO: translating questionnaire to native language, promotion of study and local data collection, review of manuscript

VM: translating questionnaire to native language, promotion of study and local data collection, review of manuscript

AB: translating questionnaire to native language, promotion of study and local data collection, review of manuscript

LA: reviewing and formulation of the questionnaire, promotion of survey, through EFCCA

SL: reviewing and formulation of the questionnaire, promotion of survey, through EFCCA

JT: study design, formulation of questionnaire, writing of manuscript



Confict of Interest

PE: None

JR: None

BA: None

MC: has served as a speaker, or has received research or education funding from MSD, Abbvie, Hospira, Pfizer, Takeda, Janssen, Ferring, Shire Pharmaceuticals, Dr. Falk Pharma, Tillotts Pharma.

JPG has served as speaker, consultant, and advisory member for or has received research funding from MSD, Abbvie, Pfizer, Kern Pharma, Biogen, Mylan, Takeda, Janssen, Roche, Sandoz, Celgene, Gilead/Galapagos, Ferring, Faes Farma, Shire Pharmaceuticals, Dr. Falk Pharma, Tillotts Pharma, Chiesi, Casen Fleet, Gebro Pharma, Otsuka Pharmaceutical, Norgine and Vifor Pharma.

MA: as per COI submitted to JCC by ECCO

GF: as per COI submitted to JCC by ECCO BB: None

FZ: None

AP: None

DC: None

GM: speaker fees for TAKEDA, MSD, JANNSEN, ABBVIE

GJM: received fees as Advisor/lecturer for AbbVie, Celgene, Celtrion, Ferrirng, Genesis, Hospira, Janssen, MSD, Mylan, Pfizer, Takeda, Vianex, Falk Pharma; consultation fees for AbbVie, MSD and Takeda; research support from AbbVie, Genesis, Vianex, MSD

IK: Advisory board member for Abbvie, Astelas, Genesis, Janssen, MSD, Pharmacosmos, Pfizer, Vianex, Shire and Takeda; Speaker for AbbVie, Astelas, Genesis, Janssen, MSD, Takeda, Vianex and Mylan; research support Abbvie, Vianex, and Ferring

KK: COI submitted to JCC by ECCO

KHK: COI submitted to JCC by ECCO

DD: Lecture fees from Janssen, Takeda, Pfizer

JB reports personal fees from AbbVie, personal fees from Janssen-Cilag, personal fees from Celgene, grants and personal fees from MSD, personal fees from Pfizer, grants and personal fees from Takeda, grants and personal fees from Tillots Pharma, personal fees from Samsung Bioepis, grants from Bristol Myers Squibb, grants from Novo Nordisk, personal fees from Pharmacosmos, personal fees from Ferring, outside the submitted work..

GRM: None



CM: as per COI submitted to JCC by ECCO

NA: as per COI submitted to JCC by ECCO

EO: None

VM: None

AB: Consulting fees for Abbvie, Amgen, Arena, Biogen, CTMA, Galapagos, Janssen, MSD, Nexbiome, Pfizer, Roche, Takeda and Tillots. Lecture fees for Abbvie, Amgen, Biogen, Janssen, Mayoly-Spindler, MSD, Norgine Pfizer, Roche, Takeda and Tillots.LA: Related to EFCCA's activities/projects as well as my participation in Symposia, Conference, Advisory Groups Abbvie, Amgen, Atlantic Health Care; Celgene, Celltrion; Ferring Pharmaceutical; Janssen; Merck-MSD, Mundipharma; Otsuka; Pfizer; Shields, Shire; Tigenix, Takeda; Galapagos; Arena; Norgine; Vifor Pharma

SL: None

JT: as per COI submitted to JCC by ECCO

Data Availability Statement: The data underlying this article are available in the article and in its online supplementary material (Online survey)



Manuscript Doi: 10.1093/ecco-jcc/jjac010 **Acknowledgments:** This work was funded by the Portuguese Society of Gastroenterology, through support of its online platform for multicentric studies, CEREGA. We would like to thank EFFCA and all National Patient Associations that distributed the survey online.



Abstract

Introduction: Anti-SARS-CoV-2 vaccines clinical trials did not include patients with immune-

mediated conditions such as inflammatory bowel disease (IBD). We aimed to describe the

implementation of anti-SARS-CoV-2 vaccination among IBD patients, patients' concerns and

side-effect profile of the anti-SARS-CoV-2 vaccines using real-world data.

Methods: An anonymous web-based self-completed survey was distributed in 36 European

countries between June and July 2021. The results of the patient characteristics, concerns,

vaccination status and side-effect profile were analysed.

Results: 3272 IBD patients completed the survey, 79.6% had received at least one dose of

anti-SARS-CoV-2 vaccine, and 71.7% had completed the vaccination process. Patients over

60 years old had a significantly higher rate of vaccination (p<0.001). Patients' main concerns

before vaccination were the possibility of having worse vaccine-related adverse events due

to their IBD (24.6%), an IBD flare after vaccination (21.1%) and reduced vaccine efficacy

due to IBD or associated immunosuppression (17.6%). After the first dose of the vaccine,

72.4% had local symptoms and 51.4% had systemic symptoms (5 patients had non-

specified thrombosis). Adverse events were less frequent after the second dose of the

vaccine and in older patients. Only a minority of the patients were hospitalized (0.3%),

needed a consultation (3.6%) or had to change IBD therapy (13.4%) after anti-SARS-CoV-2

vaccination.

Conclusion: Although IBD patients raised concerns about the safety and efficacy of anti-

SARS-CoV-2 vaccines, the implementation of vaccination in those responding to our survey

was high and the adverse events were comparable to the general population, with minimal

impact on their IBD.

Keywords: Inflammatory Bowel Disease; COVID-19; SARS-CoV-2; vaccination

JCC KORNAL of CHOPS and CHIPG

Manuscript Doi: 10.1093/ecco-jcc/jjac010

Introduction

The severe acute respiratory syndrome coronavirus 2 (SARS-CoV-2) is a novel RNA

coronavirus that is known to cause acute respiratory syndrome, pneumonia and multi-organ

failure.(1) This ensuing public health crisis has triggered the need for a massive global

vaccination campaign, with effective vaccination against SARS-CoV-2 entailing not only the

protection against the morbidity and mortality caused by the disease, but also a reversal of

its associated social-economic burden.

The promising clinical trials and subsequent roll-out of the BNT162b2 (Pfizer/BioNTech),

ChAdOx1 nCoV-19 (Oxford/AstraZeneca), mRNA-1273 (Moderna) and JNJ-78436735

(Johnson and Johnson) vaccines have heralded a step towards the control of the

pandemic.(2-4). However, some individuals with pre-existing conditions, such as

Inflammatory Bowel Disease (IBD) patients, were excluded from the original anti-SARS-

CoV-2 vaccines developmental trials and, therefore, uncertainties remain, regarding their

safety and efficacy in this specific patient population. Nevertheless, international societies

have published recommendations for the vaccination of these patients. (5, 6)

Regarding efficacy, some studies have shown that IBD patients may have a sub-optimal

response to vaccination. Patients taking anti-tumour necrosis factor (anti-TNF) drugs are

considered to have a decreased immune response to other vaccines, such as those

administered for influenza and viral hepatitis. (7, 8) Two recent studies have raised a concern

that infliximab-treated patients may have lower seroprevalence of anti-SARS-CoV2

antibodies and lower seroconversion rates either after infection or after the first dose of the

vaccine, when compared to vedolizumab-treated patients.(9,10)

Few studies have investigated potential causal relationship between anti-SARS-CoV-2

vaccine administration and disease flare-up in IBD patients, although some reassurance can

be found in the extrapolation of data from the administration of other vaccines to IBD patients.(9) However, further studies are needed to clarify the concerns and willingness of IBD patients to get vaccinated, the impact of anti-SARS-CoV2 vaccination in IBD patients' management, as well as the impact of IBD medication on vaccination safety.

Since refusal to get vaccinated with anti-SARS-CoV-2 vaccines, due to fear of side effects or due to fear of getting vaccinated can compromises the entire public health vaccination campaign against SARS-CoV-2, we aimed to report on: (i) the implementation of anti-SARS-CoV-2 vaccination among IBD patients (ii) patients' concerns and fears before vaccination, and (iii) short-term adverse events (AEs) of the anti-SARS-CoV-2 vaccines in IBD patients.

Methods

Study design and population

We performed a multicentre European cross-sectional survey study, with the collaboration of the European Federation of Crohn's & Ulcerative Colitis Associations (EFCCA), IBD physicians and National Patient Associations where IBD patients were invited to participate. No exclusion criteria were defined. An anonymous structured web-based self-completed questionnaire was developed using the Research Electronic Data Capture (REDCap) and made available in 9 different languages (English, Italian, German, Spanish, Portuguese, Danish, Czech, French, Greek). The survey was distributed by IBD physicians in outpatient clinics, and online with the collaboration of different national and international patients' association groups, including EFCCA to known IBD patients. Completion of the entire questionnaire was not compulsory.

Data collection

Demographic data including patients' baseline characteristics, country of origin (stratified according to the geographical sub-regions of Europe, as defined by the EuroVoc)(10), smoking status, type of IBD (Crohn's disease (CD), Ulcerative Colitis (UC) or Undefined

IBD), disease activity (inactive vs active), current treatment and previous IBD-related surgery were collected. Vaccination status against SARS-CoV-2 was assessed, including the number of doses and the type of vaccine received. Vaccination against the *Influenza* virus was also evaluated as to understand the overall willingness for patients to get vaccinated. Data regarding patients' fears and concerns related to vaccination were collected, alongside local and systemic adverse events (AE) after each dose of the vaccine and its impact on professional absenteeism. The impact of the vaccine on IBD, namely exacerbation of symptoms, need for consultation, hospitalization, therapy escalation, or need for treatment readjustment (including infusion re-scheduling) was also evaluated.

Statistical analysis

Descriptive analysis for baseline characteristics was performed. Continuous variables were described as mean and standard deviation or median and inter-quartile range, as appropriate. Categorical variables were expressed as frequencies with 95% Confidence Intervals (CI) and proportions. Univariable and multivariable logistic regression analysis was performed. A p-value<0.1 in univariate analysis was used to select variables to include in multivariable models. A p-value < 0.05 was considered statistically significant. Statistical analysis was performed using Stata package version 16.

Results

Patients baseline characteristics

Between June 2021 and July 2021, 3272 patients from 36 European countries answered the survey. Most patients had CD (58.1%), with a median patient age of 43 years (IQR 33-54). There was a female predominance (60.4%), and most patients (69.4%) were from southern European countries. A description of patient participation by country of origin can be found in Supplementary Table 1. From the cohort of patients that were recruited, 7.8% were on no medications and 19.1% were on 5-ASA medications only. The remainder 2392 patients

(73.1%) were on immunosuppressive treatment of whom 231 patients (7.1%) were receiving

corticosteroids, in monotherapy or in combination with other medications (table 1).

Patients' concerns regarding anti-SARS-CoV-2 vaccine

More than half of the patients (66.5%, 1721/2589) were not afraid, reluctant, nor hesitant of

being vaccinated and around one-third (35.2%, 1151/3272) had no concerns regarding

vaccination. Of those who reported concerns about SARS-COV2 vaccination, the most

common reasons were the possibility of having worse side-effects because of their primary

disease (24.6%), having a flare of IBD after vaccination (21.1%) and reduced efficacy of the

vaccine due to IBD associated immunosuppression (17.6%) (figure 1). The most common

sources of information were the attending gastroenterologist (40.5%), social media (26%),

and the personal general practitioner (18.2%) (figure 2). Of those who got vaccinated, 97.1%

would recommend vaccination to other IBD patients.

Hesitancy and fear regarding vaccination seem to be associated with being female, aged

over 60 years old, living in a central European country and being treated with corticosteroids,

in a univariate analysis (table 2). When adjusting these variables into a multivariable logistic

regression model, all predictors remained significant except treatment with corticosteroids

(table 3).

Vaccination status

At least one dose of any vaccine against SARS-CoV-2 was reported from 79.6% of the

patients (2594/3261) while 71.7% (1861/2594) of them had completed the vaccination

process either with a dual or a single dosing vaccine. Eleven patients did not provide any

information on vaccination status. Of those patients who did not get vaccinated, 52.9%

(347/656) said that anti-SARS-CoV-2 vaccination was not offered to them. The vaccine most

frequently received was BNT162b2 (Pfizer/BioNTech) (table 1). More than half of the

patients (53.3%, 1727/3241) had also received the *Influenza* virus vaccine in 2020.

The prevalence of vaccination stratified by baseline characteristics, disease activity and medications used is shown in table 4. Older patients were almost three times more likely of being vaccinated (OR 2.98, 95% CI 2.20-4.03, p<0.001), as opposed to younger patients. An increased implementation of vaccination was observed in patients from western Europe (89,0%), compared to those from central and eastern Europe (71.9%). There was no association between the country of origin and the chance of being vaccinated (p=0.08).

Furthermore, there was no significant difference in the vaccination rate between patients with active disease and patients in clinical remission (80.2% vs 78.6%, p=0.26). Patients taking 5-ASA medications alone, one immunomodulator, corticosteroids or tofacitinib had lower rates of vaccination when compared to those who were not taking these medications (table 2).

Short-term Adverse events of anti-SARS-CoV-2 vaccine and its impact in IBD management

After the first dose of the vaccine, 72.4% (1879/2594) of the patients self-reported local symptoms at the injection site and 51.4% (1334/2594) systemic symptoms. Following the second dose of the vaccine where necessary, both local and systemic AE were less prevalent (46.1%, 1195/2594 and 41.9%, 1087/2594, respectively). Younger patients (aged below 60 years old) reported more AE than older patients, although this difference was only statistically significant for local symptoms after the first dose and systemic symptoms after the second dose (table 5).

The most frequent AE at the injection site was pain (65.5% and 40.9% after the 1st and 2nd dose, respectively) and the most frequent systemic symptoms were tiredness (36.5% and 31.6%, respectively), headache (20.3% and 17.7%, respectively) and muscle pain (18.2% and 17.3%, respectively) (table 6 and table 7). A total of 5 patients (0.2%) self-reported an episode of thrombosis after vaccination, two of them following the first dose (both received the Oxford/AstraZeneca vaccine) and the other three following the second dose (one

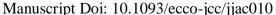


vaccinated with the Pfizer-BioNTech vaccine and the other two with the Moderna vaccine). No further details about the type or severity of these self-reported thrombotic events were collected in the questionnaire. On logistic regression analysis, being on immunosuppressive treatment (either corticosteroids, biologic alone, immunomodulator alone, combination therapy or small molecules) seemed to be a predictor of the development of adverse effects of the vaccine (local AE: OR 1.39, 95%Cl 1.20-1.61, p<0.001 and systemic AE: OR 1.24, 95%Cl 1.07-1.43, p=0.003). However, when analysing each of these therapies individually, only the use of biological in monotherapy remained a predictor (local AE: OR 1.25, 95%Cl 1.08-1.45, p=0.03 and systemic AE: OR 1.28, 95%Cl 1.11-1.48, p=0.001). Further analysis of different type of biologicals demonstrated a significant association for vedolizumab (local AE: OR 1.81, 95%Cl 1.35-2.42, p<0.001 and systemic AE: OR 1.58, 95%Cl 1.21-2.06, p=0.001) and ustekinumab (local AE: OR 1.38, 95%Cl 1.05-1.83, p=0.02 and systemic AE: OR 1.56, 95%Cl 1.19-2.04, p=0.001) but not with anti-TNF (local AE OR 1.00, 95%Cl 0.86-1.16, p=0.99 and systemic AE OR 1.03, 95%Cl 0.89-1.19, p=0.73).

Almost one-fifth (19.2%, 499/2594) of the patients had to miss work at least once due to vaccination-related AE.

Impact of vaccination on IBD management

Ninety-four patients (3.6%) had a consultation with their IBD physician following the first dose of the vaccine. In 73.4% of the cases, these consultations were requested by the patients in view of new onset of symptoms or concerns regarding interaction between IBD medication and the vaccine. The rest (26.6%) were previously planned and scheduled appointments. Following the second dose, the number of consultations was lower (2.95%, 53/1799), but more than a half were due to relapse of IBD (62.3%, 33/53). The most frequent symptoms were increased stool frequency (12.6%, 328/2594), feeling unwell (11.3%, 294/2594) and abdominal pain (10.0%, 260/2594). In more than half of the patients (67.5%, 872/1291) symptoms subsided on their own without needing any change in medication.



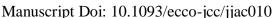
Eight patients were hospitalized, three of them (37.5%) due to IBD flare needing medical therapy. These 3 patients had already moderately active disease at baseline and there seemed to be an association between the severity of disease activity and hospitalization due to IBD flare (OR 4.23, 95%CI 1.09-16.41, p=0.04).

Concerning medication, in most of the patients (86.6%, 2247/2594) the routine treatment did not require any modifications. However, 8.6% (223/2594) had to re-schedule biologic infusion due to COVID-19 vaccination and 1.3% (33/2594) had to temporarily stop oral treatment. After anti-SARS-CoV-2 vaccination, 5.7% (130/2302) of the patients reported escalation of IBD therapy. Of those, the most frequent change was the introduction of corticosteroids (30.8%, 40/130).

Discussion

The significant public health, social, and economic impact caused by the COVID-19 pandemic has led to the rapid development of several vaccines against SARS-CoV-2 that are deemed to help control the burden caused by the disease. However, there have been some concerns regarding the use of anti-SARS-CoV-2 vaccines in IBD patients, not only related to their efficacy as highlighted by the CLARITY group, but also to their safety. (11, 12) Despite these fears, two recent studies have demonstrated that the majority of IBD patients were willing to get vaccinated, with vaccination intent being as high as 81%. (13, 14). Furthermore, current guidance suggests that patients on immunosuppressants who received a two-dose mRNA vaccine series should receive a third dose (if possible, of the same vaccine formulation) as part of their primary vaccine series. This highlights the important role of adequate vaccination in this cohort of patients.(15)

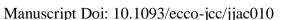
In our study, we confirmed the achievement of this vaccination intent, with almost 80% of our study population having received at least one dose of the vaccine. The adherence to the anti-SARS-CoV-2 vaccine was even higher than the adherence to the *Influenza* vaccine in 2020 (53.3%). This may be explained by patients' awareness of the severity of COVID-19



and the significant burden already caused by this pandemic, with the vaccine being considered a global solution to control the disease. Of those patients who did not get vaccinated, more than half (52.9%) said that SARS-CoV-2 vaccination was not offered to them and, therefore, does not directly reflect an unwillingness to be vaccinated. Rules for access to vaccination were different across countries, and in most areas, vaccination was prioritised for older people, those working in medical facilities, bearing serious co-morbidities and receiving immunosuppressive therapies.

In a multivariate logistic regression model, female gender, older age and being from a central European country were independent predictors of fear of being vaccinated. Older age is also consistent with the fact that at the time of the survey most countries were prioritising the older population. Despite this, global vaccination rates across all these groups were above 70% and 97% of the patients who received the vaccine would recommend vaccination to other IBD patients. A campaign led by the different stakeholders may be required to increase the uptake of the vaccine in the patient cohorts who are at higher risk of severe disease and ensure the uptake of the 3rd dose of the vaccine in those who received the two-dose mRNA vaccine series.

In our population of IBD patients, local and systemic AE were very similar, though slightly lower to those reported in the general population, with pain at the injection site being the most common local side effect and fatigue the most common systemic effect. (2, 3, 16) (Table 7) Similarly to previous studies on the AE of anti-SARS-CoV-2 vaccines in the general population, we also demonstrated that younger patients experienced more AE to the vaccine when compared with older patients, although this difference was only statistically significant for local AE after the first dose of the vaccine and systemic AE after the second dose of the vaccine. (2, 3, 16) This may be explained by the higher immunological response that is probably mounted in younger patients, and that may lead to an increased frequency of AE. However, this does not seem to have compromised vaccination adherence. There



was a total of 5 cases of thrombosis, which occurred with three different types of vaccines.

As a limitation of our study, the clinical details of the thrombosis episodes and its consequences were not characterized. Interestingly, all five patients were considered to have active disease, three of them with mild activity and the other two with moderate activity. Furthermore, we were unable to ascertain if these cases fulfilled the diagnostic criteria of vaccine-induced immune thrombotic thrombocytopenia (VITT).(17)

Though on logistic regression analysis immunosuppressive treatment seemed to be a predictor of the development of AE of the vaccine, individual assessment of these therapies demonstrated that biological monotherapy was a predictor for the development of AE. Further sub-analysis showed that this remained significant only for vedolizumab and ustekinumab. The presence of bias due to small sample size of patients on these medications cannot be excluded.

Regarding the impact of the anti-SARS-CoV-2 vaccine on IBD management, only a minority (3.6%) of the patients needed to consult their gastroenterologist after vaccination and in less than a half of those this was due to an IBD flare. Only 3 patients were hospitalized due to an IBD relapse after vaccination and there was a significant association between hospitalization and disease severity at the baseline (OR 4.23, 95%CI 1.09-16.41, p=0.04). Data from vaccine side-effects in the general population demonstrate that diarrhoea occurs in approximately 10% of the people who receive the vaccine and therefore, may be confused with exacerbation of the disease (2, 3, 16).

Most of the patients did not have to change IBD medication after vaccination and only a minority (5.7%) had to escalate therapy. Nevertheless, almost 9% of the patients rescheduled their infusion. The reason for this was not clarified. A possible explanation could be that this was done as a preventive measure to be able to determine, if any symptoms were due to vaccination or secondary to infusion reactions.



Our study has strengths and limitations. This is the largest study presenting data on anti-SARS-CoV-2 vaccination in IBD patients from different geographic locations, treated with different drug regimens. Our results are reassuring, with local and systemic AEs being very similar to those reported in the general population. Moreover, through this study, we were able to evaluate patients' concerns and vaccination adherence. Our major limitation relies on the fact that, being designed to be answered by patients, disease related features and disease activity were self-reported, which may have introduced some reporting bias.

Despite some concerns shared by patients and physicians on the safety and efficacy of anti-SARS-CoV-2 vaccines in IBD patients, adherence to vaccination was still high with a rate of AEs similar to that of the general population and with a low impact on IBD control and management. This data should re-enforce patients who are still unvaccinated and further reassure their caring physicians to develop a stronger shared decision making towards vaccination against SARS-CoV2.

JCC PORMAL of CROTH'S and COURS

Manuscript Doi: 10.1093/ecco-jcc/jjac010

References

- 1. Chen N, Zhou M, Dong X, Qu J, Gong F, Han Y, et al. Epidemiological and clinical characteristics of 99 cases of 2019 novel coronavirus pneumonia in Wuhan, China: a descriptive study. Lancet. 2020;395(10223):507-13.
- 2. Baden LR, El Sahly HM, Essink B, Kotloff K, Frey S, Novak R, et al. Efficacy and Safety of the mRNA-1273 SARS-CoV-2 Vaccine. N Engl J Med. 2021;384(5):403-16.
- 3. Polack FP, Thomas SJ, Kitchin N, Absalon J, Gurtman A, Lockhart S, et al. Safety and Efficacy of the BNT162b2 mRNA Covid-19 Vaccine. N Engl J Med. 2020;383(27):2603-15.
- 4. Folegatti PM, Ewer KJ, Aley PK, Angus B, Becker S, Belij-Rammerstorfer S, et al. Safety and immunogenicity of the ChAdOx1 nCoV-19 vaccine against SARS-CoV-2: a preliminary report of a phase 1/2, single-blind, randomised controlled trial. Lancet. 2020;396(10249):467-78.
- 5. Siegel CA, Melmed GY, McGovern DP, Rai V, Krammer F, Rubin DT, et al. SARS-CoV-2 vaccination for patients with inflammatory bowel diseases: recommendations from an international consensus meeting. Gut. 2021;70(4):635-40.
- 6. Alexander JL, Moran GW, Gaya DR, Raine T, Hart A, Kennedy NA, et al. SARS-CoV-2 vaccination for patients with inflammatory bowel disease: a British Society of Gastroenterology Inflammatory Bowel Disease section and IBD Clinical Research Group position statement. Lancet Gastroenterol Hepatol. 2021;6(3):218-24.
- 7. Pratt PK, David N, Weber HC, Little FF, Kourkoumpetis T, Patts GJ, et al. Antibody Response to Hepatitis B Virus Vaccine is Impaired in Patients With Inflammatory Bowel Disease on Infliximab Therapy. Inflamm Bowel Dis. 2018;24(2):380-6.
- 8. Caldera F, Hillman L, Saha S, Wald A, Grimes J, Zhang Y, et al. Immunogenicity of High Dose Influenza Vaccine for Patients with Inflammatory Bowel Disease on Anti-TNF Monotherapy: A Randomized Clinical Trial. Inflamm Bowel Dis. 2020;26(4):593-602.
- 9. D'Amico F, Rabaud C, Peyrin-Biroulet L, Danese S. SARS-CoV-2 vaccination in IBD: more pros than cons. Nat Rev Gastroenterol Hepatol. 2021;18(4):211-3.
- 10. https://op.europa.eu/en/web/eu-vocabularies/dataset/-/resource?uri=http://publications.europa.eu/resource/dataset/eurovoc [assessed 4th October 2021]
- 11. Kennedy NA, Goodhand JR, Bewshea C, Nice R, Chee D, Lin S, et al. Anti-SARS-CoV-2 antibody responses are attenuated in patients with IBD treated with infliximab. Gut. 2021;70(5):865-75.
- 12. Kennedy NA, Lin S, Goodhand JR, Chanchlani N, Hamilton B, Bewshea C, et al. Infliximab is associated with attenuated immunogenicity to BNT162b2 and ChAdOx1 nCoV-19 SARS-CoV-2 vaccines in patients with IBD. Gut. 2021.
- 13. Caron B, Neuville E, Peyrin-Biroulet L. Inflammatory Bowel Disease and COVID-19 Vaccination: A Patients' Survey. Dig Dis Sci. 2021:1-7.
- 14. Dalal RS, McClure E, Marcus J, Winter RW, Hamilton MJ, Allegretti JR. COVID-19 Vaccination Intent and Perceptions Among Patients With Inflammatory Bowel Diseases. Clin Gastroenterol Hepatol. 2021;19(8):1730-2.e2.
- 15. https://www.cdc.gov/vaccines/acip/meetings/downloads/slides-2021-08-13/02-COVID-Dooling-508.pdf. [assessed 4th October 2021]
- 16. Ramasamy MN, Minassian AM, Ewer KJ, Flaxman AL, Folegatti PM, Owens DR, et al. Safety and immunogenicity of ChAdOx1 nCoV-19 vaccine administered in a prime-boost regimen in young and old adults (COV002): a single-blind, randomised, controlled, phase 2/3 trial. Lancet. 2021;396(10267):1979-93.



17. Perry RJ, Tamborska A, Singh B, Craven B, Marigold R, Arthur-Farraj P, et al. Cerebral venous thrombosis after vaccination against COVID-19 in the UK: a multicentre cohort study. Lancet. 2021;398(10306):1147-56.





Manuscript Doi: 10.1093/ecco-jcc/jjac010 **Table 1 – Baseline characteristics**

Age (years; IQR)	43 (33-54)
Gender (%, N)	
Female	60.4% (1969/3258)
Male	39.4% (1283/3258)
Other	0.2% (6/3258)
Country	*.
Southern Europe	69.3% (2103/3031)
Northern Europe	3.7% (111/3031)
Western Europe	11.1% (335/3031)
Central and Eastern Europe	15.9% (482/3031)
Smoking (%, N)	18.4% (597/3251)
Disease type (%, N)	
Crohn's disease	58.0 (1887/3250)
Ulcerative colitis	40.4% (1312/3250)
Unclassified IBD	1.6% (51/3250)
No medical treatment (%, N)	7.8% (255/3272)
5-ASA monotherapy	19.1% (625/3272)
Corticosteroids use	7.1% (231/3272)
Immunomodulators (Methotrexate, Azathioprine/6-	13.7% (449/3272)
Mercaptopurine, calcineurin inhibitors) without biologics	
Biologics (Anti-TNF, vedolizumab or ustekinumab) without	36.8% (1205/3272)
immunomodulators	



Combined immunomodulators and biologics	9.5% (311/3272)
Tofacitinib use	0.5% (18/3272)
Disease activity (%, N)	
Active	58.9% (1927/3272)
Clinical remission	41.1% (1345/3272)
Previous IBD surgery (%, N)	31.4% (1023/3257)
Vaccine received (%, N)	
BNT162b2 (Pfizer/BioNTech)	55.9% (1829/3272)
mRNA-1273 (Moderna)	10.5% (343/3272)
ChAdOx1 nCoV-19 (Oxford/AstraZeneca)	10.4% (339/3272)
JNJ-78436735 (Johnson and Johnson)	1.5% (51/3272)
Sputnik V	0.2% (6/3272)
Other	0.6% (20/3272)
Do not know or did not answer	20.9% (684/3272)

IBD - Inflammatory bowel disease; TNF - tumour necrosis factor; ASA - Aminosalicylates



Table 2 – Univariate logistic regression of the factors predicting fear of being vaccinated

Variable	OR (95% CI)	p-value
Female	1.96 (1.64-2.33)	p<0.001
Age ≥ 60 years old	0.69 (0.55-0.85)	p<0.001
Living in a Central European	1.52 (1.20-1.91)	p<0.001
country		
Active disease	1.15 (0.97-1.36)	0.11
Biologic alone	0.95 (0.80-1.12)	0.54
Immunomodulator alone	0.97 (0.76-1.24)	0.81
Biologic combined with	1.10 (0.84-1.45)	0.49
immunomodulator		
Corticosteroids use	1.41 (1.03-1.94)	0.03

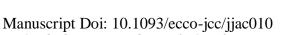


Table 3 – Multivariate logistic regression of the factors predicting fear of being vaccinated

Variable	OR (95% CI)	p-value
Female	1.94 (1.62-2.33)	p<0.001
Age ≥ 60 years old	0.76 (0.60-0.96)	P=0.02
Living in a Central European	1.34 (1.06-1.71)	P=0.02
country		
Corticosteroids use	1.35 (0.97-1.87)	P=0.08





Manuscript Doi: 10.1093/ecco-jcc/jjac010 Table 4 – Vaccination rate stratified by baseline characteristics

Variable	Vaccination rate	p-value
	(%, N)	
Age		<0.001
< 60 years-old	77.2% (2090/2707)	
≥ 60 years old	91.0% (504/554)	
Gender	• .	0.38
Female	78.9% (1550/1965)	
Male	80.6% (1028/1276)	
Other	66.7% (4/6)	
Country		0.08
Southern Europe	79.8% (1675/2100)	
Northern Europe	84.7% (94/111)	
Western Europe	89,0% (298/335)	
Central Europe	71.9% (346/481)	
Smoking		0.32
Yes	78.1% (466/597)	
No	79.9% (2118/2652)	
Disease type		0.46
Crohn's disease	79.5% (1497/1884)	
Ulcerative colitis	79.8% (1045/1310)	
Unclassified IBD	72.6% (37/51)	
Disease activity		0.26
Active	80.2% (1537/1916)	
Clinical remission	78.6% (1057/1345)	
Previous IBD surgery		0.18

JCC YOURNAL OF CHOISTS AND COLITS

Manuscript Doi: 10.1093/ecco-jcc/jjac010

Manuscript Doi: 10.1		
Yes	81.0% (829/1023)	
No	79.0% (1763/2232)	
Immunosuppressive IBD treatment		
5-ASA alone		0.43
Yes	78.4% (490/625)	
No	79.8% (2104/2636)	
Biologics alone		<0.001
Yes	83.0% (999/1203)	
No	77.5% (1595/2058)	
Immunomodulators alone	.60	0.3
Yes	77.7% (349/449)	
No	79.8% (2245/2812)	
Combined therapy with biologics and		0.72
immunomodulators		
Yes	80.3% (249/310)	
No	79.5% (2345/2951)	
Corticosteroids		0.13
Yes	75.7% (174/230)	
No	79.8% (2420/3031)	
Tofacitinib		0.85
Yes	77.8% (14/18)	
No	79.6% (2580/3243)	
	I .	

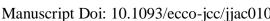
ASA - aminosalicylates



Table 5 - Adverse events from anti-SARS-CoV-2 vaccine stratified by age

Variable	Age < 60 years	Age ≥ 60 years	p-value
	old	old	
Local AE after 1 st dose	59.0%	49.8% (276/554)	<0.001
	(1603/2718)		
Systemic AE after 1 st dose	41.4%	37.9% (210/554)	0.13
	(1124/2718)	:.(
Local AE after 2 nd dose	37.2%	33.4% (185/554)	0.09
	(1010/2718)	CO,	
Systemic AE after 2 nd dose	34.3% (931/2718)	28.2% (156/554)	0.01

AE: Adverse events



Manuscript Doi: 10.1093/ecco-jcc/jjac010 Table 6 – Local and systemic adverse events of anti-SARS-CoV-2 vaccine (N=2594)

Local adverse events	1 st dose of the vaccine	2 nd dose of the vaccine
Pain	65.5% (1698)	40.9% (1060)
Erythema	6.5% (169)	5.6% (144)
Warmth	8.7% (225)	5.4% (139)
Swelling	10.0% (258)	6.6% (172)
Other	5.6% (144)	2.9% (74)
Systemic adverse events	1 st dose of the vaccine	2 nd dose of the vaccine
Fever (T>37.5°C)	9.3% (242)	12.1% (315)
Tiredness	36.5% (947)	31.6% (820)
Shivering	6.6% (172)	7.0% (181)
Muscle pain	18.2% (473)	17.3% (448)
Joint pain	11.1% (289)	12.8% (332)
Headache	20.3% (526)	17.7% (459)
Irritability	3.1% (79)	2.5% (64)
Nausea	5.5% (143)	5.5% (143)
Swollen glands	2.2% (57)	2.1% (55)
Thrombosis	0.08% (2)	0.12% (3)
Other	5.3% (138)	4.1% (105)

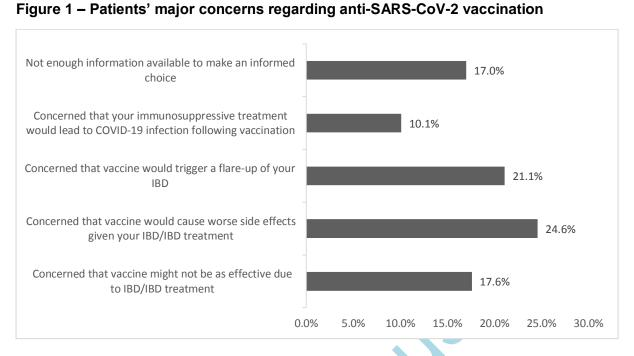


Table 7 – Comparison of anti-SARS-CoV-2 vaccines adverse events between IBD patients in the study cohort and previous studies from the general population

	Stud		BNT162 (Pfizer) ³		mRNA-1 (Modern	_		nCoV-19 AstraZene
Advers e effects	1 st dos e (%)	2 nd dos e (%)	1 st dose 18- 55year s / >55 years (%)	dose 18- 55year s / >55 years (%)	1 st dose 18-64 years / ≥ 65 years (%)	2 nd dose 18-64 years / ≥ 65 years (%)	1 st dose 18-55 years/ 56-69 years (%)	2 nd dose 18-55 years/ 56-69 years (%)
Pain	65.5	40. 9	83.1/71 .1	77.8/66 .1	86.9/74	89.9/83. 2	61.2/43. 3	49/34.5
Erythe ma	6.5	5.6	4.5/4.7	5.9/7.2	3 /2.3	8.9/7.5	0/0	2/0
Warmth	8.7	5.4	N/A	N/A	N/A	N/A	14.3/6.7	12.2/13.8
Swellin g	10.0	6.6	5.8 /6.5	6.3/7.5	6.7/4.4	12.6/10. 8	0/0	0/0
Fever	9.3	12. 1	3.7 /1.4	15.8/10 .9	0.9 /0.3	17.4/10	24.5/0	0/0
Tiredne ss	36.5	31. 6	47.4/34 .4	59.4/50 .1	38.5/38 .5	67.6/58. 3	32.7/16. 7	6.1/17.2
Shiveri ng	6.6	7.0	14/6.3	35.1/22 .7	9.2/5.4	48.6/30. 9	34.7/10	14.3/10.3
Muscle pain	18.2	17. 3	21.3/13 .9	37.3/28 .7	23.7/19 .8	61.5/47. 1	53.1/36. 7	34.7/24.1
Joint pain	11.1	12. 8	11/8.6	21.9/18 .9	16.6/16 .4	45.5/35	32.7/16. 7	6.1/17.2
Headac he	20.3	17. 7	41.9/25 .2	51.7/39	35.4/33 .3	62.8/46. 2	65.3/50	30.6/34.5
Nausea	5.5	5.5	N/A	N/A	9.3/5.2×	21.4/11. 8×	26.5/13. 3	8.2/20.7

x includes vomiting







Manuscript Doi: 10.1093/ecco-jcc/jjac010 Figure 2 – Most common sources of information regarding vaccination

