#### Heliyon 7 (2021) e06158

Contents lists available at ScienceDirect

### Heliyon

journal homepage: www.cell.com/heliyon

**Review article** 

# Recent updates in the clinical trials of therapeutic monoclonal antibodies targeting cytokine storm for the management of COVID-19



## Shikha Patel<sup>a</sup>, Bhagawati Saxena<sup>b</sup>, Priti Mehta<sup>a,\*</sup>

<sup>a</sup> Department of Pharmaceutical Analysis, Institute of Pharmacy, Nirma University, S.G. Highway, Ahmedabad, 382481, India
<sup>b</sup> Department of Pharmacology, Institute of Pharmacy, Nirma University, S.G. Highway, Ahmedabad, 382481, India

#### ARTICLE INFO

Keywords: COVID-19 SARS-CoV-2 ARDS Cytokine storm Therapeutic monoclonal antibody

#### ABSTRACT

Clinical studies have identified a cytokine storm in the third stage of disease progression in critical ill patients with coronavirus disease 2019 (COVID-19). Hence, effectively suppressing the uncontrolled immune response of the host towards the invaded viruses in a cytokine storm is a critical step to prevent the deterioration of patient conditions and decrease the rate of mortality. Therapeutic monoclonal antibodies (mAbs) are found to be effective for the management of acute respiratory distress syndrome in patients with COVID-19. In this review, we compiled all therapeutic mAbs targeting cytokine storm, which are in clinical trials for its repurposing in the management of COVID-19. Compilation of clinical trial data indicated that therapeutic monoclonal antibodies targeting interleukins (IL-6, IL-1ra, IL-8, IL-1β, IL-17A, IL-33), interferon-gamma, tumor necrosis factor-alpha, Pselectin, connective tissue growth factor, plasma kallikrein, tumor necrosis factor superfamily 14, granulocyte macrophage colony stimulating factor, colony stimulating factor 1 receptor, C-C chemokine receptor type 5, cluster of differentiation 14 and 147, vascular endothelial growth factor, programmed cell death protein-1, Angiopoietin - 2, human factor XIIa, complementary protein 5, natural killer cell receptor G2A, human epidermal growth factor receptor 2, immunoglobulin-like transcript 7 receptor, complement component fragment 5a receptor and viral attachment to the human cell were under investigation for management of severely ill patients with COVID-19. Among these, about 65 clinical trials are targeting IL-6 inhibition as the most promising one and Tocilizumab, an IL-6 inhibitor is considered to be the potential candidate to treat cytokine storm associated with the COVID-19.

#### 1. Overview

Coronavirus disease 2019 (COVID-19) is the infectious disease, which affects primarily the lungs, caused by newly identified coronavirus termed as severe acute respiratory syndrome coronavirus 2 (SARS-CoV-2). Patient infected with SARS-CoV-2 was initially discovered at Wuhan, China in December 2019 and is still spreading across the globe (Singhal, 2020). The COVID-19 outbreak was declared as pandemic on March 11, 2020 by the world health organization (WHO) (Coperchini et al., 2020). By September 9, 2020 the number of deaths raised to 896K amongst 27.5 million confirmed cases of COVID-19. The majority of the patients infected with SARS-CoV-2 in this COVID-19 pandemic are clinically asymptomatic or develop mild clinical manifestations like cough, mild fever, or muscle soreness. However, nearly 10–20% of patients (especially geriatric and patients with other co-morbidity) will develop pneumonia and acute respiratory distress syndrome (ARDS) (Soy et al.,

2020). This COVID-19 pandemic created global crises of both public health as well as economic and thus emerged the need for rapid development of vaccines and therapeutic countermeasures (Sempowski et al., 2020). One approach for finding appropriate therapeutics for treating COVID-19 is rapid repurposing of existing drugs (Guy et al., 2020; Harrison, 2020; Lima et al., 2020; Rameshrad et al., 2020; Serafin et al., 2020). Several treatments are under investigation and are tested through clinical trials. The main focus of such clinical trials is the repurposing of existing drugs to effectively treat COVID-19.

Clinical studies have identified markers of cytokine storm in the critically ill patient infected with SARS-CoV-2 and thus correlated the severe deterioration of COVID-19 patients with excessive and uncontrolled production of cytokines. Clinicians are focusing on targeting the suppression of cytokine storm to save the lives of patients (Wan et al., 2020; Ye et al., 2020). Therapeutic monoclonal antibodies (mAbs) are effectively used earlier in respiratory infection in Influenza, SARS,

\* Corresponding author. E-mail address: drpritimehta@nirmauni.ac.in (P. Mehta).

https://doi.org/10.1016/j.heliyon.2021.e06158

Received 15 September 2020; Received in revised form 23 December 2020; Accepted 27 January 2021





<sup>2405-8440/© 2021</sup> The Authors. Published by Elsevier Ltd. This is an open access article under the CC BY-NC-ND license (http://creativecommons.org/licenses/by-nc-nd/4.0/).

middle east respiratory syndrome (MERS), and Ebola (AminJafari and Ghasemi, 2020; Jahanshahlu and Rezaei, 2020; Khan et al., 2017). Therefore, clinicians prefer mAbs targeting cytokine storm for the management of ARDS associated with COVID-19. In this article, we compiled and reviewed all therapeutic mAbs targeting cytokine storm, which are in clinical trials for its repurposing in management of COVID-19 along with a basic discussion about the SARS-CoV-2 virus, different stages of progression of the disease, pathogenesis of cytokine storm emphasizing the potential targets and the impact of cytokine storm with its mitigation.

#### 2. SARS-CoV-2

The novel SARS-CoV-2 is recently identified and added as a new member along previously known members like MERS-CoV and severe acute respiratory syndrome coronavirus (SARS-CoV) into the family of  $\beta$ -coronavirus, which causes severe pulmonary pneumonia and potentially fatal ARDS (Guo et al., 2020). It contains mainly four structural proteins including small envelope glycoprotein, spike glycoprotein, membrane glycoprotein protrudes from the surface of the virus, binds with angiotensin converting enzyme-2 (ACE-2), and facilitates the binding and entry of viruses into the host cells (Astuti and Ysrafil, 2020). Endocytosis of the ACE-2 enzyme along with viral particles of SARS-CoV-2 triggered the loss of ACE-2 mediated cardiovascular protection (Wu et al., 2020a).

#### 3. Phases of disease progression in COVID-19

The disease advancement of COVID-19 is categorized into three different phases: the early infection phase, the pulmonary phase, and the hyper inflammation phase (Figure 1).

#### 3.1. Phase I: early infection: viral invasion and replication

The early infection stage occurs at the instance of inoculation and early establishment of disease. After an incubation period, upper respiratory infection is caused due to invasion of SARS-CoV-2 into the mucosal membranes, especially oral-pharyngeal and nasal membranes. Mild symptoms such as dry cough, malaise, and fever are observed. The virus binds to target cells through ACE-2 and induces an activation of the transmembrane serine protease 2 (TMPRSS2) for S protein priming (Hoffmann et al., 2020). ACE-2 is found on the epithelial cells of the intestine, kidney, lung, and blood vessels (Fang et al., 2020). Symptomatic relief is considered a primary treatment target at this stage. Excellent recovery is witnessed in patients who can successfully limit the virus at this initial stage of disease.

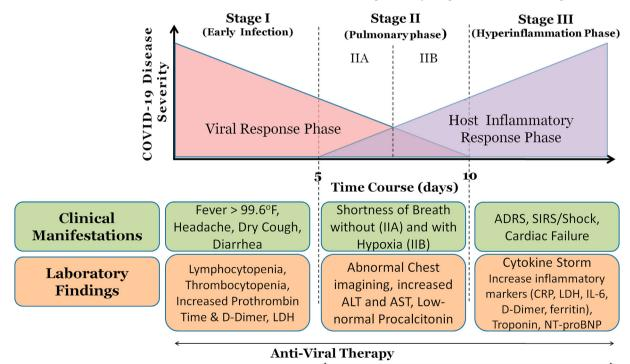
#### 3.2. Phase II: pulmonary involvement without (IIa) and with (IIb) hypoxia

The Phase-II of established pulmonary disease is remarkably characterized by multiplication of SARS CoV-2, and localized pulmonary inflammation. During this stage, clinical manifestations observed in the patients include pneumonia, with fever, cough, and hypoxemia defined as the ratio of arterial oxygen partial pressure to fractional inspired oxygen (PaO2/FiO2 < 300 mm Hg) (Siddiqi and Mehra, 2020). Chest imaging shows diffuse infiltrates or ground-glass opacities in the bilateral lung fields (Bernheim et al., 2020). Blood tests reveal increased lymphocytopenia. Inflammation markers may be found normal or unremarkably elevated (Hassan et al., 2020). Most hospitalization occurs for close observation and management during this stage. Various supportive measures and the previously mentioned antiviral therapies are suggested as a treatment to this stage.

A strong immune system plays a vital role to eliminate the virus even in the elderly and immunocompromised patient with severe clinical manifestations (Lin et al., 2020; Shi et al., 2020; Siddiqi and Mehra, 2020). The SARS CoV-2 continues to infect the lower respiratory tract and leads to pneumonia with progression of disease. The symptoms like dyspnea and hypoxemia are also getting worse (Hassan et al., 2020; Lin et al., 2020; Russell et al., 2020).

#### 3.3. Phase III: systemic hyperinflammation

Fortunately, the COVID-19 is progressive to its third and the most severe stage in a very few patients, who are accompanied with ARDS and



Anti-Cytokine storm therapy

Figure 1. Disease advancement Phases of COVID-19.

hypercytokinemia syndrome (cytokine storm) as the distinct characteristic of pathogenesis (Mehta et al., 2020; Siddiqi and Mehra, 2020). During this stage, the virus continues to replicate and damage the tissues in the ACE-2 expressing organs especially in the lungs. Helper, regulatory and suppressor T cell counts decrease significantly (Qin et al., 2020; Russell et al., 2020). In the patients with most severe disease, the prognosis can be significantly worsened by the hyper production of Interleukins (ILs) (IL-1, IL-2, IL-4, IL-6, IL-7, IL-10, IL-12, IL-13, IL-17); macrophage colony-stimulating factor (M-CSF), granulocyte colony-stimulating factor (G-CSF), granulocyte macrophage colony stimulating factor (GM-CSF); interferon-gamma (IFN-y), fibroblast growth factor; IFN-y induced protein 10 (IP-10); monocyte chemoattractant protein-1 (MCP-1), macrophage inflammatory protein 1 alpha (MIP 1- $\alpha$ ); tumor necrosis factor (TNF- $\alpha$ ), hepatocyte growth factor (HGF), vascular endothelial growth factor (VEGF), C-reactive protein, D-dimer and ferritin (Costela-Ruiz et al., 2020; Huang et al., 2020). High levels of N-terminal pro B-type natriuretic peptide and troponin can also be observed. The remarkable raise in the cytokines level in these severe cases specifies cytokine storm (also termed as cytokine-release

syndrome) with subsequent ARDS, which is the primary cause of mortality in critically ill patients with COVID-19 (Fu et al., 2020; Mehta et al., 2020; Shi et al., 2020; Zhang et al., 2020a, b, c, d, e).

#### 4. Cytokine storm

Cytokine storm is an uncontrolled immune response of the host towards viral infection characterized by sharp increase in proinflammatory cytokines (Ragab et al., 2020). Cytokine storm is seen more commonly in chimeric antigen receptor T-cell (CAR-T) therapy (Norelli et al., 2018) and in immune diseases such as viral infections (Teijaro, 2017) and organ transplantation sepsis (Chousterman et al., 2017). Previous clinical findings postulate that cytokine storm is considered to participate as a crucial player in the deterioration of condition of patients with COVID-19 (Chen et al., 2020a, b; Gao et al., 2020; Sun et al., 2020; Wan et al., 2020; Ye et al., 2020). Condition deteriorated from pneumonia through ARDS, culminating in systemic inflammation and ultimately multi-system organ failure (Ragab et al., 2020). Laboratory and clinical findings seen in SARS-CoV-2 infected patients are similar to that of previously occurring

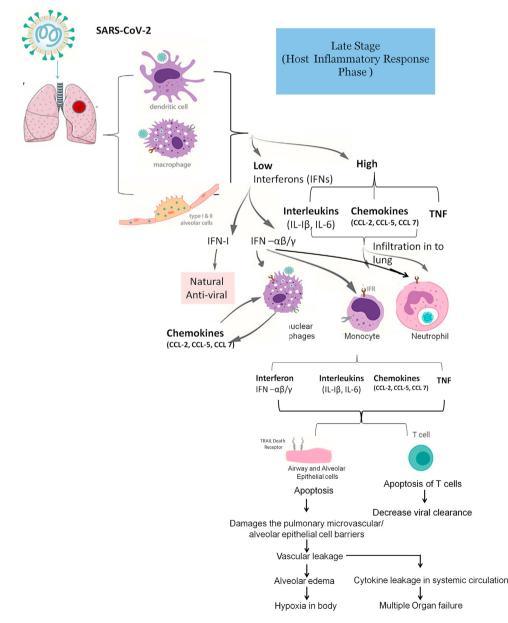


Figure 2. Pathogenesis of cytokine Storm with Potential Target.

infections with influenza virus, MERS-CoV and SARS-CoV. This suggests that the pathogenesis of cytokine storm in all these infections falls under the same umbrella (Soy et al., 2020).

Cytokine storm is characterized by the abnormal release of circulating cytokines. There are five types of cytokines, which include interferons (IFNs), ILs, tumor necrosis factor, chemokines, and colony stimulating factor. IFNs are involved in the regulation of innate immunity and antiproliferative effects. IFNs are having an immunomodulatory effect and primarily express genes that encode proteins having antiviral properties (Friedman, 2008). ILs are proinflammatory and are involved in the growth and differentiation of leukocytes. Chemokines are proinchemotaxis, leukocyte recruitment. flammatory and control Colony-stimulating factors simulate differentiation and proliferation of hematopoietic progenitor cells and participate in amplification cascade of inflammatory response. Lastly, tumor necrosis factor is considered as the central cytokine in viral infection, which stimulates cytotoxic T cells (Coperchini et al., 2020; Tisoncik et al., 2012).

Figure 2 depicts the pathogenesis of cystokine storm. In the initial stage of viral infection, there is the delayed release of IFNs, chemokines, and cytokines occurring in dendritic cells, macrophages, and pulmonary epithelial cells. In the later stage of viral infection, the cells secrete lower amount of the IFNs and higher amount of interleukin (IL), tumor necrosis factor (TNF) and C-C motif chemokine ligand (CCL) (Cheung et al., 2005; Lau et al., 2013; Law et al., 2005). IFNs are antiviral while IL (IL-1  $\beta$ , IL-6), TNF and CCL (CCL-2, CCL-3, and CCL-5) are proinflammatory cytokines. IFNs (IFN–I, IFN- $\alpha/\beta$ ) are the natural host immune defence response produced by the body against viral infections in the initial stages of viral infection (Channappanavar et al., 2019; García-Sastre and Biron, 2006). However, due to delayed and release of IFNs in lower amounts impedes the body's antiviral response against invading pathogens (Channappanavar et al., 2019). Later the increased release of chemokines attracts and subsequently an excessive infiltration of many inflammatory cells, such as monocytes and neutrophils into the lung tissue and thus results in the injury of the lung (Ye et al., 2020). The delayed release of IFN-  $\alpha/\beta$  activates mononuclear macrophages through their receptors present on their surfaces (Channappanavar et al., 2016). Activated mononuclear macrophages results in release of chemokines (such as CCL2, CCL7, and CCL12), which are monocyte chemoattractant and causes additional accretion of mononuclear macrophages which in turn generate augmented levels of proinflammatory cytokines (IL1- β,

IL-6 and TNF). Elevated levels of these proinflammatory cytokines results in the apoptosis of cytotoxic T lymphocytes, which additionally hampers the clearance of viral particles. IFN-  $\alpha/\beta$  and IFN-  $\gamma$  causes the apoptosis of alveolar and airway epithelial cells via acting on TRAIL–death receptor 5 (Herold et al., 2008; Högner et al., 2013) and results in subsequent damage of the pulmonary microvasculature and disruption of alveolar epithelial cell barriers and results in vascular leakage and subsequently alveolar edema, which eventually leading to hypoxemia in the body. Leakage in the systemic circulation further leads to multiple organ failure (Ye et al., 2020).

Data regarding the correlation between COVID-19 and cytokine storm are still limited. However, reports of clinical findings in a patient affected with SARS CoV-2 revealed that pro-inflammatory cytokines such as IL-1 $\beta$ , IL-2, IL-4, IL-6, IL-7, IL-8, IL-9, IL-10, IFN- $\gamma$ , GM-CSF, TNF- $\alpha$  are significantly elevated (Wu et al., 2020b). Clinical studies show that the levels of IL-6 are significantly elevated in the complicated cases of COVID-19 and highly correlated with clinical outcomes (Coomes and Haghbayan, 2020).

# 5. Role of therapeutic monoclonal antibodies to reduce cytochrome strom

Several biological agents like convalescent plasma, neutralize antibodies, mAbs, IFNs aiming towards inflammatory cytokines and cytokines receptors have been preferred for the management of ARDS in patients as potential candidates. They alleviate the effects of cytokines released in response to the COVID-19 and reduce lung damage in severely ill patients. Several studies have trailed strategies to dampen inflammatory responses. We would like to focus on the significance of therapeutic mAbs targeting cytokine storm in the management of COVID-19 based on ongoing clinical trials.

#### 6. Methodology

Data were collected from the website of Clinical trials.gov up to 9 September 2020 and analysed for the number of mAbs under clinical trials. The mAbs are classified as per their biological targets and further scrutinized as per the registered phase of clinical trials to identify the most druggable biological target and potential candidate to treat COVID-19 related cytokine storm.

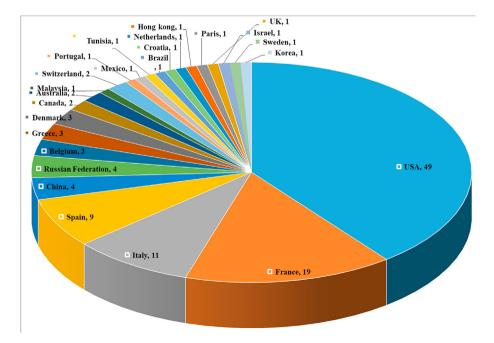


Figure 3. Comparison of ongoing clinical studies of therapeutic monoclonal antibodies for management of Covid-19 in different countries.

#### Table 1. Status of ongoing clinical trials for repurposing of Therapeutic Monoclonal Antibodies in management of Covid-19.

No Drug Name	Title of Study	Country	Current Status	Phase of Clinical Study	Link	Registration No	Entered	Last updat posted dat
6 receptors (sIL-6R a	and mIL-6R) Inhibitor							
Toclizumab	A RCT - Safety & Efficacy of Tocilizumab - Tx of Severe COVID-19: ARCHITECTS	USA	Recruiting	Phase-3	https://clinicaltrials.gov/ct2/show/NCT04412772	NCT04412772	02-06-2020	02-06-202
	Tocilizumab for Prevention of Respiratory Failure in Patients With Severe COVID-19 Infection	USA	Recruiting	Phase-2	https://clinicaltrials.gov/ct2/show/NCT04377659	NCT04377659	06-05-2020	21-08-202
	Efficacy of Tocilizumab on Patients With COVID-19	USA	Active, not recruiting	Phase-3	https://clinicaltrials.gov/ct2/show/NCT04356937	NCT04356937	22-04-2020	24-08-202
	Tocilizumab for Patients With Cancer and COVID-19 Disease	USA	Suspended	Phase-2	https://clinicaltrials.gov/ct2/show/NCT04370834	NCT04370834	01-05-2020	13-08-20
	The Use of Tocilizumab in the Management of Patients Who Have Severe COVID-19 With Suspected Pulmonary Hyper inflammation	Israel	Recruiting	Phase-4	https://clinicaltrials.gov/ct2/show/NCT04377750	NCT04377750	06-05-2020	06-05-20
	A Study in Patients With COVID-19 and Respiratory Distress Not Requiring Mechanical Ventilation, to Compare Standard-of-care With Anakinra and Tocilizumab Treatment The Immunomodulation-CoV Assessment (ImmCoVA) Study		Recruiting	Phase-2	https://clinicaltrials.gov/ct2/show/NCT04412291	NCT04412291	02-06-2020	26-06-202
	Efficacy of Tocilizumab in Modifying the Inflammatory Parameters of Patients With COVID-19 (COVITOZ-01) (COVITOZ-01)	Spain	Recruiting	Phase-2	https://clinicaltrials.gov/ct2/show/NCT04435717	NCT04435717	17-06-2020	17-06-202
	Serum IL-6 and Soluble IL-6 Receptor in Severe COVID- 19 Pneumonia Treated With Tocilizumab (UHID-COVID19)	Croatia	Not yet recruiting	Not mentioned	https://clinicaltrials.gov/ct2/show/NCT04359667	NCT04359667	24-04-2020	09-06-202
	A Study to Evaluate the Efficacy and Safety of Remdesivir Plus Tocilizumab Compared With Remdesivir Plus Placebo in Hospitalized Participants With Severe COVID- 19 Pneumonia (REMDACTA)	USA	Recruiting	Phase-3	https://clinicaltrials.gov/ct2/show/NCT04409262	NCT04409262	01-06-2020	13-08-202
	A Study to Investigate Intravenous Tocilizumab in Participants With Moderate to Severe COVID-19 Pneumonia (MARIPOSA)	USA	Active, not recruiting	Phase-2	https://clinicaltrials.gov/ct2/show/NCT04363736	NCT04363736	27-04-2020	30-06-202
	A Study to Evaluate the Efficacy and Safety of Tocilizumab in Hospitalized Participants With COVID-19 Pneumonia	USA	Active, not recruiting	Phase-3	https://clinicaltrials.gov/ct2/show/NCT04372186	NCT04372186	01-05-2020	21-08-20
	A Study to Evaluate the Safety and Efficacy of Tocilizumab in Patients With Severe COVID-19 Pneumonia	USA	Completed	Phase-3	https://Clinicaltrials.gov/ct2/show/NCT04320615	NCT04320615	25-03-2020	31-07-203
	Randomized, Embedded, Multifactorial Adaptive Platform Trial for Community- Acquired Pneumonia	Australia	Recruiting	Phase-4	https://Clinicaltrials.gov/show/NCT02735707	NCT02735707	13-04-2020	21-07-20
	Tocilizumab vs CRRT in Management of Cytokine Release Syndrome (CRS) in COVID-19	China	Recruiting	Not mentioned	https://Clinicaltrials.gov/show/NCT04306705	NCT04306705	13-03-2020	17-03-20
	Favipiravir Combined With Tocilizumab in the Treatment of Corona Virus Disease 2019	China	Recruiting	Not applicable	https://Clinicaltrials.gov/show/NCT04310228	NCT04310228	17-03-2020	10-04-203
	Tocilizumab for SARS-CoV2 (COVID-19) Severe Pneumonitis	Italy	Active, not recruiting	Phase-2	https://Clinicaltrials.gov/show/NCT04315480	NCT04315480	19-03-2020	13-04-20
	Tocilizumab in COVID-19 Pneumonia (TOCIVID-19)	Italy	Recruiting	Phase-2	https://Clinicaltrials.gov/show/NCT04317092	NCT04317092	20-03-2020	13-07-202
	Treatment of COVID-19 Patients With Anti-interleukin Drugs	Belgium	Recruiting	Phase-3	https://Clinicaltrials.gov/show/NCT04330638	NCT04330638	01-04-2020	09-07-202
	Tocilizumab to Prevent Clinical Decompensation in Hospitalized, Non-critically Ill Patients With COVID-19 Pneumonitis	USA	Completed	Phase-2	https://Clinicaltrials.gov/show/NCT04331795	NCT04331795	02-04-2020	03-08-202
	CORIMUNO-19 - Tocilizumab Trial - TOCI (CORIMUNO- TOCI)	France	Active, not recruiting	Phase-2	https://Clinicaltrials.gov/show/NCT04331808	NCT04331808	02-04-2020	28-04-202
	Clinical Trial of Combined Use of Hydroxychloroquine, Azithromycin, and Tocilizumab for the Treatment of COVID- 19	Spain	Recruiting	Phase-2	https://Clinicaltrials.gov/show/NCT04332094	NCT04332094	02-04-2020	07-04-20
	Efficacy and Safety of Tocilizumab in the Treatment of SARS- CoV-2 Related Pneumonia	Italy	Recruiting	Not mentioned	https://Clinicaltrials.gov/show/NCT04332913	NCT04332913	03-04-2020	13-04-202

(continued on next page)

6

Sr. No Drug Name	Title of Study	Country	Current Status	Phase of Clinical Study	Link	Registration No	Entered	Last update posted date
	Prospective Study in Patients With Advanced or Metastatic Cancer and SARS-CoV-2 Infection	France	Suspended	Phase-2	https://Clinicaltrials.gov/show/NCT04333914	NCT04333914	03-04-2020	16-06-2020
	Checkpoint Blockade in COVID-19 Pandemic	Spain	Recruiting	Phase-2	https://Clinicaltrials.gov/show/NCT04335305	NCT04335305	06-04-2020	09-06-2020
	Personalised Immunotherapy for SARS-CoV-2 (COVID-19) Associated With Organ Dysfunction	Greece	Recruiting	Phase-2	https://Clinicaltrials.gov/show/NCT04339712	NCT04339712	09-04-2020	22-04-2020
	Study to Evaluate the Efficacy and Safety of Tocilizumab Versus Corticosteroids in Hospitalised COVID-19 Patients With High Risk of Progression	Malaysia	Not yet recruiting	Phase-3	https://Clinicaltrials.gov/show/NCT04345445	NCT04345445	14-04-2020	14-04-2020
	Efficacy of Early Administration of Tocilizumab in COVID-19 Patients	Italy	Terminated	Phase-2	https://Clinicaltrials.gov/show/NCT04346355	NCT04346355	15-04-2020	22-06-2020
	Anti-il6 Treatment of Serious COVID-19 Disease With Threatening Respiratory Failure	Denmark	Recruiting	Phase-2	https://ClinicalTrials.gov/show/NCT04322773	NCT04322773	26-03-2020	07-04-2020
	Clinical Trial to Evaluate the Effectiveness and Safety of Tocilizumab for Treating Patients With COVID-19 Pneumonia	Spain	Recruiting	Phase-2	https://clinicaltrials.gov/ct2/show/NCT04445272	NCT04445272	24-06-2020	24-06-2020
	Tocilizumab to Prevent Clinical Decompensation in Hospitalized, Non-critically Ill Patients With COVID-19 Pneumonitis (COVIDOSE)	USA	Completed	Phase-2	https://Clinicaltrials.gov/show/NCT04331795	NCT04331795	02-04-2020	03-08-2020
	The Fleming [FMTVDM] Directed CoVid-19 Treatment Protocol	USA	Enrolling by invitation	Phase-2, Phase-3	https://Clinicaltrials.gov/show/NCT04349410	NCT04349410	16-04-2020	09-07-2020
	Tocilizumab in the Treatment of Coronavirus Induced Disease (COVID-19) (CORON-ACT)	Switzerland	Recruiting	Phase-2	https://clinicaltrials.gov/ct2/show/NCT04335071	NCT04335071	06-04-2020	28-04-2020
	Tocilizumab Versus Methylprednisolone in the Cytokine Release Syndrome of Patients With COVID-19	Portugal	Not yet recruiting	Phase-2	https://clinicaltrials.gov/ct2/show/NCT04377503	NCT04377503	06-05-2020	06-05-2020
	Tocilizumab Treatment in Patients With COVID-19	Mexico	Recruiting	Phase-2	https://clinicaltrials.gov/ct2/show/NCT04363853	NCT04363853	27-04-2020	17-06-2020
	Assessment of Efficacy and Safety of Tocilizumab Compared to DefeROxamine, Associated With Standards Treatments in COVID-19 (+) Patients Hospitalized In Intensive Care in Tunisia (TRONCHER)	Tunisia	Not yet recruiting	Phase-3	https://clinicaltrials.gov/ct2/show/NCT04361032	NCT04361032	24-04-2020	27-08-2020
	Prospective Study in Patients With Advanced or Metastatic Cancer and SARS-CoV-2 Infection (IMMUNONCOVID)	France	suspended	Phase-2	https://clinicaltrials.gov/ct2/show/NCT04333914	NCT04333914	03-04-2020	16-06-2020
	Ultra Low Doses of Therapy With Radiation Applicated to COVID-19 (ULTRA-COVID)	Spain	Recruiting	Not applicable	https://clinicaltrials.gov/ct2/show/NCT04394182	NCT04394182	19-05-2020	19-05-2020
	Safety and Efficacy of Tocilizumab in Moderate to Severe COVID-19 With Inflammatory Markers (TOCIBRAS)	Brazil	Terminated	Phase-3	https://clinicaltrials.gov/ct2/show/NCT04403685	NCT04403685	27-05-2020	26-08-2020
	Tocilizumab for SARS-CoV-2 (COVID-19) Severe Pneumonitis	Italy	Active, not recruiting	Phase-2	https://clinicaltrials.gov/ct2/show/NCT04315480	NCT04315480	19-03-2020	13-04-2020
	Tocilizumab for the Treatment of Cytokine Release Syndrome in Patients With COVID-19 (SARS-CoV-2 Infection)	USA	Withdrawn	Phase - 3	https://clinicaltrials.gov/ct2/show/NCT04361552	NCT04361552	24-04-2020	18-06-2020
	Tocilizumab in Coronavirus-19 Positive Patients	Canada	Not yet recruiting	Phase - 3	https://clinicaltrials.gov/ct2/show/NCT04423042	NCT04423042	09-06-2020	22-07-2020
	Comparison of Tocilizumab Plus Dexamethasone vs. Dexamethasone for Patients With Covid-19 (TOCIDEX)	France	Recruiting	Phase-2	https://clinicaltrials.gov/ct2/show/NCT04476979	NCT04476979	20-07-2020	18-08-2020
	A Trial Using ANAKINRA, TOCILIZUMAB Alone or in Association With RUXOLITINIB in Severe Stage 2b and 3 of COVID19-associated Disease (INFLAMMACOV)	France	Not yet recruiting	Phase - 3	https://clinicaltrials.gov/ct2/show/NCT04424056	NCT04424056	09-06-2020	23-06-2020
	Toclizumam Versus Dexamethasone in Severe Covid-19 Cases	Eygpt	Completed	Not applicable	https://clinicaltrials.gov/ct2/show/NCT04519385	NCT04519385	19-08-2020	25-08-2020

7

Sr. No	Drug Name	Title of Study	Country	Current Status	Phase of Clinical Study	Link	Registration No	Entered	Last update posted date
2	Sarilumab	Sarilumab for Patients With Moderate COVID-19 Disease	USA	Recruiting	Phase-2	https://clinicaltrials.gov/ct2/show/NCT04359901	NCT04359901	24-04-2020	30-07-2020
		Evaluation of the Efficacy and Safety of Sarilumab in Hospitalized Patients With COVID-19	USA	Active, not recruiting	Phase-2, Phase-3	https://clinicaltrials.gov/ct2/show/NCT04315298	NCT04315298	19-03-2020	01-09-2020
		Cohort Multiple Randomized Controlled Trials Open-label of Immune Modulatory Drugs and Other Treatments in COVID- 19 Patients -Sarilumab Trial - CORIMUNO-19 - SARI (CORIMUNO-SARI)	France	Active, not recruiting	Phase-2, Phase-3	https://clinicaltrials.gov/ct2/show/NCT04324073	NCT04324073	27-03-2020	15-04-2020
		Sarilumab COVID-19	Canada	Active, not recruiting	Phase - 3	https://clinicaltrials.gov/ct2/show/NCT04327388	NCT04327388	31-03-2020	17-08-2020
		Efficacy of Subcutaneous Sarilumab in Hospitalised Patients With Moderate-severe COVID-19 Infection (SARCOVID) (SARCOVID)	Spain	Recruiting	Phase-2	https://clinicaltrials.gov/ct2/show/NCT04357808	NCT04357808	22-04-2020	04-08-2020
		Study of Immune Modulatory Drugs and Other Treatments in COVID-19 Patients: Sarilumab, Azithromycin, Hydroxychloroquine Trial - CORIMUNO-19 - VIRO (CORIMUNO-VIRO)	France	suspended	Phase-2, Phase-3	https://clinicaltrials.gov/ct2/show/NCT04341870	NCT04341870	10-04-2020	06-05-2020
		Anti-il6 Treatment of Serious COVID-19 Disease With Threatening Respiratory Failure	Denmark	Recruiting	Phase-2	https://Clinicaltrials.gov/show/NCT04322773	NCT04322773	26-03-2020	07-04-2020
		Study on the Use of Sarilumab in Patients With COVID-19 Infection	Italy	Not yet recruiting	Early Phase-1	https://clinicaltrials.gov/ct2/show/NCT04386239	NCT04386239	13-05-2020	13-05-2020
		Clinical Trial of Sarilumab in Adults With COVID-19 (SARICOR)	Spain	Not yet recruiting	Phase-2	https://clinicaltrials.gov/ct2/show/NCT04357860	NCT04357860	22-04-2020	27-04-2020
		Randomized, Embedded, Multifactorial Adaptive Platform Trial for Community- Acquired Pneumonia (REMAP-CAP)	Australia	Recruiting	Phase-4	https://clinicaltrials.gov/ct2/show/NCT02735707	NCT02735707	13-04-2020	21-07-2020
		Efficacy and Safety of Novel Treatment Options for Adults With COVID-19 Pneumonia (CCAP)	Denmark	Recruiting	Phase-3	https://clinicaltrials.gov/ct2/show/NCT04345289	NCT04345289	14-04-2020	31-07-2020
3	Sirkumab	A Study to Evaluate the Efficacy and Safety of Sirukumab in Confirmed Severe or Critical Confirmed Coronavirus Disease (COVID)-19	Belgium	Recruiting	Phase-2	https://clinicaltrials.gov/ct2/show/NCT04380961	NCT04380961	08-05-2020	02-09-2020
4	Clazakizumab	Study for the Use of the IL-6 Inhibitor Clazakizumab in Patients With Life-threatening COVID-19 Infection	USA	Not yet recruiting	Phase-2	https://clinicaltrials.gov/ct2/show/NCT04381052	NCT04381052	08-05-2020	08-05-2020
		A Randomized Placebo-controlled Safety and Dose-finding Study for the Use of the IL-6 Inhibitor Clazakizumab in Patients With Life-threatening COVID-19 Infection	USA	Recruiting	Phase-2	https://clinicaltrials.gov/ct2/show/NCT04343989	NCT04343989	14-04-2020	06-05-2020
		Clazakizumab (Anti-IL- 6 Monoclonal) Compared to Placebo for COVID19 Disease	USA	Recruiting	Phase-2	https://clinicaltrials.gov/ct2/show/NCT04348500	NCT04348500	16-04-2020	05-06-2020
		Use of the Interleukin-6 Inhibitor Clazakizumab in Patients With Life-threatening COVID-19 Infection	USA	Recruiting	Phase-2	https://clinicaltrials.gov/ct2/show/NCT04363502	NCT04363502	27-04-2020	19-08-2020
5	Olokizumab	Study of the Efficacy and Safety of a Single Administration of Olokizumab and RPH-104 With Standard Therapy in Patients With Severe Severe Acute Respiratory Syndrome Coronavirus 2 (SARS-CoV-2) Infection (COVID-19)	Russian Federation	Recruiting	Phase-2, Phase-3	https://clinicaltrials.gov/ct2/show/NCT04380519	NCT04380519	08-05-2020	08-05-2020
5	Siltuximab	Efficacy and Safety of Siltuximab vs. Corticosteroids in Hospitalized Patients With COVID-19 Pneumonia	Spain	Recruiting	Phase-2	https://clinicaltrials.gov/ct2/show/NCT04329650	NCT04329650	01-04-2020	17-04-2020
		An Observational Case-control Study of the Use of Siltuximab in ARDS Patients Diagnosed With COVID-19 Infection (SISCO)	Italy	Completed	Not mentioned	https://clinicaltrials.gov/ct2/show/NCT04322188	NCT04322188	26-03-2020	01-06-2020
		Treatment of COVID-19 Patients With Anti-interleukin Drugs	Belgium	Recruiting	Phase-3	https://Clinicaltrials.gov/show/NCT04330638	NCT04330638	01-04-2020	09-07-2020
7	Levilimab	A Clinical Trial of the Efficacy and Safety of Levilimab (BCD- 089) in Patients With Severe COVID-19 (CORONA)	Russian Federation	Active, not recruiting	Phase-3	https://clinicaltrials.gov/ct2/show/NCT04397562	NCT04397562	21-05-2020	11-06-2020

(continued on next page)

8

Sr. No	Drug Name	Title of Study	Country	Current Status	Phase of Clinical Study	Link	Registration No	Entered	Last updat posted dat
GM-C	SF Inhibitor								
8	Lenzilumab	Phase 3 Study to Evaluate Efficacy and Safety of Lenzilumab in Hospitalized Patients With COVID-19 Pneumonia	USA	Recruiting	Phase-3	https://clinicaltrials.gov/ct2/show/NCT04351152	NCT04351152	17-04-2020	05-08-202
9	Mavrilimumab	Mavrilimumab to Reduce Progression of Acute Respiratory Failure in COVID-19 Pneumonia and Systemic Hyper- inflammation	USA	Recruiting	Phase-2	https://clinicaltrials.gov/ct2/show/NCT04399980	NCT04399980	22-05-2020	14-07-202
		Mavrilimumab in Severe COVID-19 Pneumonia and Hyper- inflammation (COMBAT-19) (COMBAT-19)	Italy	Not yet recruiting	Phase-2	https://clinicaltrials.gov/ct2/show/NCT04397497	NCT04397497	21-05-2020	26-05-202
		Study of Mavrilimumab (KPL-301) in Participants Hospitalized With Severe Corona Virus Disease 2019 (COVID-19) Pneumonia and Hyper-inflammation	USA	Recruiting	Phase-2, Phase-3	https://clinicaltrials.gov/ct2/show/NCT04447469	NCT04447469	25-06-2020	17-08-202
10	TJ003234	Study of TJ003234 (Anti-GM-CSF Monoclonal Antibody) in Subjects With Severe Coronavirus Disease 2019 (COVID-19)	USA	Recruiting	Phase-1, Phase-2	https://clinicaltrials.gov/ct2/show/NCT04341116	NCT04341116	10-04-2020	14-07-202
11	Gimsilumab	A Study to Assess the Efficacy and Safety of Gimsilumab in Subjects With Lung Injury or Acute Respiratory Distress Syndrome Secondary to COVID-19 (BREATHE).	USA	Recruiting	Phase-2	https://clinicaltrials.gov/ct2/show/NCT04351243	NCT04351243	17-04-2020	04-09-202
12	Otilimab	Investigating Otilimab in Patients With Severe Pulmonary COVID-19 Related Disease (OSCAR)	USA	Recruiting	Phase-2	https://clinicaltrials.gov/ct2/show/NCT04376684	NCT04376684	06-05-2020	02-09-202
ΓNFα	Inhibitor								
13	Infliximab/ Infliximab-abda		USA	Recruiting	Phase-2	https://clinicaltrials.gov/ct2/show/NCT04425538	NCT04425538	11-06-2020	11-06-202
P-sele	ctin Blocker								
14	Crizanlizumab	Crizanlizumab for Treating COVID-19 Vasculopathy	USA	Recruiting	Phase-2	https://clinicaltrials.gov/ct2/show/NCT04435184	NCT04435184	17-06-2020	13-07-202
CTGF	Inhibitor								
15	Pamrevlumab	Study of the Efficacy and Safety of Intravenous Pamrevlumab, in Hospitalized Patients With Acute COVID- 19 Disease	USA	Recruiting	Phase-2	https://clinicaltrials.gov/ct2/show/NCT04432298	NCT04432298	16-06-2020	24-06-202
CSF-1	R Inhibitor	· · · · · · · · · · · · · · · · · · ·							
16	Axatilimab	A Phase 2 Study to Evaluate Axatilimab for Hospitalized Patients With Respiratory Involvement Secondary to COVID- 19	USA	Suspended	Phase-2	https://clinicaltrials.gov/ct2/show/NCT04415073	NCT04415073	04-06-2020	11-08-202
IL-1β	Blocker								
17	Canakinumab	Observational Study, Use of Canakinumab Administered Subcutaneously in the Treatment COVID-19 Pneumonia	Italy	Not yet Recruiting	Not mentioned	https://clinicaltrials.gov/ct2/show/NCT04348448	NCT04348448	16-04-2020	16-04-202
		Study of Efficacy and Safety of Canakinumab Treatment for CRS in Participants With COVID-19-induced Pneumonia (CAN-COVID)	USA	Recruiting	Phase-3	https://clinicaltrials.gov/ct2/show/NCT04362813	NCT04362813	27-04-2020	24-08-202
		Canakinumab in Covid-19 Cardiac Injury (The Three C Study)	USA	Active, not recruiting	Phase-2	https://clinicaltrials.gov/ct2/show/NCT04365153	NCT04365153	28-04-2020	03-09-202
		Canakinumab in Patients With COVID-19 and Type 2 Diabetes (CanCovDia)	Switzerland	Not yet Recruiting	Phase-3	https://clinicaltrials.gov/ct2/show/NCT04510493	NCT04510493	12-08-2020	19-08-202
TNFSI	F14 Inhibitor								
18	CERC-002 - An anti-LIGHT fully human monoclonal antibody	Clinical Trial to Evaluate CERC-002 in Adults With COVID- 19 Pneumonia and Acute Lung Injury	USA	Recruiting	Phase-2	https://clinicaltrials.gov/ct2/show/NCT04412057	NCT04412057	02-06-2020	01-09-202
								(continued	on next pag

Sr. No	Drug Name	Title of Study	Country	Current Status	Phase of Clinical Study	Link	Registration No	Entered	Last updat posted dat
Anti (	CD14			·	·		·		
19	REGN10933 + REGN10987 combination	Safety, Tolerability, and Efficacy of Anti-Spike (S) SARS- CoV-2 Monoclonal Antibodies for Hospitalized Adult Patients With COVID-19	USA	Recruiting	Phase-1, Phase-2	https://clinicaltrials.gov/ct2/show/NCT04426695	NCT04426695	11-06-2020	04-09-202
	therapy	Study Assessing the Efficacy and Safety of Anti-Spike SARS CoV-2 Monoclonal Antibodies for Prevention of SARS CoV-2 Infection Asymptomatic in Healthy Adults Who Are Household Contacts to an Individual With a Positive SARS- CoV-2 RT-PCR Assay		Recruiting	Phase-3	https://clinicaltrials.gov/ct2/show/NCT04452318	NCT04452318	30-06-2020	01-09-202
		Study Assessing the Safety, Tolerability, Pharmacokinetics, and Immunogenicity of Repeated Subcutaneous Doses of Anti-Spike (S) SARS-CoV-2 Monoclonal Antibodies (REGN10933 + REGN10987) in Adult Volunteers as Related to COVID-19		Recruiting	Phase-1	https://clinicaltrials.gov/ct2/show/NCT04519437	NCT04519437	19-08-2020	19-08-202
20	IC14 - An antibody to the CD14 pattern- recognition receptor	IC14 (Anti-CD14) Treatment in Patients With SARS-CoV-2 (COVID-19)	USA	Not yet recruiting	Phase-2	https://clinicaltrials.gov/ct2/show/NCT04391309	NCT04391309	18-05-2020	24-06-2020
IL-1ra	inhibitor								
21	Anakinra	Efficacy of Intravenous Anakinra and Ruxolitinib During COVID-19 Inflammation (JAKINCOV)	France	Not yet recruiting	Phase-2	https://clinicaltrials.gov/ct2/show/NCT04366232	NCT04366232	28-04-2020	09-06-2020
		Early Identification and Treatment of Cytokine Storm Syndrome in Covid-19	USA	Not yet recruiting	Phase-3	https://clinicaltrials.gov/ct2/show/NCT04362111	NCT04362111	24-04-2020	24-04-202
		A Trial Using ANAKINRA, TOCILIZUMAB Alone or in Association With RUXOLITINIB in Severe Stage 2b and 3 of COVID19-associated Disease (INFLAMMACOV)	France	Not yet recruiting	Phase-3	https://clinicaltrials.gov/ct2/show/NCT04424056	NCT04424056	09-06-2020	23-06-2020
		Anakinra for COVID-19 Respiratory Symptoms (ANACONDA)	France	Recruiting	Phase-3	https://clinicaltrials.gov/ct2/show/NCT04364009	NCT04364009	27-04-2020	14-05-202
		Personalised Immunotherapy for SARS-CoV-2 (COVID-19) Associated With Organ Dysfunction (ESCAPE)	Greece	Recruiting	Phase-2	https://clinicaltrials.gov/ct2/show/NCT04339712	NCT04339712	09-04-2020	22-04-202
		suPAR-guided Anakinra Treatment for Validation of the Risk and Management of Respiratory Failure by COVID-19 (SAVE) (SAVE)	Greece	Recruiting	Phase-2	https://clinicaltrials.gov/ct2/show/NCT04357366	NCT04357366	22-04-2020	27-04-2020
		CORIMUNO-ANA: Trial Evaluating Efficacy Of Anakinra In Patients With Covid-19 Infection (CORIMUNO-ANA)	Paris	Not yet recruiting	Phase-2	https://clinicaltrials.gov/ct2/show/NCT04341584	NCT04341584	10-04-2020	14-04-202
		Efficacy and Safety of Emapalumab and Anakinra in Reducing Hyperinflammation and Respiratory Distress in Patients With COVID-19 Infection.	Italy	Recruiting	Phase-2, Phase-3	https://clinicaltrials.gov/ct2/show/NCT04324021	NCT04324021	27-03-2020	12-08-2020
IL-8 II	nhibitor								
22	HuMax IL8 (BMS-986253)	Anti-Interleukin-8 (Anti-IL-8) for Patients With COVID-19	USA	Recruiting	Phase-2	https://clinicaltrials.gov/ct2/show/NCT04347226	NCT04347226	15-04-2020	01-05-2020
IFN-γ	Neutralizer								
23	Emapalumab -	Efficacy and Safety of Emapalumab and Anakinra in Reducing Hyperinflammation and Respiratory Distress in Patients With COVID-19 Infection.	Italy	Recruiting	Phase-2, Phase-3	https://clinicaltrials.gov/ct2/show/NCT04324021	NCT04324021	27-03-2020	12-08-202
Plasm	a kallikrein Inhil	bitor							
24	Lanadelumab	Lanadelumab for Treatment of COVID-19 Disease	Netherlands	Not yet recruiting	Phase-1, Phase-2	https://clinicaltrials.gov/ct2/show/NCT04422509	NCT04422509	09-06-2020	24-07-202
								(continued	on neo

10

able	(continuea)								
Sr. No	Drug Name	Title of Study	Country	Current Status	Phase of Clinical Study	Link	Registration No	Entered	Last updat posted dat
Block	viral attachment	and entry into human cells							
25	LY3819253 -LY- CoV555 is a potent, neutralizing IgG1 monoclonal antibody (mAb)	A Study of LY3819253 (LY-CoV555) in Participants With Early Mild to Moderate COVID-19 Illness (BLAZE-1)	USA	Recruiting	Phase-2	https://clinicaltrials.gov/ct2/show/NCT04427501	NCT04427501	11-06-2020	25-08-202
		A Study of LY3819253 (LY-CoV555) in Participants Hospitalized for COVID-19	USA	Active, not recruiting	Phase-1	https://clinicaltrials.gov/ct2/show/NCT04411628	NCT04411628	02-06-2020	05-08-202
Angio	poietin - 2 Inhibit	tor							
26	LY3127804	A Study of LY3127804 in Participants With COVID-19	USA	Active, not recruiting	Phase-2	https://clinicaltrials.gov/ct2/show/NCT04342897	NCT04342897	13-04-2020	20-08-20
VEGF	Inhibitor								
27	Bevacizumab	Bevacizumab in Severe or Critically Severe Patients With COVID-19 Pneumonia-RCT (BEST-RCT)	China	Recruiting	Not applicable	https://clinicaltrials.gov/ct2/show/NCT04305106	NCT04305106	12-03-2020	26-03-20
		Trial Evaluating Efficacy and Safety of Bevacizumab (Avastin®/Zeribev®) in Patients With COVID-19 Infection, Nested in the Corimmuno-19 Cohort (CORIMMUNO-BEVA)	France	Not yet recruiting	Phase-2	https://clinicaltrials.gov/ct2/show/NCT04344782	NCT04344782	14-04-2017	17-04-20
IL-33	Inhibitor								
28	Astegolimab	A Study to Evaluate the Safety and Efficacy of MSTT1041A (Astegolimab) or UTTR1147A in Patients With Severe COVID-19 Pneumonia (COVASTIL)	USA	Recruiting	Phase-2	https://clinicaltrials.gov/ct2/show/NCT04386616	NCT04386616	13-05-2020	02-09-20
IL-17/	A Inhibitor								
29	Secukinumab	COLchicine Versus Ruxolitinib and Secukinumab In Open Prospective Randomized Trial (COLORIT)	Russia	Recruiting	Phase-2	https://clinicaltrials.gov/ct2/show/NCT04403243	NCT04403243	27-05-2020	27-05-20
PD-1	receptor Binder								
30	Nivolumab	Efficiency and Security of NIVOLUMAB Therapy in Obese Individuals With COVID-19 (COrona VIrus Disease) Infection (NIVISCO)	France	Not yet recruiting	Phase-2	https://clinicaltrials.gov/ct2/show/NCT04413838	NCT04413838	04-06-2020	04-06-20
		Trial Evaluating Efficacy and Safety of Nivolumab (Optivo®) in Patients With COVID-19 Infection, Nested in the Corimmuno-19 Cohort.(CORIMUNO-NIVO)	France	Not yet recruiting	Phase-2	https://clinicaltrials.gov/ct2/show/NCT04343144	NCT04343144	13-04-2020	14-04-20
		COVID-19: A Pilot Study of Adaptive Immunity and Anti- PD1	Hong Kong	Not yet recruiting	Phase-2	https://clinicaltrials.gov/ct2/show/NCT04356508	NCT04356508	22-04-2020	22-04-20
		Prospective Study in Patients With Advanced or Metastatic Cancer and SARS-CoV-2 Infection (IMMUNONCOVID)	France	suspended	Phase-2	https://clinicaltrials.gov/ct2/show/NCT04333914	NCT04333914	03-04-2020	16-06-20
31	Pembrolizumab	Checkpoint Blockade in COVID-19 Pandemic	Spain	Recruiting	Phase-2	https://ClinicalTrials.gov/show/NCT04335305	NCT04335305	06-04-2020	09-06-20
Huma	n Factor XIIa ant	agonist							
32	Garadacimab	Treatment With CSL312 in Adults With Coronavirus Disease 2019 (COVID-19)	USA	Recruiting	Phase-2	https://clinicaltrials.gov/ct2/show/NCT04409509	NCT04409509	01-06-2020	21-08-203
CCR5	inhibitor								
33	Leronlimab	Study to Evaluate the Efficacy and Safety of Leronlimab for Mild to Moderate COVID-19	USA	Active, not recruiting	Phase-2	https://clinicaltrials.gov/ct2/show/NCT04343651	NCT04343651	13-04-2020	20-08-20
		Study to Evaluate the Efficacy and Safety of Leronlimab for Patients With Severe or Critical Coronavirus Disease 2019 (COVID-19)	USA	Recruiting	Phase-2	https://clinicaltrials.gov/ct2/show/NCT04347239	NCT04347239	15-04-2020	31-08-20
Anti (	C5aR antibody								
34	Avdoralimab	Avdoralimab an Anti-C5aR Antibody, in Patients With COVID-19 Severe Pneumonia (FORCE)	France	Recruiting	Phase-2	https://clinicaltrials.gov/ct2/show/NCT04371367	NCT04371367	01-05-2020	01-05-203
		Prospective Study in Patients With Advanced or Metastatic Cancer and SARS-CoV-2 Infection	France	Suspended	Phase-2	https://ClinicalTrials.gov/show/NCT04333914	NCT04333914	03-04-2020	16-06-202
								( i	on next nag

(continued on next page)

Sr. No	Drug Name	Title of Study	Country	Current Status	Phase of Clinical Study	Link	Registration No	Entered	Last update posted date
Anti-C	D147								
35	Meplazumab	Clinical Study of Anti-CD147 Humanized Meplazumab for Injection to Treat With 2019-nCoV Pneumonia	China	Recruiting	Phase-1, Phase-2	https://clinicaltrials.gov/ct2/show/NCT04275245	NCT04275245	19-02-2020	19-02-202
Compl	ementary prote	in 5 blocker							
36	Ravulizumab	Efficacy and Safety Study of IV Ravulizumab in Patients With COVID-19 Severe Pneumonia	USA	Recruiting	Phase-3	https://clinicaltrials.gov/ct2/show/NCT04369469	NCT04369469	30-04-2020	11-08-202
		mulTi-Arm Therapeutic Study in Pre-ICu Patients Admitted With Covid-19 - Repurposed Drugs (TACTIC-R) (TACTIC-R)	UK	Recruiting	Phase-4	https://clinicaltrials.gov/ct2/show/NCT04390464	NCT04390464	15-05-2020	18-05-202
37	Eculizumab	CORIMUNO19-ECU: Trial Evaluating Efficacy and Safety of Eculizumab (Soliris) in Patients With COVID-19 Infection, Nested in the CORIMUNO-19 Cohort (CORIMUNO19-ECU)	France	Recruiting	Phase-2	https://clinicaltrials.gov/ct2/show/NCT04346797	NCT04346797	15-04-2020	27-04-2020
		SOLIRIS® (Eculizumab) Treatment of Participants With COVID-19	France	Available	Not mentioned	https://clinicaltrials.gov/ct2/show/NCT04355494	NCT04355494	21-04-2020	18-08-2020
		Eculizumab (Soliris) in Covid-19 Infected Patients (SOLID- C19)	USA	Available	Not mentioned	https://clinicaltrials.gov/ct2/show/NCT04288713	NCT04288713	28-02-2020	30-03-202
NKG2/	A inhibitor								
38	Monalizumab	Prospective Study in Patients With Advanced or Metastatic Cancer and SARS-CoV-2 Infection	France	Suspended	Phase-2	https://ClinicalTrials.gov/ct2/show/NCT04333914	NCT04333914	03-04-2020	16-06-202
Anti-H	ER2								
39	Pertuzumab	An Expanded Access Study to Provide at Home Subcutaneous Administration of Pertuzumab and Trastuzumab Fixed-Dose Combination (PH FDC SC) for Patients With HER2-Positive Breast Cancer During the COVID-19 Pandemic	USA	Available	Not mentioned	https://clinicaltrials.gov/ct2/show/NCT04395508	NCT04395508	20-05-2020	02-09-2020
40	Trastuzumab	An Expanded Access Study to Provide at Home Subcutaneous Administration of Pertuzumab and Trastuzumab Fixed-Dose Combination (PH FDC SC) for Patients With HER2-Positive Breast Cancer During the COVID-19 Pandemic		Available	Not mentioned	https://clinicaltrials.gov/ct2/show/NCT04395508	NCT04395508	20-05-2020	07-07-202
Anti II	.T-7								
41	VIB7734 - Daxdilimab	Treatment and Prevention of Acute Lung Injury (ALI) in Patients With COVID-19 Infection (ALI)	USA	Recruiting	Phase-1	https://clinicaltrials.gov/ct2/show/NCT04526912	NCT04526912	26-08-2020	02-09-2020
Other									
42	CT-P59	To Evaluate the Safety, Tolerability and Pharmacokinetics of CT-P59 in Healthy Subjects	Korea	Recruiting	Phase-1	https://clinicaltrials.gov/ct2/show/NCT04525079	NCT04525079	25-08-2020	25-08-2020

IL, Interleukin. ILT, Immunoglobulin-like transcript. TNFα, Tumor Necrosis Factor alpha. CTGF, Connective Tissue Growth Factor. GM-CSF, Granulocyte Macrophage Colony Stimulating Factor. TNFSF, Tumor Necrosis Factor Superfamily. CSF-1R, Colony Stimulating Factor 1 Receptor. IFN- Interferon, VEGF, Vascular Endothelial growth Factor. PD, Programmed Cell Death Protein. CD, Cluster of Differentiation. CCR, Chemokine Receptor. NKG2A, Natural Killer Group 2 Member ACell Receptor. HER, Human Epidermal Growth Factor C5aR, Complementary component fragment 5a receptor.

#### 7. Interpretation

A total of 125 clinical trials are registered for the repurposing of mAbs in the management of ARDS in COVID-19 infected patients spread throughout the world but the majority of trials registered in the USA, France, and Italy (Figure 3). Detailed information regarding the name of mAb, its target, and the status of registered or ongoing trial is summarized in Table 1. It is very evident that though several mAbs are under investigation in clinical trials targeting various cytokines IL-6, IL-1ra, IL-8, IL-1β, IL-17A, IL-33, IFN-γ, TNF-α, P- selectin, connective tissue growth factor (CTGF), plasma kallikrein, tumor necrosis factor superfamily (TNFSF)14, GM-CSF, colony stimulating factor 1 receptor (CSF-1R), C-C chemokine receptor type 5 (CCR5), cluster of differentiation (CD) 14 and 147, VEGF, programmed cell death protein-1 (PD-1), angiopoietin - 2, human factor XIIa, complementary protein 5, natural killer cell receptor G2A (NKG2A), human epidermal growth factor receptor 2 (HER2), immunoglobulin-like transcript 7 (ILT7) receptor, complement component fragment 5a receptor (C5aR) and viral attachment to the human cell (Figure 4 and Table 2). However, the majority of mAb that are under clinical trials are IL-6 inhibitors for healing patients with moderate and severe COVID-19 (Figure 4). There are seven candidates that target IL-6 (tocilizumab, sarilumab, siltuximab, sirukumab, clazakizumab, olokizumab, levilimab). The maximum clinical studies are undergoing on tocilizumab among all the mAbs candidates as well as mAbs targeting IL-6 (Figure 5 and Figure 6). Therefore, tocilizumab is considered to be the most promising candidate for management of cytochrome storm in COVID-19.

#### 8. Discussion

It is evident that augmented levels of IL-6 were observed in patients infected with SARS-CoV-2 and correlated with disease severity (Zhang et al., 2020a, b, c, d, e; Aziz et al., 2020; Mojtabavi et al., 2020; Ji et al., 2020; Udomsinprasert et al., 2020). Levels of IL-6 seem to be associated with inflammatory response, respiratory failure, needing for mechanical ventilation and/or intubation and mortality in COVID-19 patients (Herold et al., 2020). Therefore study shows that it is considered to be a prognosticator in patients affected by SARS-CoV-2 (Grifoni et al., 2020). IL-6 is crucial for the production of T helper 17 (Th17) cells in the dendritic cell-T cell interaction [Tanaka et al., 2016]. Thus augmented IL-6 may explicate the exaggeratedly activated Th17 cells seen in patients infected with SARS-CoV-2 [Xu et al., 2020].

IL-6 is a small glycoprotein that has significant anti-inflammatory and pro-inflammatory properties. The anti-inflammatory function of IL-6 is mediated by classic signalling whereas trans-signalling is a key regulator for the proinflammatory properties (Scheller et al., 2011). In trans-signalling, IL-6 binds to the soluble form of the IL-6 receptor (sIL-6R) and forms a complex with gp130 dimer. This complex can

activate IL-6-sIL-6R- Janus Kinase (JAK) -Signal transducer and activator of transcription 3 (STAT3) signalling (Zhang et al., 2020a, b, c, d, e). This leads to the secretion of VEGF, MCP-1, IL-8 and additional IL-6 along with reduction of E-cadherin expression on endothelial cells. This series of events ultimately aggravates the cytokine storm through increased vascular permeability and leakage (Tanaka et al., 2016). Selective blockage of this trans-signaling pathway is likely to have the beneficial effect of blocking inflammation without the undesirable off-target effects of broad immune suppression.

Among all IL-6 inhibitors, Tocilizumab (trade name RoActemra) is highly evaluated in clinical trials for management of COVID-19 patients with alarming signs of cytokine storm (Figure 6) and therefore preferred and recommended as a potential treatment option for critically ill patients with COVID-19 (Zhang et al., 2020a, e). Tocilizumab a recombinant humanized monoclonal antibody directed against IL-6 receptor and inhibiting its signal transduction pathway is approved by FDA for the treatment of cytokine storm associated with several inflammatory and autoimmune diseases, such as giant cell arteritis, rheumatoid arthritis, systemic juvenile idiopathic arthritis and polyarticular juvenile idiopathic arthritis. It is the first and only IL-inhibitor approved by FDA for the treatment of CAR-T cell-induced cytokine release syndrome (CRS) (Atal and Fatima, 2020; Tocilizumab: Drug information - UpToDate, 2020). It is effective and safe for treating both paediatric (with two or more years of age) as well as adults. Tocilizumab is being studied for managing ARDS in severe ill patients with COVID-19 alone or in combination with other antiviral therapies like hydroxychloroquine, remdesivir and favipiravir and broad spectrum antibiotics in several clinical trials (Antwi-Amoabeng et al., 2020; Borku Uysal et al., 2020; Campochiaro et al., 2020; Christou et al., 2020; Faroogi et al., 2020; Jordan et al., 2020; Mazzitelli et al., 2020; Moreno-Pérez et al., 2020; Quartuccio et al., 2020; Toniati et al., 2020; Trujillo et al., 2020; Wang et al., 2020). These clinical studies concluded that intravenous administration of Tocilizumab at a dose of 8 mg/kg results in reduced serum IL-6 level and rapid clinical improvement of COVID-19 pneumonia with ARDS (Toniati et al., 2020) in majority of participants. Other IL-6 inhibitors, siltuximab and sarilumab also studied clinically for the management of COVID-19 (Maes et al., 2020). FDA approved siltuximab for multicentric Castleman's disease while FDA approves sarilumab for rheumatoid arthritis similar to that of Tocilizumab (Atal and Fatima, 2020).

Clazakizumab is an investigational humanised monoclonal antibody against IL-6, which is also considered a potential candidate for the management of cytochrome strom associated with COVID-19. Although not yet FDA approved, It is primarily registered for phase II clinical trials for the treatment of kidney transplant recipients with late antibodymediated rejection. Clinical trials of clazakizumab for treating critical cases of COVID-19 are under investigation (Vaidya et al., 2020). Olocizumab is also an investigational monoclonal antibody against IL-6.

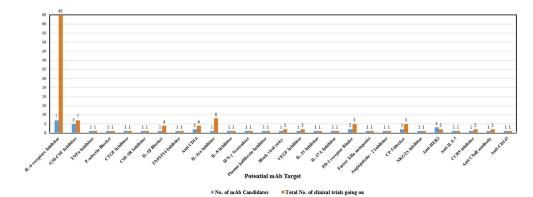


Figure 4. Depiction of total number of ongoing clinical trials and mAbs Candidate for different biological targets of COVID-19.

Storm.								
Biological Target	Name of mAbs	Total no. of Clinical Trials going on	Early Phase-1	Phase-1	Phase-2	Phase-3	Phase-4	Phase not mentioned
IL-6 receptors Inhibitor		65	1	-	38	16	3	7
	Tocilizumab	44	-	24	12	2	_	6
	Sarilumab	11	-	7	2	1	1	_
	Sirukumab	3	-	1	1	-	-	1
	Clazakizumab	1	-	1	-	-	-	-
	Olokizumab	4	-	4	-	-	-	-
	Siltuximab	1	-	1	-	-	-	-
	Levilimab	1	-	-	1	-	-	-
GM-CSF Inhibitor		7	-	1	5	1	-	-
	Lenzilumab	1	-	-	-	1	-	-
	Mavrilimumab	3	-	-	3	-	-	-
	TJ003234	1	-	1	-	-	-	-
	Gimsilumab	1	-		1		-	-
	Otilimab	1	-		1	-	-	-
TNFα Inhibitor	Infliximab/Infliximab-abda	1	-	-	1	-	-	-
P-selectin Blocker	Crizanlizumab	1	-	-	1	-	-	-
CTGF Inhibitor	Pamrevlumab	1	-		1			-
					1			-
CSF-1R Inhibitor	Axatilimab	1		-		-	-	-
IL-1β Blocker	Canakinumab	4	-	-	1	2	-	1
TNFSF14 Inhibitor	CERC-002 - An anti-LIGHT fully human monoclonal antibody	1	-	-	1	-	-	-
Anti CD14		4	-	2	1	1	-	-
	REGN10933 + REGN10987 combination therapy	3	-	2	-	1	-	-
	Atibuclimab (IC-14)	1	-	-	1	-	-	-
IL-1ra Inhibitor	Anakinra	8	-	-	5	3	-	-
IL-8 Inhibitor	HuMax IL8 (BMS-986253)	1	-	-	1	-	-	-
IFN-γ Neutralizer	Emapalumab	1	-	-	1	-	-	-
Plasma kallikrein Inhibitor	Lanadelumab	1	-	1	-	-	-	-
Block viral entry	LY3819253	2	-	1	1	-	-	-
VEGF Inhibitor	Bevacizumab	2	-	1	-	-	-	1
IL-33 Inhibitor	Astegolimab	1	-	-	1	-	-	-
IL-17A Inhibitor	Secukinumab	1	-	-	1	-	-	-
PD-1 receptor Binder		5	-	-	5	-	-	-
	Nivolumab	4	-	-	4	-	-	-
	Pembrolizumab	1	-	-	1		-	-
Human Factor XIIa antagonist	Garadacimab	1	-	_	1	-	_	-
Angiopoietin - 2 Inhibitor	LY3127804	1	-		1	-	-	_
Complementary Protein 5 blocker	11012,001	5			1	1	1	2
Complementary Protein 5 blocker	Ravulizumab	2	-	-	1	1	1	2
			-	-	-		1	-
NKCOA Inhibitor	Eculizumab	3	-	-	1	-	-	2
NKG2A Inhibitor	Monalizumab	1	-	-	1	-	-	-
Anti-HER2		1	-	-	-	-	-	1
	Pertuzumab	1	-	-	-	-	-	1
	Transtuzumab	1	-	-	-	-	-	1
Anti ILT-7	VIB7734 -Daxdilimab	1	-	1	-	-	-	-
CCR5 inhibitor	Leronlimab	2	-	-	2	-	-	
Anti C5aR antibody	Avdoralimab	2	-	-	2	-	-	-
Anti-CD147	Meplazumab	1	-	1	-	-	-	-
Other	CT-P59	1	-	1	-	-	-	-

Table 2. Registered phase wise clinical trials for different biological targets of Therapeutic Monoclonal Antibodies in management of COVID-19 associated Cytokine Storm.

IL, Interleukin. ILT, Immunoglobulin-like transcript. TNFα, Tumor Necrosis Factor alpha. CTGF, Connective Tissue Growth Factor. GM-CSF, Granulocyte Macrophage Colony Stimulating Factor. TNFSF, Tumor Necrosis Factor Superfamily. CSF-1R, Colony Stimulating Factor 1 Receptor. IFN- Interferon, VEGF, Vascular Endothelial growth Factor. PD, Programmed Cell Death Protein. CD, Cluster of Differentiation. CCR, Chemokine Receptor. NKG2A, Natural Killer Group 2 Member ACell Receptor. HER, Human Epidermal Growth Factor Receptor. C5aR, Complementary component fragment 5a receptor.

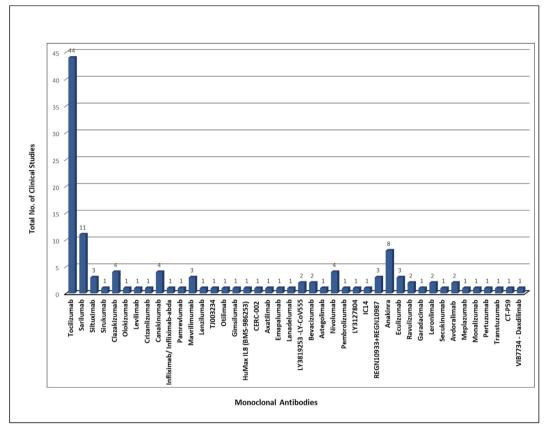


Figure 5. Representation of number of clinical trials undergoing for each mAbs for repurposing in Covid-19 management.

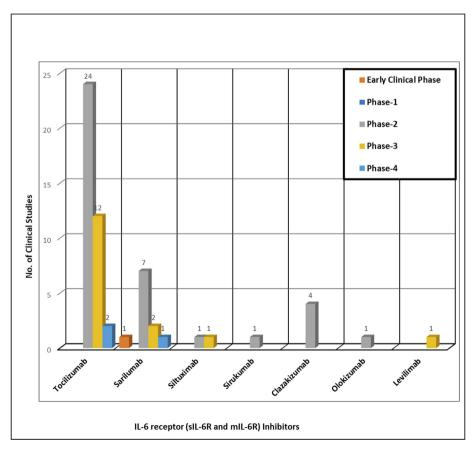


Figure 6. Phase wise representation of ongoing clinical trials of various mAbs candidates targeting IL-6 inhibition.

Tocilizumab and sarilumab are under evaluation in phase IV clinical trials, and siltuximab is in phase III for COVID-19 patients.

Apart from that canakinumab (monoclonal antibody against human IL-1 $\beta$ ), anakinra (recombinant human IL-1R antagonist), and emapalumab (monoclonal antibody against human IFN- $\gamma$ ) are promising mAbs to treat the cytokine storm associated with severe forms of COVID-19.

A novel monoclonal antibody cocktail REGN10933 and REGN10987 intervening under clinical Phase-III is futurized to be considered as the most promising therapeutic strategy amongst all as it is able to thwart SARS-CoV-2 at the initial phase only by targeting the spike protein on its surface (Renn et al., 2020).

Therapeutic monoclonal antibodies are also exploring targets other than cytokines for the prevention and treatment of COVID-19.

#### 9. Conclusion

Several mAbs are under investigation in clinical trials targeting various cytokines IL-6, IL-1ra, IL-8, IL-1β, IL-17A, IL-33, IFN-γ, TNF-α, Pselectin, CTGF, plasma kallikrein, TNFSF14, GM-CSF, CSF-1R, CCR5, CD14, CD147, VEGF, PD-1, Angiopoietin - 2, human factor XIIa, complementary protein 5, NKG2A, HER2, ILT7 receptor, C5aR and viral attachment to the human cell. However, elevated levels of proinflammatory cytokine IL-6 were observed to be a constant indicator of poor outcome in critically ill COVID-19 patients with pneumonia and ARDS. Cytokine IL-6 is the best-documented cytokine that correlates well with viral load, severity, criticality, and prognosis of patients with COVID-19. Most of the clinical studies conducted so far are targeting IL-6 for the management of severe stage of COVID-19. There are seven candidates that target IL-6 (tocilizumab, sarilumab, siltuximab, sirukumab, clazakizumab, olokizumab, levilimab). Among these the maximum clinical studies are reported on tocilizumab. Therefore, tocilizumab is considered to be the most promising candidate for management of cytochrome storm in COVID-19.

#### Declarations

#### Author contribution statement

All authors listed have significantly contributed to the development and the writing of this article.

#### Funding statement

This research did not receive any specific grant from funding agencies in the public, commercial, or not-for-profit sectors.

#### Data availability statement

Data included in article/supplementary material/referenced in article.

#### Declaration of interests statement

The authors declare no conflict of interest.

#### Additional information

No additional information is available for this paper.

#### References

- AminJafari, A., Ghasemi, S., 2020. The possible of immunotherapy for COVID-19: a systematic review. Int. Immunopharm. 83, 106455.
- Antwi-Amoabeng, D., Kanji, Z., Ford, B., Beutler, B.D., Riddle, M.S., Siddiqui, F., 2020. Clinical outcomes in COVID-19 patients treated with tocilizumab: an individual patient data systematic review. J. Med. Virol. 26038.

- Astuti, I., Ysrafil, 2020. Severe Acute Respiratory Syndrome Coronavirus 2 (SARS-CoV-2): an overview of viral structure and host response. Diabetes Metab. Syndr. Clin. Res. Rev. 14, 407–412.
- Atal, S., Fatima, Z., 2020. IL-6 inhibitors in the treatment of serious COVID-19: a promising therapy? Pharmaceut. Med. 34, 223–231.
- Aziz, M., Fatima, R., Assaly, R., 2020. Elevated interleukin-6 and severe COVID-19: a meta-analysis. J. Med. Virol.
- Bernheim, A., Mei, X., Huang, M., Yang, Y., Fayad, Z.A., Zhang, N., Diao, K., Lin, B., Zhu, X., Li, K., Li, S., Shan, H., Jacobi, A., Chung, M., 2020. Chest CT findings in coronavirus disease-19 (COVID-19): relationship to duration of infection. Radiology 295, 200463.
- Borku Uysal, B., Ikitimur, H., Yavuzer, S., Ikitimur, B., Uysal, H., Islamoglu, M.S., Ozcan, E., Aktepe, E., Yavuzer, H., Cengiz, M., 2020. Tocilizumab challenge: a series of cytokine storm therapy experiences in hospitalized COVID-19 pneumonia patients. J. Med. Virol. 26111.
- Campochiaro, C., Della-Torre, E., Cavalli, G., De Luca, G., Ripa, M., Boffini, N., Tomelleri, A., Baldissera, E., Rovere-Querini, P., Ruggeri, A., Monti, G., De Cobelli, F., Zangrillo, A., Tresoldi, M., Castagna, A., Dagna, L., 2020. Efficacy and safety of tocilizumab in severe COVID-19 patients: a single-centre retrospective cohort study. Eur. J. Intern. Med. 76, 43–49.
- Channappanavar, R., Fehr, A.R., Vijay, R., Mack, M., Zhao, J., Meyerholz, D.K., Perlman, S., 2016. Dysregulated type I interferon and inflammatory monocytemacrophage responses cause Lethal pneumonia in SARS-CoV-infected mice. Cell Host Microbe 19, 181–193.
- Channappanavar, R., Fehr, A.R., Zheng, J., Wohlford-Lenane, C., Abrahante, J.E., Mack, M., Sompallae, R., McCray, P.B., Meyerholz, D.K., Perlman, S., 2019. IFN-I response timing relative to virus replication determines MERS coronavirus infection outcomes. J. Clin. Invest. 129, 3625–3639.
- Chen, G., Wu, D., Guo, W., Cao, Y., Huang, D., Wang, H., Wang, T., Zhang, Xiaoyun, Chen, H., Yu, H., Zhang, Xiaoping, Zhang, M., Wu, S., Song, J., Chen, T., Han, M., Li, S., Luo, X., Zhao, J., Ning, Q., 2020a. Clinical and immunological features of severe and moderate coronavirus disease 2019. J. Clin. Invest. 130, 2620–2629.
- Chen, L., Liu, H.G., Liu, W., Liu, J., Liu, K., Shang, J., Deng, Y., Wei, S., 2020b. Analysis of clinical features of 29 patients with 2019 novel coronavirus pneumonia. Zhonghua Jie He Hu Xi Za Zhi 43, 203–208.
- Cheung, C.Y., Poon, L.L.M., Ng, I.H.Y., Luk, W., Sia, S.-F., Wu, M.H.S., Chan, K.-H., Yuen, K.-Y., Gordon, S., Guan, Y., Peiris, J.S.M., 2005. Cytokine responses in severe acute respiratory syndrome coronavirus-infected macrophages in vitro: possible relevance to pathogenesis. J. Virol. 79, 7819–7826.
- Chousterman, B.G., Swirski, F.K., Weber, G.F., 2017. Cytokine storm and sepsis disease pathogenesis. Semin. Immunopathol. 39, 517–528.
- Christou, M.S., Mohamed, M.S., Tsigarides, J., 2020. Tocilizumab a beacon of hope in the management of severe COVID-19? J. Med. Virol. 26466.
- Coomes, E.A., Haghbayan, H., 2020. Interleukin-6 in Covid-19: a systematic review and <scp>meta-analysis</scp>. Rev. Med. Virol.
- Coperchini, F., Chiovato, L., Croce, L., Magri, F., Rotondi, M., 2020. The cytokine storm in COVID-19: an overview of the involvement of the chemokine/chemokine-receptor system. Cytokine Growth Factor Rev. 53, 25–32.
- Costela-Ruiz, V.J., Illescas-Montes, R., Puerta-Puerta, J.M., Ruiz, C., Melguizo-Rodríguez, L., 2020. SARS-CoV-2 infection: the role of cytokines in COVID-19 disease. Cytokine Growth Factor Rev.
- Fang, L., Karakiulakis, G., Roth, M., 2020. Are patients with hypertension and diabetes mellitus at increased risk for COVID-19 infection? Lancet Respir. Med. 8, e21.
- Farooqi, F., Dhawan, N., Morgan, R., Dinh, J., Nedd, K., Yatzkan, G., 2020. Treatment of severe COVID-19 with tocilizumab mitigates cytokine storm and averts mechanical ventilation during acute respiratory distress: a case report and Literature review. Trop. Med. Infect. Dis. 5, 112.
- Friedman, R.M., 2008. Clinical uses of interferons. Br. J. Clin. Pharmacol. Fu, Y., Cheng, Y., Wu, Y., 2020. Understanding SARS-CoV-2-mediated inflammatory
- responses: from mechanisms to potential therapeutic tools. Virol. Sin. 35, 266–271.
- Gao, Y., Li, T., Han, M., Li, X., Wu, D., Xu, Y., Zhu, Y., Liu, Y., Wang, X., Wang, L., 2020. Diagnostic utility of clinical laboratory data determinations for patients with the severe COVID-19. J. Med. Virol. 92, 791–796.
- García-Sastre, A., Biron, C.A., 2006. Type 1 interferons and the virus-host relationship: a lesson in détente. Science (80-).
- Grifoni, E., Valoriani, A., Cei, F., Lamanna, R., Gelli, A.M.G., Ciambotti, B., Vannucchi, V., Moroni, F., Pelagatti, L., Tarquini, R., Landini, G., Vanni, S., Masotti, L., 2020. Interleukin-6 as prognosticator in patients with COVID-19. J. Infect.
- Guo, Y.-R., Cao, Q.-D., Hong, Z.-S., Tan, Y.-Y., Chen, S.-D., Jin, H.-J., Tan, K.-S., Wang, D.-Y., Yan, Y., 2020. The origin, transmission and clinical therapies on coronavirus
- disease 2019 (COVID-19) outbreak an update on the status. Mil. Med. Res. 7, 11. Guy, R.K., DiPaola, R.S., Romanelli, F., Dutch, R.E., 2020. Rapid repurposing of drugs for COVID-19. Science (80-) 368, 829–830.
- Harrison, C., 2020. Coronavirus puts drug repurposing on the fast track. Nat. Biotechnol. 38, 379–381.
- Hassan, S.A., Sheikh, F.N., Jamal, S., Ezeh, J.K., Akhtar, A., 2020. Coronavirus (COVID-19): a review of clinical features, diagnosis, and treatment. Cureus.
- Herold, S., Steinmueller, M., Von Wulffen, W., Cakarova, L., Pinto, R., Pleschka, S., Mack, M., Kuziel, W.A., Corazza, N., Brunner, T., Seeger, W., Lohmeyer, J., 2008. Lung epithelial apoptosis in influenza virus pneumonia: the role of macrophageexpressed TNF-related apoptosis-inducing ligand. J. Exp. Med. 205, 3065–3077.
- Herold, T., Jurinovic, V., Arnreich, C., Lipworth, B.J., Hellmuth, J.C., von Bergwelt-Baildon, M., Klein, M., Weinberger, T., 2020. Elevated levels of IL-6 and CRP predict the need for mechanical ventilation in COVID-19. J. Allergy Clin. Immunol. 146, 128–136 e4.

Hoffmann, M., Kleine-Weber, H., Schroeder, S., Krüger, N., Herrler, T., Erichsen, S., Schiergens, T.S., Herrler, G., Wu, N.-H., Nitsche, A., Müller, M.A., Drosten, C., Pöhlmann, S., 2020. SARS-CoV-2 cell entry depends on ACE2 and TMPRSS2 and is blocked by a clinically proven protease inhibitor. Cell 181, 271–280 e8.

Högner, K., Wolff, T., Pleschka, S., Plog, S., Gruber, A.D., Kalinke, U., Walmrath, H.D., Bodner, J., Gattenlöhner, S., Lewe-Schlosser, P., Matrosovich, M., Seeger, W., Lohmeyer, J., Herold, S., 2013. Macrophage-expressed IFN-β contributes to apoptotic alveolar epithelial cell injury in severe influenza virus pneumonia. PLoS Pathog. 9.

Huang, C., Wang, Y., Li, X., Ren, L., Zhao, J., Hu, Y., Zhang, L., Fan, G., Xu, J., Gu, X., Cheng, Z., Yu, T., Xia, J., Wei, Y., Wu, W., Xie, X., Yin, W., Li, H., Liu, M., Xiao, Y., Gao, H., Guo, L., Xie, J., Wang, G., Jiang, R., Gao, Z., Jin, Q., Wang, J., Cao, B., 2020. Clinical features of patients infected with 2019 novel coronavirus in Wuhan, China. Lancet 395, 497–506.

Jahanshahlu, L., Rezaei, N., 2020. Monoclonal antibody as a potential anti-COVID-19. Biomed. Pharmacother.

Ji, P., Zhu, J., Zhong, Z., Li, H., Pang, J., Li, B., Zhang, J., 2020. Association of elevated inflammatory markers and severe COVID-19: a meta-analysis. Medicine (Baltim.) 99, e23315.

Jordan, S.C., Zakowski, P., Tran, H.P., Smith, E.A., Gaultier, C., Marks, G., Zabner, R., Lowenstein, H., Oft, J., Bluen, B., Le, C., Shane, R., Ammerman, N., Vo, A., Chen, P., Kumar, S., Toyoda, M., Ge, S., Huang, E., 2020. Compassionate use of tocilizumab for treatment of SARS-CoV-2 pneumonia. Clin. Infect. Dis.

Khan, F.N., Qazi, S., Tanveer, K., Raza, K., 2017. A review on the antagonist Ebola: a prophylactic approach. Biomed. Pharmacother. 96, 1513–1526.

Lau, S.K.P., Lau, C.C.Y., Chan, K.-H., Li, C.P.Y., Chen, H., Jin, D.-Y., Chan, J.F.W., Woo, P.C.Y., Yuen, K.-Y., 2013. Delayed induction of proinflammatory cytokines and suppression of innate antiviral response by the novel Middle East respiratory syndrome coronavirus: implications for pathogenesis and treatment. J. Gen. Virol. 94, 2679–2690.

Law, H.K.W., Cheung, C.Y., Ng, H.Y., Sia, S.F., Chan, Y.O., Luk, W., Nicholls, J.M., Peiris, J.S.M., Lau, Y.L., 2005. Chemokine up-regulation in SARScoronavirus-infected, monocyte-derived human dendritic cells. Blood 106, 2366–2374.

Lima, W.G., Brito, J.C.M., Overhage, J., Nizer, W.S. da C., 2020. The potential of drug repositioning as a short-term strategy for the control and treatment of COVID-19 (SARS-CoV-2): a systematic review. Arch. Virol.

Lin, L., Lu, L., Cao, W., Li, T., 2020. Hypothesis for potential pathogenesis of SARS-CoV-2 infection–a review of immune changes in patients with viral pneumonia. Emerg. Microbes Infect. 9, 727–732.

Maes, B., Bosteels, C., De Leeuw, E., Declercq, J., Van Damme, K., Delporte, A., Demeyere, B., Vermeersch, S., Vuylsteke, M., Willaert, J., Bollé, L., Vanbiervliet, Y., Decuypere, J., Libeer, F., Vandecasteele, S., Peene, I., Lambrecht, B., 2020. Treatment of severely ill COVID-19 patients with anti-interleukin drugs (COV-AID): a structured summary of a study protocol for a randomised controlled trial. Trials 21, 468.

Mazzitelli, M., Arrighi, E., Serapide, F., Pelle, M.C., Tassone, B., Lionello, R., Marrazzo, G., Laganà, D., Costanzo, F.S., Matera, G., Trecarichi, E.M., Torti, C., 2020. Use of subcutaneous tocilizumab in patients with COVID-19 pneumonia. J. Med. Virol. 26016.

Mehta, P., McAuley, D.F., Brown, M., Sanchez, E., Tattersall, R.S., Manson, J.J., 2020. COVID-19: consider cytokine storm syndromes and immunosuppression. Lancet 395, 1033–1034.

Mojtabavi, H., Saghazadeh, A., Rezaei, N., 2020. Interleukin-6 and severe COVID-19: a systematic review and meta-analysis. Eur. Cytokine Netw.

Moreno-Pérez, O., Andres, M., Leon-Ramirez, J.-M., Sánchez-Payá, J., Rodríguez, J.C., Sánchez, R., García-Sevila, R., Boix, V., Gil, J., Merino, E., 2020. Experience with tocilizumab in severe COVID-19 pneumonia after 80 days of follow-up: a retrospective cohort study. J. Autoimmun. 102523.

Norelli, M., Camisa, B., Barbiera, G., Falcone, L., Purevdorj, A., Genua, M., Sanvito, F., Ponzoni, M., Doglioni, C., Cristofori, P., Traversari, C., Bordignon, C., Ciceri, F., Ostuni, R., Bonini, C., Casucci, M., Bondanza, A., 2018. Monocyte-derived IL-1 and IL-6 are differentially required for cytokine-release syndrome and neurotoxicity due to CAR T cells. Nat. Med. 24, 739–748.

Qin, C., Zhou, L., Hu, Z., Zhang, S., Yang, S., Tao, Y., Xie, C., Ma, K., Shang, K., Wang, W., Tian, D.-S., 2020. Dysregulation of immune response in patients with coronavirus 2019 (COVID-19) in Wuhan, China. Clin. Infect. Dis. 71, 762–768.

Quartuccio, L., Sonaglia, A., Pecori, D., Peghin, M., Fabris, M., Tascini, C., De Vita, S., 2020. Higher levels of IL-6 early after tocilizumab distinguish survivors from nonsurvivors in COVID-19 pneumonia: a possible indication for deeper targeting of IL-6. J. Med. Virol. 26149.

Ragab, D., Salah Eldin, H., Taeimah, M., Khattab, R., Salem, R., 2020. The COVID-19 cytokine storm; what we know so far. Front. Immunol.

Rameshrad, M., Ghafoori, M., Mohammadpour, A.H., Nayeri, M.J.D., Hosseinzadeh, H., 2020. A comprehensive review on drug repositioning against coronavirus disease 2019 (COVID19). Naunyn. Schmiedebergs. Arch. Pharmacol.

Renn, A., Fu, Y., Hu, X., Hall, M.D., Simeonov, A., 2020. Fruitful neutralizing antibody pipeline brings hope to defeat SARS-cov-2. Trends Pharmacol. Sci.

Russell, B., Moss, C., George, G., Santaolalla, A., Cope, A., Papa, S., Van Hemelrijck, M., 2020. Associations between immune-suppressive and stimulating drugs and novel COVID-19—a systematic review of current evidence. Ecancermedicalscience 14.

Scheller, J., Chalaris, A., Schmidt-Arras, D., Rose-John, S., 2011. The pro- and antiinflammatory properties of the cytokine interleukin-6. Biochim. Biophys. Acta Mol. Cell Res. 1813, 878–888.

Sempowski, G.D., Saunders, K.O., Acharya, P., Wiehe, K.J., Haynes, B.F., 2020. Pandemic Preparedness: Developing Vaccines and Therapeutic Antibodies for COVID-19. Cell. Serafin, M.B., Bottega, A., Foletto, V.S., da Rosa, T.F., Hörner, A., Hörner, R., 2020. Drug repositioning is an alternative for the treatment of coronavirus COVID-19. Int. J. Antimicrob. Agents 55.

Shi, Y., Wang, Y., Shao, C., Huang, J., Gan, J., Huang, X., Bucci, E., Piacentini, M., Ippolito, G., Melino, G., 2020. COVID-19 infection: the perspectives on immune responses. Cell Death Differ. 27, 1451–1454.

Siddiqi, H.K., Mehra, M.R., 2020. COVID-19 illness in native and immunosuppressed states: a clinical-therapeutic staging proposal. J. Heart Lung Transplant. 39, 405–407.

Singhal, T., 2020. A review of coronavirus disease-2019 (COVID-19). Indian J. Pediatr. 87, 281–286.

Soy, M., Keser, G., Atagündüz, P., Tabak, F., Atagündüz, I., Kayhan, S., 2020. Cytokine storm in COVID-19: pathogenesis and overview of anti-inflammatory agents used in treatment. Clin. Rheumatol. 39, 2085–2094.

Sun, D., Li, H., Lu, X.X., Xiao, H., Ren, J., Zhang, F.R., Liu, Z.S., 2020. Clinical features of severe pediatric patients with coronavirus disease 2019 in Wuhan: a single center's observational study. World J. Pediatr. 16, 251–259.

Tanaka, T., Narazaki, M., Kishimoto, T., 2016. Immunotherapeutic implications of IL-6 blockade for cytokine storm. Immunotherapy 8, 959–970.

Teijaro, J.R., 2017. Cytokine storms in infectious diseases. Semin. Immunopathol.

Tisoncik, J.R., Korth, M.J., Simmons, C.P., Farrar, J., Martin, T.R., Katze, M.G., 2012. Into the eye of the cytokine storm. Microbiol. Mol. Biol. Rev. 76, 16–32.

Tocilizumab: Drug information - UpToDate, 2020 [WWW Document], URL. https ://www.uptodate.com/contents/tocilizumab-drug-information (accessed 9.7.20).

- Toniati, P., Piva, S., Cattalini, M., Garrafa, E., Regola, F., Castelli, F., Franceschini, F., Airò, P., Bazzani, C., Beindorf, E.-A., Berlendis, M., Bezzi, M., Bossini, N., Castellano, M., Cattaneo, S., Cavazzana, I., Contessi, G.-B., Crippa, M., Delbarba, A., De Peri, E., Faletti, A., Filippini, M., Filippini, M., Frassi, M., Gaggiotti, M., Gorla, R., Lanspa, M., Lorenzotti, S., Marino, R., Maroldi, R., Metra, M., Matteelli, A., Modina, D., Moioli, G., Montani, G., Muiesan, M.-L., Odolini, S., Peli, E., Pesenti, S., Pezzoli, M.-C., Pirola, I., Pozzi, A., Proto, A., Rasulo, F.-A., Renisi, G., Ricci, C., Rizzoni, D., Romanelli, G., Rossi, M., Salvetti, M., Scolari, F., Signorini, L., Taglietti, M., Tomasoni, G., Tomasoni, L.-R., Turla, F., Valsecchi, A., Zani, D., Zuccalà, F., Zunica, F., Focà, E., Andreoli, L., Latronico, N., 2020. Tocilizumab for the treatment of severe COVID-19 pneumonia with hyperinflammatory syndrome and acute respiratory failure: a single center study of 100 patients in Brescia. Italy. Autoimmun. Rev. 19, 102568.
- Trujillo, H., Caravaca-Fontán, F., Sevillano, Á., Gutiérrez, E., Fernández-Ruiz, M., López-Medrano, F., Hernández, A., Aguado, J.M., Praga, M., Andrés, A., 2020. Tocilizumab use in kidney transplant patients with covid-19. Clin. Transplant.

Udomsinprasert, W., Jittikoon, J., Sangroongruangsri, S., Chaikledkaew, U., 2020. Circulating levels of interleukin-6 and interleukin-10, but not tumor necrosis factoralpha, as potential biomarkers of severity and mortality for COVID-19: systematic review with meta-analysis. J. Clin. Immunol.

Vaidya, G., Czer, L.S.C., Kobashigawa, J., Kittleson, M., Patel, J., Chang, D., Kransdorf, E., Shikhare, A., Tran, H., Vo, A., Ammerman, N., Huang, E., Zabner, R., Jordan, S., 2020. Successful treatment of severe COVID-19 pneumonia with clazakizumab in a heart transplant recipient: a case report. Transplant. Proc.

Wan, S., Yi, Q., Fan, S., Lv, J., Zhang, X., Guo, L., Lang, C., Xiao, Q., Xiao, K., Yi, Z., Qiang, M., Xiang, J., Zhang, B., Chen, Y., 2020. Characteristics of lymphocyte subsets and cytokines in peripheral blood of 123 hospitalized patients with 2019 novel coronavirus pneumonia (NCP). medRxiv, 2020.02.10.20021832.

Wang, L., Peng, X., Wang, Z.H., Cai, J., Zhou, F.C., 2020. Tocilizumab in the treatment of a critical COVID-19 patient: a case report. Eur. Rev. Med. Pharmacol. Sci. 24, 5783–5787.

Wu, A., Peng, Y., Huang, B., Ding, X., Wang, X., Niu, P., Meng, J., Zhu, Z., Zhang, Z., Wang, J., Sheng, J., Quan, L., Xia, Z., Tan, W., Cheng, G., Jiang, T., 2020a. Genome composition and divergence of the novel coronavirus (2019-nCoV) originating in China. Cell Host Microbe 27, 325–328.

Wu, C., Chen, X., Cai, Y., Xia, J., Zhou, Xing, Xu, S., Huang, H., Zhang, L., Zhou, Xia, Du, C., Zhang, Y., Song, J., Wang, S., Chao, Y., Yang, Z., Xu, J., Zhou, Xin, Chen, D., Xiong, W., Xu, L., Zhou, F., Jiang, J., Bai, C., Zheng, J., Song, Y., 2020b. Risk factors associated with acute respiratory distress syndrome and death in patients with coronavirus disease 2019 pneumonia in Wuhan, China. JAMA Intern. Med. 180, 934.

Xu, Z., Shi, L., Wang, Y., Zhang, J., Huang, L., Zhang, C., Liu, S., Zhao, P., Liu, H., Zhu, L., Tai, Y., Bai, C., Gao, T., Song, J., Xia, P., Dong, J., Zhao, J., Wang, F.S., 2020. Pathological findings of COVID-19 associated with acute respiratory distress syndrome. Lancet Respir. Med. 8, 420–422.

Ye, Q., Wang, B., Mao, J., 2020. The pathogenesis and treatment of the 'Cytokine Storm' in COVID-19. J. Infect.

Zhang, C., Wu, Z., Li, J.-W., Zhao, H., Wang, G.-Q., 2020a. Cytokine release syndrome in severe COVID-19: interleukin-6 receptor antagonist tocilizumab may be the key to reduce mortality. Int. J. Antimicrob. Agents 55, 105954.

Zhang, P., Shi, L., Xu, J., Wang, Y., Yang, H., 2020b. Elevated interleukin-6 and adverse outcomes in COVID-19 patients: a meta-analysis based on adjusted effect estimates. Immunogenetics 72, 431–437.

Zhang, S., Li, L., Shen, A., Chen, Y., Qi, Z., 2020c. Rational use of tocilizumab in the treatment of novel coronavirus pneumonia. Clin. Drug Investig.

Zhang, W., Zhao, Y., Zhang, F., Wang, Q., Li, T., Liu, Z., Wang, J., Qin, Y., Zhang, X., Yan, X., Zeng, X., Zhang, S., 2020d. The use of anti-inflammatory drugs in the treatment of people with severe coronavirus disease 2019 (COVID-19): the Perspectives of clinical immunologists from China. Clin. Immunol. 214, 108393.

Zhang, Z.-L., Hou, Y.-L., Li, D.-T., Li, F.-Z., 2020e. Laboratory findings of COVID-19: a systematic review and meta-analysis. Scand. J. Clin. Lab. Invest. 80, 441–447.