Chemical Science



EDGE ARTICLE

View Article Online
View Journal | View Issue



Cite this: Chem. Sci., 2017, 8, 2885

Received 14th December 2016 Accepted 26th January 2017

DOI: 10.1039/c6sc05469b

rsc.li/chemical-science

Dual gold and photoredox catalysed C-H activation of arenes for aryl-aryl cross couplings†

V. Gauchot, D. R. Sutherland and A.-L. Lee*

A mild and fully catalytic aryl-aryl cross coupling *via* gold-catalysed C-H activation has been achieved by merging gold and photoredox catalysis. The procedure is free of stoichiometric oxidants and additives, which were previously required in gold-catalysed C-H activation reactions. Exploiting dual gold and photoredox catalysis confers regioselectivity *via* the crucial gold-catalysed C-H activation step, which is not present in the unselective photocatalysis-only counterpart.

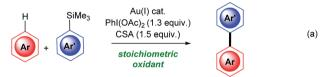
Introduction

The increased drive to develop more sustainable methods for synthesis has led to a surge in research on C–H functionalisations.¹ Within this context, direct aryl C–H functionalisations using gold catalysis² is a relatively young and overlooked field compared to the more developed palladium, ruthenium and rhodium counterparts. Nevertheless, the mild conditions under which gold-catalysis can activate C–H bonds, as well as the regioselectivity observed in the absence of directing groups,² provides many golden opportunities for this developing field. In the specific area of aryl–aryl cross-couplings *via* C–H activation, Lloyd-Jones and Russell elegantly showcased that gold catalysis can be used to site selectively arylate arylsilanes (Scheme 1a).³ More recently, Larrosa disclosed his seminal work on oxidative

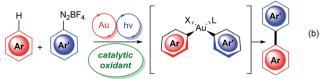
cross-couplings via double C-H activation to couple electronpoor with electron-rich arenes.4 Despite these advances, there remain several limitations, one of which is the often limited arene substrate scope.2a The other major limitation is the requirement for a stoichiometric oxidant to access the Au(1)/Au(111) cycle required for cross-couplings:2,5 the benefit of employing C-H activation to avoid arene prefunctionalisation is thus somewhat offset by the generation of stoichiometric organic waste from the oxidant, and the use of the latter can also limit functional group tolerance. There is therefore a clear need to develop couplings that do not require stoichiometric oxidants.2a Within this context, we herein disclose the first dual gold and photoredox catalysed aryl-aryl cross coupling via C-H activation (Scheme 1b), which also constitutes the first goldcatalysed C(sp²)-H activation reaction which does not require stoichiometric oxidants.

The use of dual⁶ gold and photoredox catalysis⁷ to access Au(1)/Au(111) catalytic cycles was recently pioneered by Glorius⁸ and Toste.9-11 Its use in cross-couplings has only very recently been reported: Sonogashira-type couplings12 and Suzuki-type couplings were revealed this year, the latter independently by our group13 and Fouquet.14,15 To the best of our knowledge, however, aryl-aryl couplings via C(sp²)-H activation using dual gold and photoredox catalysis has yet to be achieved, although it was recently attempted by Maestri and Malacria.16 Under their conditions, they instead discovered that the coupling between unactivated arenes and diazonium salts could occur under photocatalysis-only conditions (no gold) through mechanistically distinct formal homolytic aromatic substitutions, which does not involve C-H activation. However, poor regioselectivities (mixtures of ortho, meta and para coupling) were observed and 40 equivalents of arene were generally required for this radical reaction.¹⁶ Therefore, aryl-aryl couplings via C(sp²)-H activation involving dual gold and photoredox catalysis is clearly desirable, as it will not only prove for the first time that catalytic oxidants can be utilised in the general field of gold-catalysed C-H activations, but it should also significantly improve the regioselectivities and

Previous seminal work: Stoichiometric oxidant required



This work: Dual photoredox/gold with no stoichiometric oxidant



Scheme 1 Gold-catalysed aryl-aryl couplings via C-H activation.

Institute of Chemical Sciences, Heriot-Watt University, Edinburgh EH14 4AS, Scotland, UK. E-mail: A.Lee@hw.ac.uk

 \dagger Electronic supplementary information (ESI) available: Experimental procedures, full optimisation tables, control reaction, mechanistic studies, characterisation data and copies of NMR spectra of new compounds. See DOI: 10.1039/c6sc05469b

arene equivalents in the aryl-aryl couplings, compared to the mechanistically distinct photocatalysis-only reaction.

Results and discussion

Since electrophilic Au(III) is known to C–H activate electron rich arenes, $^{3g,17-19}$ and using insights gained from our previous studies, 13 we surmised that a combination of an aryldiazonium salt 20 with PPh₃AuNTf₂ and a photoredox catalyst should furnish an electrophilic aryl Au(III) species (III, Scheme 3) capable of C–H activating a suitable arene in order to form our cross-coupled product (see later for mechanism). We thus initiated our studies using mesitylene 1a as the arene with Ru(bpy)₃(PF₆)₂ as the photoredox catalyst (Table 1). To our delight, the coupling product 3aa was observed in a promising 31% yield (Entry 1).

Crucially, control experiments in the absence of gold catalyst,²¹ Ru catalyst or light resulted in little or no conversion (see ESI†), confirming that it is a *dual* gold/photoredox coupling reaction under these conditions (see Scheme 2 for further confirmation). Optimisation studies showed that a small excess of arene 1a is beneficial (Entry 3) but a large excess hampers the reaction in this case (Entry 4). Employment of organic dyes²² eosin Y and fluorescein instead of Ru(bpy)₃(PF₆)₂ proved to be a potentially greener alternative (Entries 5–6), although we opted to continue our studies using the better performing Ru catalyst. Finally, a good 3aa yield of 81% was achieved by increasing the gold catalyst loading (Entry 7).²³

With these optimised conditions in hand, an aryldiazonium substrate scope was carried out (Table 2). Ester-(3aa) and amide-substituted (3ak) substrates, as well as halogenated substrates 3ab-3ae react smoothly (50-80%), as do *meta*-and *para*-substituted nitro substrates (3af-3ag). The *ortho*-substituted 3ah, however, is furnished in a modest 37% yield, presumably due to steric effects. Yields of 3ai and 3aj were

Table 1 Selected optimisation reactions

Entry ^a	x	у	z	Modification	Yield ^b (%)
1	1	2	5	_	31
2	1	1	5	_	51
3	3	1	5	_	67
4	10	1	5	_	54
5	3	1	5	Eosin Y instead of [Ru]	62
6	3	1	5	Fluorescein instead of [Ru]	58
7	3	1	10	_	81

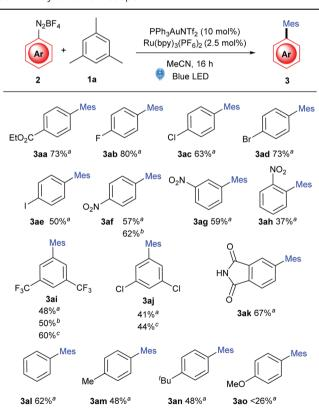
 $[^]a$ Degassed MeCN. b Determined by $^1{\rm H}$ NMR analysis using dimethylsulfone as internal standard.

a) Dual gold and photoredox catalysed:

c) Previous photocatalysis only conditions:16

Scheme 2 Dual gold and photoredox catalysis confers regioselectivity.

Table 2 Aryldiazonium scope



^a Method A: 2 (0.1 mmol), arene (3 equiv.) [Ru] and [Au] were dissolved in degassed MeCN, and stirred at rt under blue LED irradiation. ^b Method B: 3 equiv. of 1a, 50 °C. ^c Method C: 10 equiv. 1a, 50 °C. Isolated yields reported.

Edge Article Chemical Science

moderate under standard conditions, but the yield of 3ai was successfully improved to 60% under more forcing conditions (10 equiv. 1a and 50 °C). Predictably, 8a,12b,13 electron-rich aryldiazoniums react more sluggishly, with decreasing yields observed with more electron rich aryls (3am-3an 48%, while 3ao < 26%).

As for the arene scope, Au(III)-mediated C-H activation is known to proceed via electrophilic aromatic substitution onto Au(III) (see later), thereby rendering electron-poor arenes unsuitable candidates for these conditions. With this in mind, suitable electron neutral and electron rich arenes were evaluated as shown in Table 3. While steric hindrance in the form of double ortho substitution is tolerated in mesitylene 3aa (73%), the yield begins to drop off with increasingly hindered ortho-substituents (3ba, 3ca). Para- and meta-xylene also couples with high yields (82%), as does toluene (3da) and ^tbutylbenzene (3ea). Predictably, 3da and 3ea are formed as o-/p-isomers, although the major para-3da can be isolated in a good 56% yield. The p-/o- ratio is a good 5.7 : 1 for the more hindered 3ga.

This is in stark contrast to the photocatalysis-only reaction (Scheme 2). In the absence of gold, yield (30%) and selectivity (0.88:1:0.15 of 3ea:3ea':3ea") are both very poor (Scheme 2b) compared to the fully selective dual catalytic reaction (Scheme 2a). Adopting the literature photocatalysisonly conditions¹⁶ also result in a similarly unselective reaction,

Table 3 Arene scope

Scheme 3 Intramolecular aryl-aryl coupling via C-H activation.

· No oxidation of sulfide or benzylic positions

although the conversion is improved (58% combined yield of inseparable isomers, Scheme 2c). These controls show the significant benefit of utilising the regioselectivity conferred by the gold C-H activation step in the dual gold and photoredox reaction (Scheme 2a) and is further proof that the reaction described here is *not* a photocatalysis-only reaction.

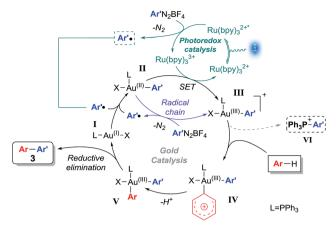
Next, mesitylenes bearing electron-withdrawing substituents successfully couple (Table 3, 3ia-3ja, 52-57%), although the yield drops to 37% in the presence of the more withdrawing CN group (3ka). Biphenyl pleasingly reacts exclusively at the para-position to yield triaryl 3la in 56% yield. Finally, very electron rich arenes and heteroarenes such as 1,3,5-trimethoxybenzene and N-methyl indole do not currently cross-couple well under these conditions, due to competing azo coupling (see ESI†).24,25

Pleasingly, however, more electron rich arenes are viable arenes for intramolecular C-H couplings, as exemplified by the formation of 5 in 83% yield (Scheme 3). While these cyclisations have been attempted under photocatalysis-only conditions, reported yields were very low (0-25%) due to competing deazotisation.26 Carbazole27 can also be accessed from 6 in 82% yield, which is of note as traditional Pschorr cyclisations28 do not typically work well for carbazoles. Indeed, 5 and 7 are only formed in 36% and 41% (NMR yields) respectively in the absence of gold. Moreover, the readily oxidisable sulfide (4) and benzyl (6) are tolerated under these conditions, showcasing the potential of dual catalysis to significantly improve the C-H activation cross coupling under mild conditions compared to previously required stoichiometric oxidant conditions.

Based on a combination of various literature reports,8a,9a,12b,13,29 a plausible mechanism for the cross-coupling is shown in Scheme 4. Initial oxidation of the Au(1) catalyst I via addition of an aryl radical ($I \rightarrow II$), is followed by a subsequent SET to form Au(III) intermediate III,30 regenerating the photocatalyst. Alternatively, quantum yield calculations carried out on related dual triphenylphosphine gold/visible-light catalysed systems revealed that species II can also undergo SET with another equivalent of diazonium salt, to simultaneously yield the Au(III) species III along with an aryl radical. 12b The arene partner then undergoes electrophilic auration with the Lewis acidic species III to give intermediate IV, which explains the regioselectivities observed. 3g,17-19 The corresponding intermediate V then

^a Method A: 2 (0.1 mmol), arene (3 equiv.) [Ru] and [Au] were dissolved in degassed MeCN, and stirred at rt under blue LED irradiation. ^b Method B: 3 equiv. of **1a**, 50 °C. ^c Method C: 10 equiv. **1a**, 50 °C. Isolated yields reported.

Chemical Science Edge Article



Scheme 4 Plausible mechanism

reductively eliminates to form the cross-coupled product 3, while regenerating Au(1) catalyst I.

In order to lend support to this mechanism, two reactions were set up using equimolar amounts of PPh₃AuNTf₂, **1a** and **2d**, and 2.5 mol% of Ru(bpy)₃(PF₆)₂ in the presence and absence of light respectively. ³¹P NMR monitoring reveals that a new signal at δ 23.1 ppm appears for the irradiated reaction (Fig. 1), but is absent from the dark reaction. The transient species III is highly unstable³¹ and cannot be isolated, however, the signal at δ 23.1 ppm corresponds to species VI ³² which is formed by reductive elimination of III. ^{9a} The detection of VI therefore implies that III is present in the reaction. ^{9a,13}

Furthermore, control experiments using various gold(I) species fail to form the coupling product 3 (see ESI†), lending further support to the hypothesis that intermediate III is the key species in the crucial electrophilic auration step. In addition, control experiments shown in Scheme 2 confirm that the mechanism is distinct from the formal homolytic aromatic substitutions observed in the photocatalysis-only reactions, since the regioselectivity observed supports the electrophilic auration step shown in Scheme 4 rather than the former, which is unselective. Additionally, the involvement of an aryl cation intermediate from the aryldiazonium salt 2 ³³ can also be discounted by the fact that electron withdrawing aryldiazoniums react more readily than their electron rich counterparts (Table 2).

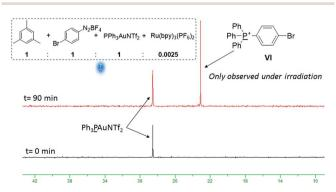


Fig. 1 ³¹P NMR studies in CD₃CN.

Conclusions

In conclusion, we have developed the first dual gold/photoredox method for aryl-aryl cross coupling via direct C-H activation of arenes under mild conditions. The use of dual catalysis has allowed us to address and overcome a major limitation encountered with gold-catalysed C-H activations: the requirement for stoichiometric oxidants and its corresponding waste. As is the case with current gold-catalysed C-H activation reactions,2 the arene substrate scope for the intermolecular coupling still has its limitations (although the intramolecular version shows great promise) and addressing this issue remains a future challenge for the field. Nevertheless, we envisage that the development of the first fully catalytic system constitutes significant progress for the field of gold-catalysed C-H activation and functionalisation of arenes. In addition, control experiments show that exploiting dual gold and photoredox catalysis confers regioselectivity via the crucial gold-catalysed C-H activation step, which is not present in the unselective photocatalysis-only counterpart.

Acknowledgements

We gratefully acknowledge the Leverhulme Trust (RPG-2014-345) for funding and Heriot-Watt University for a James Watt Scholarship (DRS). Mass spectrometry data was acquired at the EPSRC UK National Mass Spectrometry Facility at Swansea University.

Notes and references

- Selected review: (a) H. M. L. Davies and D. Morton, J. Org. Chem., 2016, 81, 343; (b) T. Gensch, M. N. Hopkinson, F. Glorius and J. Wencel-Delord, Chem. Soc. Rev., 2016, 45, 2900; (c) J. F. Hartwig and M. A. Larsen, ACS Cent. Sci., 2016, 2, 281.
- 2 Reviews: (a) S. Kramer, *Chem.-Eur. J.*, 2016, **22**, 15584; (b) T. C. Boorman and I. Larrosa, *Chem. Soc. Rev.*, 2011, **40**, 1910; (c) T. de Haro and C. Nevado, *Synthesis*, 2011, 2530.
- 3 (a) L. T. Ball, G. C. Lloyd-Jones and C. A. Russell, Science, 2012, 337, 1644; (b) L. T. Ball, G. C. Lloyd-Jones and C. A. Russell, J. Am. Chem. Soc., 2014, 136, 254; (c) A. J. Cresswell and G. C. Lloyd-Jones, Chem.-Eur. J., 2016, 22, 12641; see also: (d) K. Hata, H. Ito, Y. Segawa and K. Itami, Beilstein J. Org. Chem., 2015, 11, 2737; intramolecular: (e) T. J. A. Corrie, L. T. Ball, C. A. Russell and G. C. Lloyd-Jones, J. Am. Chem. Soc., 2017, 139, 245; using arylboronic acids: (f) M. Hofer, A. Genoux, R. Kumar and C. Nevado, Angew. Chem., Int. Ed., 2017, 56, 1021; (g) Q. Wu, C. Du, Y. Huang, X. Liu, Z. Long, F. Song and J. You, Chem. Sci., 2015, 6, 288.
- 4 (a) X. C. Cambeiro, N. Ahlsten and I. Larrosa, *J. Am. Chem. Soc.*, 2015, 137, 15636; stoichiometric version: (b) X. C. Cambeiro, T. C. Boorman, P. Lu and I. Larrosa, *Angew. Chem., Int. Ed.*, 2013, 52, 1781.
- 5 Review on Au(1)/Au(111) catalysis: M. N. Hopkinson, A. D. Gee and V. Gouverneur, *Chem.–Eur. J.*, 2011, 17, 8248.

Edge Article

6 For reviews on cooperative photoredox catalysis, see: (*a*) X. Lang, J. Zhao and X. Chen, *Chem. Soc. Rev.*, 2016, 45, 3026; (*b*) M. N. Hopkinson, B. Sahoo, J.-L. Li and F. Glorius, *Chem.-Eur. J.*, 2014, 20, 3874.

- 7 Reviews on photoredox gold catalysis: (*a*) M. N. Hopkinson, A. Tlahuext-Aca and F. Glorius, *Acc. Chem. Res.*, 2016, **49**, 2261; (*b*) T. McCallum, S. Rohe and L. Barriault, *Synlett*, DOI: 10.1055/s-0036-1588644.
- 8 (a) B. Sahoo, M. N. Hopkinson and F. Glorius, *J. Am. Chem. Soc.*, 2013, 135, 5505; see also: (b) M. N. Hopkinson, B. Sahoo and F. Glorius, *Adv. Synth. Catal.*, 2014, 356, 2794; (c) A. Tlahuext-Aca, M. N. Hopkinson, R. A. Garza-Sanchez and F. Glorius, *Chem.-Eur. J.*, 2016, 22, 5909.
- 9 (a) X.-Z. Shu, M. Zhang, Y. He, H. Frei and F. D. Toste, *J. Am. Chem. Soc.*, 2014, **136**, 5844; see also: (b) Y. He, H. Wu and F. D. Toste, *Chem. Sci.*, 2015, **6**, 1194.
- 10 For other examples of dual gold/photoredox catalysed reactions, see ref. 12–14 and: (a) S. Cai, K. Yang and D. Z. Wang, Org. Lett., 2014, 16, 2606; (b) D. V. Patil, H. Yun and S. Shin, Adv. Synth. Catal., 2015, 357, 2622; (c) Z. Xia, O. Khaled, V. Mouriès-Mansuy, C. Ollivier and L. Fensterbank, J. Org. Chem., 2016, 81, 7182; (d) J. Um, H. Yun and S. Shin, Org. Lett., 2016, 18, 484; (e) B. Alcaide, P. Almendros, E. Busto and A. Luna, Adv. Synth. Catal., 2016, 358, 1526.
- 11 For an elegant alternative, examples of photoredox using only Au catalysts: (a) L. Huang, F. Rominger, M. Rudolph and A. S. K. Hashmi, *Chem. Commun.*, 2016, 52, 6435; (b) L. Huang, M. Rudolph, F. Rominger and A. S. K. Hashmi, *Angew. Chem., Int. Ed.*, 2016, 55, 4808; (c) T. McCallum and L. Barriault, *Chem. Sci.*, 2016, 7, 4754; (d) G. Revol, T. McCallum, M. Morin, F. Gagosz and L. Barriault, *Angew. Chem., Int. Ed.*, 2013, 52, 13342; (e) J. Xie, S. Shi, T. Zhang, N. Mehrkens, M. Rudolph and A. S. K. Hashmi, *Angew. Chem., Int. Ed.*, 2015, 54, 6046.
- 12 (a) S. Kim, J. Rojas-Martin and F. D. Toste, *Chem. Sci.*, 2016,
 7, 85; (b) A. Tlahuext-Aca, M. N. Hopkinson, B. Sahoo and F. Glorius, *Chem. Sci.*, 2016, 7, 89.
- 13 V. Gauchot and A.-L. Lee, Chem. Commun., 2016, 52, 10163.
- 14 T. Cornilleau, P. Hermange and E. Fouquet, *Chem. Commun.*, 2016, 52, 10040.
- 15 R. Cai, M. Lu, E. Y. Aguilera, Y. Xi, N. G. Akhmedov, J. L. Petersen, H. Chen and X. Shi, *Angew. Chem., Int. Ed.*, 2015, 54, 8772.

- 16 F. Gomes, V. Narbonne, F. Blanchard, G. Maestri and M. Malacria, Org. Chem. Front., 2015, 2, 464.
- 17 M. S. Kharasch and H. S. Isbell, *J. Am. Chem. Soc.*, 1931, 53, 3053.
- 18 Selected reactions involving Au(iii)-promoted C-H activation, see ref. 3, 4 and: (a) D. Qiu, Z. Zheng, F. Mo, Q. Xiao, Y. Tian, Y. Zhang and J. Wang, *Org. Lett.*, 2011, 13, 4988; (b) A. Pradal, P. Y. Toullec and V. Michelet, *Org. Lett.*, 2011, 13, 6086; (c) T. d. Haro and C. Nevado, *J. Am. Chem. Soc.*, 2010, 132, 1512; (d) J. P. Brand and J. Waser, *Angew. Chem., Int. Ed.*, 2010, 49, 7304; (e) J. P. Brand, J. Charpentier and J. Waser, *Angew. Chem., Int. Ed.*, 2009, 48, 9346.
- 19 Oxidative homocoupling: A. Kar, N. Mangu, H. M. Kaiser, M. Beller and M. K. Tse, *Chem. Commun.*, 2008, 386.
- 20 Review of photocatalysed arylations with aryldiazoniums: D. P. Hari and B. König, *Angew. Chem., Int. Ed.*, 2013, 52, 4734.
- 21 Mechanistically distinctphotoredox coupling between electron rich heterocycles and aryldiazoniums: D. P. Hari, P. Schroll and B. König, *J. Am. Chem. Soc.*, 2012, **134**, 2958.
- 22 D. A. Nicewicz and T. M. Nguyen, ACS Catal., 2013, 4, 355.
- 23 The same reaction carried out in an open flask with nondegassed solvents yielded 51% of 3aa.
- 24 L. M. Anderson, A. R. Butler and A. S. McIntosh, *J. Chem. Soc.*, *Perkin Trans.* 2, 1987, 1239.
- 25 T. F. Spande and G. G. Glenner, J. Am. Chem. Soc., 1973, 95, 3400.
- 26 H. Cano-Yelo and A. Deronzier, J. Photochem., 1987, 37, 315.
- 27 Alternative photocatalytic approach: A. C. Hernandez-Perez and S. K. Collins, *Angew. Chem., Int. Ed.*, 2013, **52**, 12696.
- 28 K. K. Laali and M. Shokouhimehr, Curr. Org. Synth., 2009, 6, 193.
- 29 Q. Zhang, Z.-Q. Zhang, Y. Fu and H.-Z. Yu, ACS Catal., 2016, 6, 798.
- 30 A. Tlahuext-Aca, M. N. Hopkinson, C. G. Daniliuc and F. Glorius, *Chem.-Eur. J.*, 2016, 22, 11587.
- 31 Reductive elimination steps involving Au(III) can be extremely fast, see: W. J. Wolf, M. S. Winston and F. D. Toste, *Nat. Chem.*, 2014, **6**, 159.
- 32 D. Marcoux and A. B. Charette, J. Org. Chem., 2008, 73, 590.
- 33 P. S. J. Canning, H. Maskill, K. McCrudden and B. Sexton, *Bull. Chem. Soc. Jpn.*, 2002, 75, 789.