



Cost-effectiveness of pneumococcal vaccination strategies for the elderly in Korea

Jung Yeon Heo^{1,2}, Yu Bin Seo³, Won Suk Choi⁴, Jacob Lee³, Ji Yun Noh⁴, Hye Won Jeong^{1,2}, Woo Joo Kim⁴, Min Ja Kim⁴, Hee Young Lee⁵*, Joon Young Song⁴*

- 1 Division of Infectious Diseases, Department of Internal Medicine, Chungbuk National University College of Medicine, Cheongju, Republic of Korea, 2 Division of Infectious Diseases, Department of Internal Medicine, Chungbuk National University Hospital, Cheongju, Republic of Korea, 3 Division of Infectious Diseases, Department of Internal Medicine, Hallym University College of Medicine, Chuncheon, Republic of Korea, 4 Division of Infectious Diseases, Department of Internal Medicine, Korea University College of Medicine, Seoul, Republic of Korea, 5 Center for Preventive Medicine and Public health, Seoul National University Bundang Hospital, Seongnam, Republic of Korea
- * wanderingstone@gmail.com (HYL); infection@korea.ac.kr (JYS)



G OPEN ACCESS

Citation: Heo JY, Seo YB, Choi WS, Lee J, Noh JY, Jeong HW, et al. (2017) Cost-effectiveness of pneumococcal vaccination strategies for the elderly in Korea. PLoS ONE 12(5): e0177342. https://doi.org/10.1371/journal.pone.0177342

Editor: Giuseppe Vittorio De Socio, Azienda Ospedaliera Universitaria di Perugia, ITALY

Accepted: April 26, 2017 **Published:** May 12, 2017

Received: December 23, 2016

Copyright: © 2017 Heo et al. This is an open access article distributed under the terms of the Creative Commons Attribution License, which permits unrestricted use, distribution, and reproduction in any medium, provided the original author and source are credited.

Data Availability Statement: All relevant data are within the paper.

Funding: This research was supported by funding (No. 2015-E32009-00) from the Korea Centers for Disease Control and Prevention.

Competing interests: The authors have declared that no competing interests exist.

Abstract

Background

Although the 13-valent pneumococcal conjugate vaccine (PCV13) showed good efficacy against pneumococcal disease in the the CAPiTA trial, the 23-valent pneumococcal polysaccharide vaccination (PPSV23) program has been ongoing for older adults aged ≥ 65 years in Korea since May of 2013. This study aimed to evaluate the cost-effectiveness of the current vaccination strategy (a single-dose PPSV23 vaccination) compared to a single-dose PCV13 vaccination and sequential PCV13-PPSV23 vaccinations in the elderly population aged ≥ 65 years.

Methods

Using a Markov model, the incremental cost-effectiveness ratios (ICERs) of three vaccination strategies were assessed in a societal context. The transition probabilities, utility weights to estimate quality adjusted life year (QALY), and disease treatment costs were either calculated or cited from published data and the Health Insurance Review and Assessment Service. Simulations were performed in hypothetical cohorts of Korean adults aged \geq 19 years. The vaccine effectiveness of PPSV23 was cited from a Cochrane Review report, while PCV13 effectiveness data were gathered from the CAPiTA trial.

Results

Current PPSV23 vaccination strategies were cost-effective (ICER, \$25,786 per QALY). However, the administration of PCV13 as a substitute for PPSV23 was shown to be more cost-effective than PPSV23 vaccination (ICER, \$797 per QALY). Sequential PCV13-PPSV23 vaccination was also more cost-effective than PPSV23 for elderly people aged \geq 65 years. In sensitivity analysis assuming significant PPSV23 effectiveness (50%) against



non-bacteremic pneumococcal pneumonia, the PCV13 vaccination strategy was superior to the PPSV23 vaccination strategy in terms of cost-effectiveness.

Conclusion

The results suggest that PCV13 vaccination is more cost-effective in elderly subjects aged \geq 65 years compared to the current PPSV23 vaccination strategy. When complete data is obtained in 2018 on the maximal herd effects of childhood PCV13 immunization, the incidence of pneumococcal pneumonia and the cost-effectiveness of vaccination strategies need to be reassessed.

Introduction

Streptococcus pneumoniae (Pneumococcus) is the most common bacterial pathogen in community-acquired pneumonia (CAP). It causes pneumonia as well as invasive pneumococcal disease (IPD) in adults, which is defined as the isolation of *Streptococcus pneumoniae* from a normally sterile site, resulting in high morbidity and mortality depending on age and risk group. For this reason, the 23-valent pneumococcal polysaccharide vaccine (PPSV23) has been recommended since the early 1980s for the prevention of pneumococcal disease among the elderly in many developed countries. Previous meta-analyses have shown that PPSV23 provides a considerable protective efficacy of 50–80% against IPD [1]. In previous research, however, PPSV23 did not show statistically significant protection against IPD in people aged 75 years or older or in subjects with chronic medical diseases [1]. Moreover, even though some studies have shown favorable results, PPSV23 effectiveness against non-bacteremic pneumococcal pneumonia (NPP) was not statistically significant in some existing meta-analyses [2–4].

A recent large randomized placebo-controlled trial for the 13-valent pneumococcal conjugate vaccine (PCV13), known as the CAPiTA study, demonstrates that the vaccine efficacy of PCV13 is 45.6% against vaccine-type pneumococcal CAP and 75% against vaccine-type IPD [5]. In 2014, the US Advisory Committee on Immunization Practices (ACIP) modified its guidelines to recommend sequential administration of both PCV13 and PPSV23 vaccinations for all adults aged 65 years or older on the basis of the CAPiTA study [6]. In most European countries, however, PCV13 vaccination is recommended only for high-risk immunocompromised patients due to the risk of infection due to underlying diseases [7]. This difference between the US and European countries is primarily the result of analyses on cost-effectiveness of the two types of pneumococcal vaccines, PPSV23 and PCV13 [8-11]. The differing results in cost-effectiveness studies across countries are attributable to discrepancies in the disease burden of pneumococcal pneumonia by country and to the efficacy of pneumococcal vaccines according to relevant vaccine formulation. Consequently, analysis of cost-effectiveness is required for each country to determine its national immunization policies because there are differences across countries in the incidence of pneumococcal pneumonia, hospitalization rates, and medical costs.

The National Immunization Program (NIP), which provides free PPSV23 vaccination, was implemented in May of 2013 for all people aged 65 years or older in South Korea. Together with the NIP for older adults, private vaccination with PCV10 or PCV13 has been widely implemented in children since March of 2010, reaching about 65% coverage rates (including a three-dose infant series at 68.2% coverage and a one-dose vaccination for toddlers at 62.1% coverage) [12]. By May of 2014, pediatric PCV10/PCV13 was included in the NIP, ensuring



that all children are able to receive pneumococcal vaccinations. With increasing herd immunity from childhood PCV13 immunization, the incidence of IPD and pneumococcal pneumonia is also expected to gradually decrease in adults [13]. Although PCV13 has been shown to be effective against NPP based on the CAPiTA trial [5], the relative benefits from adult PCV13 vaccination may be weakened by the high level of indirect herd effects. Thus, it is necessary to review whether to maintain or to modify the vaccination policies of the NIP for older adults via analysis of cost-effectiveness of different vaccination strategies. This study aims to evaluate the cost-effectiveness of a single-dose PCV13 vaccination and sequential PCV13-PPSV23 vaccination in comparison to a single-dose PPSV23 vaccination; and of single-dose PCV13 vaccination and single-dose PPSV23 in comparison to no vaccination.

Methods

Using a probabilistic Markov model, this study primarily intended to evaluate three pneumococcal vaccination strategies in Korean adults aged 65 years or older: (1) PPSV23 vaccination only, (2) PCV13 vaccination only, and (3) sequential PCV13-PPSV23 vaccination. In elderly subjects aged 65 years or older, targeted vaccine coverage was assumed to be either 60% or 80%, considering PPSV23 (60%) and influenza (80%) vaccine uptake rates in South Korea [14, 15]. Secondly, we estimated the cost-effectiveness of two vaccination strategies (PPSV23 versus PCV13) in adults aged 50–64 years.

We conducted a literature survey to collect input data for the analysis of cost-effectiveness. Data on local epidemiology, prognosis, and healthcare costs of pneumococcal disease in Korea were collected from the PubMed database, the KoreaMed database, annual governmental statistical reports, and the Health Insurance Review and Assessment Service (HIRA) database. Because of insufficient evidence from Korean literature, data on pneumococcal vaccine effectiveness and health state utility weights to estimate quality adjusted life years (QALYs) were obtained from the Cochrane Database of Systematic Reviews, the CAPiTA trial, and the National Health Service (NHS) Economic Evaluation Database (EED).

Using the Markov model, the incremental cost-effectiveness ratios (ICERs) of three vaccination strategies were assessed across different age and risk groups in a societal context. The ICER was calculated by dividing the net cost difference between two vaccination strategies by either the life years gained (LYG) or QALY gained by subjects. Based on the Korean gross domestic product (GDP), a gain of \$25,000/QALY ($< 1 \times GDP$ per capita) was considered highly cost-effective, and a gain of \$38,000/QALY ($< 1.5 \times GDP$ per capita) was accepted as moderately cost-effective[16]. Costs and benefits were discounted at a rate of 5%, converting costs to US dollars based on the value of the dollar in 2015[17].

Markov model

The Markov model was constructed based on epidemiological data, vaccine effectiveness, and economic parameters according to a review of previous studies (Fig 1) [8–10, 18]. Five health states were modeled, comprising health (without any pneumococcal disease), invasive pneumococcal disease, non-bacteremic pneumococcal pneumonia, neurological sequelae, and death. The probability of transition was assumed according to the age and underlying medical conditions of subjects. Vaccine adverse effects were not considered. Simulations were performed in hypothetical cohorts of Korean adults aged 19 years or older. The Markov model was set at a cycle length of one year with a 15-year time horizon following vaccination in four age cohorts (19–49, 50–64, 65–74, \geq 75 years). The model considered persons who survived after the time horizon age with an average life expectancy based on the Korean population. Three risk groups for pneumococcal disease were defined based on underlying medical



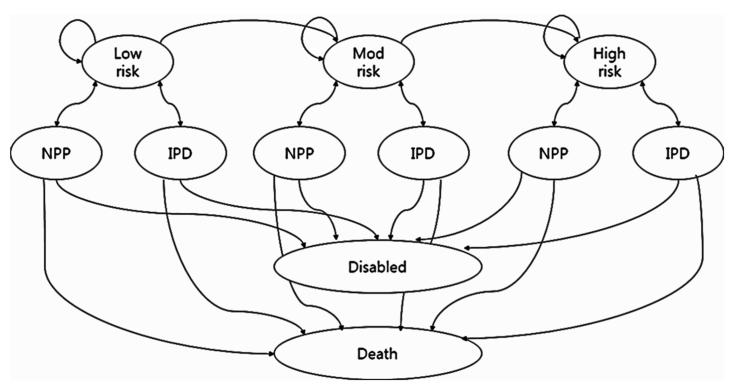


Fig 1. Schematic description of the Markov model (IPD, invasive pneumococcal disease; NPP, non-bacteremic pneumococcal pneumonia).

https://doi.org/10.1371/journal.pone.0177342.g001

conditions as previously reported, and the subjects of each risk group had room to progress to moderate-risk or high-risk groups during follow up [19]. The proportions of the three risk groups were estimated based on the HIRA database [20].

Definitions

Invasive pneumococcal disease (IPD) was defined as the isolation of *S. pneumoniae* from a normally sterile site, such as blood, cerebrospinal fluid (CSF), and pleural or ascites fluid.

As previously described, we defined NPP cases as the isolation of S. pneumoniae from lower respiratory specimens or a positive urinary antigen test for S. pneumoniae in patients with community acquired pneumonia without bacteremia [21]. As for the risk groups, high risk was defined as the presence of one or more of the following: (1) splenic dysfunction including post-splenectomy status, (2) hematologic malignancy such as multiple myeloma, leukemia, or lymphoma, (3) a condition affecting the bone marrow or lymphatic system, such as chemotherapy with alkylating drugs or antimetabolites, or radiation within the previous three months, (4) solid organ or stem cell transplantation, (5) chronic renal disease such as nephrotic syndrome or chronic renal failure, (6) HIV infection, (7) high-dose corticosteroid use (≥ 20 mg/day of prednisone or an equivalent) lasting two or more weeks, or (8) treatment with a recombinant human immunomodulator, such as rituximab, adalimumab, or infliximab. Moderate risk was defined by one or more of the following: (1) diabetes mellitus, (2) chronic liver disease, (3) chronic pulmonary disease, such as asthma or chronic obstructive lung disease, or (4) chronic cardiovascular disease, such as heart failure, cardiomyopathy, or other chronic conditions affecting cardiac function. Low risk was assigned to conditions that did not satisfy the criteria for high or moderate risk conditions.



Clinical inputs and assumptions

Age-specific incidence rates (for IPD and NPP) were estimated using the catchment population between 2011 and 2014 (Table 1) [22]. During the period of study, annual incidence rates did not remarkably decrease. To determine risk group-specific incidence rates, we applied the ratio of each risk group versus the general population in the incidence rates of communityacquired pneumonia from the HIRA database [20]. As for case-fatality rates, age and risk group-specific IPD case-fatality rates and the proportion of patients with neurological sequelae (meningitis) were obtained from a multi-center study published by Song et al. [19]. NPP casefatality rates were derived from a multi-center catchment population study [22]. For data with inconsistent results, we conducted a two-round modified Delphi survey with nine experts, comprising seven infectious disease specialists and two pulmonologists. The Delphi survey was conducted anonymously according to National Evidence-based Healthcare Collaborating Agency (NECA) guidelines [23]. Through the Delphi method, we assumed the case-fatality rates of NPP were 1.5-fold higher in the moderate-risk group and 2.0-fold higher in the highrisk group in comparison to the general population (i.e., the low-risk group). The average length of an IPD-related hospital stay was obtained from the multi-center study by Song et al. [19], while the average length of an NPP-related hospital stay was derived from a study by Yoo et al. with adjustment for age and risk groups [24]. In order to estimate QALY gain or loss, utility weights for health states in the general population primarily used data from the Korea National Health and Nutrition Examination Survey (KNHANES). The utility weights based on development of IPD and NPP were applied to a modified value from a study by Smith et al., reflecting the hospitalization period for IPD and NPP from a Korean study (Table 2) [8].

Serotype distribution of *S. pneumoniae* was estimated during early periods (2013–2015) years) after introduction of PPSV23 NIP for the elderly [25]. In old adults aged ≥65 years, the vaccine serotypes for IPD were 65.5% for PPSV23 and 38.1% for PCV13 (Table 1). For NPP, those values were 54.9% and 38.2%, respectively. As shown in Table 3, the vaccine effectiveness of PPSV23 was cited from a Cochrane Review report, while PCV13 effectiveness data was obtained from the CAPiTA trial [4, 5]. Meta-analysis showed that the effectiveness of PPSV23 for serotype-specific IPD was estimated to be about 82% (69%-90%) in adults, while its effectiveness in reducing non-bacteremic pneumococcal pneumonia (NPP) was inconsistent [3, 4, 26]. Accordingly, based on the literature review, we conducted the Delphi survey and assumed the base effectiveness of PPSV23 in preventing NPP to be 0%. The effectiveness of PPSV23 against IPD was age-adjusted in proportion to those in the study by Smith et al. [8]. The effectiveness of PPSV23 against IPD was assumed to be 20% lower among patients with chronic medical conditions (the moderate-risk group) and was considered to be even less effective (base 20%) in immunocompromised patients (the high-risk group) [1, 27, 28]. The effectiveness of PCV13 in reducing vaccine-serotype IPD and NPP in low-risk patients was established as 75.0% and 45.0%, respectively, according to findings from the CAPiTA trial [5]. Based on a previous report, the relative effectiveness of PCV13 against IPD was estimated to be 15% and 22% lower in moderate-risk and high-risk groups in comparison to the low-risk group, respectively [29]. Similarly, based on the literature review and Delphi survey, PCV13 effectiveness against NPP was estimated to be 20% and 35% lower in moderate-risk and high-risk groups in comparison to the low-risk group, respectively [29]. The effectiveness of both PPSV23 and PCV13 was assumed to decrease with age at vaccination and by the number of years that had elapsed since vaccination. This decrease in effectiveness was established in proportion to the extent of detriment demonstrated in the study by Smith et al. (Table 3) [8]. Serotype distribution of S. pneumoniae was estimated during early periods (2013–2015 years) after introduction of PPSV23 NIP for the elderly [25]. In old adults aged ≥65 years, the vaccine serotypes for IPD



Table 1. Input data for the cost-effectiveness model of pneumococcal disease burden.

Parameters	Estimated/assumed value				
Distribution of population age, years (%) [20]					
19–49 (low, moderate, high risk)	86.5	10.0	3.5		
50–64 (low, moderate, high risk)	70.6	24.6	4.8		
65–74 (low, moderate, high risk)	54.6	38.2	7.2		
≥ 75 (low, moderate, high risk)	56.0	37.3	6.7		
Incidence rate of IPD (per 100,000 persons) [22]					
19–49 (low, moderate, high risk)	0.9	2.2	4.1		
50–64 (low, moderate, high risk)	4.3	10.9	20.5		
65–74 (low, moderate, high risk)	17.6	19.4	44.1		
≥ 75 (low, moderate, high risk)	64.3	52.8	100.9		
Incidence rate of NPP (per 100,000 persons) [22]					
19–49 (low, moderate, high risk)	4.9	12.3	23.3		
50–64 (low, moderate, high risk)	30.5	76.8	145.7		
65–74 (low, moderate, high risk)	213.8	237.9	539.9		
> 75 (low, moderate, high risk)	710.5	578.4	1112.9		
Pneumococcal serotype coverage rate (%) [25]			-		
IPD (19–49, 50–64, > 65 years)					
PPSV23	59.5	59.5	65.5		
PCV13	35.1	35.1	38.1		
PPSV23 + PCV13	60.8	60.8	65.5		
NPP (19–49, 50–64, ≥ 65 years)					
PPSV23	49.8	49.8	54.9		
PCV13	35.2	35.2	38.2		
PPSV23 + PCV13	53.4	53.4	57.5		
Sequelae, proportion (%) [19]					
IPD (19–49, 50–64, 65–74, > 75 years)	3.26	1.32	1.28	1.28	
NPP (19–49, 50–64, 65–74, > 75 years)	1.63	0.66	0.64	0.64	
Case-fatality rate of IPD (%) [19]					
19–49 (low, moderate, high risk)	13.6	21.6	25.9		
50–64 (low, moderate, high risk)	22.4	25.7	30.8		
65–74 (low, moderate, high risk)	29.2	29.2	40.0		
≥ 75 (low, moderate, high risk)	37.7	37.7	72.0		
Case-fatality rate of NPP (%) [22]					
19–49 (low, moderate, high risk)	4.5	6.8	9.0		
50–64 (low, moderate, high risk)	7.2	10.8	14.4		
65–74 (low, moderate, high risk)	11.6	17.4	23.2		
> 75 (low, moderate, high risk)	14.1	21.2	28.2		
Average length of hospital stay, IPD (days) [19]					
19–49 (low, moderate, high risk)	19.0	15.3	22.0		
50–64 (low, moderate, high risk)	21.9	17.7	21.7		
65–74 (low, moderate, high risk)	19.9	19.0	17.3		
> 75 (low, moderate, high risk)	15.4	19.0	19.4		
Average length of hospital stay, NPP (days) [24]	122.	1.5.0	1.2		
19–49 (low, moderate, high risk)	9.0	13.0	18.0		
50–64 (low, moderate, high risk)	9.0	13.0	18.0		
65–74 (low, moderate, high risk)	12.0	18.0	24.0		
> 75 (low, moderate, high risk)	13.0	19.0	26.0		

(Continued)



Table 1. (Continued)

Parameters	Estimated/assumed value			
Direct medical costs per case, IPD (US\$) [19]				
19–49 (low, moderate, high risk)	6,849	5,404	6,990	
50-64 (low, moderate, high risk)	8,528	8,756	7,135	
65–74 (low, moderate, high risk)	8,557	6,964	8,609	
≥ 75 (low, moderate, high risk)	8,090	5,730	7,880	
Direct medical costs per case, NPP (US\$) [20]				
19–49 (low, moderate, high risk)	1,055	2,234	2,986	
50–64 (low, moderate, high risk)	1,406	2,624	2,871	
65–74 (low, moderate, high risk)	1,701	2,651	2,800	
≥ 75 (low, moderate, high risk)	1,812	2,390	2,538	

IPD, invasive pneumococcal disease; NPP, non-bacteremic pneumococcal pneumonia.

https://doi.org/10.1371/journal.pone.0177342.t001

were 65.5% for PPSV23 and 38.1% for PCV13 (Table 1). Those values for NPP were 54.9% and 38.2%, respectively.

Indirect effects from childhood PCV13 immunization were extrapolated from the effects in subjects after PCV7 vaccination [30, 31]. As previously reported, an uptake rate of 65–75% of childhood vaccination is required to induce herd protection [31, 32]. In the United States, documented indirect effects of PCV13 are presented within two years of use with increasing vaccine uptake rates [33]. Similarly, in Korea, the PCV13 uptake rate in children aged three years or younger was estimated to be around 65% in 2012, since the introduction of the vaccine in 2010 [12]. Therefore, from Moore el al., we assumed that the indirect effects of IPD following PCV13 vaccination have gradually increased over the years since 2012, with the maximal steady level to be reached within seven years in 2018 (Table 4) [33]. Based on our findings from the Delphi survey, we presumed the potential indirect PCV13 effects of NPP at half the level of the indirect PCV13 effects of IPD.

Costs

Direct healthcare costs for IPD and NPP were derived from the work of Song et al. and from an unpublished study using the HIRA database [19, 20]. Non-healthcare costs included the

Table 2. The utility weights by age and risk groups and pneumococcal disease.

Age group	Risk	Health-state utility	Utility by a	Utility by acute event		
		General population	IPD	NPP		
18–49 years	Low	0.972	0.0416	0.0197		
	Moderate	0.972	0.0335	0.0285		
	High	0.843	0.0482	0.0395		
50–64 years	Low	0.948	0.048	0.0197		
	Moderate	0.948	0.0388	0.0285		
	High	0.792	0.0476	0.0395		
65–74 years	Low	0.913	0.0436	0.0263		
	Moderate	0.913	0.0416	0.0395		
	High	0.682	0.0379	0.0526		
≥75 years	Low	0.85	0.0338	0.0285		
	Moderate	0.85	0.0416	0.0416		
	High	0.68	0.0425	0.057		

https://doi.org/10.1371/journal.pone.0177342.t002



Table 3. Estimates of PPSV23 and PCV13 vaccine effectiveness (VE) against invasive pneumococcal disease and non-bacteremic pneumococcal pneumonia.

pricamorna.							
		VE against invasive	pneumococcal diseas	se (%) [4, 5, 8]			
	PPSV23			PCV13			
Years post-vaccination	< 65 years	65-74 years	≥ 75 years	< 65 years	65-74 years	≥ 75 years	
	Base (low-high)	Base (low-high)	Base (low-high)	Base (low-high)	Base (low-high)	Base (low-high)	
1	95.3 (92.0–95.0)	82.0 (69.0–90.0)	68.7 (23.0–85.0)	79.4 (61.7–88.2)	75.0 (52.9–83.8)	62.8 (17.6–19.2)	
3	91.2 (85.1–94.5)	74.8 (57.5–83.0)	54.3 (0-83.5)	70.6 (48.5–83.8)	70.6 (39.7–79.4)	51.2 (13.2–75.0)	
5	87.2 (76.0–90.0)	59.5 (35.1–80.0)	32.8 (0-75.0)	61.8 (44.2–79.4)	61.8 (26.5–76.8)	34.1 (8.8–72.5)	
7	61.5 (46.2–75.0)	33.8 (15.0–48.0)	10.3 (0-30.0)	52.9 (33.2–70.8)	52.9 (19.9–68.4)	16.0 (6.6–64.6)	
10	20.5 (0-30.0)	0 (0–10.0)	0 (0–10.0)	44.1 (35.2–70.6)	44.1 (13.2–60.0)	0 (0–56.7)	
15	0 (0–20.0)	0 (0–10.0)	0 (0–10.0)	39.7 (0-52.9)	29.1 (0-52.9)	0 (0–50.0)	
	VE a	against non-bacterem	ic pneumococcal pne	eumonia (%) [3-5, 8]			
		PPSV23			PCV13		
Years post-vaccination	< 65 years	65-74 years	≥ 75 years	< 65 years	65-74 years	≥ 75 years	
	Base (low-high)	Base (low-high)	Base (low-high)	Base (low-high)	Base (low-high)	Base (low-high)	
1	-	-	-	52.0 (37.1–52.6)	45.0 (31.8–50.3)	37.7 (26.6–42.1)	
3	-	-	-	46.6 (29.1–50.5)	42.4 (23.8–47.6)	30.7 (17.3–34.6)	
5	-	-	-	39.9 (26.5–47.9)	37.1 (15.9–46.1)	20.4 (8.8–25.4)	
7	-	-	-	34.2 (19.8–42.6)	31.8 (11.9–41.0)	9.6 (3.6–12.4)	
10	-		-	28.6 (21.1–42.5)	26.5 (7.9–36.0)	0 (0-4.1)	
15	-	-	-	25.9 (0-31.8)	17.5 (0–31.8)	0 (0-4.1)	

PPSV23, 23-valent pneumococcal polysaccharide vaccine; PCV13, 13-valent pneumococcal conjugate vaccine

https://doi.org/10.1371/journal.pone.0177342.t003

costs of caregiver time (\$66.7 per day) and transportation expenses (\$32), which were calculated based on the KNHANES report [34]. For patients younger than 65 years, indirect non-healthcare costs (productivity loss) were calculated by multiplying the patient's average daily wages and work loss days (length of hospital stay). Average daily wages were derived from statistics of employment and labor and were set at \$59.2 for adults aged 19–49 years and \$64.0 for adults aged 50–64 years.

For vaccine costs, we applied governmental contract prices for both PPSV23 (\$14.13) and PCV13 (\$50.31) as of 2015. In addition, a vaccine administration fee of \$15 was considered. All costs are expressed in US dollars (1 US\$ = 1,200 KRW) [35]. Data are shown in Table 1.

Table 4. Assumption of indirect effects against invasive pneumococcal disease from childhood PCV13 immunization.

Assumed indirect effects against invasive pneumococcal disease from childhood immunization (%) [30, 31, 33]					
Year	19–49 years	50-64 years	≥ 65 years		
2014	32.0	18.0	12.0		
2015	39.7	22.3	14.9		
2016	46.9	26.4	17.6		
2017	50.8	28.5	19.0		
2018	55.2	31.0	20.7		

PCV13, 13-valent pneumococcal conjugate vaccine

https://doi.org/10.1371/journal.pone.0177342.t004



Sensitivity analysis

We performed one-way and probabilistic sensitivity analyses comparing the PCV13 strategy with current PPSV23 strategies in elderly subjects aged 65 years or older. One-way sensitivity analysis was conducted by separately increasing/decreasing each input parameter by 25% while keeping other parameters constant. For PPSV23 effectiveness against NPP, we assumed the base value as 0% and varied it from 20% to 50% in sensitivity analyses (Fig 2). The parameters and percentage of variation were determined by expert opinion based on literature review. Probabilistic analysis was performed using a Monte Carlo simulation with 1,000 interactions, with all of the input parameter values selected from a probability distribution. A triangular distribution was used because of the limited distribution information.

Results

Comparison of cost-effectiveness among three pneumococcal vaccination strategies in elderly subjects aged 65 years or older

In the findings of this study, both PPSV23 and PCV13 vaccination strategies in comparison with no vaccination were cost-effective with ICERs less than \$38,000/QALY (Table 5). Compared to no vaccination, the estimated ICERs of current PPSV23 vaccination strategy were \$25,786 per QALY with a targeted vaccine uptake rate of 60% and \$17,354 per QALY with a targeted vaccine uptake rate of 80%. Compared to no vaccination, the ICERs for PCV13 vaccination were \$4,529 per QALY and \$5,045 per QALY with 60% and 80% targeted vaccine uptake rates, respectively. However, the administration of PCV13 as a substitute for the current PPSV23 strategy was more cost-effective than PPSV23 vaccination, with results showing that ICERs were \$797 per QALY and \$701 per QALY with 60% and 80% targeted vaccine uptake rates, respectively. The strategy of PCV13 vaccination was cost-effective compared to that of PPSV23 vaccination alone for elderly subjects aged 65 years or older, regardless of the age and risk groups (Table 6). Sequential PCV13-PPSV23 vaccination was also cost-effective in comparison to vaccination with only PPSV23 for elderly subjects aged 65 years or older, regardless of vaccine uptake rate (ICER, \$1,228 per QALY at a 60% vaccination rate; ICER, \$10,645 per QALY at an 80% vaccination rate).

Cost-effectiveness of PCV13 in adults aged 50-64 years

Compared to no vaccination, the PCV13 vaccination strategy with a 60% targeted vaccination rate was cost-effective in the moderate-risk (ICER, \$16,782 per QALY) and high-risk (ICER, \$7,188 per QALY) groups, but not in the low-risk group (which dominated) (Table 6). When PCV13 versus PPSV23 strategies were compared with a targeted vaccination rate of 60%, the PCV13 vaccination strategy was also cost-effective in moderate-risk (ICER, \$10,545 per QALY) and high-risk (ICER, \$3,761 per QALY) groups, but not in the low-risk group (which dominated) (Table 6).

Sensitivity analysis

The ICER was most sensitive to the incidence of NPP and vaccine effectiveness against NPP (Fig 2). In 25% increasing/decreasing one-way sensitivity analysis, all ICERs were within the limits of cost-effectiveness. When we assumed low-level PPSV23 effectiveness (20%) against NPP, the PCV13 vaccination strategy was still cost-effective in comparison to PPSV23 (ICER, \$4,501 per QALY). However, with the assumption of significant PPSV23 effectiveness (50%) against NPP, the PCV13 vaccination strategy was shown to be inferior to the PPSV23



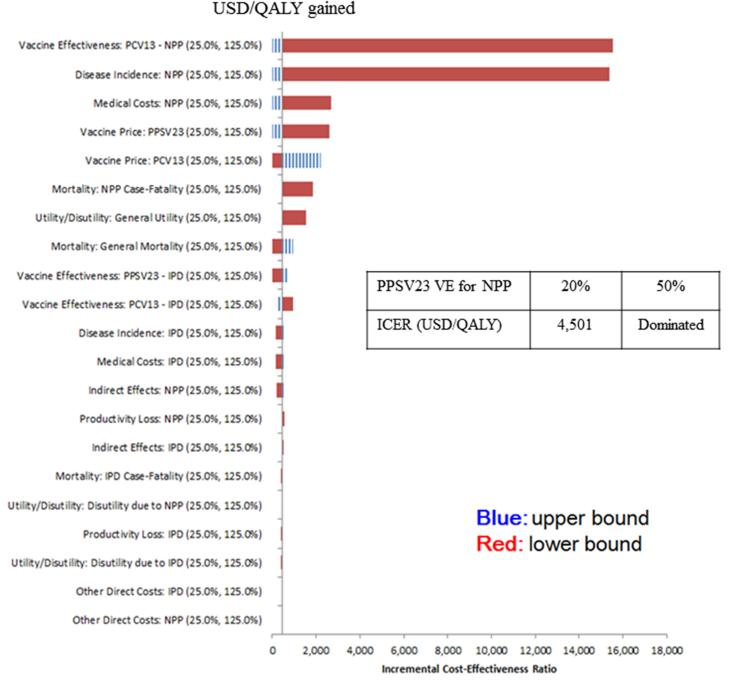


Fig 2. Results of one-way sensitivity analysis: PCV13 versus PPSV23. The base value of PPSV23 effectiveness against NPP was assumed as 0%, and sensitivity analysis was conducted by varying the value from 20% to 50%, as presented in the 2x2 table. (PPSV23, 23-valent pneumococcal polysaccharide vaccine; PCV13, 13-valent pneumococcal conjugate vaccine; IPD, invasive pneumococcal disease; NPP, non-bacteremic pneumococcal pneumonia).

https://doi.org/10.1371/journal.pone.0177342.g002

vaccination strategy in the elderly. Fig 3 shows the results of probabilistic analysis. Of 1,000 random simulations, 99.6% were cost-effective.



Table 5. Analyses of cost-effectiveness according to vaccination strategy.

Strategies	Cost per patient	Incremental cost	Effectiveness per patient	Incremental effectiveness per patient	ICER*
	\$	\$	QALY	QALY	\$/QALY
No vaccination	53.71	-	12.2000	-	-
PPSV23 for elderly aged ≥65 y (vaccine uptake rate of 60%)	56.53	2.83	12.2001	0.00011	25,786
PCV13 for elderly aged ≥65 y (vaccine uptake rate of 60%)	58.19	4.48	12.2010	0.00099	4,529
PPSV23 for elderly aged ≥65 y (vaccine uptake rate of 80%)	56.82	3.12	12.2002	0.00018	17,354
PCV13 for elderly aged ≥65 y (vaccine uptake rate of 80%)	59.27	5.55	12.2010	0.0011	5,045
Current strategy†	56.53	-	12.2000	-	-
PCV13 for elderly aged ≥65 y (vaccine uptake rate of 60%)	57.10	0.56	12.2008	0.0007	797
PCV13 for elderly aged ≥65 y (vaccine uptake rate of 80%)	57.17	0.63	12.2010	0.0009	701
Sequential PCV13-PPSV23 for elderly aged ≥65 y (vaccine uptake rate of 60%)	57.14	0.61	12.2005	0.0005	1,228
Sequential PCV13-PPSV23 for elderly aged ≥65 y (vaccine uptake rate of 80%)	59.73	3.19	12.2003	0.0003	10,645

^{*} ICER: incremental cost-effectiveness ratio (\$/QALY gained)

†Current strategy: PPSV23 vaccination for elderly aged >65 years with a targeted uptake rate of 60%

https://doi.org/10.1371/journal.pone.0177342.t005

Discussion

This study analyzes the cost-effectiveness of an alternative single-dose of PCV13 vaccination and sequential PPSV23-PCV13 vaccinations in comparison to the current single-dose strategy of PPSV23 vaccination for elderly people aged 65 years or older. In addition, the study investigates the cost-effectiveness of pneumococcal vaccination strategies for adults aged 50–64 years with respect to underlying medical conditions. This analysis shows that both PCV13 and PPSV23 vaccination strategies are more favorable than no vaccination for elderly subjects aged 65 years or older. Replacement of the current single-dose PPSV23 vaccination with a single-dose PCV13 or with sequential PPSV23-PCV13 vaccinations is also found to be cost-effective. Moreover, PCV13 vaccination is shown to be cost-effective in people aged 50–64 years with

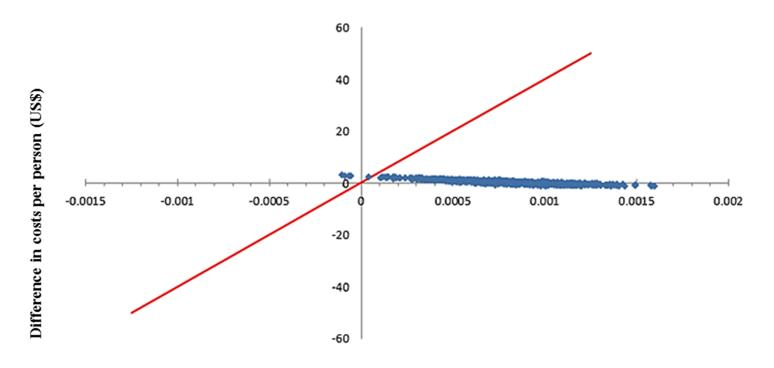
Table 6. Analyses of incremental cost-effectiveness ratios (ICERs) based on age and risk groups.

Strategies	Age group (years)	Low-risk group	Moderate-risk group	High-risk group		
			ICER (\$/QALY)			
PCV13 versus no vaccination	50–64	Dominated	16,782	7,188		
	65–74	4,219	5,512	2,360		
	75–84	2,632	4,269	3,243		
	85–99	6,425	9,917	8,916		
PCV13 versus PPSV23	50–64	Dominated	10,545	3,761		
	65–74	44	8	Dominant		
	75–84	Dominant	395.86	Dominant		
	85–99	1,971	3,828	2,168		

PPSV23, 23-valent pneumococcal polysaccharide vaccine; PCV13, 13-valent pneumococcal conjugate vaccine

https://doi.org/10.1371/journal.pone.0177342.t006





Difference in quality-adjusted life-years (QALYs) per person

Fig 3. Results of probabilistic sensitivity analysis: PCV13 versus PPSV23 (PPSV23, 23-valent pneumococcal polysaccharide vaccine; PCV13, 13-valent pneumococcal conjugate vaccine).

https://doi.org/10.1371/journal.pone.0177342.g003

underlying diseases who are categorized as moderate- or high-risk patients. All of these results, however, are sensitive to assumptions about the pneumococcal vaccine effectiveness against NPP and the incidence of NPP. If PPSV23 is assumed to have a significant effect of 50% on NPP, then the current PPSV23 vaccination strategy is possibly favorable in comparison to PCV13 vaccination. On the other hand, the degree of PPSV23/PCV13 effectiveness against NPP and the reduction in NPP incidence are clearly correlated with increasing ICER values. These results highlight the key points that should be considered by policy makers in determining pneumococcal vaccination strategies.

Much research has reported on the cost-effectiveness of pneumococcal vaccines in the US and Europe [8–11, 36–40]. The majority of US studies report that PCV13 vaccination is cost-effective in people aged 50 years or older or 65 years or older, while European-based studies do not show consistent results [8–11, 36–40]. In each European study, the differing levels of protection against NPP according to vaccine formulation considerably impact cost-effectiveness analysis. Cost-effectiveness analyses in Germany and in the United Kingdom have shown that PPSV23 is more cost-effective than PCV13 [11, 40]. Both of these studies assume that PPSV23 could provide 39% protective effectiveness against NPP based on the results of a prospective cohort study (EVAN-65 study) in Spain, and that both PPSV23 and PCV13 have potentially comparable effectiveness in preventing IPD and NPP [11, 40, 41]. On the other hand, PCV13 vaccination is thought to be more cost-effective than PPSV23 in adults aged 50 or 65 years or more, conditional to the hypothesis that PCV13 vaccination in adults has similar preventive effectiveness against pneumonia to PCV7 vaccination in children, but PPSV23 is ineffective [8]. In a later US study by Stoecker et al., which applies the results of the CAPiTA trial, both



PCV13 addition and replacement strategies are shown to be cost-effective in comparison to previous PPSV23 vaccination strategies in older adults aged 65 years or older [9]. More specifically, the ICER of a replacement strategy is supposed to increase more significantly in comparison to the ICER of PCV13 addition strategies. A recent study in Japan also evaluates the costeffectiveness of vaccines [18]. In Japan, a PPSV23 immunization program for subjects aged 65 years or older, similar to the Korean NIP, was introduced in October of 2014. However, the eligible recipients for subsidized PPSV23 vaccination were limited to persons aged 65, 70, 75, 80, 85, 90, 95, and ≥100. According to that research, selective vaccination with either PPSV23 or PCV13 for elderly aged 65 years or older, is more cost-effective than the original Japanese strategy. This new strategy is shown to remain cost-effective when the proportion of PCV13 vaccination changes from 10% to 90% in sensitivity analysis. In England, PCV13 vaccination for children and PPSV23 vaccination programs for elderly people aged 65 years or older have been implemented. Although this situation is similar to the situation in South Korea, PCV13 vaccination for subjects aged 65 years or older is not considered cost-effective in England [10]. Due to a high degree of indirect effects from childhood PCV13 immunization, the incidence of pneumococcal disease in older adults is assumed to decrease by 40-60% from 2015-2016 to 2018–2019 [10]. The projected indirect effects in England are higher than those in the present study [10]. In addition to the reduction in incidence of pneumococcal disease, serotype replacement would progress over time, thereby impacting the cost-effectiveness of vaccination strategies. The work of Stoecker et al. projects the proportion of PCV13 serotypes at less than 4% of IPD cases in a recent report sponsored by the US Centers for Disease Control and Prevention (CDC) [9]. Thus, PPSV23 vaccination may become more cost-effective than PCV13 vaccination with the progression of serotype replacement and limited serotype coverage [42]. Several reports showed that a high level of PCV vaccination resulted in serotype replacement to a non-vaccine serotype [30, 43, 44]. Nevertheless, the degree of serotype change could be variable in different age groups and populations, in spite of serotype replacement.

There are some limitations to this study. First, there is insufficient data on the incidence of pneumococcal disease in Korean adults. Although age-specific incidence of IPD and NPP was derived from a multi-center catchment population-based study, a decreasing trend in pneumococcal disease due to herd immunity has not been observed over the period of study (2011– 2014) [22]. Considering the reports from Western countries, the incidence of adult pneumococcal disease may decrease substantially in the upcoming one to three years [30, 33, 45]. These results may have a significant effect on ICER values. However, it is difficult to predict real changes in pneumococcal disease incidence. Thus, it is essential to establish a surveillance system to estimate the incidence and serotype distribution of pneumococcal disease on an ongoing basis. Second, we could not sufficiently reflect the serotype replacement in this study. In South Korea, serotype replacement is ongoing, and the level of the serotype replacement varied among age groups. As presented in Table 4, indirect effects from childhood immunization were estimated to be lower in the elderly aged ≥65 years compared to those in young adults. Eventually, the indirect effects would be more remarkable across the different age groups. Third, influenza is a leading cause of pneumococcal disease [46, 47]. Both influenza and pneumococcal vaccines show synergistic effects in preventing influenza/pneumoniarelated hospitalization and death among many sample populations [48, 49]. Despite high annual influenza vaccine uptake rates (about 80% in elderly people aged 65 years or older) in South Korea, influenza vaccination is not considered in existing cost-effectiveness analysis [14]. Forth, the change of QALY and costs caused by PCV13 or PPSV23-related adverse events were not considered in our model. The pneumococcal vaccine type-specific incidence of adverse events and related costs were not available in South Korea. Previous clinical trials



showed that overall systemic adverse events were comparable between both type of vaccine recipients, and serious adverse events were rare for both pneumococcal vaccine types [50, 51].

In conclusion, the current PPSV23 NIP for the elderly population in South Korea is cost-effective. However, in comparison to current PPSV23 vaccination strategies, both PCV13-addition (i.e., sequential PCV13-PPSV23 vaccination) and PCV13-replacement strategies would be more cost-effective for elderly people aged 65 years or older, as well as for chronically ill patients aged 50–64 years. In addition to cost-effectiveness, policy makers should consider a diverse set of uncertain factors, including serotype replacement, incremental indirect effects, and projected disease incidence. Based on reasonable assumptions, both age-based and risk-based approaches need to be compared with respect to the budget impact on pneumococcal disease burden. When the indirect effects from childhood PCV13 immunization peak in 2018, it will be necessary to re-evaluate the incidence of pneumococcal pneumonia and the cost-effectiveness of existing vaccination strategies.

Author Contributions

Conceptualization: JYS.

Formal analysis: HYL JYH.

Funding acquisition: JYS.

Investigation: YBS WSC JYN.

Methodology: JYS HYL JYH.

Resources: JL HWJ WJK MJK.

Software: HYL.

Validation: HYL.

Writing - original draft: JYS JYH.

Writing - review & editing: JYS HYL JYH.

References

- Moberley SA, Holden J, Tatham DP, Andrews RM. Vaccines for preventing pneumococcal infection in adults. Cochrane Database Syst Rev. 2008;(1):Cd000422. Epub 2008/02/07. https://doi.org/10.1002/ 14651858.CD000422.pub2 PMID: 18253977
- Diao WQ, Shen N, Yu PX, Liu BB, He B. Efficacy of 23-valent pneumococcal polysaccharide vaccine in preventing community-acquired pneumonia among immunocompetent adults: A systematic review and meta-analysis of randomized trials. Vaccine. 2016; 34(13):1496–503. Epub 2016/02/24. https://doi.org/ 10.1016/j.vaccine.2016.02.023 PMID: 26899376
- Huss A, Scott P, Stuck AE, Trotter C, Egger M. Efficacy of pneumococcal vaccination in adults: a metaanalysis. CMAJ. 2009; 180(1):48–58. Epub 2009/01/07. PubMed Central PMCID: PMCPMC2612051. https://doi.org/10.1503/cmaj.080734 PMID: 19124790
- Moberley S, Holden J, Tatham DP, Andrews RM. Vaccines for preventing pneumococcal infection in adults. Cochrane Database Syst Rev. 2013;(1):Cd000422. Epub 2013/02/27. https://doi.org/10.1002/14651858.CD000422.pub3 PMID: 23440780
- Bonten MJ, Huijts SM, Bolkenbaas M, Webber C, Patterson S, Gault S, et al. Polysaccharide conjugate vaccine against pneumococcal pneumonia in adults. N Engl J Med. 2015; 372(12):1114–25. Epub 2015/03/19. https://doi.org/10.1056/NEJMoa1408544 PMID: 25785969
- 6. Tomczyk S, Bennett NM, Stoecker C, Gierke R, Moore MR, Whitney CG, et al. Use of 13-valent pneumococcal conjugate vaccine and 23-valent pneumococcal polysaccharide vaccine among adults aged ≥65 years: recommendations of the Advisory Committee on Immunization Practices (ACIP). MMWR Morb Mortal Wkly Rep. 2014; 63(37):822–5. Epub 2014/09/19. PMID: 25233284



- Castiglia P. Recommendations for pneumococcal immunization outside routine childhood immunization programs in Western Europe. Adv Ther. 2014; 31(10):1011–44. Epub 2014/10/11. PubMed Central PMCID: PMCPMC4209094. https://doi.org/10.1007/s12325-014-0157-1 PMID: 25300593
- Smith KJ, Wateska AR, Nowalk MP, Raymund M, Nuorti JP, Zimmerman RK. Cost-effectiveness of adult vaccination strategies using pneumococcal conjugate vaccine compared with pneumococcal polysaccharide vaccine. JAMA. 2012; 307(8):804–12. Epub 2012/02/24. PubMed Central PMCID: PMCPMC3924773. https://doi.org/10.1001/jama.2012.169 PMID: 22357831
- Stoecker C, Kim L, Gierke R, Pilishvili T. Incremental Cost-Effectiveness of 13-valent Pneumococcal Conjugate Vaccine for Adults Age 50 Years and Older in the United States. J Gen Intern Med. 2016; 31 (8):901–8. Epub 2016/03/16. PubMed Central PMCID: PMCPMC4945555. https://doi.org/10.1007/s11606-016-3651-0 PMID: 26976292
- 10. van Hoek AJ, Miller E. Cost-Effectiveness of Vaccinating Immunocompetent ≥65 Year Olds with the 13-Valent Pneumococcal Conjugate Vaccine in England. PLoS One. 2016; 11(2):e0149540. Epub 2016/02/26. PubMed Central PMCID: PMCPMC4767406. https://doi.org/10.1371/journal.pone.0149540 PMID: 26914907
- 11. Jiang Y, Gauthier A, Keeping S, Carroll S. Cost-effectiveness of vaccinating the elderly and at-risk adults with the 23-valent pneumococcal polysaccharide vaccine or 13-valent pneumococcal conjugate vaccine in the UK. Expert Rev Pharmacoecon Outcomes Res. 2014; 14(6):913–27. Epub 2014/09/06. https://doi.org/10.1586/14737167.2014.950232 PMID: 25189087
- Lee SG. 2013 Korean National Immunization Survey. Cheongju-si: Korean Centers for Disease Control and Prevention, 2013 Contract No.: 2013E3200100.
- (CDC) CfDCaP. Direct and indirect effects of routine vaccination of children with 7-valent pneumococcal conjugate vaccine on incidence of invasive pneumococcal disease—United States, 1998–2003.
 MMWR Morb Mortal Wkly Rep. 2005; 54(36):893–7. Epub 2005/09/16. PMID: 16163262
- Kee SY, Lee JS, Cheong HJ, Chun BC, Song JY, Choi WS, et al. Influenza vaccine coverage rates and perceptions on vaccination in South Korea. J Infect. 2007; 55(3):273–81. Epub 2007/07/03. https://doi.org/10.1016/j.jinf.2007.04.354 PMID: 17602750
- Korean Centers for Disease Control and Prevention(KCDC). Guideline for the national pneumococcal immunization program in the elderly, 2016. Cheongju-si: Korean Centers for Disease Control and Prevention; 2016. p. 83.
- 16. Hutton J, Benedict A, Mauskopf J. Is it worth it? Problems in creating a cost-effectiveness threshold for health care decision-making. ISPOR 5th Annual European Congress; Rotterdam, Netherlands: International Society for Pharmacoeconomics and Research; 2002. p. 47.
- Health Insurance Review and Assessment Service (HIRA). Guidelines for economic evaluation of pharmaceuticals in korea. 2006.
- 18. Hoshi SL, Kondo M, Okubo I. Economic Evaluation of Immunisation Programme of 23-Valent Pneumo-coccal Polysaccharide Vaccine and the Inclusion of 13-Valent Pneumococcal Conjugate Vaccine in the List for Single-Dose Subsidy to the Elderly in Japan. PLoS One. 2015; 10(10):e0139140. Epub 2015/10/09. PubMed Central PMCID: PMCPMC4596483. https://doi.org/10.1371/journal.pone.0139140
 PMID: 26444287
- Song JY, Choi JY, Lee JS, Bae IG, Kim YK, Sohn JW, et al. Clinical and economic burden of invasive pneumococcal disease in adults: a multicenter hospital-based study. BMC Infect Dis. 2013; 13:202. Epub 2013/05/07. PubMed Central PMCID: PMCPMC3660270. https://doi.org/10.1186/1471-2334-13-202 PMID: 23641904
- 20. Choi MJ, Song JY, Cheong HJ, Noh JY, Kim WJ, editors. Disease burden and risk factors of hospitalized community-acquired pneumonia in Korea adults. IDWeek 2016; 2016; New Orleans, LA LA Infectious Diseases Society of America.
- Song JY, Eun BW, Nahm MH. Diagnosis of pneumococcal pneumonia: current pitfalls and the way forward. Infect Chemother. 2013; 45(4):351–66. Epub 2014/01/30. PubMed Central PMCID: PMCPMC3902818. https://doi.org/10.3947/ic.2013.45.4.351 PMID: 24475349
- 22. Heo JY, Seo YB, Lee J, Noh JY, Choi WS, Cheong HJ, et al., editors. Incidence and mortality of community-acquired pneumonia and pneumococcal diseases among Korean adults: catchment population-based analysis. The 10th International Symposium on Pneumococci and Pneumococcal Diseases 2016; Glasgow, Scotland: ISPPD Association
- National Evidence-based Healthcare Collaborating Agency (NECA). Handbook for Clinical Practice Guideline Developer version 1.0. 2015.
- 24. Yoo KH, Yoo CG, Kim SK, Jung JY, Lee MG, Uh ST, et al. Economic burden and epidemiology of pneumonia in Korean adults aged over 50 years. J Korean Med Sci. 2013; 28(6):888–95. Epub 2013/06/19. PubMed Central PMCID: PMCPMC3678006. https://doi.org/10.3346/jkms.2013.28.6.888 PMID: 23772154



- **25.** Kim MJ. Pneumococcal diseases and serotyping in the population over 65 years old in Korea. Korean Centers for Disease Control and Prevention, 2015.
- Kraicer-Melamed H, O'Donnell S, Quach C. The effectiveness of pneumococcal polysaccharide vaccine 23 (PPV23) in the general population of 50 years of age and older: A systematic review and meta-analysis. Vaccine. 2016; 34(13):1540–50. Epub 2016/02/24. https://doi.org/10.1016/j.vaccine.2016.02.024 PMID: 26899372
- French N, Nakiyingi J, Carpenter LM, Lugada E, Watera C, Moi K, et al. 23-valent pneumococcal polysaccharide vaccine in HIV-1-infected Ugandan adults: double-blind, randomised and placebo controlled trial. Lancet. 2000; 355(9221):2106–11. Epub 2000/07/21. PMID: 10902624
- 28. Department of Health and Human Services, Centers for Disease Control and Prevention. Advisory Committee on Immunization Practices(ACIP), Summary report. Atlanta: Centers for Disease Control and Prevention, 2012 June 20–21. Report No.
- 29. Klugman KP, Madhi SA, Huebner RE, Kohberger R, Mbelle N, Pierce N, et al. A trial of a 9-valent pneumococcal conjugate vaccine in children with and those without HIV infection. N Engl J Med. 2003; 349 (14):1341–8. Epub 2003/10/03. https://doi.org/10.1056/NEJMoa035060 PMID: 14523142
- Pilishvili T, Lexau C, Farley MM, Hadler J, Harrison LH, Bennett NM, et al. Sustained reductions in invasive pneumococcal disease in the era of conjugate vaccine. J Infect Dis. 2010; 201(1):32–41. Epub 2009/12/02. https://doi.org/10.1086/648593 PMID: 19947881
- Feikin DR, Kagucia EW, Loo JD, Link-Gelles R, Puhan MA, Cherian T, et al. Serotype-specific changes in invasive pneumococcal disease after pneumococcal conjugate vaccine introduction: a pooled analysis of multiple surveillance sites. PLoS Med. 2013; 10(9):e1001517. Epub 2013/10/03. PubMed Central PMCID: PMCPMC3782411. https://doi.org/10.1371/journal.pmed.1001517 PMID: 24086113
- Klugman KP. Herd protection induced by pneumococcal conjugate vaccine. Lancet Glob Health. 2014; 2(7):e365–6. Epub 2014/08/12. https://doi.org/10.1016/S2214-109X(14)70241-4 PMID: 25103373
- Moore MR, Link-Gelles R, Schaffner W, Lynfield R, Lexau C, Bennett NM, et al. Effect of use of 13-valent pneumococcal conjugate vaccine in children on invasive pneumococcal disease in children and adults in the USA: analysis of multisite, population-based surveillance. Lancet Infect Dis. 2015; 15 (3):301–9. Epub 2015/02/07. PubMed Central PMCID: PMCPMC4876855. https://doi.org/10.1016/S1473-3099(14)71081-3 PMID: 25656600
- Korea Institute for Health and Social Affairs. The Third Korea National Health and Nutrition Examination Survey (KNHANES III), 2005: Health Service Utilization 2006.
- 35. The Statistics Korea. Key National Indicator in Korea. 2016.
- Boccalini S, Bechini A, Levi M, Tiscione E, Gasparini R, Bonanni P. Cost-effectiveness of new adult pneumococcal vaccination strategies in Italy. Hum Vaccin Immunother. 2013; 9(3):699–706. Epub 2013/01/09. PubMed Central PMCID: PMCPMC3891731. https://doi.org/10.4161/hv.23268 PMID: 23295824
- Kuhlmann A, Theidel U, Pletz MW, von der Schulenburg JM. Potential cost-effectiveness and benefit-cost ratios of adult pneumococcal vaccination in Germany. Health Econ Rev. 2012; 2(1):4. Epub 2012/07/26. PubMed Central PMCID: PMCPMC3463422. https://doi.org/10.1186/2191-1991-2-4 PMID: 22828176
- Mangen MJ, Rozenbaum MH, Huijts SM, van Werkhoven CH, Postma DF, Atwood M, et al. Cost-effectiveness of adult pneumococcal conjugate vaccination in the Netherlands. Eur Respir J. 2015; 46 (5):1407–16. Epub 2015/07/15. PubMed Central PMCID: PMCPMC4750466. https://doi.org/10.1183/13993003.00325-2015 PMID: 26160871
- 39. Weycker D, Sato R, Strutton D, Edelsberg J, Atwood M, Jackson LA. Public health and economic impact of 13-valent pneumococcal conjugate vaccine in US adults aged >/ = 50 years. Vaccine. 2012; 30(36):5437–44. Epub 2012/06/26. https://doi.org/10.1016/j.vaccine.2012.05.076 PMID: 22728289
- 40. Jiang Y, Gauthier A, Annemans L, van der Linden M, Nicolas-Spony L, Bresse X. Cost-effectiveness of vaccinating adults with the 23-valent pneumococcal polysaccharide vaccine (PPV23) in Germany. Expert Rev Pharmacoecon Outcomes Res. 2012; 12(5):645–60. Epub 2012/10/03. https://doi.org/10.1586/erp.12.54 PMID: 23025422
- 41. Vila-Córcoles A, Ochoa-Gondar O, Hospital I, Ansa X, Vilanova A, Rodríguez T, et al. Protective effects of the 23-valent pneumococcal polysaccharide vaccine in the elderly population: the EVAN-65 study. Clin Infect Dis. 2006; 43(7):860–8. Epub 2006/08/31. https://doi.org/10.1086/507340 PMID: 16941367
- 42. Jiang Y, Gauthier A, Keeping S, Carroll S. A public health and budget impact analysis of vaccinating the elderly and at-risk adults with the 23-valent pneumococcal polysaccharide vaccine or 13-valent pneumococcal conjugate vaccine in the UK. Expert Rev Pharmacoecon Outcomes Res. 2014; 14(6):901–11. Epub 2014/09/05. https://doi.org/10.1586/14737167.2014.953932 PMID: 25186657
- 43. Guevara M, Barricarte A, Gil-Setas A, Garcia-Irure JJ, Beristain X, Torroba L, et al. Changing epidemiology of invasive pneumococcal disease following increased coverage with the heptavalent conjugate



- vaccine in Navarre, Spain. Clin Microbiol Infect. 2009; 15(11):1013–9. Epub 2009/08/14. https://doi.org/10.1111/j.1469-0691.2009.02904.x PMID: 19673968
- 44. Elston JW, Santaniello-Newton A, Meigh JA, Harmer D, Allgar V, Allison T, et al. Increasing incidence of invasive pneumococcal disease and pneumonia despite improved vaccination uptake: surveillance in Hull and East Yorkshire, UK, 2002–2009. Epidemiol Infect. 2012; 140(7):1252–66. Epub 2011/11/02. https://doi.org/10.1017/S0950268811001907 PMID: 22040368
- 45. Waight PA, Andrews NJ, Ladhani SN, Sheppard CL, Slack MP, Miller E. Effect of the 13-valent pneumococcal conjugate vaccine on invasive pneumococcal disease in England and Wales 4 years after its introduction: an observational cohort study. Lancet Infect Dis. 2015; 15(5):535–43. Epub 2015/03/25. https://doi.org/10.1016/S1473-3099(15)70044-7 PMID: 25801458
- McCullers JA, Rehg JE. Lethal synergism between influenza virus and Streptococcus pneumoniae: characterization of a mouse model and the role of platelet-activating factor receptor. J Infect Dis. 2002; 186(3):341–50. Epub 2002/07/23. https://doi.org/10.1086/341462 PMID: 12134230
- 47. Walter ND, Taylor TH, Shay DK, Thompson WW, Brammer L, Dowell SF, et al. Influenza circulation and the burden of invasive pneumococcal pneumonia during a non-pandemic period in the United States. Clin Infect Dis. 2010; 50(2):175–83. Epub 2009/12/18. https://doi.org/10.1086/649208 PMID: 20014948
- 48. Christenson B, Lundbergh P, Hedlund J, Ortqvist A. Effects of a large-scale intervention with influenza and 23-valent pneumococcal vaccines in adults aged 65 years or older: a prospective study. Lancet. 2001; 357(9261):1008–11. Epub 2001/04/11. https://doi.org/10.1016/S0140-6736(00)04237-9 PMID: 11293594
- Christenson B, Hedlund J, Lundbergh P, Ortqvist A. Additive preventive effect of influenza and pneumococcal vaccines in elderly persons. Eur Respir J. 2004; 23(3):363–8. Epub 2004/04/07. PMID: 15065822
- 50. Jackson LA, Gurtman A, Rice K, Pauksens K, Greenberg RN, Jones TR, et al. Immunogenicity and safety of a 13-valent pneumococcal conjugate vaccine in adults 70 years of age and older previously vaccinated with 23-valent pneumococcal polysaccharide vaccine. Vaccine. 2013; 31(35):3585–93. Epub 2013/05/22. https://doi.org/10.1016/j.vaccine.2013.05.010 PMID: 23688527
- Jackson LA, Gurtman A, van Cleeff M, Jansen KU, Jayawardene D, Devlin C, et al. Immunogenicity and safety of a 13-valent pneumococcal conjugate vaccine compared to a 23-valent pneumococcal polysaccharide vaccine in pneumococcal vaccine-naive adults. Vaccine. 2013; 31(35):3577–84. https:// doi.org/10.1016/j.vaccine.2013.04.085 PMID: 23688526